
Women's

TRACK & FIELD W@RLD

April/May 1975, Vol. 9, Nos. 4/5

PO Box 371, Claremont, California 91711

\$6 per year, 75¢ per copy



REEL TALK

WTFW is in trouble! Not financial trouble. Not news trouble. But TIME trouble. And right now we are at a loss to know exactly what will happen and how to solve the problem. Coaching at the University of Redlands (or any other place) is a time consuming thing. And coaching the men's and the women's teams doubles the time consumption. For example, last week we had our men's team at the Mt. SAC Relays all day Friday and all day Saturday. The women competed Saturday afternoon and all day Sunday. Monday our Conference track coaches had their semi-annual meeting. Tuesday we had a make-up meet in Pasadena. Friday and Saturday the men's team competed in the Conference Championships. Friday morning, the women's team left Redlands for San Luis Obispo and the women's Conference Championships. I attended the men's trials on Friday evening, flew to San Luis Obispo Saturday morning for the women's meet which began at 10:30 and was back at Occidental Saturday for the start of the men's finals at 4:30. Sunday the SPAAAU held its District long distance run championships in which we took part. This week our men compete in the District NAIA Championships on Friday and Saturday (with the decathlon at 9:00 each morning and the other events in the evening) and the women are at the Cheetah's Invitational on Sunday starting at 9:30. Of course you must be a little wacky to love the sport enough to keep that schedule - and to this charge I admit. BUT, when does WTFW get done? Unfortunately I do the whole catastrophe: the writing, the circulation, the advertising, the dummy, the paste-up, the headlines, the photo work, the addressing - and something has to give. Now we add to these problems the Redlands men's team attending the National NAIA Championships in Arkansas (that takes a week) and the NCAA Division III Championships in Ohio (that's another week), and the women taking part in competition also - whew! But, the time problem is not yet finished. The end of May will find me in Korea for the Second Asian Amateur Athletic Championships and then two months in Taiwan working at their newly formed Athletics Training Camp. We enjoy putting out the magazine, but it is time consuming - and not too profitable. And so we must establish priorities. The magazine will get to you as regularly as possible, and we ask for your continued patience and understanding.

And now for the GOOD news. We have been fortunate to secure the services of Steve Wennerstrom who will take over the business of the magazine starting the first of June and continuing until I return from the Orient. The entire ball of wax will be his and I am sure you will enoy this respite as he is still young, full of ideals, not cynical or biased toward California. Steve has been doing a column for us for the past few months, and it has been very well received. He

VINCE REEL, Editor

Published ten times per year (minimum) at Claremont, California, USA, by Women's Track and Field World Publications, Inc. PO Box 371, Claremont, California, 91711. Entered as second class mail May 1970 at Claremont, California.

AREA EDITORS: Asia, Sy Yinchow; Africa, Yves Pinaud; Europe, Jan Popper; Oceana, Bernie Cecins; South America, Jaime Ortiz Alvear; Age Group, Calvin Brown.

LEADING CORRESPONDENTS: Argentina, Gerardo Bonhoff; Austria, Erich Kamper; Australia, Katrina Graham, V.V. Kolatchoff; Belgium, Albert Vancayseele; Bulgaria, Marko Petrunov; Canada, Diane Clement, Chris Pickard, Ernest Westerhove; Chile, Hernan Soto; Czechoslovakia, Alfred Janecky, Milan Skocovsky, Milan Sykora; Denmark, Palle Lassen; Finland, Torsten Lindquist; France, Andre Alberty, Robert Pariente; East Germany, Ernst Elert, Wolfgang Gitter; West Germany, Heinz Cavalier, Max Heilrath, Fritz Steinmetz, Stefan Von Devan; Great Britain, Pete Pozzoli, Andrew Huxtable, Mal Watman; Holland, J. Koumans, J.H. Moerman; Hungary, Gabriel Szabo; Iceland, Orn Eidson; India, T.D. Parthasarthy, Ramu Sharma; Israel, Abraham Green; Italy, Elio Trifari, Salvatore Massara, Luigi Mengoni; Japan, Atsushi Hoshino, Wakaki Maeda; Malaysia, Gurbaksh Singh Kler; New Zealand, Laurence Booth. Graham Sheath; Nicaragua, Istvan Hidvegi; Norway, Einar Oren, Erik Aarset; South Africa, Gert Le Roux; Spain, Jose Corominas; Sweden, Rooney Madnusson; Turkey, Turhan Goker; USA, Dick Bank, Harmon Brown, Lyle Jones; USSR, Ilya Lokshin, Anatoliy Kashcheyev, Vladimir Otkalenko; UAR, Khalil Sherif; West Indies, Richard Ashenheim; Republic of China, Wong Chin-Chen; Yugoslavia, Olga and Miodrag Acic.

coached the La Mirada Meteors for a spell, went to New York where he worked with the Syracuse Chargers, and is now the new coach for the La Jolla Track Club in southern California. I am sure you will enjoy the next few issues of WTFW.

Strange how different meanings can be read into the same printed words. Last month we complimented Jarvis Scott for her longevity in the running business and it was interprested by some to mean she had run so long her eligibility for college competition had expired. We also wrote regarding the vote of the Women's T&F Committee concerning holding the Nationals on a six lane track that we didn't believe it. Referring to the point that we did not believe or could not believe there were 40 members of the Committee who didn't know or care about the athletes to vote for such a situation. This was interpreted by some to mean I didn't believe Pat Rico's reporting of the count. And so it goes.

We are still on the lookout for a college editor but due to the circumstances of the coming summer, we have decided not to contact anyone until September. We have had applications from many more interested persons than we had anticipated, more than 10 - and the position is still unfilled until our return from abroad this summer. The college editor will have a tough task as a look at this issue will show - the sport is growing faster in the college circles than in any other phase of the sport. Dozens and dozens of meet results are reaching us. G-R-E-A-T!! That's what this country needs.

The neophyte conferences, the AIAW, etc., etc., must get together, however, and settle for one set of rules, one set of events and a good order of events. They are still making a lot of mistakes but only from inexperience. Also, we need to get across to the reporters/college news service persons and all that FIRST names are a necessity in reporting results. For example, we have before us a report of the Michigan State University Invitational in which 16 teams took part. No first names. The shot, for example, was won by Smith of Florida State. And that doesn't exactly tell you a heck of a lot.

A further look at the result sheet which indicated "Smith" as the winner of the shot shows that the report states only "Results of the 1975 M.S.U. Invitational". Although a date is listed, there is no site recorded and a perusal of the final scores shows the meet could have been staged by Murray State University or Mississippi State University or Memphis State University, all of whom competed in the meet - and I thought it was Michigan State University! A little more clarity, please.

And the colleges, (and high schools and AAU's) MUST have wind readings from a LEGAL wind gauge. These things will come for the sport is growing fast. But these are some of the things the College Editor will have to battle for. If you are still interested in covering this phase of our sport, drop us a line and give us the information about yourself. Please include your phone number.

We don't usually print letters in this column, but recently we received a letter which needs exposure and comment. It is from a father of an athlete who requests anonymity, but whose problem has come up before - and, unfortunately will undoubtedly come up again. Here are his words:

"In your Kaleidoscope column of the March 1975 issue, in reference to the China trip you make the comment "other criterea" in selection (of the team) means that they pick whomever they want. My daughter's recent experience with this procedure would be a case in point. She had received a letter (from the selection committee) asking if she were available for the trip to China, and she answered in the affirmative. As she had been second in the US indoor championships she felt she had a good chance to make the trip, especially if they took two girls for each event. After waiting for three weeks, I finally contacted the AAU office only to learn the committee had selected a girl who had finished behind my daughter at the Nationals. No explanation was given, and to date we have received no official letter of refusal from the AAU. I wonder how many other girls didn't hear from the AAU."

I can appreciate the problems of trying to select and assemble a team for such a major trip, but can you imagine the

Continued on Page 14

1975 WORLD INDOOR LIST (From 'der Leichtathlet')

60 Meters	1500 Meters
7.1 Richter, GFR	4:09.8 LARRIEU, USA
7.2 Lynch, GB	4:13.0 Stoll, GDR
7.2 Priebsch, GDR	4:13.3 Klapezynski, GDR
7.2 Meyer, GDR	4:14.7 Andrei, Rum
7.2 Filip, Pol	4:14.8 Kasankina, SU
7.2 Flisnik, Pol	4:16.2 Wellman, GFR
7.2 Brehmer, GDR	4:16.5 Pangelova, SU
7.2 Zukowska, Pol	4:16.9 Pohland, GDR
7.2 Szewinska, Pol	4:17.6 Tschavdarova, Bul
7.2 Haglund, Swe	4:18.6 Prasek, Pol
60m (Electric)	4:18.6 Stewart, GB
7.17 Lynch, GB	3000 Meters
7.24 Meyer, GDR	9:23.4 Galstyan, SU
7.26 Richter, GFR	9:23.6 Golovinskaya, SU
7.26 Szewinska, Pol	9:27.6 Kortschagina, SU
7.30 Alfeyeva, SU	9:31.75 Kemper, GFR
7.35 Worochobko, SU	9:33.6 Kozolwska, Pol
7.36 Possekel, GFR	9:37.2 Poplavska, Pol
7.37 Stecher, GDR	9:38.4 Klemme, GFR
7.38 Helten, GFR	9:40.2 Haskett, GB
7.40 Alaerts, Bel	9:43.18 Davis, Can
400 Meters	9:47.4 Hodey, GFR
52.68 Elder, GB	60m Hurdles
53.21 Ilyena, SU	8.0 Rabsztyn, Pol
53.65 Barth, GFR	8.1 Fiedler, GDR
53.8 Aksyoniva, SU	8.1 Anissimova, SU
53.91 Klimovitsch, SU	8.1 van Wissen, Hol
54.0 Marquardt, GDR	8.2 Ehrhardt, GDR
54.0 Wilden, GFR	8.2 Drabek, CS
54.49 Yakuborich, Can	8.2 Rega, Fra
54.5 Koch, GDR	8.2 Worochboko, SU
54.58 Siebach, GDR	8.2 Bruzsenyak, Hun
800 Meters	60mH (Electric)
2:03.6* Saunders, Can	8.04 Rabsztyn, Pol
	8.12 Ehrhardt, GDR
2:04.1 Pechlivanova, Bul	
2:04.1 Pechlivanova, Bul 2:04.9 Wellman, GFR	8.20 Anissimova, SU
	8.20 Anissimova, SU 8.22 Antenen, Swi
2:04.9 Wellman, GFR 2:04.9 Stoyeva, Bul 2:05.0 Barkusky, GDR	8.20 Anissimova, SU 8.22 Antenen, Swi 8.24 Fiedler, GDR
2:04.9 Wellman, GFR 2:04.9 Stoyeva, Bul 2:05.0 Barkusky, GDR 2:05.1 Klapezynska, Pol	8.20 Anissimova, SU 8.22 Antenen, Swi 8.24 Fiedler, GDR 8.25 Worochobko, SU
2:04.9 Wellman, GFR 2:04.9 Stoyeva, Bul 2:05.0 Barkusky, GDR 2:05.1 Klapezynska, Pol 2:05.6* KNUDSON, USA	8.20 Anissimova, SU 8.22 Antenen, Swi 8.24 Fiedler, GDR 8.25 Worochobko, SU 8.30 Kempin, GFR
2:04.9 Wellman, GFR 2:04.9 Stoyeva, Bul 2:05.0 Barkusky, GDR 2:05.1 Klapezynska, Pol 2:05.6* KNUDSON, USA 2:05.6 Kraus, GFR	8.20 Anissimova, SU 8.22 Antenen, Swi 8.24 Fiedler, GDR 8.25 Worochobko, SU 8.30 Kempin, GFR 8.32 Nowak, Pol
2:04.9 Wellman, GFR 2:04.9 Stoyeva, Bul 2:05.0 Barkusky, GDR 2:05.1 Klapezynska, Pol 2:05.6* KNUDSON, USA 2:05.6 Kraus, GFR 2:05.7 Wasniewska, Pol	8.20 Anissimova, SU 8.22 Antenen, Swi 8.24 Fiedler, GDR 8.25 Worochobko, SU 8.30 Kempin, GFR 8.32 Nowak, Pol 8.33 Berend, GDR
2:04.9 Wellman, GFR 2:04.9 Stoyeva, Bul 2:05.0 Barkusky, GDR 2:05.1 Klapezynska, Pol 2:05.6* KNUDSON, USA 2:05.6 Kraus, GFR	8.20 Anissimova, SU 8.22 Antenen, Swi 8.24 Fiedler, GDR 8.25 Worochobko, SU 8.30 Kempin, GFR 8.32 Nowak, Pol
2:04.9 Wellman, GFR 2:04.9 Stoyeva, Bul 2:05.0 Barkusky, GDR 2:05.1 Klapezynska, Pol 2:05.6* KNUDSON, USA 2:05.6 Kraus, GFR 2:05.7 Wasniewska, Pol	8.20 Anissimova, SU 8.22 Antenen, Swi 8.24 Fiedler, GDR 8.25 Worochobko, SU 8.30 Kempin, GFR 8.32 Nowak, Pol 8.33 Berend, GDR 8.33 Sukniewicz, Pol High Jump
2:04.9 Wellman, GFR 2:04.9 Stoyeva, Bul 2:05.0 Barkusky, GDR 2:05.1 Klapezynska, Pol 2:05.6* KNUDSON, USA 2:05.6 Kraus, GFR 2:05.7 Wasniewska, Pol 2:05.7 Hoffman, Can	8.20 Anissimova, SU 8.22 Antenen, Swi 8.24 Fiedler, GDR 8.25 Worochobko, SU 8.30 Kempin, GFR 8.32 Nowak, Pol 8.33 Berend, GDR 8.33 Sukniewicz, Pol High Jump 6.44 Witschas, GDR
2:04.9 Wellman, GFR 2:04.9 Stoyeva, Bul 2:05.0 Barkusky, GDR 2:05.1 Klapezynska, Pol 2:05.6 Kraus, GFR 2:05.7 Wasniewska, Pol 2:05.7 Hoffman, Can Long Jump 21.44 Nygrynova, CS 21.2 WATSON, USA	8.20 Anissimova, SU 8.22 Antenen, Swi 8.24 Fiedler, GDR 8.25 Worochobko, SU 8.30 Kempin, GFR 8.32 Nowak, Pol 8.33 Berend, GDR 8.33 Sukniewicz, Pol High Jump 6.44 Witschas, GDR 6.2½ Meyfarth, GFR
2:04.9 Wellman, GFR 2:04.9 Stoyeva, Bul 2:05.0 Barkusky, GDR 2:05.1 Klapezynska, Pol 2:05.6 KNUDSON, USA 2:05.6 Kraus, GFR 2:05.7 Wasniewska, Pol 2:05.7 Hoffman, Can Long Jump 21.4 Nygrynova, CS 21.2 WATSON, USA 20'll½ Lomakina, SU	8.20 Anissimova, SU 8.22 Antenen, Swi 8.24 Fiedler, GDR 8.25 Worochobko, SU 8.30 Kempin, GFR 8.32 Nowak, Pol 8.33 Berend, GDR 8.33 Sukniewicz, Pol High Jump 6.44 Witschas, GDR 6.2½ Meyfarth, GFR 6.2½ HUNTLEY, USA
2:04.9 Wellman, GFR 2:04.9 Stoyeva, Bul 2:05.0 Barkusky, GDR 2:05.1 Klapezynska, Pol 2:05.6 KRUDSON, USA 2:05.6 Kraus, GFR 2:05.7 Wasniewska, Pol 2:05.7 Hoffman, Can Long Jump 21.4 Nygrynova, CS 21.2 WATSON, USA 20'11½ Lomakina, SU 20'10½ Xalter, GFR	8.20 Anissimova, SU 8.22 Antenen, Swi 8.24 Fiedler, GDR 8.25 Worochobko, SU 8.30 Kempin, GFR 8.32 Nowak, Pol 8.33 Berend, GDR 8.33 Sukniewicz, Pol High Jump 6.44 Witschas, GDR 6.2½ Meyfarth, GFR 6.2½ HUNTLEY, USA 6.1½ Brill, Can
2:04.9 Wellman, GFR 2:04.9 Stoyeva, Bul 2:05.0 Barkusky, GDR 2:05.1 Klapezynska, Pol 2:05.6 KNUSON, USA 2:05.6 Kraus, GFR 2:05.7 Wasniewska, Pol 2:05.7 Hoffman, Can Long Jump 21'44 Nygrynova, CS 21'2 WATSON, USA 20'11½ Lomakina, SU 20'10½ Xalter, GFR 20'10½ Hedicke, GFR	8.20 Anissimova, SU 8.22 Antenen, Swi 8.24 Fiedler, GDR 8.25 Worochobko, SU 8.30 Kempin, GFR 8.32 Nowak, Pol 8.33 Berend, GDR 8.33 Sukniewicz, Pol High Jump 6'44 Witschas, GDR 6'2½ Meyfarth, GFR 6'2½ HUNTLEY, USA 6'1½ Brill, Can 6'1¼ Boschert, GFR
2:04.9 Wellman, GFR 2:04.9 Stoyeva, Bul 2:05.0 Barkusky, GDR 2:05.1 Klapezynska, Pol 2:05.6* KNUDSON, USA 2:05.6 Kraus, GFR 2:05.7 Wasniewska, Pol 2:05.7 Hoffman, Can Long Jump 21.4% Nygrynova, CS 21.2 WATSON, USA 20.11/2 Lomakina, SU 20.10/2 Xalter, GFR 20.10/2 Hedicke, GFR 20.10/2 Eppinger, GFR	8.20 Anissimova, SU 8.22 Antenen, Swi 8.24 Fiedler, GDR 8.25 Worochobko, SU 8.30 Kempin, GFR 8.32 Nowak, Pol 8.33 Berend, GDR 8.33 Sukniewicz, Pol High Jump 6'44 Witschas, GDR 6'2½ Meyfarth, GFR 6'2½ Meyfarth, GFR 6'2½ HUNTLEY, USA 6'1½ Brill, Can 6'1½ Boschert, GFR 6'0% Kirst, GDR
2:04.9 Wellman, GFR 2:04.9 Stoyeva, Bul 2:05.0 Barkusky, GDR 2:05.1 Klapezynska, Pol 2:05.6* KNUDSON, USA 2:05.6 Kraus, GFR 2:05.7 Wasniewska, Pol 2:05.7 Hoffman, Can Long Jump 21.4% Nygrynova, CS 21.2 WATSON, USA 20.11/2 Lomakina, SU 20.10/2 Xalter, GFR 20.10/2 Hedicke, GFR 20.10/2 Eppinger, GFR 20.10/2 Catineanu, Rum	8.20 Anissimova, SU 8.22 Antenen, Swi 8.24 Fiedler, GDR 8.25 Worochobko, SU 8.30 Kempin, GFR 8.32 Nowak, Pol 8.33 Berend, GDR 8.33 Sukniewicz, Pol High Jump 6'44 Witschas, GDR 6'2½ Meyfarth, GFR 6'2½ HUNTLEY, USA 6'1½ Brill, Can 6'1½ Boschert, GFR 6'0% Kirst, GDR 6'0 Bouma, Hol
2:04.9 Wellman, GFR 2:04.9 Stoyeva, Bul 2:05.0 Barkusky, GDR 2:05.1 Klapezynska, Pol 2:05.6 KRUDSON, USA 2:05.6 Kraus, GFR 2:05.7 Wasniewska, Pol 2:05.7 Hoffman, Can Long Jump 21.44 Nygrynova, CS 21.2 WATSON, USA 20'11½ Lomakina, SU 20'10½ Kalter, GFR 20'10½ Hedicke, GFR 20'10½ Eppinger, GFR 20'10% Catineanu, Rum 20'10 Alfeyeva, SU	8.20 Anissimova, SU 8.22 Antenen, Swi 8.24 Fiedler, GDR 8.25 Worochobko, SU 8.30 Kempin, GFR 8.32 Nowak, Pol 8.33 Berend, GDR 8.33 Sukniewicz, Pol High Jump 6'144 Witschas, GDR 6'2½ Meyfarth, GFR 6'2½ Meyfarth, GFR 6'1½ Brill, Can 6'1½ Boschert, GFR 6'0% Kirst, GDR 6'0 Bouma, Hol 6'0 Filatova, SU
2:04.9 Wellman, GFR 2:04.9 Stoyeva, Bul 2:05.0 Barkusky, GDR 2:05.1 Klapezynska, Pol 2:05.6 KRUDSON, USA 2:05.6 Kraus, GFR 2:05.7 Wasniewska, Pol 2:05.7 Hoffman, Can Long Jump 21.4 Nygrynova, CS 21.2 WATSON, USA 20'11½ Lomakina, SU 20'10½ Xalter, GFR 20'10½ Eppinger, GFR 20'10½ Catineanu, Rum 20'10 Alfeyeva, SU 20'10 Timochova, SU	8.20 Anissimova, SU 8.22 Antenen, Swi 8.24 Fiedler, GDR 8.25 Worochobko, SU 8.30 Kempin, GFR 8.32 Nowak, Pol 8.33 Berend, GDR 8.33 Sukniewicz, Pol High Jump 6'44 Witschas, GDR 6'2½ Meyfarth, GFR 6'2½ Meyfarth, GFR 6'1½ Brill, Can 6'1¼ Boschert, GFR 6'0¼ Kirst, GDR 6'0 Bouma, Hol 6'0 Filatova, SU 6'0 Bradacova, CS
2:04.9 Wellman, GFR 2:04.9 Stoyeva, Bul 2:05.0 Barkusky, GDR 2:05.1 Klapezynska, Pol 2:05.6 KNUDSON, USA 2:05.6 Kraus, GFR 2:05.7 Wasniewska, Pol 2:05.7 Hoffman, Can Long Jump 21'44 Nygrynova, CS 21'2 WATSON, USA 20'11½ Lomakina, SU 20'10½ Kalter, GFR 20'10½ Hedicke, GFR 20'10½ Eppinger, GFR 20'10½ Catineanu, Rum 20'10 Alfeyeva, SU 20'8½ Potapova, SU	8.20 Anissimova, SU 8.22 Antenen, Swi 8.24 Fiedler, GDR 8.25 Worochobko, SU 8.30 Kempin, GFR 8.32 Nowak, Pol 8.33 Berend, GDR 8.33 Sukniewicz, Pol High Jump 6'4% Witschas, GDR 6'2½ Meyfarth, GFR 6'2½ HUNTLEY, USA 6'1½ Brill, Can 6'1½ Brill, Can 6'1½ Boschert, GFR 6'0% Kirst, GDR 6'0 Bouma, Hol 6'0 Filatova, SU 6'0 Bradacova, CS 6'0 Debourse, Fra
2:04.9 Wellman, GFR 2:04.9 Stoyeva, Bul 2:05.0 Barkusky, GDR 2:05.1 Klapezynska, Pol 2:05.6 KRUDSON, USA 2:05.6 Kraus, GFR 2:05.7 Wasniewska, Pol 2:05.7 Hoffman, Can Long Jump 21.4 Nygrynova, CS 21.2 WATSON, USA 20'11½ Lomakina, SU 20'10½ Xalter, GFR 20'10½ Kalter, GFR 20'10½ Eppinger, GFR 20'10½ Catineanu, Rum 20'10 Alfeyeva, SU 20'8½ Potapova, SU Shot Put	8.20 Anissimova, SU 8.22 Antenen, Swi 8.24 Fiedler, GDR 8.25 Worochobko, SU 8.30 Kempin, GFR 8.32 Nowak, Pol 8.33 Berend, GDR 8.33 Sukniewicz, Pol High Jump 6'44 Witschas, GDR 6'2½ Meyfarth, GFR 6'2½ Meyfarth, GFR 6'2½ HUNTLEY, USA 6'1½ Brill, Can 6'1½ Boschert, GFR 6'0% Kirst, GDR 6'0 Bouma, Hol 6'0 Filatova, SU 6'0 Bradacova, CS 6'0 Debourse, Fra 6'0 Krause, GDR
2:04.9 Wellman, GFR 2:04.9 Stoyeva, Bul 2:05.0 Barkusky, GDR 2:05.1 Klapezynska, Pol 2:05.6 KRUDSON, USA 2:05.6 Kraus, GFR 2:05.7 Wasniewska, Pol 2:05.7 Hoffman, Can Long Jump 21.4 Nygrynova, CS 21.2 WATSON, USA 20'11½ Lomakina, SU 20'10½ Xalter, GFR 20'10½ Kalter, GFR 20'10½ Catineanu, Rum 20'10 Alfeyeva, SU 20'10 Timochova, SU 20'8½ Potapova, CS Shot Put 69'4 Fibingerova, CS	8.20 Anissimova, SU 8.22 Antenen, Swi 8.24 Fiedler, GDR 8.25 Worochobko, SU 8.30 Kempin, GFR 8.32 Nowak, Pol 8.33 Berend, GDR 8.33 Sukniewicz, Pol High Jump 6'44 Witschas, GDR 6'2½ Meyfarth, GFR 6'2½ Meyfarth, GFR 6'2½ Mill, Can 6'1½ Boschert, GFR 6'0¼ Kirst, GDR 6'0 Bouma, Hol 6'0 Filatova, SU 6'0 Bradacova, CS 6'0 Debourse, Fra 6'0 Krause, GDR 6'0 Hubnerova, CS
2:04.9 Wellman, GFR 2:04.9 Stoyeva, Bul 2:05.0 Barkusky, GDR 2:05.1 Klapezynska, Pol 2:05.6 Kruus, GFR 2:05.7 Wasniewska, Pol 2:05.7 Hoffman, Can Long Jump 21'4 Nygrynova, CS WATSON, USA 20'11½ Lomakina, SU 20'10½ Kalter, GFR 20'10½ Hedicke, GFR 20'10½ Eppinger, GFR 20'10½ Eppinger, GFR 20'10½ Catineanu, Rum 20'10 Alfeyeva, SU 20'10 Timochova, SU 20'8½ Potapova, CS 67'0 Adam, GDR	8.20 Anissimova, SU 8.22 Antenen, Swi 8.24 Fiedler, GDR 8.25 Worochobko, SU 8.30 Kempin, GFR 8.32 Nowak, Pol 8.33 Berend, GDR 8.33 Sukniewicz, Pol High Jump 6'44 Witschas, GDR 6'2½ Meyfarth, GFR 6'2½ Meyfarth, GFR 6'1½ Brill, Can 6'1½ Boschert, GFR 6'0¼ Kirst, GDR 6'0 Bouma, Hol 6'0 Filatova, SU 6'0 Bradacova, CS 6'0 Debourse, Fra 6'0 Krause, GDR 6'0 Hubnerova, CS 6'0 Walker, Can
2:04.9 Wellman, GFR 2:04.9 Stoyeva, Bul 2:05.0 Barkusky, GDR 2:05.1 Klapezynska, Pol 2:05.6 KNUDSON, USA 2:05.6 Kraus, GFR 2:05.7 Wasniewska, Pol 2:05.7 Hoffman, Can Long Jump 21'44 Nygrynova, CS 21'2 WATSON, USA 20'11½ Lomakina, SU 20'10½ Xalter, GFR 20'10½ Hedicke, GFR 20'10½ Eppinger, GFR 20'10½ Eppinger, GFR 20'10½ Catineanu, Rum 20'10 Alfeyeva, SU 20'10 Timochova, SU 20'8½ Potapova, SU 20'8½ Potapova, CS 67'0 Adam, GDR 63'5¾ Christova, Bul	8.20 Anissimova, SU 8.22 Antenen, Swi 8.24 Fiedler, GDR 8.25 Worochobko, SU 8.30 Kempin, GFR 8.32 Nowak, Pol 8.33 Berend, GDR 8.33 Sukniewicz, Pol High Jump 6'44 Witschas, GDR 6'2½ Meyfarth, GFR 6'2½ Meyfarth, GFR 6'1½ Brill, Can 6'1¼ Boschert, GFR 6'0¼ Kirst, GDR 6'0 Bouma, Hol 6'0 Filatova, SU 6'0 Bradacova, CS 6'0 Debourse, Fra 6'0 Krause, GDR 6'0 Hubnerova, CS 6'0 Walker, Can 6'0 Few, GB
2:04.9 Wellman, GFR 2:04.9 Stoyeva, Bul 2:05.0 Barkusky, GDR 2:05.1 Klapezynska, Pol 2:05.6 KNUDSON, USA 2:05.6 Kraus, GFR 2:05.7 Wasniewska, Pol 2:05.7 Hoffman, Can Long Jump 21'44 Nygrynova, CS 21'2 WATSON, USA 20'11½ Lomakina, SU 20'10½ Kalter, GFR 20'10½ Hedicke, GFR 20'10½ Eppinger, GFR 20'10½ Eppinger, GFR 20'10½ Catineanu, Rum 20'10 Alfeyeva, SU 20'10 Timochova, SU 20'8½ Potapova, SU Shot Put 69'4 Fibingerova, CS 67'0 Adam, GDR 63'5¾ Christova, Bul 62'5¾ Kratschevskaya, SU	8.20 Anissimova, SU 8.22 Antenen, Swi 8.24 Fiedler, GDR 8.25 Worochobko, SU 8.30 Kempin, GFR 8.32 Nowak, Pol 8.33 Berend, GDR 8.33 Sukniewicz, Pol High Jump 6'44 Witschas, GDR 6'2½ Meyfarth, GFR 6'2½ Meyfarth, GFR 6'1½ Brill, Can 6'1½ Boschert, GFR 6'0¼ Kirst, GDR 6'0 Bouma, Hol 6'0 Filatova, SU 6'0 Bradacova, CS 6'0 Debourse, Fra 6'0 Krause, GDR 6'0 Hubnerova, CS 6'0 Walker, Can
2:04.9 Wellman, GFR 2:04.9 Stoyeva, Bul 2:05.0 Barkusky, GDR 2:05.1 Klapezynska, Pol 2:05.6 KRUDSON, USA 2:05.6 Kraus, GFR 2:05.7 Wasniewska, Pol 2:05.7 Hoffman, Can Long Jump 21.4 Nygrynova, CS 21.2 WATSON, USA 20'11½ Lomakina, SU 20'10½ Xalter, GFR 20'10½ Eppinger, GFR 20'10½ Eppinger, GFR 20'10½ Catineanu, Rum 20'10 Alfeyeva, SU 20'10 Timochova, SU 20'8½ Potapova, SU Shot Put 69'4 Fibingerova, CS 67'0 Adam, GDR 63'5¼ Christova, Bul 62'5¾ Kratschevskaya, SU 61'5¾ Bufetova, SU	8.20 Anissimova, SU 8.22 Antenen, Swi 8.24 Fiedler, GDR 8.25 Worochobko, SU 8.30 Kempin, GFR 8.32 Nowak, Pol 8.33 Berend, GDR 8.33 Sukniewicz, Pol High Jump 6'44 Witschas, GDR 6'2½ Meyfarth, GFR 6'2½ Meyfarth, GFR 6'1½ Brill, Can 6'1¼ Boschert, GFR 6'0¼ Kirst, GDR 6'0 Bouma, Hol 6'0 Filatova, SU 6'0 Bradacova, CS 6'0 Debourse, Fra 6'0 Krause, GDR 6'0 Hubnerova, CS 6'0 Walker, Can 6'0 Few, GB
2:04.9 Wellman, GFR 2:04.9 Stoyeva, Bul 2:05.0 Barkusky, GDR 2:05.1 Klapezynska, Pol 2:05.6 KNUDSON, USA 2:05.6 Kraus, GFR 2:05.7 Wasniewska, Pol 2:05.7 Hoffman, Can Long Jump 21.4 Nygrynova, CS 21.2 WATSON, USA 20'11½ Lomakina, SU 20'10½ Xalter, GFR 20'10½ Kalter, GFR 20'10½ Eppinger, GFR 20'10½ Eppinger, GFR 20'10½ Eppinger, GFR 20'10½ Catineanu, Rum 20'10 Alfeyeva, SU 20'8½ Potapova, SU 20'8½ Potapova, SU Shot Put 69'4 Fibingerova, CS 67'0 Adam, GDR 63'5¼ Kratschevskaya, SU 61'5¾ Kratschevskaya, SU 61'5¾ Bufetova, SU 61'1½ Lowe, GDR	8.20 Anissimova, SU 8.22 Antenen, Swi 8.24 Fiedler, GDR 8.25 Worochobko, SU 8.30 Kempin, GFR 8.32 Nowak, Pol 8.33 Berend, GDR 8.33 Sukniewicz, Pol High Jump 6'44 Witschas, GDR 6'2½ Meyfarth, GFR 6'2½ HUNTLEY, USA 6'1½ Brill, Can 6'1½ Boschert, GFR 6'0¼ Kirst, GDR 6'0 Bouma, Hol 6'0 Filatova, SU 6'0 Bradacova, CS 6'0 Debourse, Fra 6'0 Krause, GDR 6'0 Hubnerova, CS 6'0 Walker, Can 6'0 Few, GB 6'0 Holzapfel, GFR
2:04.9 Wellman, GFR 2:04.9 Stoyeva, Bul 2:05.0 Barkusky, GDR 2:05.1 Klapezynska, Pol 2:05.6 Kruus, GFR 2:05.7 Wasniewska, Pol 2:05.7 Hoffman, Can Long Jump 21.4 Nygrynova, CS WATSON, USA 20.11½ Lomakina, SU 20.10½ Kalter, GFR 20.10½ Hedicke, GFR 20.10½ Eppinger, GFR 20.10½ Eppinger, GFR 20.10½ Catineanu, Rum 20.10 Alfeyeva, SU 20.10 Timochova, SU 20.18½ Potapova, SU 20.18½ Fibingerova, CS 67.0 Adam, GDR 63.5 Christova, Bul 62.5 Kratschevskaya, SU 61.5 Bufetova, SU 61.5 Bufetova, SU 61.1 Lowe, GDR 60.2 Stoyanova, Bul	8.20 Anissimova, SU 8.22 Antenen, Swi 8.24 Fiedler, GDR 8.25 Worochobko, SU 8.30 Kempin, GFR 8.32 Nowak, Pol 8.33 Berend, GDR 8.33 Sukniewicz, Pol High Jump 6'44 Witschas, GDR 6'2½ Meyfarth, GFR 6'2½ Meyfarth, GFR 6'1½ Brill, Can 6'1¼ Boschert, GFR 6'0¼ Kirst, GDR 6'0 Bouma, Hol 6'0 Filatova, SU 6'0 Bradacova, CS 6'0 Debourse, Fra 6'0 Krause, GDR 6'0 Hubnerova, CS 6'0 Walker, Can 6'0 Few, GB
2:04.9 Wellman, GFR 2:04.9 Stoyeva, Bul 2:05.0 Barkusky, GDR 2:05.1 Klapezynska, Pol 2:05.6 KNUDSON, USA 2:05.6 Kraus, GFR 2:05.7 Wasniewska, Pol 2:05.7 Hoffman, Can Long Jump 21'44 Nygrynova, CS 21'2 WATSON, USA 20'11½ Lomakina, SU 20'10½ Kalter, GFR 20'10½ Hedicke, GFR 20'10½ Eppinger, GFR 20'10½ Eppinger, GFR 20'10½ Eppinger, GFR 20'10½ Catineanu, Rum 20'10 Alfeyeva, SU 20'10 Timochova, SU 20'8½ Potapova, SU Shot Put 69'4 Fibingerova, CS 67'0 Adam, GDR 63'5¾ Christova, Bul 62'5¼ Kratschevskaya, SU 61'5¼ Bufetova, SU 61'1½ Lowe, GDR 60'2 Stoyanova, Bul 59'5¾ Droese, GDR	8.20 Anissimova, SU 8.22 Antenen, Swi 8.24 Fiedler, GDR 8.25 Worochobko, SU 8.30 Kempin, GFR 8.32 Nowak, Pol 8.33 Berend, GDR 8.33 Sukniewicz, Pol High Jump 6'144 Witschas, GDR 6'2½ Meyfarth, GFR 6'2½ HUNTLEY, USA 6'1½ Brill, Can 6'0¼ Kirst, GDR 6'0 Bouma, Hol 6'0 Filatova, SU 6'0 Bradacova, CS 6'0 Debourse, Fra 6'0 Krause, GDR 6'0 Hubnerova, CS 6'0 Walker, Can 6'0 Few, GB 6'0 Holzapfel, GFR
2:04.9 Wellman, GFR 2:04.9 Stoyeva, Bul 2:05.0 Barkusky, GDR 2:05.1 Klapezynska, Pol 2:05.6 Kruus, GFR 2:05.7 Wasniewska, Pol 2:05.7 Hoffman, Can Long Jump 21.4 Nygrynova, CS WATSON, USA 20.11½ Lomakina, SU 20.10½ Kalter, GFR 20.10½ Hedicke, GFR 20.10½ Eppinger, GFR 20.10½ Eppinger, GFR 20.10½ Catineanu, Rum 20.10 Alfeyeva, SU 20.10 Timochova, SU 20.18½ Potapova, SU 20.18½ Fibingerova, CS 67.0 Adam, GDR 63.5 Christova, Bul 62.5 Kratschevskaya, SU 61.5 Bufetova, SU 61.5 Bufetova, SU 61.1 Lowe, GDR 60.2 Stoyanova, Bul	8.20 Anissimova, SU 8.22 Antenen, Swi 8.24 Fiedler, GDR 8.25 Worochobko, SU 8.30 Kempin, GFR 8.32 Nowak, Pol 8.33 Berend, GDR 8.33 Sukniewicz, Pol High Jump 6.44 Witschas, GDR 6.2½ Meyfarth, GFR 6.2½ Meyfarth, GFR 6.2½ Brill, Can 6.1½ Brill, Can 6.1½ Brill, Can 6.1½ Brill, Can 6.0% Kirst, GDR 6.0 Bouma, Hol 6.0 Filatova, SU 6.0 Bradacova, CS 6.0 Debourse, Fra 6.0 Krause, GDR 6.0 Krause, GDR 6.0 Walker, Can 6.0 Few, GB 6.0 Holzapfel, GFR

LETTER FROM DEDE MAVIS, Los Gatos, Cal.

"I really enjoy reading Women's Track & Field World, and I am glad that I sent my subscription for this magazine in December. I have not yet received the March edition of WTFW and here it is April already! I sure hope to receive the April edition before May! Please send my March edition as soon as you can. Looking forward to reading both magazines."

NATIONAL AAU INDOOR RESULTS (Courtesy Bob Hersh) 60y dash trials: I, 1-Martha Watson 6.8, 2-Carol Cummings nt,

3-Deborah Clay (TSU) nt; also ran Margaret Ransom (Xavier) nt, Theresa Montgomery (BRTC) nt and Audrey Reid (TWU) nt. II, 1-Angel Doyle 6.6, 2-Pat Collins El (Atoms) nt, 3-Harris (OhioS) nt, also ran Rochelle Davis (TWU) nt, Deborah Moses (ChiZeph) nt. III, 1-Alice Annum (SITC) 6.7, 2-Janet Brown (TWU) nt, 3-Dollie Fleetwood (SCC) nt, also ran Valerie Milan (MDYF) nt, Beatrice Emodi (UNLV) nt. 220y dash trials: I, 1-Theresa Montgomery 24.8, 2-Michelle McMillan (Atoms) 25.0, 3-Gwen Norman (SITC) 25.0, 4-Fran Sichting 25.3; II, 1-Rose Allwood (SITC) 24.6, 2-Linda Cordy (Atoms) 24.9, 3-Shanon Dabney (Clippers) 26.5; III, 1-Rosalyn Bryant 24.0, 2-Rhonda McManus 25.7. 60y Hurdles trials: Add Heat 5, 1-Sonya Hardy (BC) 8.1, 2-Cheryl Rogers (MDYF) nt, 3-Gale Fitzgerald (Un) nt. Semifinals, I, 1-Van Wolvelaere 7.6, 2-Oshikoya (SITC) nt, 3-Hardy (BC) nt, 4-Vaamonde (TWU) nt (not listed in any heat), 5-Carmen Brown (Atoms) nt; II, 1-LaPlante 7.5, 2-Neal (Phil Hawks) nt, 3-Mamie Rallins (TSU) nt, 4-Mitzi McMillin (UCol) nt, 5-Cheryl Rogers nt. 640y Relay trials: I, 1-Texas Women's University 1:12.7, 2-West Suburban TC 1:13.3, 3-MDYF 1:13.6, 4-Denny AC 1:17.6, 5-Villanova 1:18.2; II, 1-Atoms "B" 1:11.6, 2-New Orleans Superdames 1:13.1, 3-Frederick TFC 1:15.0, 4-Mallery Challengers, nt, 5-Oceanhill Cheetahs 1:18.0; III, 1-SITC 1:11.7, 2-Prairie View A&M 1:12.1, 3-Padukies 1:16.2, 4-Liberty AC 1: 16.4; TV, 1-Atoms "A" 1:13.4, 2-NY PAL 1:13.6, 3-Falmouth AC 1:15.4, 4-Cavalette TC 1:16.2. Medley Relay Trials: I, 1-SITC 1:46.5, 2-Mallory Challengers 1:51.2, 3-Frederick TFC 1:51.5, 4-CCNY 1:57.0, II, 1-Padukies 1:49.2, 2-NY PAL 1:50.2, 3-Atoms "B" 1:52.0, 4-Gateway TC 1:53.0; III, 1-New Orleans Superdames 1:46.2, 2-SITC 1:46.9, 3-Prairie View 1:48.0, 4-Villanova 1:55.5; IV, 1-Atoms "A" 1:46.1, 2-West Suburban TC 1:51.0, 3-Falmouth AC 1:53.2.
Mile Relay Trials: I, 1-Atoms "A" 3:53.9, 2-New Orleans Superdames 3:56.2, 3-Cavalette TC 4:01.7, 4-Frederick TFC 4:09. 7, 5-Central Jersey TC 4:17.2; II, 1-Atoms "B" 3:53.6, 2-Capitol City Comets 3:59.7, 3-Syracuse Chargers 3:59.7, 4-Denny AC 4:08.7, 5-Falmouth "B" 4:10.8; III, 1-SITC 3:52.3, 2-Liberty AC 4:10.7, 3-Gateway TC 4:11.4, 4-Sweetheart AC 4:16.7; IV, 1-Falmouth TC "A" 4:01.3, 2-Ocean Hill Cheetahs 4:02.1, 3-Liberty AC "A" 4:08.5, 4-Mallery Challengers 4:08.8. High Jump: 6-Karen Lyn Krichko 5'6, 7-Becky Deetz 5'6. No others cleared opening height of 5'6 including Cindy Gilbert (UCIA), Toni Jones, Jackie James, Ramona Wirostek, Maureen Fitzpatrick, Marie-Jose Turcotte.

OLYMPIC GAMES STANDARDS

Through the courtesy of Dan Ferris, here are the Olympic qualifying standards as set by the IAAF:

(Entry standards where 2nd or 3rd competitors are entered for an event: Performances must be accomplished under the conditions required for the recognition of National Records. The period during which entry standards must have been achieved will be 31 May 1975 to 5 July 1976. The closing date for the receipt of individual entries by the Montreal Organising Committee will be 12 July 1976.

100m	11.4	(Hand) (Electric)	High Jump Long Jump	1.82	5'11½ 20'10	
200m	23.5	(Hand)	THE PERSON	13		
	23.74	(Electric)				
400m	53.5	(Hand)	Shot Put	16.60	54'51/2	
	53.64	(Electric)	Discus	56.00	183'9	
800m	2:04.0		Javelin	55.00	180'5	
1500m	4:15.0					
100mH	13.4	(Hand)				
	13.64	(Electric)	Pentathlon	43	00 pts.	

Qualifying standards for participation in the competition proper: (marks which must be achieved at the qualifying trials) High Jump 1.80/5'10%; Long Jump 6.30/20'8; Shot 16.50/54'1%; Discus 55.00/180'5; Javelin 54.50/178'9%.

CLUB RECORD CONTEST

Repeating their 1974 victories, West Germany's "Tus Levenkusen" and the Los Angeles Track Club took the Club Record Contest titles as best in the world and best in the USA. The German group has put together an amazing list of club marks and the LA group is far and away the best in the United States. Following the LATC this year is the La Jolla TC, presently in a state of suspended animation awaiting reinstatement by the AAU after being disbanded for a spell, followed by the Delaware Sports Club. These two teams reversed their finish of last year. In 1974, the Atoms enjoyed fourth position followed by Albuquerque Olympette Club. This year the Atoms have dropped to 10th and Albuquerque 6th. National AAU Champion Sports International is in 11th position, leaving one to ask just what it takes to be the National Champion? Once again we are indebted to Winfried Kramer for his acurate reporting of the two Germanies, Daniel Grinberg for Poland and Ted Radcliffe for Canada. (*=converted from yards).

	,		,
UNITED STATES CLUBS POINTS	INTERNATIONAL DIVISION POINTS	1-Tus Levenkusen (GFR) - 13612	2-Los Angeles TC - 13002
1-Los Angeles TC 13002	1-Tus Levenkusen (GPR) 13612	100 11.3 Heide Rosendahl	10.9* Chi Cheng
2-La Jolla TC 11881	2-Los Angeles TC (USA) 13002	200 23.0 Heide Rosendahl	22.4 Chi Cheng
3-Delaware SC 11818	3-SKRA Warszawa (Pol) 12890	400 50.9 Rita Wilden	52.2* Chi Cheng
4 Cleveland TC 11479	4-DHfk Leipzig (GDR) 12757	800 2:01.5 Gisela Klein	2:07.2 Judy Graham
5-Liberty AC 11341	5-N.Oe Energie (Aut) 12711	1500 4:06.7 Ellen Tittel	4:26.0 Julie Brown
6-Albuquerque OC 11237	6-Dynamo Berlin (GDR) 12698	100H 13.1 Heide Rosendahl	12.8 Chi Cheng
7-Millbrae Lions 11127	7-Gwardia Warszawa (Pol) 12672	400H 58.4 Erika Weinstein	63.5 Marilyn Neufville
8-La Mirada Meteors 10998	8-Vancouver OC (Can) 12515	HJ 5'11% Christel Voss	5'9% Sandi Goldsberry
9-The Colorado Gold 10967	9-ASK Potsdam (GDR) 12498	LJ 22'5% Heide Rosendahl	21'7 Martha Watson
10-Atoms TC 10857	10-Polonia Warszawa (Pol) 12351	SP 55'71/2 Liesel Westermann	53'5½ Jan Svendsen
11-Sports Internatnal 10673	11-SC Chemie Halle (GDR) 12343	DT 213'1 Liesel Westermann	189'0 Olga Connolly
12-LB Comets 10644	12-Gwardia Olsztyn (Pol) 12325	JT 191'5 Anneliese Gerhards	203'2 Kathy Schmidt
13-Kettering Striders 10572	13-Gornik Zabrze (Pol) 12210	Pent 4791 Heide Rosendahl	4142 Pat Bank
14-Ohio TC 10412	14-Mus-Azs Warszawa (Pol) 12155		Tab Balli
15-Phoenix TC 10394	15-ASC Dormstadt (GFR) 12141	3-Skra Warszawa (Pol) - 12890	4-DHfk Leipzig (GDR)-12757
16-Blue Ribbon TC 10299	16-Turbine Erfurt (GDR) 12100	100 11.1 Klobukovska	11.1 Christa Heinich
17-Seattle Dynamics 10265	17-SC Cottbus (GDR) 11979	200 22.9 Klobukovska	22.9 Barbel Eckert
	18-SC Magdeburg (GDR) 11939	400 52.0 Kacperczyk	51.8 Renate Siebach
		800 2:01.9 Kacperczyk	2:03.5 Beate Wobig
19-Peoria Pacettes 10253		1500 4:26.1 Bukis	4:07.6 Regine Kleinau
20-Falcon TC 10191	20-SC Leipzig (GDR) 11880	100H 12.7 Straszynska	12.6 Karin Balzer
21-Padukies TC 10093	21-Empor Rostock (GDR) 11873	400H 56.5 Kacperczyk	
22-Nebraska TC 9963	22-SC Neurandenburg (GDR) 11863	HJ 5'7 Szadkowska	6'2% Rita Kirst
23-Tennessee State 9959	23-SC Einheit Dresden(GDR) 11859	LJ 20'10% Sadalska	21'6% Burghild Wieczrek
24-West Suburban TC 9868	24-Delaware SC (USA) 11818	SP 48'1½ Zieba	66'4 Margitta Gummel
25-Dryades Street YMCA 9827	25-Saskatoon TFC (Can) 11716	DT 155'8 Przybylska	208'10 Karin Illgen
26-Flanagan Clan 9643	26-Motor Jena (GDR) 11584	JT 204'4 Jaworska	195'10 Marion Luttge
27-Duke City Dashers 9516	27-TSC Berlin (GDR) 11575	Pent 4113 Rurka	4308 Angela Schmalfeld
28-Indianola TC 9457	28-SC Traktor Schwerin(GDR)11515	The second and the contract of	
29-Motor City TC 9452	29-Cleveland TC (USA) 11479	5-N.Oe Energie (Austria)-12711	6-Dynamo Berlin (GDR)-12698
30-Mayor Daley YF 9402	30-Bayer Leverkusen (GFR) 11478	100 11.6 Helga Kapfr	ll.l Doris Maletzki
31-Gateway TC 9299	31-ASV Cologne (GFR) 11444	200 23.8 Helga Kapfr	22.3 Doris Maletzki
32-Woodland HS, Wash 9238	32-Liberty AC (USA) 11341	400 51.8 Helga Kapfr	51.0 Monika Zehrt
33-Flathead Vly Tmb 9162	33-Albuquerque OC (USA) 11237	800 2:01.5 Maria Sykora	2:00.1 Karin Krebs
34-Oregon TC 9123	34-1860 Munchen (GFR) 11179	1500 4:45.3 Maria Sykora	4:04.1 Karin Burneleit
35-Wolverine TC 9037	35-Van.Optimist Str (Can) 11163	100H 13.5 Liese Prokop	13.3 Monika Hys
36-Canton TC 9021	36-Scarborough CL (Can) 11154	400H 57.3 Maria Sykora	
37-Salem TC 8974	41-SC Karl-Marx-Stadt (GDR)10846	HJ 6'4 Ilona Gusenabuer	6'0 Elke Kalliwoda
38-Western Penn TC 8902	45-Calgary Spartans (Can) 10563	LJ 21'3% Liese Prokop	21'3% Hildrun Laufer
39-Shore AC 8858	49-Optimist Striders (Can) 10296	SP 52'2% Liese Prokop	67'71/2 Marianne Adam
40-Wills Spikettes 8857	54-Riverside Kiwanis (Can) 10155	DT 126'6 Liese Prokop	187'6 Ilona Schoknecht
41-Syracuse Chargers 8809	55-Hamburg SV (GFR) 10145	JT 202'9 Eva Janko	211'1 Jaqueline Todten
42-Houston Astrobelles 8012	56-Victoria Evergreen (Can)10108	Pent 4727 Liese Prokop	4135 Elke Ahrendt
43-Thunderbolt TC 7995			
44-Thurston Cty Strid 7969	60-Richmond Kajacks (Can) 9924		
45-Palm Springs Fillies 7953	79-Riverside TFC (Can) 8574 80-Kitchener-Watrlo (Can) 8324		
46-Age Group AA 7730	80-Kitchener-Watrlo (Can) 8324 81-Sarnia TC (Can) 8137		
47-Garland TC 6875	OI-parilla 10 (ball)		
48-Ft Wayne PAL 6691			
49-Redlands University 6471			
50-Skeeters TC 6373			
E C 11 11 (D 2) 20(E0	0	20 300 300 000	Life and street Reven
7-Gwardia Warszawa (Pol) - 12672		K Potsdam (GDR) - 12498 10-Poloni	ia Warszawa (Pol) - 12351
100 11.2 Szubert		.0 Ellen Strophal 10.9	Irena Szewinska
200 23.3 Szubert		.7 Ellen Strophal 22.0	Irena Szewinska
400 54.0 Zwolinska		.7 Ellen Streidt 49.9	Irena Szewinska
800 2:07.8 Kaliszczuk	2:03.0 Maureen Crowley 2:08		Lubelska
1500 4:28.2 Kozlowska	4:10.5 Thelma Wright 4:22		Lubelska
100H 12.5 Nowak		.1 Burglinde Pollak 14.0	Irena Szewinska
400H 58.9 Zwelinska	67.8 Jean Sparling	63.0	Kielich
HJ 5'6 Krzesniak		2% Rita Kirst 5'6	Irena Kirzenstein
LJ 19'11% Janowicz	21'2 Penny May 21'		Irena Kirzenstein
SP 62'6½ Chewinska	47'10% Joan Pavelich 54'		Michalczyk
DT 187'5 Rosani	169'7 Joan Pavelich 219'	10 Gabrielle Hinzmann 163'11	Michalczyk
JT 168'2 Kesra	186'7 Jay Dahlgren 175'	ll Marianne Bucholz 152'11	Kulesza
Pent 3900 Szkezyngier	4202 Penny May 49	32 Burglinde Pollak 4050	Irena Szewinska

Scoring is done by the Official IAAF Women's T&F Scoring Table - plus our own table for the 400mH and the pentathlon...For 1975 we will add the 3000m run....Conversion of the mile/1500 is done via tables published by Pete Pozzoli....When the German clubs begin to run the 400m hurdles, look out!.....90 Clubs participated in this year's contest, the largest number yet.....

L-LOS ANGELES TO	C - 13002	2-LA JOL	LA TC - 11881	4-CLEVEL	AND TC - 11479	5-LIBERT	Y AC - 11341
THE RESERVE AND ADDRESS OF THE PARTY OF THE	ni Cheng	1111.4	Bobbette Krug	11.5	Robyn Russell	11.4	Kathie Lawson
	ni Cheng	24.4	Sandy Muse	23.9	Robyn Russell	23.1	Kathie Lawson
· ·	ni Cheng	53.7	Janice Wiser	53.9	Madeline Manning	55.1	Laurie Figureid
	udy Graham	2:16.2	Carolyn McDonald	2:05.1	Madeline Manning	2:06.8	Francie Johnson
.500 4:26.0 Ji	alie Brown	4:44.4	Kathy Greer	4:36.7	Sandra Knott	4:12.8	Francie Johnson
.OOH 12.8 C	ni Cheng	13.2	Pat Johnson	14.4	Mary Ayers	14.2	Kathy Guiney
-OOH 63.5 Ma	arilyn Neufville	63.4	Pia Hakansson	65.5	Mary Ayers	70.6	Sydney Wilkinson
	andi Goldsberry	5'10%	Cindy Gilbert	5'81/2	Eleanor Montgomery	5'7	Venetia Constantin
LJ 21'7 Ma	artha Watson	19'7%	Lorna Tinney	18'8	Mary Ayers	19'7/2	Bethe McBride
	an Svendsen	50'61/2	Jan Svendsen	48 1 31/2	Sharon Shepherd	42'2	Sandy Drew
Water Committee of the	lga Connolly	173'11	Joan Pavelich	155'1	Sharon Shepherd	132'0	Betty McDonnell
CONTROL OF THE PARTY OF THE PAR	athy Schmidt	166'4	Karin Smith	139'10	Linda Helmink	157'2	Louise Halle
	at Bank	4024	Lorna Tinney	3736	Mary Ayers	3460	Neysa Miller
-Albuquerque O	3 - 11237	7_Millhr	ae Lions - 11127		ada Meteors - 10998	o-The Co	olorado Gold - 1096
	ora Carter	111.6	Kathy Smallwood	12.0	Carol Burkland	12.6	Jill Weeland
	isa Gibbs	24.0	Pat Winslow	24.8	Carol Burkland	24.9	Wendy Koenig
A STATE OF THE PARTY OF THE PAR	arol Hudson	55.5	Nancy Mullen	56.3	Clydine Crowder	54.5	Wendy Koenig
	arol Hudson	2:06.5	Cis Schafer	2:10.1	Debbie Heald	2:02.9	Wendy Koenig
	arol Hudson	4:37.0	Linda McCain	4:19.6	Debbie Heald	4:29.3	Barbara Lawson
	allie Caton	14.1	Marilyn King	14.3	Wilson & Crowder	14.8	Wendy Koenig
	isa Chiavario	T-1.T	ser andre ward	60.0		59.1	
		5171/	Pat Winelow		Clydine Crowder		Wendy Koenig
	atie Solon	5'7%	Pat Winslow	5'7%	Deanne Wilson	5'6¾ 19'10¾	Wendy Koenig
	isa Chiavario	20'8	Pat Winslow	18'2	Deanne Wilson		Wendy Koenig
	arbara Butler	50'8	Lynn Graham	45'11%	Emily Dole	116'4	Joan Stratton Joan Stratton
	arbara Butler	166'11	Linda Langford	129'4	Emily Dole		
	erry Blog	160'1	Linda Langford	133'2	Paf Hamlin	102'5	Joan Stratton
	allie Caton	4206	Marilyn King	2326	Erin Pike	4167	Wendy Koenig
0 - Atoms - 10			s International - 10673	the state of the s	mets - 10644		ering Striders-1057
	at Hawkins	11.1	Alice Annum	11.6	Douglas & Watson	12.0	Gail Miller
	at Hawkins	22.8	Alice Annum	24.8	T. San Agustine	25.1	Gail Miller
	heryl Toussaint	52.3	Charlette Cooke	55.9	T. San Agustine	57-3	Teri Seippel
	heryl Toussaint	2:02.5	Robin Campbell	2:10.7	Patty Cape	2:11.7	Karen MacHarg
	heryl Toussaint	4:21.1	Robin Campbell	4:44.2	Pam Jewell	4:27.4	Brenda Webb
	at Hawkins	13.1	Lacey O'Neal	14.0	Janice Lester	15.0	Lale Yurdakul
	ale Fitzgerald	61.4	Suzie White	59.5	Janice Lester	64.0	Marie Henry
HJ 5'7% G	ale Fitzgerald	5'4	Tara Sheldon	5'6	Cam Conly	5'7	Teri Seippel
	ale Fitzgerald	18'10	Jane Burnett	21'3	Martha Watson	18'71/2	Lale Yurdakul
	ale Fitzgerald	39'11	Lacey O'Neal	45 61/2	Vera Peco	37'81/2	Linda Mauer
	oslyn Hurly	133'1	Debbie Stephens	125'8	Monette Driscoll	133'1	Debbie Stephens
	oslyn Hurly	70'3	Gwen Norman	170'11	Kathy Schmidt	116'11	Debbie Stephens
Pent 4326 G	ale Fitzgerald					3481	Teri Seippel
4-Ohio TC - 10	412	15-Phoen	ix TC - 10394	16-Blue	Ribbon TC - 10299	17-Seatt	tle Dynamics - 1026
100 11.7 L	aurie Barr	11.5	Mavis Laing	12.1	Jan Whitney	12.4	Cindy Burns
200 24.0 L	aurie Barr	23.2	Mavis Laing	25.1	Janis Vetter	24.7	Delores Stoneback
400 54.6 B	eth Warner	52.6	Mavis Laing	54.9	Janis Vetter	55.6	Lindy Oliver
	eth Warner	2:08.0	Anne Gallagher	2:07.9	Debbie Vetter	2:07.4	Liane Swegle
	ath Warner	4:40.2	Nancy Ihrman	4:41.0	Debbie Vetter	4:31.6	Liane Swegle
	eth Warner	13.5	Jan Glotzer	15.4	Debbie Vetter	14.6	Jackie Guichard
	eth Warner	63.6	Anne Gallagher	60.3	Debbie Vetter	63.1	Jackie Guichard
	stelle Baskervle	5'6	Jan Glotzer	5'4	Debbie Vetter	5'5	Mitzi McMillin
	aura Luedemann	19'1/2	Judy Rejebian	17'7%	Debbie Vetter	18'21/2	Cindy Burns
	inda Kate	36 1814	Marilyn Frantz	34'10	Debbie Williams	30 614	Mitzi McMillin
	inda Kate	105'0	Marilyn Frantz	116'6	Debbie Williams	79'91/2	Vickie Wilson
	ean Sweeney	14471	Karen Schwantje	115'5	Janet Black	114'7	Cindy Burns
Pent	ean oweeney	111 1	ner en schwardje	3302	Debbie Vetter	4087	Mitzi McMillin
	11010	70 0 .	- W 10050				
3-Delaware TC -	11818 hris A'Harrah	12.0	s Wrens - 10256 Jennifer Martin	19-Peori	Julie Seaton	20-Falco	Janet Johnson
	hris A'Harrah	25.0	Liz Van Houton	24.3	Julie Seaton	23.9	Janet Johnson
	hris A'Harrah	55.7	Liz Van Houton	57.6	Tami Essington	53.3	Janet Johnson
	iana Stratton	2:22.0	Annette Goodrich	2:18.4	Tami Essington	2:02.2	Doris Brown
	eth Bonner	5:27.3	Deneane Hamby	4:58.0	Bev Roland	4:14.6	Doris Brown
	arol Thomson	14.8	Jackie Van Buskirk	14.5	Debi Kiehoffer		
	arol Thomson	66 3	Annette Goodrich	65.3	Tami Essington	C. (CE) . 1.69	
	aren Moller	5'7	Cindy Mitchell	5'7%	Jean Baltz	5'6	Marjorie Saling
	arol Thomson	18'4	Cindy Mitchell	19'9%	Kim Schofield	17'11	Janet Johnson
SP 50'2 J	ean Roberts	40'1%	Kelly Fuiks	35'11/2	Margie Eckhoff	51'4	Lynette Matthews
		72017	I/ -7 7 - T3 - 21-	77711	Paula DeWitt	159'6	Helen Thayer
DT 183'3 J	ean Roberts	120'7	Kelly Fuiks	113'4		1),0	richen Theyer
DT 183'3 J	ean Roberts endy Sorrick	150'3	Kelly Fuiks	112'7	Doreen Olson	163'0 4064	Virginia Husted

US REPORT

ROCKY MOUNTAIN PENTATHLON

Boulder, Colorado, March 2:-Results of the Rocky Mountain Association pentathlon/triathlon competition:

14/Over: 1-Lisa Thomas 3480 (60yH), 2-Lori West (AlbOC) 3392....5-Laurie Gilliland (AOC) 2932, 6-Lisa Chiavario (AOC) 2797 (No hurdle mark). 10/11, Angie Meininger (Ft.MorganTC) 1142; 12/12, Pam Bonnett (BC) 3152 (50yH); 9/Under, Tiffany Hill (BC) 1025.

PHOENIX ALL COMERS

Phoenix, Arizona, March 8:-Good javelin marks spotlighted another of the Arizona All Comers competitions as San Jose's Nadine Bowers led the field with 151'4.

Open: 440yR, 1-Cactus Wrens 48.2, 2-Mesa TC 48.8; 880yMed, CW 1:48.4; MileR, SJC 4:00.8; 400mH, Carol Bing (SJC) 64.2; 880, 1-Marjorie Kaput (Phoenix TC) 2:19.4, 2-Linda Wright(GG) 2:22.8; Mile, Shari Cassin (ArizTC) 5:09.0; DT, Julie Cart (Scottsdale TC) 128'4; JT, 1-Nadine Bowers (SJC) 151'4, 2-Kelly Fuiks (CW) 143'0, 3-Marilyn White (MTC) 132'10; SP, Den-

ise Holloway (SJC) 42'10; LJ, Shelly Harris (CW) 18'4%w.

14/15: 100, Pam Secchiari (STC) 11.4 (-1.5); DT, Carol Bean (STC) 106 10; JT, Julie Schmelzer (MTC) 125'3; 880, Krista Holmes (STC) 2:21.1; LJ/HJ, Cindy Mitchell (CW) 17'5%/5'4; 440yR, SJC 50.4; MileW, Jackie Peterson (STC) 9:14.9; 100mH, Cindy Mitchell 15.1 (+1.0); 300mH, Johanna Hansen (SJC) 47.5.

GREAT 300 AT BOULDER

Boulder, Colorado, March 9:-Pam Greene and Sonya Hardy locked horns once again in indoor competition at the University of Colorado's field house and both runners turned in fine performances. Hardy pipped Greene in the 60, 6.9 to 7.0, and Greene returned the honors in the 300y, winning in 35.3 to 35.4. Both marks were lifetime bests and moved the two runners to the #2 and #3 spots on the All Time USA list.

Women's Division: 60y, 1-Sonya Hardy (BC) 6.9, 2-Pam Greene (Colst) 7.0 and Rhonda Hackbart (BC) 7.0; 300, 1-Greene 35.3, 2-Hardy 35.4, 3-Lynnae Engdahl (TCG) 36.7; 60yH, Dannette Wilson (BC) 8.3; HJ, Lori West (ColUn) 5'5; SP, Natalie Klein (CSU) 39'8%; 880yMedR, Boulder Cinderbelles 1:49.2.

12/13: 300y, Kathy Weiss (TCG) 37.9.

GREENE 24.8 AT BOULDER

Boulder, Colorado, March 16:-The Rocky Mountain Association stanged its indoor championships which saw Sonya Hardy and Wendy Koenig double winners, but the best mark of the meet was the 24.8 furlong by veteran Pam Greene. Hardy took the 60 and the hurdles, Koenig the 440/880.

Women's Division: 60y, 1-Sonya Hardy (BC) 7.0, 2-Pam Greene (Colst) 7.0; 220, Pam Greene 24.8; 440/880, Wendy Keenig(Colst) 58.7/2:20.8; SP, Natalie Klein (Colst) 41'10; 880yR, Mile High Denver TC 1:47.0; 880yMedR/MileR, Colorado State University 1:57.4/4:03.4.

12/13 Division: 50/220, Felicia DuPuch (ColFlyers) 6.1/ 27.2; 440, Kathy Wiese (TCG) 59.3; Mile, Cara Pratt (TCG) 5:36.5; 50yH, Sylvia Hardy (BC) 7.4; HJ, Hardy 5'1; SP, Christy Ault (Jeffco Jets) 40'6. 10/11: Mile, Tammie Avis (TCG) 5:40.5.

REGION THREE CHAMPIONSHIPS

Nashville, Tennessee, April 5:-Deborah Clay and Madeline Manning Jackson each won two events as Tennessee State staged the Region Three Championships and Development Meet. Sheila Choates had a good 54.7 quartermile heat, then won the final

100/220 (1.5/1.6), Deborah Clay (TSU) 10.6/24.7 (24.5h); 440, 1-Sheila Choates (TSU) 54.9 (54.7h), 2-Karen Willis(TSU) 57.6; 880, Madeline Jackson (ClevTC) 2:23.0; Mile, 1-Jackson 4:54.4, 2-Brenda Webb (KS) 4:59.7; 440yR/880yMedR/MileR, TSU 48.8/1:47.6/3:55.6.

AMERICAN RECORD AT POTTS RELAYS

Boulder, Colorado, March 15:-An assault on rarely-run distances resulted in some new American Records at the Annual Frank Potts Indoor Relays. Wendy Koenig took the record for 500m with a fine 1:13.5 performance bettering Jarvis Scotts mark of 1:14.8 set in 1973. The Boulder Cinderbelles took a crack at the 4x220y relay and came up short although running a good 1:44.0s. Tennessee State zipped to a 1:41.3 in 1974 and SITC has the All-Comers mark at 1:38.6. Pam Greene turned in what is probably the best 300 meters by an American with her mark 39.7s. Best previous run was 40.2 by Delores Stoneback in 1969. Laura Johnson won the 60y in 7.1 and Sonya Hardy took the hurdles in a good 7.8, just 0.1 off her lifetime best.

DUKE CITY INVITATIONAL

Albuquerque, New Mexico, March 16:-Lynn Polk, former Mesa TC performer and now with the Falcon Track Club and Seattle Pacific College, won the three weight events to emerge as the top performer as the Duke City Dashers staged their Invitational.

14/Over: 100/200 (-7.15/-1.79), Alice Watson (Alb.TC) 11.6/26.2; 440, Johanna McMillion (DCD) 58.8; SP/DT/JT, Lynn Polk (FTC) 36'5%/111'11/128'10. 12/13 Division: 100 (-4.47), Donna (Albra) 39'5½; HJ, Mary Sedall (Albra) 4'9; Miler, Albra 4:18.6. 10/11 Division: 440, Vanassa Tatum (DCD) 67.2; HJ, Tracy Brewer (Alvarado TC) 4'8.

SOUTHERN AAU INDOOR

Baton Rouge, Louisiana, March 22:-Southern University unleashed a horde of sprinters to highlight the Southern AAU Indoor Championships as Patricia Henderson, Rhonda McManus and Theresa Montgomery scored good marks. Henderson moved onto the All Time Top Ten for the USA with her 6.6 victory in the 60.

60 1-Patricia Henderson (Southern) 6.6, 2-Theresa Montgomery (Southern) 6.7, 3-Mary LeBlanc (Crescent City) 6.8; 220, 1-Montgomery 24.9, 2-Rhonda McManus (Southern) 25.1, 3-Henderson 25.2; 440, McManus 59.0; 60yH, Debbie Jacobsen (CC) 8.2; 880yR, 1-Alcorn A&M 1:45.3, 2-CCTC 1:47.0; 880yMed Relay/MileR, Southern University 1:51.3/4:10.8; LJ, Leanna Sams (Alcorn) 18'04, 2-Susan Hackett (Un) 17'10/2; HJ, Hackett 5'8%; SP, Darlene Ourso (Flashettes) 39'9%.

MORE MEET RECORDS FOR BROWN

Los Angeles, March 29:-Julie Brown, running in the SPAAAU District Championships, set a new world best at both the six mile and 10,000 meter distances as she crossed the finish line in 33:52.8 for six miles and 35:00.4 for the metric distance. Cheryl Bridges was clocked at 35:59.6 for six miles also.

Linda Brodock, in the absence of sister Sue, took the District 10,000m walk title in 54:51.0 with Cindy Johnson next at 56:15.4.

Sandi (Goldsberry) Tyler won the pentathlon competition at 3724 points with marks of 15.1/33'2/5'6/17'5%/26.5. Vicki Cook took the 13/U 3000m walk title in a fine 15:55.9.

LETTER FROM A. L. EGGERS, NY

"My personal congratulations on a fine job. It must be a labor of love for you. Certainly of the few regulars in my mail box, WTFW is of a minority. The arrival of which is eagerly awaited...the reading of which is both enjoyed and appreciated. Please keep up the good work."

COUGAR INVITATIONAL

San Diego, California, March 29:-Huge Balboa Stadium was the site of the Annual San Diego Cougars Invitational. Wilt's Wonderwomen had no trouble winning the team title while most marks failed to excite the spectators. Kathy Devine took the shot with a good 47'8% and the University of Redland's Lee Chiu-Shia looked very strong in easily winning the mile and 880, the latter over teammate Ruth Kleinsasser who had downed Julie Brown only seven days earlier.

14/Over: 100 (+0.2), Beatrice Emodi (UNLW) 11.0; 220 (+0.8) Yvonne Johnson (SDC) 25.8; 440, Kathy Keys (Patriots) 58.1, 2-Lynn Smith (WWW) 58.1; 880, 1-Lee Chiu-Shia (UR) 2:12.6, 2-Ruth Kleinsasser (UR) 2:20.8, 3-Keys 2:25.6; Mile, Lee Chiu-Shia 4:57.4; 440yR, WWW 50.8; SP, Kathy Devine (un) 47'8%; LJ, Emodi 17'9%; TT, Lorelei Van Benthem (Un) 129'9; Scoring, 1-WWW 72, 2-Patriots 36, 3-University of Redlands 34, 4-UNLW 28, 5-SD Cougars 20.

20, 9-Sb Cougars 20.

14/15: 100 (+1.9) Danita Young (SDC) 11.1; 220 (+1.9) 1
Katie Gaston (SDC) 24.6, 2-Cindy Tyler (MM) 24.6; 440yR, SDC

48.9. 12/13: 100/220, Janet Ballard (SCC) 11.4/26.2; 440,

Sharon Hulse (Patriots) 59.4; 880/Mile, Karen Bain (WS) 2:24.

7/5:19.1; MileR, Wills Spikettes 4:24.2; JT, Debbie Dibb(WW)

117'0. 10/11: 100/220, Janet Leaks (SDC) 12.0/27.9; 440, Stefani Farley (Pat) 64.9; 880, Sheri Ball (WW) 2:29.9; Mile,

Tammy Binggeli (El Centro Suns) 5:37.5. 9/Under: 100/220/440,

Stacey Granger (SCC) 13.0/30.1/69.6.

WEST GERMANS AT SANTA BARBARA

Santa Barbara, California, April 12:-One of the best kept secrets of the 1975 season was the presence of a group of athletes from West Germany who came to Santa Barbara to train for a three weeks period. The Germans took part in only one competition, "The Track Meet" held on the new tartan track at UCSB and turned in some impressive performances. Rita Wilden scored impressive wins in the two sprints at 11.6 and 23.4. Israel's Esther Roth was second in the 100 and also in the 100m hurdles behind a fast-improving Jane Frederick. Ellen Wellman scorched a 2:24.8 thousand meters and Germany's Hottges edged Monette Driscoll with a toss of 168'2 in the disc.

100mH, Jane Frederick (LATC) 14.1, 2-Esther Roth (Israel) 14.2, 3-Clydine Crowder (UCLA) 15.0; 400m, 1-Weinstein (GFR) 54.8, 2-Roberson (UCLA) 55.5; <u>JT</u>, 1-Kathy Schmidt (LATC) 193' 5, 2-Bolte (GFR) 152'5; 100m, 1-Rita Wilden (GFR) 11.6, 2-Roth 11.8, 3-Claus (GFR) 12.2; 1000m, 1-Ellen Wellman (GFR) 2:24.8, 2-Koscelnik (GFR) 2:25.7, 3-Julie Brown (LATC) 2:27.9; 200m, (I), 1-Jane Frederick (LATC) 24.3, 2-Weinstein (GFR) 24.4, 3-Frese (GFR) 24.9; (II) 1-Wilden 23.4, 2-Koscelnik 24.4, 3-Claus 24.6; <u>DT</u>, 1-Hottges (GFR) 168'2, 2-Monette Driscoll (LATC) 163'5, 3-Teri Sabol (LATC) 161'2.

(Ed. Note:-Although Wellman was credited with 2:24.8 for the 1000 meters, that time is highly improbable. To run such a mark she would have to pass the 800m in 1:57-1:58. Besides, the world record is 2:35.0.)

THOMSON WINS TRIPLE AT NITTANY RELAYS

University Park, Pennsylvania, April 11/12:-Carol Thomson won three events handily to grab the spotlight at the Annual Nittany Lions Relays. Thomson annexed the long jump (18'1\000000, the high jump (5'4) and the 100m hurdles (13.9) to overshadow the distance running of the Syracuse Chargers. The Chargers grabed off the top six places in a good 3000 meter run and then turned in a fine 12:34.2 victory in the distance medley.

3000m, 1-Mary Seybold (SC) 10:03.6, 2-Katy Schiily (SC) 10:07.5, 3-Kathy Mills (SC) 10:10.4, 4-Carrie Push (SC) 10: 23.0; 440yH, Elinore Mahai (Toronto TC) 65.6; 100, Tina Leatherman (FredTFC) 11.3; 110mH, 1-Thomson 13.9, 2-Lorraine Tummings (Atoms) 14.4, 3-Sue Bradley (TorTC) 14.5, 4-Rosalind Anderson (FredTFC) 14.9; DT, Peri Raderick (Western Pa.TC) 120'8; 440yR/880yR, Frederick TFC 49.4/1:45.7; MileR, Penn State 4:06.20.



BRYANT GETS WINDY 10.3

Las Vegas, Nevada, April 4/6:-Rosalyn Bryant sped to a wind-aided 10.3 century on the super-fast tartan track at the University of Nevada's Las Vegas campus to grab the spotlight at the Las Vegas Relays. Beatrice Emodi, Nigeria, who was second in the 100, grabbed the long jump with 19'24, also wind-aided. Francie Larrieu had a solo 2:13.6 half and Jan Svendson tossed the disc 142'7.

14/Over: 440yR, 1-Wilts Wonder Women 49.3, 2-UNLV 51.1; 100, 1-Rosalyn Bryant (MDYF) 10.3w, 2-Beatrice Emodi (UNLW) 10.8w; 100mH, Angels Cato (Un.Mexico) 15.1w; 880yMedR, WWW 1:51.1; 220, 1-Rosalyn Bryant (MDYF) 23.6w. 14/18 Division: HJ, Chris Remming (WWW) 5'5; LJ, Linda Morrison (WWW) 17'5/w; 440yR, SD Cougars 49.9; SP, Maria Gomez (Un.Mexico) 38'10.

MILLBRAE RELAYS

Millbrae, California, April 12:-Distance runner Judy Graham and discus ace Linda Langford had the top performances at the Annual Millbrae Relays. Graham beat a strong field over two miles in a fine 10:25.6 and Langford spun the disc 165'8. Another fine mark was the two mile relay where the San Jose Cindergals showed unbelievable strength with teams placing 1-2-4-5, three of them under ten minutes.

5000mWalk, 1-Chris Sakelarios (Redwood City Flyers) 28:51.6, 2-Diana Dimmick (SJC) 28:53.2; SP, 1-Cel Rutledge (ML) 46'0, 2-Denise Holloway (SJC) 42 7, 3-Kathy Trout (ML) 40 6; JT, 1-Lynn Cannon (ML) 174'0, 2-Nadine Bowers (SJC) 156 4, 3-Cathy Sulinski (ML) 148'6; 440yR, 1-Millbrae Lions 48.5, 2-Berkeley TC 48.8; DT, Linda Langford (MDYF) 165 8; 2M, 1-Judy Graham (SJC) 10:25.6, 2-Cyndy Poor (SJC) 10:36.6, 3-Pam Bowers (SJC) 10:49.4, 4-Susi Greenberg (SJC) 10:54.8, 5-Dominique Carron (ML) 11:06.8, 6-Lisa Greenberg (SJC) 11:12.8; 2MR, 1-SJC "A" 9:21.2, 2-SJC "C" 9:40.0, 3-Millbrae Lions 9:41.4, 4-SJC "B" 9:51.6, 5-SJC "D" 10:19.5; MileR, 1-Millbrae Lions 3:57.8.

TOUSSAINT WINS TWO AT DOGWOOD

Nashville, Tennessee, April 12:-Cheryl Toussaint scored a good double victory at the Ninth Annual Dogwood Relays as she was clocked in 4:30.8 for the 1500 meters and 2:07.3 for 880 yards. Closest competition of the meet came in the 440 with seven runners under the 56.5 mark and Tennessee State's Sheila Choate the winner by a tenth in 54.1s. Meet saw the return to competition of Terry Crawford who picked up a fifth place in the 1500.

LJ Sue McLalin (E.Mich) 18'1½; 1500m, 1-Cheryl Toussaint (Atoms) 4:30.8, 2-Sue Parks (E.Mich) 4:33.4, 3-Brenda Webb (KS) 4:33.5, 4-Karen MacHarg (KS) 4:33.7, 5-Terry Crawford (KTC) 4:39.3, 6-Paula (Strack) Gaston (KS) 4:54.3; HJ, Laura Ward (TSU) 5'4; 440, 1-Sheila Choates (TSU) 54.1, 2-Lorna Forde (Atoms) 54.2, 3-Brenda Nichols (Atoms) 55.3, 4-Karel Jones (Atoms) 55.9, 5-Mary Williams (TSU) 56.1, 6-Karen Willis (TSU) 56.3; 880, 1-Toussaint 2:07.3, 2-Rochelle Collins (Motor City) 2:13.1, 3-MacHarg 2:13.9; 100, 1-Deborah Clay (TSU) 10.8, 2-Lorna Forde (Atoms) 10.8, 3-Carmen Brown (Atoms) 10.9, 4-Pat Collins (Atoms) 10.9; 880yR, 1-Atoms TC (Cordy-Collins-Nichols-Forde) 1:37.0, 2-TSU 1:37.3.

FLORIDA GOLD COAST

Miami, Florida, April 12:-Some good sprint marks were recorded at the Girl's & Women's T&F Meet held at the Dade Community College field in Miami.

Women: 100, Whitehead (CYC) 11.7; LJ, Lorraine Ray (CYC) 16'9; 14/15 Division: 100/220/440, A. Allen (CYC) 11.3/25.2/64.1; LJ, V. Mins (CYC) 16'6; 12/13, 100, C. Jackson (MJ) 11.1, 220, T. Barr (CYC) 25.9; LJ, B. Williams (CYC) 16'3; 10/11 Division: 100/220, Chris Hendricks (RFF) 12.3 (12.0h)/27.1; 440, S. Scott (MJ) 65.0.

MANNING MAGNIFICENT AT KANSAS BY JOHN DAVIS

Manhattan, Kansas, April 18:-Madeline Manning, the 1968 Olympic 800 meter champion, representing the Cleveland Track Club, served notice that her comeback is for real with a 2:04.8 new meet record win in the featured 880 at the 50th Anniversary Kansas Relays. Second was Wendy Koenig Knudson in 2:05.1, the defending champion, Tecla Chemabwai of Chicago State was third in 2:08.5, Sherri Sessions of North Texas State fourth in 2:13.8, Marilyn Carlson, an ex-Topeka Cosmo now attending Central Missouri State was fifth in 2:14.9 and internationalist Peg Neppel of Iowa State sixth in 2:14.9 in a selected 12-girl field.

Rosalyn Bryant, defending champion, led the Mayor Daley YF team to a "grand slam" of the Anniversay 100. With the wind just over the acceptable at 4.7, Bryant was clocked in 10.6 with teammates Valerie Milan and Terri Hopkins second and 3rd in 10.9 and 11.0. Rounding out the field was Mary Lou Jasnoch of Doane College, Crete, Nebraska, 11.0, Cathy Newman, Iowa State TC 11.0 and Nanette Lee, Topeka HS, 11.6.

Women's Division: 100mH, Suzie Winingham (OkSt) 14.6w; 100 (+7.5), 1-Jan Smith (KS) 11.0w, 2-Diane Grout (KS) 11.0w; 220, Smith 26.0w, 2-Grout 26.3w; 440, Sherry Edwards (IowaSt) 57.6, 2-Charmane Kuhlmann (Dodge City CC) 57.9; 440yR, Iowa State 49.4, 2-Kansas State 49.8; LJ, Kuhlmann 17'5/w; SP, Shirley Mitzner (KS) 45'3%, 2-Sharon Butler (Doane) 39'4/2; HJ, Sheila Sullentrop (McPherson) 4'10; DT, Carol Stone (McPherson) 127' 7; 880yMedR, Iowa State 1:48.3, 2-Kansas State 1:49.3.

PAL EARLY BIRD RELAYS

Ft. Wayne, Indiana: 16 teams braved the 43° temperature and the 25-30mph winds to take part in the Fort Wayne PAL Early Bird Relays. In spite of the bad weather, Deborah Clay, TSU, turned in a fine 10.8w century.

14/Over: 100, 1-Deborah Clay (TSU) 10.8w, 2-Brady (MHYF) 10.9w; 220, Clay 26.1w; 440, Sheila Choates (TSU) 56.9; HJ, Connie Dorsey (THTC) 5'4; 100mH, Sherry Bellew (TSU) 14.5w; MileW, Carol Mahonco (KS) 8:32.0; MileR, CC Comets 4:02.7. 12/13: 100, Kemp (CCC) 11.5w; 440, Walton (Detroit) 61.4; Mile, Cartwright (PAL) 5:28.0. 10/11:100, Elder (Northern Lakes) 12.1w.

GOOD EARLY SEASON MARKS AT EASTERN LEAGUE

The Eastern Girl's Track League staged a series of three early season meets and performances indicate a fine season is ahead. Angel Doyle sped to a 10.6 100 (wind-aided) for the high spot of the three meets.

Camp Springs, Maryland, April 6: 14/Over Division: 330yH, Susie White (SITC) 48.6; 100mH, Susie White 15.3w; 100, Denise Ruberson (Keystone) 10.9w; 880, Pat Helms)Klub Keystone) 2:27.7; Mile, Donna Campbell (SITC) 5:34.4; 12/13 Division: 100, 1-Portland Ford (KK) 11.4w, 2-Denise Council (KK) 11.6w; 880, Pam Dutton (KK) 2:28.1.

Randallstown, Maryland, April 13: 14/Over: 100, Denise Roberson (KK) 11.0w; 220, 1-Robin Campbell (SITC) 24.1w, 2-Pat Helms (KK) 25.0w; 440, 1-Campbell 54.7, 2-Helms 56.6; 2MRel, 1-Sports International 9:23.6, 2-Klub Keystone 9:42.7. 12/13: 100/220, Portland Ford (KK) 11.5w/26.6w; 440/880, Pam Dutton

(KK) 60.3/2:21.8.

Ft. Washington, Pennsylvania, April 20: 14/Over: 100, 1-Angel Doyle (KK) 10.7w(10.6hw), 2-Lorna Forder (Atoms) 10.8w, 3-Pat Collins (Atoms) 10.9w, 4-Linda Cordy (Atoms) 11.0w, 5-Michelle McMillan (Atoms) 11.0w....LaRoya Huff (SITC) 11.1h, Carmen Brown (Atoms) 11.3h, Brenda Nichols (Atoms) 11.4h; 440, 1-McMillan 56.8, 2-Pat Helms (KK) 56.9...5-Collins 60.1; 880, 1-Robin Blaine (Atoms) 2:22.2, 2-Donna Campbell (SITC) 2:25.7; Mile/ZM, Robin Campbell (SITC) 5:07.9/11:31.9; 400mH, Susie White (SITC) 65.0; 100mH, 1-Carol Thomson (DelSC) 13.8w, 2-Lorraine Tummings (Atoms) 14.0w, 3-Susie White 14.8w; LJ, 1-Carol Thomson (DelSC) 19'0/w, 2-Pat Helms (KK) 18'7/w; 440yR, Klub Keystone 47.7; MileR, Atoms 3:52.7. 12/13: 100, 1-Portland Ford (KK) 11.5w, 2-Melinda Pitter (PAL) 11.5w, 3-Lynn Tucker (PAL) 11.6w (11.5hw); 440, Pitter 61.8; 880, Jackie Thompson (KK) 2:24.9; Mile, Jill Hayworth (SITC) 5:25.6; 440 Relay/MileR, Klub Keystone 51.0/4:22.6. 10/11, 100, Rene Reid (Lamott) 12.1w; 440, Robyn Jackson (Staten Island Jets) 66.9; 880, Kim Gallagher (Ambler) 2:30.7; LJ, Jackson 15'3/ww.

CUPERTINO INVITATIONAL

Monte Vista, California, April 19:-Cindy Sandberg, San Jose Cindergals, cleared 5'7 to turn in the best performance at the Cupertino Yearlings Invitational. Springer of the Salinas Valley TC, had an excellent 119'1 toss of the discus in the 12/13 Division.

Intermediate Division (14/15): LJ, T. Evans (ML) 16'10w; SP, M. Kuehl (SVTC) 36'6½; 300mH, Carolyn Bing (SJC) 46.2; Mile, 1-Ann Slivkoff (SJC) 5:23.3, 2-L. Greenberg (SJC) 5:23.3; 100 (+8.18mph), P. Brew (Integra) 11.5w; HJ, Cindy Sandberg (SJC) 5'7; DT, L. O'Comnor (Redwood City Flyers) 113'0; MileW, Chris Sakelarios (RCF) 7:50.5; 440yR, SJC 50.8; 100mH (+2.0mph) Hanson (SJC) 15.4; 880, P. Bowers (SJC) 2: 16.3; MileR, SJC 4:06.7.

Youth Division (12/13): LJ, K. Yuhas (Appaloosa TC) 16'2/2; SP, D. Bishop (Arrow TC) 37'5; JT, K. Cox (RCF) 114'11; 200 mH, Yuhas 29.7; Mile, K. Bain (WS) 5:15.0; 100 (+6.0mph), R. Lambert (SVTC) 11.9w; 880, M. Belk (SJC) 2:18.6; HJ, G. Hurley (ML) 5'0; DT, S. Springer (SVTC) 119'1; MileW, G. Sakelarios (RCF) 8:20.8; 440yR, Berkeley East Bay TC 51.9; 440, 1-M. Franklin (ML) 59.6, 2-S. Blacknurn (BEB) 59.6; 80mH, K. Yuhas 12.4; 220, S. Blackburn (BEB) 26.2w; 880yMedR, Millbrae Lions 1:53.6; MileR, Wills Spikettes 4:16.2.

Midget Division (10/11): MileW, S. Dittman (ArrowTC) 9:

Midget Division (10/11): MileW, S. Dittman (ArrowTC) 9: 29.2; Mile, 1-C. Gleason (CY) 5:35.1, 2-Grijalva (SVTC) 5: 35.3; 80, T. Choy (SVTC) 2:29.9; HJ, Gleason 4'8; 440yR, 1-CY 54.9, 2-BEB 55.0; 440, L. Filowski (CY) 65.5; 50yH, C. Venable (CY) 8.1w; 220, C. Moore (BEB 28.5.

Venable (CY) 8.1w; 220, C. Moore (BEB 28.5.

Bantam Division (9/Under): 220, E. Parrot (CY) 30.4w; HJ,

S. McLaughlin (CY) 4.0; 440, L. Carney (CY) 69.6.

MARATHON RECORD - AGAIN

Duelmen, Germany, May 3:-Christa Vahlensieck posted a world best time in the women's marathon when she captured that event in 2:40:15 here. Vahlensieck's previous best was 2:53:00 and the former world mark was set just recently at the Boston Marathon by Liane Winter at 2:42:24. SUBSCRIBE TO


'WOMEN'S TRACK & FIELD WOR

.....

The only publication in the world devoted exclusively to women's and girl's track and field.

One Year \$6.00 **US Air Mail** \$11.50

Name			Not it is			eri era
Address			ent allege (i			
State _			~	Zip _		
WTFW -	PO ROX	371	- CLAI	PEMONT	CAL	01711



WITHOUT QUESTION, THIS IS THE FINEST WOMEN'S TRACK AND FIELD INSTRUCTIONAL FILM EVER MADE. See the world's best female athletes in unequalled technique footage, most taken during the 1972 Olympic Games in Munich.

All field event champions and medalists shown-often several efforts, different angles: Meyfarth, Rosendahl, Chizhova, Myelnik, Fuchs, Kathy Schmidt. Also Stecher, Szewinska, Chi Cheng (non-Olympic action), Bragina, Ehrhardt, etc.-about 35 great athletes in all.

Black and white, silent, with titles. About 20 min. running time.

PURCHASE 16mm, \$85.00 8mm or Super 8, \$47.50 RENTAL FEE 16mm, \$15 day \$30 week

8mm or Super 8, \$10 day

\$20 week

For rentals, please state date(s) desired, giving alternate dates, if possible. Three weeks notice required. We will confirm immediately.

ORDER FROM WTFW, PO BOX 371, CLAREMONT, CALIFORNIA 91711

Women's Olympic Instructional Film



Scottsdale, Arizona, April 20:-Age groupers stole the show as the Second Annual Valle DeL Sol Invitational was staged on the tartan of Arizona State University. 13-year old Roxamne Keating continued to dominate her age group as she won three events, set three meet records and added a new national record to her collection in the 200m hurdles. Rhonda Weddle added a couple of meet records in her 9/Under division, and Ann Gilliland showed she is once again one of the nations top high jump prospects as she set a national mark of 5'9 in the 14/15 division.

In the Open Division, outstanding performances were the exception rather than the rule. Martha Watson had a good leap of 20'6% to win her specialty for the best performance. Two foreign athletes turned in the best track marks as Esther Roth of Israel took the 220 in a legal 24.1 and was second in the 100m hurdles, and Swedens Eva Gustaffson had a fine two mile mark of 10:24.1.

Open Division: 440yR, 1-Lakewood International 47.1, 2-WWW 48.2, 3-LB Comets 48.2, 4-AlbTC 48.2; 880yMedR, Arizona TC 1:48.2; MileR, LB Comets 4:00.9; 100mH (-7.5), 1-Patty Van-Wolvelaere (WWW) 13.9, 2-Eather Roth (Israel) 14.1, 3-Pat Donnelly (LITC) 14.7; 400mH, 1-Patty Cape (LBC) 61.9, 2-Linda Wright (GG) 63.4, 3-Laurie Gilliland (AOC) 64.5, 4-Annette Goodrich (Un) 64.7; MileW, Phyllis Trim (PP) 9:15.5; 100 (0.0) 1-Gail Douglas (LBC) 10.9, 2-Martha Watson (LITC) 10.9, 3-Renaye Bowen (LITC) 10.9; 220 (0.0), 1-Esther Roth (Israel) 24.1, 2-Val Boyer (ArizTC) 24.9, 3-Bowen 25.0, 4-Douglas 25.1; 440, 1-Yolanda Rich (LBC) 56.8, 2-Louise Muller (ArizTC) 58.6; 880, 1-Kathy Gibbons (GG) 2:10.2, 2-Cindy Ashby (AOC) 2:14.2; Mile, Kathy Jewell (Un) 5:15.5; 2M, 1-Eva Gustaffson (WWW) 10:24.1, 2-Cheryl Bridges (LATC) 10:31.2, 3-Marjorie Kaput (PhoenixTC) 10:57.7, 4-Karen Gramond (AOC) 11:06.4; DT, Barbara Butler (AOC) 144'6; JT, Kelly Fuiks (CW) 150'8, 2-Marilyn White (MesaTC) 146'11; SP, Butler 40'2; LJ, Martha Watson (LTYC) 20'6%; HJ, Sandy Tyler (LITC) 5'4, 2-Chris Remling(WWW) 5'4.

14/15 Division: 440yR/880yMedR, Cactus Wrens 49.2/1:53.6; MileR, Albuquerque OC 4:13.8; 100mH (+1.0), Cindy Mitchell (CW) 14.8; 300mH, Debbie Cuevas (ArizTC) 47.5; MileW, Jackie Peterson (Scottsdale TC) 9:13.2; 100 (0.0), Leila Johnson (LBC) 11.2; 220 (-0.5), Lisa Thompson (CW) 25.8; 880, Krista Holmes (STC) 2:24.4; Mile, Jamie Bowen (LITC) 5:06.4; JT, Julie Smeltzer (MesaTC) 130'0; LJ, Karen Veda 16'11¾; HJ, 1-Ann Gilliland (AOC) 5'9, 2-Monique Donithan (CW) 5'5, 3-Cindy Mitchell (CW) 5'5.

12/13 Division: 440yR, SC Cheetahs 50.8; 880yMedR, AlbTC 1:51.4, 2-SCC 1:51.8; MileR, SC Cheetahs 4:04.3; 80mH (0.0), 1-Roxanne Keating (Phoenix Chaparells) 12.5, 2-Dulcie Read (LBC) 12.6; 200mH (+1.5) Keating 28.4; MileW, 1-Marlou Heiland (ArizTC) 9:10.5, 2-Marty McCracken (WWW) 9:10.9; 100 (0.0), 1-Lori Gardner (MS) 11.4, 2-Roxanne Banks (WWW) 11.4; 220 (0.0), 1-Cynthia Rhodes (MTC) 26.1, 2-Denise Gowdy (MTC) 26.2; 440, 1-Cynthia Rhodes 58.4, 2-Barney Carrol (SCC) 58.7, 3-Sally Marquez (AOC) 58.9; 880, Sloan Thompson (STC) 2:22.8; Mile, Diane Barrett (ArizTC) 5:06.5, 2-Mari Gibbs (LITC) 5:09.1, 3-Sandy Beach (AlbTC) 5:10.5; DT, 1-Kym Wycoff (VOSTC) 103'1, 2-Charm Bishop (SCC) 99'7; JT, 1-Bishop 121'3, 2-Wycoff 121'2; SP, 1-Emma Brown (PAL) 40'0, 2-Wycoff 38'6; LJ, Keating 17'11¼ (0.0); HJ, Lori Anderson (STC) 5'3.

10/11 Division: 440yR/880yMedR, IB Comets 55.0/1:57.6; 50 H, Dolores Archueltz (AlbTC) 8.1; MileW, Debra Sivley (STC) 9:41.6; 220/BBT, Tina Scott (SCC) 27.5 (-0.5)/216'7; 440/HJ, Jane Morgan (STC) 62.6/4'5; 880, 1-Tammy Bingelli (El Centro Sun) 2:25.3, 2-Danielle Mojica (SCC) 2"26.4; Mile, Sherri Ball (WWW) 5:28.4; SP, Gayle Kirby (PC) 33'6; LJ, Alana Copozzy (IBC) 16'1% (-2.0).

9/Under Division: 440yR/880yR, SC Cheetahs 58.5/2:04.7; 100 (0.0) Jewel Baty (AlbTC) 12.8; 220 (-4.5), Stacy Granger(SCC) 29.0; 880, Karen Bradshaw (ArizTC) 2:33.6, 2-Bobbi Gallegos (AlbTC) 2:34.3; LJ/HJ, Rhonda Weddle (Creighton TC) 12'4%/4'3.

DRAKE RELAYS

Des Moines, Iowa, April 26:-Three good races were staged by the women at the Annual Drake Relays. Weather was not conducive to fast running as it stayed around the 60° mark, but the major opponent was the cold wind which was from 16 to 23 miles per hour. In spite of this, some great times were recorded in the mile and in the 880y medley relay. In the relay, the unsung quartette from Grambling cut loose with a very speedy 1:41.8 with a team of Angela McLean, Beatrice Equzie, Ashanti Obi and Debra Armstrong. Francie Larrieu had no trouble winning the featured mile run in 4:40.2 (4:21.8 at 1500m), but the surprise was unknown Cindy Bremser of Wisconsin who finished second in 4:43.8 - a better than 10 second improvement.

The high school mile turned out to be the greatest to date as Woodbine High School, with two sets of sisters, turned the four laps in a sensational 3:54.7. Denette Esser opened with a 60.3, Caren and Lynne Horstmeyer turned 59.1 and 58.6 legs, then Debbie Esser sped 56.7 for their new national record.

Mile, 1-Francie Larrieu (PCC) 4:40.2, 2-Cindy Bremser (Wisconsin) 4:43.8, 3-Peg Neppel (Iowa State) 4:47.9, 4-Brenda Webb (Kettering) 4:54.7; 880, 1-Chris Caldwell (Augustana College, Illinois) 2:12.1, 2-Cathie Twomey (U.Minn) 2:13.1, 3-Karen MacHarg (Kettering) 2:13.4, 4-Sue Parks (Eastern Michigan) 2:15.2, 5-Sue Deppe (Ames HS) 2:15.8, 6-Tweedy Wolf (Iowa State) 2:17.5; 880yMedR, 1-Grambling 1:41.7, 2-Jackson State 1:47.1, 3-U.Minnesota 1:48.7, 4-Iowa TC 1:49.5; HJ, 1-Connie Dorsey (Terre Haute TC) 5'7, 2-Sue Von Behren (Parkside) 5'6; Iowa HS 440yR, Woodbine 49.7; Iowa HS MileR, 1-Woodbine (Denette Esser 60.3, Caren Horstmeyer 59.1, Lynne Horstmeyer 58.6, Debbie Esser (Woodbine) 11.3w.

MARINE CORPS RELAYS

Quantico, Virginia:-Denise Wood scored a double victory in the shot and discus and Doreen Ennis upset Robin Campbell in the mile for the bright spots of the Marine Corps Relays. The newly-formed Keystone Klub had a fine 47.2 440y relay, running without the services of their ace, Angel Doyle. Campbell came back to win a good half mile over African Queen Tecla Chemabwai of Chicago State University in 2:07.6s. Sprints, hurdles and long jump were reported without wind readings and must therefore be listed as wind-aided marks.

Mile, 1-Doreen Ennis (Nutley TC) 4:53.7, 2-Robin Campbell (SITC) 5:01.0, 3-Donna Campbell (SITC) 5:02.1; SP, 1-Denise Wood (Un) 47'7, 2-Brannen Smith (Bermuda) 41'3/2, 3-Wendy Sorrick (DelSC) 39'11, 4-Phyllis Silcock (UnTenn) 39'0; DT, 1-Denise Wood (Un) 154'0, 2-Silcock 119'8, 3-Smith 116'3; LJ, 1-Carol Thomson (DelSC) 18'5/w, 2-Sherry Ballew (TSU) 18'5/w; 100, 1-Andrea Trott (Bermuda) 10.6w, 2-Veronica Harris (Chicapp State) 10.8w, 3-Sandra Upshaw (Club Orange) 10.9w, 4-Gwen Norman (SITC) 11.1w; 100mH, 1-Sherry Ballew (TSU) 13.8w, 2-Susan White (SITC) 14.4w, 3-Cheryl Poirier (FredTFC) 14.9w (14.8wh), (Carol Thomson 14.0hw); 880, Robin Campbell (SITC) 2:07.6, 2-Tecla Chemabwai (Chicago St) 2:08.8, 3-Pat Helms (Klub Keystone) 2:10.1, 4-Julie Wise (Cav) 2:12.2, 5-Doreen Ennis (Nutley TC) 2:14.4 (2:13.5h); 440yR, 1-Klub Keystone 47.2, 2-Club Orange 47.6, 3-Frederick TFC 48.3; HJ, 1-Karen Moller (DelSC) 5'8.

LEE 5000m CHAMP

Claremont, California, May 4:-Lee Chiu-Shia, University of Redlands, running her first-ever 5000m, annexed the Southern Pacific AAU championship here today with a clear-cut victory over former marathon record-holder Jackie Hansen. Passing the mile marks in 5:22-11:02-16:35, Lee turned in a fine mark of 17:06.6 to 17:29.8 by Hansen. Donna Sanchez (RRR) took the 13/Under two mile with an excellent 10:57.2. Sandi Tyler (Lakewood) won a two-woman pentathlon with 3717 points over UCIA's versatile basketball star Ann Myers who scored 3118 in her first-ever try at this event.

5000m, 1-Lee Chiu-Shia (University of Redlands) 17:06.6, 2-Jackie Hansen (SFVTC) 17:29.8, 3-Suzanne Keith (RRR) 17:55.8; 13/Under 2M, 1-Donna Sanchez (RRR) 10:57.2, 2-Becky Villavazo (RRR) 11:03.8, 3-Laurie Johnson (RRR) 11:19.0; 14/15 pentathlon, Mary Rowell (South Bay Striders) 2743.

Walnut, California, April 26/27:-The 19th Annual edition off the always good Mt. San Antonio College Relays produced a host of great performances and performers. Under warm southern California sunshine, the women turned in some outstanding marks. Only late on Saturday afternoon did the wind come up and produce havoc with the half milers.

There were two double winners in the Women's Invitational events on Saturday, both from out of State. Robin Campbell, Sports International of Washington DC, captured the 440 yard dash easily in a good 53.5 over Debra Byfield and Kathy Weston, then returned to win the half over Weston and the wind in 2:11.6s. Mayor Daley's Rosalyn Bryant won both dashes, the 220 in a legal 24.1 by the barest of margins over Byfield, and the 100 over an out of shape Renaye Bowen in a wind-aided 10.6.

Another double winner was UCLA's Julie Brown, although she took two days to accomplish the feat. Brown won the Invitational mile on Saturday in 4:43.5 and turned in her lifetime best winning the two mile on Sunday with 10:12.8 with splits of 71-77-78-78-79-79-74. Pat Donnelly was a surprise two-time winner on Sunday as she annexed a slow 100 in 11.3, then upset Pat Van Wolvelaere in the 100m hurdles in 14.2 as Van Wolvelaere tangled with a hurdle early in the race and could

never get under way.

Two of Sunday's running events brought the crowd to its feet with sterling performances. The 880 was a truely international field with Mexico's record-holder, long, lanky Charlotte Bradley, Canada's fast-rising young Sheila Currie, the Republic of China's Lee Chiu-Shia joining UCIA's Kate Keyes and the Patriots Kathy Keys. Keyes did most of the pace setting with Bradley and Lee trailing at the quarter in 63.5s. With only a furlong to go, Lee turned on the speed, swept past Keyes at the 660 post in 1:38 and won going away with a new ROC record of 2:09.2. Lee covered the first 440 in 65, the second in 64.2. The other race which brought a fine field together was the 400m hurdles matching Janice Lester, Linda Wright, Clydine Crowder and Michelle Hopper. Wright kept the foursome together for the first half of the race, then faded as Crowder led Lester around the final turn. But down the home straight, it was Hopper who turned on the fire and won going away in a good 60.9.

Two field events produced good marks and good competition. Kathy Schmidt won the javelin as expected, but the next three were all over 170 and Teri Sabol upset Monette Driscoll to win the discus with her lifetime best of 163'5, moving her to the number 8 spot on the All Time US list. Driscoll was next just five inches back and Linda Lengford only one inch behind Driscoll. Jan Svendsen, now on the road to recovery after knee surgery, tossed almost 140 to indicate she will soon be

back with the nation's leaders.


Carol Flournoy, SC Cheetahs, produced the biggest upset of the meet when she trounced Robin Campbell in the 14-18 mile on Sunday with a good 4:57.2 to 4:59.8 for the SITC star. Robin was never a factor in the race and produced no challenge at the finish while Flournoy was full of run. Frieda Cobbs, Berkeley East Bay TC, had a wind-aided 10.9

Frieda Cobbs, Berkeley East Bay TC, had a wind-aided 10.9 century in the 14-15 division while Rialto's grunting shot-putter, Bea Hunt, had a fine toss of 39'6% in that event.

Roxanne Keating, Phoenix Chaparrals, was the star of the 12-13 division as she hopped 18'1% to win the long jump. won the 220 in 25.6 and picked up a third in the hurdles. This Division produced some fine javelin tossing with Jackie Nelson, Orange Coast Thunderbolts, winning it at 128'5 and three others past the 124 foot marker. The half also produced a fine race and good marks as Barney Carral's 2:18.4 was only good for third behind Penny Bridges and Sharon Hulse who won it at 2:16.8. Rialto Road Runners came up with a 1-2-3 finish in the mile with Donna Sanchez (5:05.7), Becky Villalvazso (5:06.5) and Corrine Nunez (5:07.9).

Best race of the 10-11 group was, as expected, the 440 with La Tanya Dawkins and Tina Scott staging another of their fireburners. This time, however, they were joined by Scottsdale's Jane Morgan who stayed with the two southern California speedsters for 350 yards, but then Scott, with her rapid stride, and Dawkins stormed away with Dawkins taking the lead with 50 yards to go and winning it in 60.1 by a tenth. Andrea Kirkhorn had a fine 2:30.3 half in this Division and Ki Ki Lantry of the Rialto Road Runners, took the mile in 5:15.3 over teammate Vicki Cook (5:16.2).

The SC Cheetah's Stacey Granger was a double winner in the 9/Under Division with 67.8 in the 440 and 12'11½ in the long jump.



LEE CHIU-SHIA, University of Redlands, wins Mt. SAC Relays 880 in 2:09.2 over Mexico's record-holder CHARLOTTE BRADLEY.

Women's Division: 100, 1-Rosalyn Bryant (MDYF) 10.6w, 2-Renaye Bowne (LITC) 10.9w, 3-Dollie Fleetwood (SCC) 10.9w, 4-Martha Watson (LITC) 10.9w, 5-Beatrice Emodi (UNLV) 11.1w, 6-Pat Van Wolvelaere (WWW) 11.1w, (wind 4.1 mps); 220 (Invitational), 1-Rosalyn Bryant 24.1, 2-Debra Byfield (Berkeley East Bay TC) 24.1, 3-Emodi 25.1, 4-Sandy Muse (WWW) 25.2, 5-Gayle Butler (UCLA) 25.4, 6-Chris A'Harrah (UCLA) 25.5; 220, Jarvis Butler (UCLA) 25.4, 6-Chris A'Harran (UCLA) 25.5, 220, Carvis Scott (Premier TC) 24.5w; 440 (Invitational), 1-Robin Campbell (SITC) 53.5, 2-Byfield 55.5, 3-Kathy Weston (WS) 55.8, 4-Debbie Roberson (UCLA) 55.8, 5-Jarvis Scott 55.8; 440, 1-Lynn Smith (WWW) 56.9, 2-A'Harrah 57.8; 880 (Invitational), 1-Robin Campbell 2:11.6, 2-Kathy Weston 2:13.2, 3-Ruth Kleinsasser (U.Redlands) 2:14.8, 4-Marilyn Neufville (UCBerk) 2:15.0, 5-Carol Flournoy (SCC) 2:18.5; 880, 1-Lee Chiu-Shia (U.Redlands) 2:09.2, 2-Charlotte Bradley (Mexico) 2:09.9, 3-Kate Keyes (UCLA) 2:12.1, 4-Sheila Currie (Canada) 2:13.1, 5-Kathy Keys (Patriots) 2:16.1; Mile (Invitational) 1-Julie Brown (UCLA) 4:45.5, 2-Kate Keyes (UCLA) 4:45.0, 3-Sheila Currie (Canada) 4:45.8, 4-Charlotte Bradley (Mexico) 4:46.0, 5-Lee Chiu-Shia (U.Redlands) 4:47.8, 6-Eileen Claugus (WS) 4:56.3; Mile, Pam Jewell (LBC) 5:07.9; 2M, 1-Julie Brown (UCLA) 10:12.8, 2-Ka Keyes (UCLA) 10:25.8, 3-Eileen Claugus (WS) 10:27.6, 4-Lee Chiu-Shia (U.Redlands) 10:43.8, 5-Kathy Adams (WS) 11:05.0, 6-Laurie Jewell (Un) 11:08:0; 100mH, 1-Pat Donnelly (LITC) 14.2w, 2-Pat Van Wolvelaere (WWW) 14.2w, 3-Janice Lester (LBC) 14.2w, 4-Deanne Carlsen (WWW) 14.4w, 5-Janet Benford (LATC) 14.7; 400mH, 1-Michelle Hopper (Premier TC) 60.9, 2-Clydine Crowder (UCLA) 61.3, 3-Janice Lester (LBC) 62.0, 4-Linda Wright (GG) 64.0; 5000mW, 1-Sue Brodock (RRR) 25:10.2, 2-Esther Marquez (RRR) 26:28.8, 3-Lisa Metheny (RRR) 27:02.8, 4-Linda Brodock (RRR) 27:18.2; LJ (Invitational), Jane Frederick Charlo 18'11½; LJ, Gwen Wilson (CS Fullerton) 17'11½; HJ, Chris Remmling (WWW) 5'6; SP, 1-Cel Rutlege (Millbrae) 46'3, 2-Emily Dole (LITC) 44'9, 3-Jennifer Wagstaff (UCB) 40'10¼, 4-Beverly Pendleton (PremierTC) 38'11½; DT, 1-Teri Sabol(LATC)

Continued on Page 12

MT. SAC (Continued)

163'5, 2-Monette Driscoll (UCLA) 163'0, 3-Linda Langford(MDYF) 162'11, 4-Jan Svendsen (WWW) 139'10, 5-Jennifer Wagstaff (UCB) 128'5; JT, 1-Kathy Schmidt (UCLA) 191'9, 2-Sherry Calvert (LI) 179'1, 3-Osa Westman (LITC) 173'3, 4-Karen Smith (Southcoast TC) 172'6, 5-Lynn Cannon (ML) 166'0; JT, Kelly Fuiks (Cactus Wrens) 150'5; 440yR, 1-UCIA (Roberson-A'Harrah-Huggard-Butler) 49.0, 2-UNLV 50.5; MileR, 1-UCIA (Crowder-A'Harrah-Roberson-Raymond) 3:50.8, 2-LB Comets 3:52.5, 3-Premier TC 3:52.5.

14-18 Division: 100, Gail Douglas (LBC) 11.0w; 220, 1-Gail Douglas 24.7w, 2-Yolanda Rich (LBC) 25.1w, 3-Liz Van Houton (CW) 25.1w; 440, Veronica Venzia (WS) 59.4; 880, 1-Aracella Arana (Mexico) 2:14.2, 2-Linda Heinmiller (UCLA) 2:18.1; Mile, 1-Carol Flournoy (SCC) 4:57.2, 2-Robin Campbell (SITC) 4:59.8, 3-Linda Heinmiller (UCLA) 5:01.5, 4-Ruth Kleinsasser (U.Redlands) 5:08.2; 100mH, Yvonne Boone (Un) 15.1w; 400mH, Patty Cape (LBC) 62.3; HJ, Elisa Avila (Mexico) 5'4; LJ, Shelly Harris (CW) 18'2/w; 8#SP, 1-Michelle Peterson (Un) 40'4½; DT 1-Debbie Rivera (South Coast TC) 133'9, 2-Maria Gomez (Mexico)

130'2; 440yR, LB Comets 49.7. 14-15 Division: 100, Frieda Cobbs (BEBTC) 10.9w; 440, 1-Sharon Dill (LITC) 57.1, 2-Cynthia Tyler (MM) 58.7, 3-Susan Moreno (LITC) 58.8; 880, 1-Roma Antoniewicz (LATC) 2:18.7, 2-Marsha Erickson (SCC) 2:18.8, 3-Jane Spencer (Un) 2:19.8; Mile, Marsha Erickson (SCC) 2:18.8, 3-Jane Spencer (Un) 2:19.8; Mile, 1-Kathy Adams (WS) 5:01.6, 2-Shari Cassin (ArizTC) 5:03.1, 3-Janice Bowen (LITC) 5:06.9, 4-Suzanne Keith (RRR) 5:08.5; 100mH, 1-Joanne Erb (LATC) 15.2w, 2-Cheryl Glazier (Patriots TC) 15.3w 3-Cheryl Hawthorne (BEBTC) 15.3w; 300mH, 1-Debbie Cuevas (ArTC) 46.3, 2-Susan Wellman (Scottsdale TC) 46.5; HJ, 1-(Tie) Monique Donithan (CW) and Cindy Mitchell (CW) 5'4; LJ, 1-Kim Moran (LATC) 17'8½, 2-Pam Secchieari (Scottsdale) 17'7¼, 3-Karen Ueda (LBC) 17'5%; SP. Bea Hunt (RRR) 30'6%; DT 1-Christia

Ueda (LBC) 17'5%; SP, Bea Hunt (RRR) 39'6%; DT, 1-Christie Pyle (LATC) 131'7, 2-Bea Hunt (RRR) 112'9; JT, Rona Radean (Patriots) 126'11; 440yR, SD Cougars 49.1; MileR, 1-Mickey's Missiles 4:02.6, 2-SC Cheetahs 4:04.6.

12-13 Division: 220, 1-Roxanne Keating (PC) 25.6, 2-Janet Ballard (SCC) 25.7; 440, Sherry Blackburn (BEBTC) 58.6; 880, 1-Sharon Hulse (Patriots) 2:16.8, 2-Penny Bridges (RRR) 2:17.9, 3-Barney Carral (SCC) 2:18.4; Mile, 1-Donna Sanchez (RRR) 5:05.7, 2-Becky Villalvazso (RRR) 5:06.5, 3-Corrine Nunez (RRR) 5:07.9, 4-Mari Gibbs (LITC) 5:08.6; 80mH, 1-Laurie Carroll (SBS) 12.1w, 2-Dulce Reade (LBC) 12.3w, 3-Roxanne Keating (PC) 12.4w; HJ, 1-Candy Acres (SBS) 5'4, 2-Lori Anderson (Scottsdale) 5'3; LJ, 1-Roxanne Keating (PC) 18'1¾, 2-E. Pike (Scottsdale) 5'3; LJ, 1-Roxanne Keating (PC) 18'1¾, 2-E. Pike (LATC) 17'2½; SP, 1-Susan Ray (OCT) 41'11¾, 2-Jackie Nelson (OCT) 41'2, 3-Kym Wykoff (VOS) 37'6½; DT, Wykoff 106'4, 2-Nelson 103'6, 3-Charm Bishop (SCC) 101'9; JT, 1-Nelson 128'5, 2-Wykoff 127'9, 3-Debbie Dibb (WWW) 127'6, 4-Bishop 124'10; 440yR, 1-SCC 50.1, 2-Berkeley East Bay TC 50.6; 880yMedR, 1-BEBTC 1:51.4, 2-SCC "B" 1:51.7, 3-SCC "A" 1:52.5.

10-11 Division: 440, 1-La Tanya Dawkins (LBC) 60.1, 2-Tina Scott (SCC) 60.2, 3-Jane Morgan (Scottsdale) 62.9; 880, 1-Andrea Kirkhorn (BA) 2:30.3, 2-Monica Zapeda (Sct) 2:31.9, 3-Danielle Moiica (SCC) 2:31.9; Mile. 1-Ki Ki Lantry (RRR)

Danielle Mojica (SCC) 2:31.9; Mile, 1-Ki Ki Lantry (RRR) 5:15.7, 2-Vicki Cook (RRR) 5:16.2; 50mH, Sharon Hatfield (BA) 8.7; HJ, Rena Wright (SBS) 4'10; LJ, Alana Capozzi (LBC) 15' 4%; SF, Barrie Greer (Un) 32'9%; 440yR, LBC 54.5, 880yMedR, SC Cheetahs 2:02.4.

9/Under Division: 440, 1-Stacey Granger (SCC) 67.8, 2-Jenny Cervantes (RRR) 68.7, 3-Kim Tanabe (BA) 68.9; 880, 1-Kathy Kiernan (BA) 2:35.6, 2-Becky Engelman (Ox) 2:41.2, 3-Samantha Rodela (Pat) 2:41.5; HJ, Jeanne Faust (SBS) 4'2; LJ, Granger 12'111/2; 440yR/880yR, SC Cheetahs 59.6/2:04.1.

ORINDA INVITATIONAL

Orinda, California, April 26/27:-Pam Blackburn, competing unattached, moved into a tie for sixth on the USA All-Time list here today as she leaped over 5'10 to win the high jump. This is two inches better than her previous best set last year at a California high school meet. Other highlights included a fine 160'l javelin effort by former Cal State Hayward athlete Barbara (Pickel) Whitfield who defeated internationalist Cathy Sulinski and San Jose's Pam Bowers. Karen Elmore won the 14-15 long jump with a wind-aided 19'2, and evergreen Cherrie Sherrard took the women's hurdles in 15.0 flat.

Women: 400m, 1-Kathy Costello (Un) 57.0, 2-Ginger Lewis (ML) 57.5, 3-June Bonacich (SJC) 57.6; 800m, 1-Kathy Costello (Un) 2:12.3, 2-Cyndy Poor (SJC) 2:14.0; 1500m, 1-Cyndy Poor (SJC) 4:39.0, 2-Judy Graham (SJC) 4:39.0; 2M 1-Judy Graham (SJC) 11:10.8, 2-Pam Bowers (SJC) 11:30.2; 100mH (+2.4), Sher-

rie Sherrard (Un) 15.0; 400mH, 1-Carolyn Bing (SJC) 65.3, 2-Liz Douglas (SJC) 65.8; MileW, Dianne Dimmick (SJC) 8:27.2; Liz Douglas (SJC) 65.8; MileW, Dianne Dimmick (SJC) 8:27.2; 440yR, Millbrae Lions 49.8; MileR, SJC 4:00.2; HJ, 1-Pam Blackburn (Un) 5'10, 2-Cindy Sandberg (SJC) 5'6, 3-Diane Stuart (Orinda TC) 5'5; LJ, Marilyn King (ML) 18'6w; SP, 1-Cel Rutledge (ML) 44'10, 2-Denise Holloway (SJC) 41'4½, 3-Judy Lane (WS) 41'4; DT, Judy Lane (WS) 144'5; JT, 1-Barbara Whitfield (Un) 160'1, 2-Cathy Sulinski (ML) 158'4, 3-Nadine Bowers (SJC) 152'9, 4-Karen Ertman (De Anza TC) 149'9; Scores, 1-SJC 72½, 2-ML 31, 3-WS 16.

14/15 Division: 100 (+1.0) Elaine Parker (ML) 11.0; 220/ LJ, Karen Elmore 26.0 (-1.3)/19'2w; 880, Pam Evans (ML) 2:21. 4; Mile, Ann Trason (Monterey Peninsula TC) 5:26.8; 100mH (-5.45) Denise Rogers (ML) 15.3; 300mH, Margaret Manoogian (Arrow TC) 49.4; MileW, Chris Sakelarios (RedCityFly) 7:47.5;

(Arrow TC) 49.4; MileW, Chris Sakelarios (RedCityFly) 7:47.5; 440yR/880yMedR, Millbrae Lions 47.8/1:49.6; 2MR, Northern California TC 10:54.9; HJ, Karen Hinkleman (Arrow TC) 5'2; Scores, 1-ML 55, 2-RCF 41, 3-Arrow TC 37%.

12/13 Division: 100 (-1.8) Regina Lambert (Salinas Valley) 11.7; 220/440, Marquita Belk (SJC) 26.4w/58.8; 880, Valeria Davis (RCF) 2:24.0; Mile, 1-Tracy Miller (SJC) 5:14.3, 2-Vicki Bray (ArTC) 5:17.3, 3-Roxanne Bier (Appaloosa TC) 5:18.6; LJ/80mH, Kathy Yuhas (ApTC) 16'0%x/12.0 (+4.5); 200mH, Mary Crevelt (RCF) 30.7; MileW, 1-Georgia Sakelarios (RCF) 8:13.5, 2-Laura Spencer (Cupertino Vaerlings) 8:25.5; HACOR/880xModP Velt (NCF) 30.7; Milew, 1-Georgia Sakelarios (NCF) 8:13.5, 2-Laura Spencer (Cupertino Yearlings) 8:25.5; 440yR/880yMedR, Millbrae Lions 51.9/1:54.5; HJ, Gigi Hurley (ML) 4'10; SP, 1-Susan Springer (SV) 44'8%, 2-Dana Bishop (ArTC) 37'6%; DT, Springer 116'3; JT, Kim Cox (RCF) 115'9; Scores, 1-RCF 32, 2-Salinas Valley 24, 3-Millbrae Lions 20% 10/11 Division: 440, 1-Lisa Filkowski (CY) 64.7, 2-Sherril Miller (CY) 64.8, 3-Laura Heizman (ArTC) 64.8; 880, Maree Hansen (OrTC) 2:31.7; Mile 1-Carol Gleason (CY) 5:22.9, 2-2

Hansen (OrTC) 2:31.7; Mile 1-Carol Gleason (CY) 5:22.9, 2. Sherri Grijalua (SV) 5:24.4; 50yH (+3.3) Cari Venable (CY)

8.1; 440yk/880yMedR, Cupertino 54.9/2:05.9. 9/Under: 440/HJ/LJ, Laura Carney (CY) 69.0/4'2/12'7%; 880, Michele Miller (ATC) 2:39.4.

SAN JOSE INVITATIONAL - LARRIEU THIRD

San Jose, California, May 3:-Good performances in the discus and javelin and an upset in the 880 were the top newsgetters at the San Jose Invitational. Mathy Weston and Cyndy Poor both clocked 2:08.9 to trounce Francie Larrieu in the 880. In the discus, Canadian Carol Martin had a good throw of 175'7 to edge Linda Langford with a new personal best of 172'l. Langford's mark moves her to the Number 5 spot on the All Time USA list and betters her previous best of 166'll which she made in 1971. The javelin produced some fine throwing with Lynn Cannon winning at 180'l, but the real news came from the second and third placers, Cathy Sulinski and Nadine Bowers. Sulinski improved from 148'6 to an incredible 174'7 and move into the Number 10 spot on the All Time list. Bowers upped her previous best of 156'4 to 167'8.

440, Debbie Byfield (Berkeley TC) 54.1; 880, 1-Kathy Weston WS) 2:08.9, 2-Cyndy Poor (SJC) 2:08.9, 3-Francie Larrieu (PCC) 2:10.1; DT, Carol Martin (Un) 175'7, 2-Linda Langford (MDYF) 172'1; JT, 1-Lynn Cannon (ML) 180'1, 2-Cathy Sulinski (ML) 174'7, 3-Nadine Bowers (SJC) 167'8.

WINTER GETS MARATHON RECORD

Boston, Mass:-West Germany's Liane Winter, taking advantage of good weather conditions, sped to a new world best for the marathon as she scored a nine minute triumph over the USA's Kathrine Switzer in winning the prestigious Boston Marathon. Winter, who cut her best time from 2:50:31 to 2:42:24 broke Jackie Hansen's world mark of 2:43:54.6s. Hansen, suffering from a knee injury, was not in the race.

Twenty eight women finished the long race, seven of them under the three hour marker. There are now 28 women who have

marks under three hours in this event.

1-Liane Winter (GFR) 2:42:24, 2-Kathrine Switzer (USA) 2:51:37, 3-Gayle Barron (Atlanta TC) 2:54:11, 4-Marilyn Bevans (Baltimore RR) 2:55:52, 5-Merry Cushing (Sugarloaf Mt TC) 2:56:57, 6-Kathryn Loper (San Antonio RR) 2:59:10, 7-Marilyn Paul (Un, USA) 2:59:37, 8-Joan Ullyot (WValTC) 3:02:20, 9-Judy Grumbs (WValTC) 3:02:54, 10-Janice Arenz (USA) 3:03:03 11-Harue Yamamoto (Japan) 3:08:35, 12-Ellen Turkell (Un, USA) 3:10:00, 13-Jenifer Haas (Charlotsville TC) 3:11:23, 14-Kathy Smith (Baltimore RR) 3:13:20, 15-Mary Glenney (USA) 3:13:34.

LEE WINS THREE AT CHEETAHS INVITATIONAL

Walnut, California, May 10/11:-Lee Chiu-Shia, Republic of China's gift to the University of Redlands, won the 880, mile and two mile runs with ease to cop the glory in the Open Division of the Annual Southern California Cheetahs Invitational. Lee opened with an early morning win in the half in 2: 12.7, came back an hour later to trot the two mile in 11:02.8 and then had a 'workout win' in the mile at 4:57.3. Best race of the day was the 400m hurdles which brought together fast-improving Patty Cape and veteran Janice Lester, both of the Long Beach Comets. Lester pulled into the lead over the 7th hurdle and had a two yard advantage into the home stretch but Cape, who apparently has found her event after several years of drifting, turned on the power and caught her teammate at the tape, both clocking the season's best of 60.8 in a tie.

Jarvis Scott had her usual busy day with a heat in the 100, then the final of the 440 which she won in her season best of 55.4, then the 100 final immediately following the quarter, and finally the 220 where she was a close second to Rosetta Birt in a wind-aided 24.5. Pleasant surprise entrant in the 440 was Mar. Decker who won her flight with ease in a good 56.8 (62.2 was second) and looked good doing it. The two mile relay produced the nation's best mark to date as Wilt's Wonder Women lapped to a 9:15,8 clocking. Best of the field events was the discus where Monette Driscoll, Jan Svendsen and Terri Sabol tangled and finished in that order. The marks were not up to snuff with the exception of Svendsen who upped her season best to 157'4 when she wasn't threatening the lives of the runners on the track with her impliment. The Long Beach Comets had a good 47.7 quartermile relay.

The age groupers produced some fine marks with Roxanne Keating of the Phoenix Chaparells having the best day. 13 year old Roxanne had the best long jump of the meeting at 18'7% aided by a 2.5mps wind. She also won the 220 in a wind aided25.2 and narrowly won the 200m hurdles against a 5.7mps

wind in 28.5.

Suzanne Keith, Rialto Road Runners, had a good distance double in the 14/15 division, setting a new national record of 10:51.6 in the two mile and then coming back to whip a good mile field in 5:06.0. Paula Rose won a tough half mile in 2:13.8 over Shari Cassin (2:14.4) and Roma Antoniewicz

In the 12/13 Division, the Southern Cal Cheetahs took a good mile relay from Rialto, 4:04.9 to 4:06.0. Tina Scott, SCC, won the 10/11 sprints in 11.5 and a windy 26.1 and the LB Comets' Alana Capozzi took the 10/11 long jump at 17'0% with a slight assistance from a 2.6mps wind.

Open Division: 100 (+1.6mps), 1-Gail Douglas (LBC) 10.8, 2-Dolly Fleetwood (SCC) 10.9, 3-Rosetta Birt (LITC) 11.0; 220, (+2.7), 1-Birt 24.4w, 2-Jarvis Scott (Premier TC) 24.5w, Sandy Muse (WWW) 24.7w; 440, 1-Scott 55.4, 2-Lynn Smith (WWW) Sandy Muse (WWW) 24-7w; 440, 1-scott 55.4, 2-lynn smith (www) 56.5, 3-Yolanda Rich (LBC) 56.7, 4-Mary Decker (Un) 56.8;880, 1-Lee Chiu-Shia (Univ.Redlands) 2:12.7, 2-Kathy Keys (Patriots) 2:15.2, 3-Carol Flournoy (SCC) 2:15.7; Mile, 1-dee Chiu-Shia 4:57.3, 2-Pam Jewell (LBC) 5:09.4; 2M, 1-Lee Chiu-Shia 11:02.8, 2-Kathy Jewell (Un) 11:19.4; 100mH (+0.75), 1-Janice Lester (LBC) 14.1, 2-Deanne Carlsen (WWW) 14.3; 400mH, 1-(tie) Janice Lester (LBC) and Patty Cape (LBC) 60.8, 3-Beth Howell (Un) 64.7; 440yR, 1-LB Comets 47.7, 2-WWW 48.5, 3-Chico State 48.7; 880yMedR, LB Comets 1:47.6; MileR, LB Comets 4: State 40.7; OCONMECK, IB Comets 1:47.5; Milek, IB Comets 4: 02.9; 2MR, 1-WWW 9:15.8, 2-SCC 10:10.8; Milew, 1-Sue Brodock (RRR) 7:35.9, 2-Cindy Johnson (BA) 8:06.0; HJ, Chris Remling (WWW) 5'7; LJ, Shelly Harris (Cactus Wrens) 17'6/w (+2.8); SP, Kelly Fuiks (CW) 38'11/2; DT, 1-Monette Driscoll (UCIA) 160'11, 2-Jan Svendsen (WWW) 157'4, 3-Terri Sabol (LATC) 148'6; JT, Marilyn White (Mesa TC) 158'11, 2-Cathy Corr (LTTC) 155'll; Scores, 1-Long Beach Comets 91, 2-Wilt's Wonder Women 81, 3-Lakewood International TC 55, 4-University of Redlands 31, 5-Cactus Wrens 28, 6-Patriots-USA 24, 7-SC Cheetahs 20, 8-Premier TC and Mesa TC 19, 10-UCLA 18, 11-Blue Angels 15, 12-Chico State 14, 13-Rialto RR 10, 14-LATC 6, 15-San Diego TC 2.

14/15 Division: 100 (+3.2), 1-Lisa Thompson (CW) 10.9w, 2-Danita Young (SD Cougars) 11.0w; 220 (+2.1mps), 1-Lisa Thompson 24.8w, 2-Katie Gaston (SDC) 25.1w; 440, Sharon Dill(LITC) 57.4; 880, 1-Paula Rose (BA) 2:13.8, 2-Shari Cassin (ArizTC) 2:14.4, 3-Roma Antoniewicz (LATC) 2:14.8; Mile, 1-Suzanne Keith (RRR) 5:06.0, 2-Becky Wolfinbarger (SCC) 5:08.8, 3-Paula Rose 5:11.7; 2M, 1-Suzanne Keith 10:51.6; 100mH (+3.1)
Joanne Erb (LATC) 15.1w; 300mH, 1-Karen Ueda (LBC) 47.2, 2Debbie Cuevas (ArizTC) 47.2; MileW, 1-Linda Brodock (RRR)
7:57.2, 2-Lisa Metheny (RRR) 8:00.7; HJ, Monique Donithan



ALWAYS GO GIL

For performance, and official sanction

Coaches and athletes realize the importance of training and competing with superior equipment that meets official standards.

That's why the world famous Gill products, including a full line of women's track and field equipment, are preferred by those who care.

Write for a free copy of Gill's colorful catalog featuring the finest in track and field equipment.

> (E) | L THE HARRY GILL COMPANY

(CW) 5'2; <u>LJ</u>, Kim Moran (LATC) 17'10w (+2.6); <u>SP</u>, Bea Hunt (RRR) 38'94; <u>DT</u>, 1-Hunt 125'5, 2-Christi Pyle (LATC) 122'11; <u>JT</u>, 1-Lisa Van Benthem (Un) 137'11, 2-Lynne Van Benthem (Un) 123'5; 440yR, Cactus Wrens 48.7; MileR, 1-Arizona TC 4:08.0, 2-LATC 4:08.6; 880yMedR, Cactus Wrens 1:52.0; 2MR, 1-Northern California TC 10:27.8, 2-RRR 10:25.2; Scores, 1-LATC 87, 2-

Cactus Wrens 80, 3-Rialto RR 77, 4-LB Comets 45.
12/13 Division: 100 (+4.8mps) 1-Janet Ballard (SCC) 11.2w, 2-Elaine McKenna (LATC) 11.3w, 3-Roxanne Banks (WWW) 11.3w; 220 (+3.4) Roxanne Keating (Phoenix Chaparrels) 25.2w; 440, 1-Barney Carral (SCC) 58.6, 2-Cynthia Rhodes (Mesa TC) 59.6; 880, 1-Sharon Hulse (Patriots) 2:17.0, 2-Chris Stoiloff (RRR)
2:17.8; Mile, 1-Diane Barrett (ArizTC) 5:05.2, 2-Corrinne
Nunez (RRR) 5:05.3, 3-Donna Sanchez (RRR) 5:06.6; 80mH (+3.4)
1-Tawny Singleton (Ojai) 11.4w, 2-Erin Pike (LATC) 12.1w; 200mH (-5.7), 1-Keating 28.5, 2-Singleton 28.5; MileW, 1-Jessica Waskow (RRR) 8:35.7, 2-April Hickey (Patriots) 8:41.9; 440yR, 1-SC Cheetahs 50.6, 2-WWW 50.8; 880yMedR, 1-VOSTC 1: 53.2, 2-WWW 1:53.7; MileR, 1-SC Cheetahs 4:04.9, 2-RRR 4:06.0; HJ, Candy Acres (Santa Barbara Sandpipers) 5'1; LJ, 1-Keating 18'7/2w (+2.5), 2-Cynthia Rhodes (MesaTC) 17'0½ (-0.2); SP, 1-Susan Ray (Un) 43'4½, 2-Jackie Nelson (OCT) 41'2¾; DT, 1-Kym Wycoff (VOSTC) 105'4, 2-Rosa Anne Gehres (Ojai) 103'4; JT, 1-Charm Bishop (SCC) 125'0, 2-Nelson 118'11; Scores, 1-SCC 91, 2-RRR 62, 3-VOSTC 33%, 4-Santa Barbara 32%, 5-Phoenix Chap.

10/11 Division: 100 (+4.6mps) Tina Scott (SCC) 11.5w; 220 (+3.4), 1-La Tanya Dawkins (LBC) 26.1w, 2-Tina Scott 26.1w; 440, 1-Dawkins 62.0, 2-Stefani Farley (Patriots) 62.7, 3-440, 1-Dawkins 62.0, 2-Stefani Farley (Patriots) 62.7, 3-Malanie Johnson (SCC) 62.7; 880, 1-Andrea Kirkhorn (BA) 2:27. 8, 2-Kathy Bryant (BA) 2:28.9; Mile, Kristy Wilson (BA) 5:23. 8; 50yH (+3.7) Cindy Culberson (RRR) 8.4w; MileW, 1-Vickie Cook (RRR) 8:31.7, 2-Shalley Quintana (Un) 8:45.7; 440yR, 1-LB Comets 54.6; 880yMedR, SC Cheetahs 2:00.3; HJ, Rena Wright (SB Striders) 4'10; LJ, Alana Capozzi (LBC) 17'0/w(+2.6); Scores, 1-LBC 69, 2-SCC 66, 3-Blue Angels 54. 9/Under Division: 100 (+3.5), Stacey Granger (SCC) 12.3w; 220 (+3.5) Granger 28.4w; 440, Justine Tanabe (BA) 68.9; 880, 1-Kathy Kiernan (BA) 2:35.0, 2-Karen Bradshaw (ArizTC) 2:38.0; 880yW, Samantha Rodetta (Pat) 4:37.0; 440yR, SCC 58.9; 880y

880yW, Samantha Rodetta (Pat) 4:37.0; 440yR, SCC 58.9; 880y MedR, 1-LBC 2:06.7, 2-SCC 2:07.3; HJ, Jean Faust (SBSP) 4'4; Scores, 1-Blue Angels 60, 2-SCC 57, 3-LBC 36.

DISTANCERS GREAT AT BAKERSFIELD CLASSIC

Bakersfield, California, May 17:-Two great distance runs were the highlights of the always-well-run Bakersfield Classic as Ruth Kleinsasser, University of Redlands, upset Mary Decker to win the 800 and Cyndy Poor, San Jose Cindergals, and the University of Redlands' Lee Chiu-Shia staged a classic battle in the 1500.

Running a near perfect tactical race, Kleinsasser followed the field through the 220 in 31, moved into third at the 440 pole in 62, was on Decker's shoulder at the 660 in 1:36, held her position around the final turn and then outsprinted the comebacking internationalist for a 2:07.6 triumph. Decker, in her first two lapper of the year, clocked 2:08.9 for the metric distance and Paula Rose, just turned 14, was a fast finishing third in a lifetime best of 2:09.6.

The 1500 was another of the annual Bakersfield classics. San Jose's Poor had a three yard lead on Lee Chiu-Shia after the first lap and the two ran the entire distance without a centimeters change. Sweden's Gunnilla Lindh stayed with the duo for two laps, but gave up the ghost as the leaders passed the quarter in 72 and the half in 2:23.6. With one lap to go both runners picked up the tempo, passed the three-quarters in 3:34 and covered the last lap in 67 seconds. Down the final straight Lee could not gain on Poor and Cyndy in turn could not pull away from Lee - a beautiful contest with Poor winning it in 4:22.3. Lee was clocked in 4:22.8 although the "railbirds" unanimously had her some four-tenths faster.

Best of the other women's events was the javelin in which Karin Smith upped her season best to 174'9 to defeat Canada's veteran Jay Dahlgren at 164'3. Visiting Joanne McTaggart of Canada won the two sprints over poor fields in not-too-fast times.

100m, 1-Joanne McTaggart (Can) 11.9, 2-Dolly Fleetwood (SCC) 12.0, 3-Gale Douglas (LBC) 12.1; 200m, 1-McTaggart(Can) 24.3, 2-Yolanda Rich (LBC) 24.4, 3-Pam Green (SCC) 25.0; 800, 1-Ruth Kleinsasser (Redlands) 2:07.6, 2-Mary Decker (Un) 2: 08.9, 3-Paula Rose (BA) 2:09.6, 4-Ann Larsen (WWW) 2:10.8, 5-Val Cooper (SJC) 2:11.4, 6-Lynn Smith (WWW) 2:12.7; 1500, 1-Cyndy Poor (SJC) 4:22.3, 2-Lee Chiu-Shia (Redlands) 4:22.8, 3-Gunnilla Lindh (WWW) 4:28.2, 4-Suzanne Keith (RRR) 4:33.8, 5-Kathy Jewell (Un) 4:38.5, 6-Becky Wolfinbarger (SCC) 4:48.7; 5000mW, 1-Sue Brodock (RRR) 26:39.7, 2-Lisa Matheny (RRR) 27: 22.6, 3-Linda Brodock (RRR) nt; 440yR, 1-LB Comets 48.0, 2-SCC 48.7; JT, 1-Karin Smith (SCTC) 174'9, 2-Jay Dahlgren (Can) 164'3, 3-Louise Beland (C n) 152'0, 4-Connie Gasson (LATC) 151'10, 5-Nadine Bowers (SJC) 151'6.

REEL TALK (Continued)

confusion and disappointment in this household? The biggest problem, as I see it, is why was this girl contacted, offered the trip and then had the rug yanked from beneath her without a word from the mighty pooh-bahs. And how could the committee select a girl who had finished BEHIND her at the Nationals - unless they had spelled out their selection criterea beforehand.

Have no fear about the success of the National Champion-ships. They will be OK. The people running the meet from White Plains are professional types and there should be no problems. The six lane track problem will probably be resolved by fewer entries than in 1974 and everyone will go home happy. Still believe the athletes are getting the short shift by the date - for the benefit of the USA international team, the meet should be seven days earlier. Here's to a great and successful and argument-free Nationals and success to the hard workers from White Plains.

..During the last six weeks, we have received from the Junior Olympic Committee a 70 page "AAU Official Handbook 1975 Junior Olympics", a 32 page brochure of "1974 National AAU Chevrolet Junior Olympic Champions", six Press Releases from the Junior Olympics and a 66 page "1974 AAU Junior Olympics T&F National Tabulation Results". Being in the publication business, I have a vague idea of how much these things cost to print and to mail. The figures must be tremendous. And our National Women's Cross Country team, the World Champions, had to hustle their own transportation to compete! Now that's incongruous.

THE MONOTONY OF TRAINING by Jack Pross (From 'Australian Athletics')

John Disley, English steeplechaser of some years ago, once wrote an article on the subject of "Why do people run?" He came up with the principle reason - "To prove something".

If you were to ask most athletes the same question you would get replies indicating that they hope to become Internationals, National or State champions, Club champions. But when you analyse it, most respond to an intitial urge which had nothing to do with high-level success, and the answer gets back to the reason John Disley gave.

Korobkov (USSR coach) maintained that psychological training depends on the ability of an athlete to master his own feelings about what he is doing - from the earliest days.

One of the greatest obstacles an athlete has to master in his progress to physical achievement and psychological stability, is monotony. The monotony syndrome has as its parameter's the psychological capabilities of athletes. To some there is a reaction to regular and perhaps unimaginative competition; more often it is to regimented training, necessary perhaps to the coach, but irritating to the athlete. One of the potentially greatest of Australian distance runners in the last two decades was quite unable to associate himself with repetition work. He felt that if he could not enjoy himself in free, unrestrained running activity, he should not train. He eventually dropped out.

Some events in track and field respond more than others to repetitive training. In technique training for jumpers and throwers you will find a high personal tolerance to repetition. There exists a competitive attitude of man against himself. In the case of a distance runner it is man against the clock or the kilometers and monotony is usually close by. The unstable fall.

In all aspects of modern life, there are many distasteful tasks which must be carried out if the pleasure of living is to be experienced. Long travel to work, boring occupations, communal living - all are part of the monotony of activity. They have much in common with miles along a country road, heavy repetitions on a track, repeated approach runs to the pit.

Many athletes have experienced this monotony obstacle, only a few have conquored it. Some achieve success by increasing the load, others by decreasing it, but none can turn away from it. Perhaps the best way is to change the type of work; the personal adjustment task then becomes more dominant than the monotony.

One thing is certain - there is a grace responsibility on the coach to ensure that a training program minimises monotonous work and as monotony cannot be measured, it is only instinct brought about by experience that recognises the symptoms. As Korobkov said, "Clear distinction should be made between right and wrong methods, and he (the athlete) should think of possible ways of improving technically and tactically".

LETTER FROM BRAD TOMASINI, Wasco, Cal.

"I am very upset with the new age groupings based on year born rather than birthdate. I do not feel that those who pushed for this new standard really thought the subject completely through.

"I'd like to give you an example of how unfair this new system is towards youngsters born late in the year. Take a boy or girl born late in December of 1964 and use the new Junior Olympic age-grouping 1964-65. Say a championship meet was held in June of 1975. This youngster would be in age approximately 10 years 6 months, while his or her competition could very well be as old as 11 years 6 months. These youngsters would also never come any closer than 12 months from the top of their age group anytime during the 1975 year. The following year 1976, these youngsters would move up an age group and find themselves a full two years from the top.

"I feel if this kind of a system is allowed to continue it will eliminate these youngsters from the program, as they, in essence, will always be at the bottom of their age group, with no chance for success. Of course, without success, one cannot expect a youngster to continue competing."

(Tamasini is Age Group Chairman for the Central California AAU_{\bullet})

HIGH SCHOOL TRACK BY RICH EDE

With this column perhaps we can finish up the indoor season. From WISCONSIN comes their annual listing of indoor marks through April 15. Liz Berry (Whitefish Bay) once again dominates the mile marks with a 5:13.8. Second in the mile is Ann Mulrooney (Prarie du Chien) at 5:29.0. Mulrooney leads the 880 with 2:26.3 with Berry second in 2:28.8. Mary Mulrooney leads the quarter milers in 60.8. The field events are good for indoor marks. Anne Okonek (Stevens Point) just noses Kathy Neuenfeldt (Manitowoc) in the 8# shot, 42'7 to 42'5. Jill Jirshinger (WA Central) high jumped 5'4. with Lorrie Snyder (Whitefish Bay) close behind at 5'3%. In all there were ll girls over 5'0 indoors.

The MINNESOTA indoor season consists of "a couple of all-comers meets at the 220y clay track of the University of Minnesota where the girls can run in heats with the boys and arrange their own times" according to Robert Harris of St. Paul. One of the best marks to date is Ruth Harris' (Henry Sibley HS, West St. Paul) 5:12.4 mile. She followed that a week

later with a 5:12.5 to prove it was no fluke.

Staying in the area, we have the results from the Spartan Relays indoors at Michigan State University on a 220y tartan track. Anita Lee (Cass Tech) won the two jumps with 17'4% and 5'4. Opalewski (Saginaw Eisenhower) wpm the mile in 5: 25.3 and Kerckaert (Bath) took the 2 mile in 11:51.9, (Ed. note: Should be 11:52.0). Flint Northern won the 880y relay (1:53.2), Walled Lake Western won the mile relay (4:23.0) and Arn Arbor Huron took the distance medley (13:40.6). Karla Amble of Huron has an outdoor 11:35.2 and 5:25.8 and teammate Laviolette has clocked 2:25.7 and 5:31.2

NORTH CAROLINA claims one of the best long jumpers indoors or out in <u>Hoke County's</u> Kathy McMilland who has soared 21'4 this year. She placed fifth in the AAU indoor championships

at 19'2.

Fairfax County, VIRGINIA, held its first Girl's Championships in conjunction with their boys meet and awarded the team trophy on a combined score basis. Woodson took the combined award although Groveton was the highest scoring girls team largely on the basis of wins in the 440, 880 and 880y medley relays(50.4/1:49.6/1:52.4) and by Barbara Butler in the 880 (2:25.0). Woodson ammassed its points behind Jackie Gordon's wins in the discus (137'8) and 4K shot (41'3½) and a mile relay first (4:18.4). Kim Borden (Mayfield) won both sprints (11.3/25.8) edging Linda Miller (Jefferson) also in 11.3 and Inez Skinner (Groveton) in 11.5 and 25.9. Kim Vollmer (Woodson) claimed third in the furlong in 26.0. Miller turned it around in the 440, winning easily in 59.0 flat. The mile went to Laura Brewer (Robinson) in 5:30.2 while Herndon's jump duo of Cathy Brent and Kelly Walsh went 16'6½ and 5'4

From TEXAS we have several district meets, (the first step in qualifying for the State meet). Outstanding marks from the three meets held in Butler Stadium on April 11 were Renalda England's (Madison) 57.0 ahead of Debra Williamson of Worthing in 58.9. Williamson teamed with Loise Boyd, Wilma Harris and Maris Woolridge for a 4:13.3 mile relay win. In another division, Washington won the mile relay in 4:10.8 (Winfrey-Teavy-Sargent-Gibbs), the 880 relay (with Loretta Edwards replacing Charla Sargent) in 1:44.8 and the 440 relay (Stewart-Winfrey-Varnado-Teavy) in 49.4. Gibbs won the hurdles, Winfrey the long jump and second in the triple jump, as Linda Denley (Davis) was the only real dent in Washington's domination as she won the 100/220 in 11.6/25.8. Top 880 of the day was Susan Abernathy (Sterling) who turned in a 2:20.9

solo effort.

The following week, at a regional meet in San Jacinto JC in Houston, running on tartan, Gwen Smith (Conroe) showed last year's marks were not isolated as she won the 220 in 24.48 and the long jump at 18'4½ and anchored the winning 440 and 880 relays (48.3/1:42.08). Worthing took the mile relay in 4:01.5. Gibbs won the 80y hurdles in 11.0 and Laurie Davis (Memorial) won the half in 2:14.8 as Abernathy improved to 2:18.7. In the field, Vivian White (Furr) hurled the discus 132'2 and Ann Moon (Angleton) tossed the shot 42'24.

Teresa Baugh (North) was the star of Tennessee State University's Development Meet as she claimed both sprints in 11.0 (w=1.8) and 25.3 (1.7). In the 880, Margaret Gilrose (Harpeth Hall) breezed to a 2:17.0 win to highlight the rest of

the meet.

Kelly Jones (<u>Hillsboro</u>) led her team to a win in the Estacada, Oregon, Invitational with state bests in the 100 (11. 42) and 440 (58.38) and anchored a 1:51.86 medley relay win in an outstanding meet. Debbie McDonald (<u>Lebanon</u>) led a good

220 field in 26.67 over Linda Parmele (Estacada) in 26.71 and Chris Sannes (Cottage Grove) in 26.81. Parmele also took second in the 440 in 58.70. Barbara Hansen (Centennial) won the middle distances with times of 2:18.6 and 5:19.1 over good fields, (Dale Ramsey, Cottage Grove, 2:19.9; Leslie Aiken, South Eugene, 2:20.1; Robin Baker, South Eugene, 5:25.5; Lisa Wallin, Hillsboro, 5:26.0). Parmele also claimed the 110y hurdles over pentathlon prospect Desiree Gauthier (Madras), 14.99 to 15.19. In the relays, South Eugene claimed the 440 in 51.68 and Hillsboro took the medley in 1:51.86. Hillsoboro also claimed long jumper Tracy Ranf who took that event at 18'0.

In the Oregon outdoor list to date, the outstanding performer has to be Lisa Kirk of <u>Crater</u>. She leads the state in both the discus and the javelin with tooses of 137'll and 151'5. No one else is close. Ranf, no stranger to plus 18 foot jumps, claims the state best in that event with an 18'6% effort. Jeannie Gill (Nestucca) leads the furlong with her 25.7 as Jamie Mitchell (<u>LaSalle</u>) leads the mile in 5:17.0. Gail Wigle (<u>Riddle</u>) is the best A Division performer as she trails only Jones in the 440 with 58.8. By the way, the address for "Who's Who in Oregon T&F" is Bov 276, Canyonville, Oregon, 97417.

From IOWA, at the Drake Relays, <u>Woodbine High School</u> once again has blasted the mile relay record with a 3:54.7 clocking. Splits on the team were all in two families as Danette Esser led off in 60.3, Caren Horstmeyer ran 59.1, Lynne Horstmeyer 58.6 and Debbie Esser 56.7. Woodbine also took the HS 440 relay (49.7) and Debbie Esser clocked an 11.3 to win the

century.

Despote rainouts and mud, CALIFORNIA has had several impressive marks. The Arcadia Invitational showcased the best in the southern California area. Regina Jordan (Muir) won the 100 in 11.4 over teammate Brown (11.5). Barbara Moore (Royal) collected the 440 in 57.8 over CIF "team" champion Pam Curran (LaReina) in 58.8. Karen Moore (Royal) claimed the 880 in 2:18.1 over Laura Johnson (Esperanza) in 2:18.5, Debbie Porter (Simi Valley) 2:18.7, Kathy Chisam (Arcadia) 2:20.2. In the mile, Chris Troffer (Crescenta Valley) won in 5:19.0 to beat Porter (5:20.7) and teammate Fisanotti in 5:20.9. Muir took the 440 relay in 49.8 and Barbara Moore anchored Royal to a 1:49.9 medley win. Julie Lendl of Royal won the high jump at 5'4, Curran took the long jump at 17'3% over Arcadia's Barbara Sinclair (17'3% - but with a best of 17'11% this year), and Kay Ilertson (Valencia) won the 8# SP at 41'0.

At the Redondo Invitational, host Terri Anderson ran an 11:56.2 two mile to beat teammate Catie Cakebread (12:04.6). Palos Verdes won the mile in the mud in 4:14.0, six seconds up on second place.

Other outstanding results from southern California include Westchester (IA) Kim Robinson who has run 11.1 and 24.9 this year, Arcadia's Sinclair who has an 11.0 80y hurdles as have Upland's Linda Hightower and Corny Sonnenburg. Claremont's Staci Johnson clocked 25.8 in a windy 220 and Chaffey's Tanya Bowie has raced 26.0 seconds. Hightower claimed a 59.1 medley anchor in her league final.

In a rather different vein, Claremont's distance crew took advantage of two weeks off and weathered six hours of rain and three inches of mud to record a 169 mile 1522 yard 24 hour relay, (you should try it sometime, but I don't recommend the

rain).

The Mt. SAC Relays condescended to include some girls events this year and invited a few local teams to enter the 440 and mile relays. Chaffey won the 440 in 51.9 and Arcadia took the mile in 4:11.3.

Bill Burns of White Plains, NY, asked me to pass along the information that he is in charge of publicity for the AAU Nationals and would appreciate any publications, etc., you might be able to send him. PO Box 776, White Plains, NY, 10602. He also tells us that Diane Halpin, mentioned in our last issue represents Monroe-Woodbury.

I have received a few reports of incidents of implimentcaused injuries. Any more info will be greatly appreciated. Send all reports and information to Rich Ede, 627 N. Indian

Hill Blvd, Claremont, California, 91711.

STEVE'S WONDERS by STEVE WENNERSTROM



With the age group program designed as it is in the USA, many girls find it extremely difficult to adjust between the ages of 13 and 14. For a girl who has just left the 12/13 Division and is suddenly presented with the stark reality of competing against a girl three or four years older, (and who just might be an Internationalist), it sometimes becomes just too much pressure to bear. It is sometime referred to by coaches as "Fourteenitis". While many girls were busy hanging up their spikes and calling it a career, the subject of this months article, Linda Wright, was preparing to try her hand (and feet) at track and field. Linda hails from Peoria,

Arizona, a suburb of Phoenix. In 1970, at the age of 13, she began running. Two months later, she turned 14. Linda wasted little time in the older division as she won the Arizona State and Regional Junior Olympic meets in the 440 yard dash. Along with the wummertime 100 degree-plus temperature in Phoenix, Linda has been keeping the heat on her competition ever since.

When Linda was 14, she set herself a goal to break 60 seconds in the 440, and on her 15th birthday she ran 59 flat, runing against two of Arizona's all-time bests, Mavis Laing and Nancy Benson. Now, four years later, she is once again trying to dip under 60 seconds for the one lap race - but this time someone has put ten hurdles along the way. Says Linda, "I am really sort of surprised at my progress over the last few years when I realize that I can now run a 440 over hurdles faster then I could when I first started running the 440 without hurdles!"

In 1973, Linda was unranked on any list. But one year later, she found herself resting in 6th position nationally and 7th on the All-Time US 400m hurdles list. Her time of 61.0 was set in a race (Bakersfield Nationals final) in which she was considered at best to have only an outside chance. Every other competitor had registered a better mark at a previous meet or in the qualifying rounds at Bakersfield. Linda recounts, "I really enjoyed being the underdog in that race. No one expected me to do anything, so I just went out and picked off everyone I could. Suddenly I realized I had finished fourth!" This was not Linda's first success with hurdles, however. In 1972 she began running the 200m hurdles and that year won the Region 10 Championship while setting a State record with a time of 28.5. With the onset of 1973 she began training seriously for the 400m hurdles. Her effort was an uneventful 68 seconds. She pulled a hamstring shortly thereafter and didn't run the event again until the Nationals at Irvine, California. During this time Linda was competing for the Arizona Track Club and her coach elected to forego the girls division and enter her in the women's race. Gallantly, she finished 5th overall with a time of 63.4s.

1974 turned out to be Linda's most successful season ever as she set the Arizona State 400m hurdles record on four separate occasions during the season. Linda ran second to Clydine Crowder at the elite Valle Del Sol Invitational clocking 62.4 and later in the season won the Junior Nationals in Hastings, Nebraska, setting a Junior National record of 61.6. The finale came in late June as she finished 4th at Bakersfield in the AAU Nationals clocking her lifetime best of 61.0 flat.

Now with the 1975 season in full swing, Linda Wright is no longer the underdog, but her fierce competitiveness has not diminished because of her recent successes. In an event full of girls who tend to be rather tall and rangy, don't let that diminutive 5'4 frame fool you! And there are still six names on that All-Time List to "pick off".

	tento militario de la constanta	ANNUAL PROGI	RESSION	
Year	220	440	400mH	100mH
1971	26.3	59.0	XXXXXX	XXXXXX
1972	25.9	57.3	XXXXXX	XXXXXX
1973	25.2	56.9	63.4	15.5
1974	25.5	XXXXX	61.0	15.1

LINDA WRIGHT HIGH SCHOOL TRACK (Continued) GREATEST HS MEET IN HISTORY

Austin, Texas, May 3:-The Sovereign State of Texas, Suh, held its annual high school championships and wound up with the greatest prep track meet in history. Competing in three divisions, the Texans produced such marks as 5'll in the high jump, 3:53.8 for the mile relay, 55.5 in the quarter, 10.9 and 24 flat for the sprints, 1:39.8 for the 4x220 relay, 47.5 for the 440 relay - just to give you an idea.

Veteram Louise Ritter hopped over 5'll and had some good trials at six feet to nab the spotlight. Conroe High School had the 47.5 and 1:39.8 relay marks while Temple shattered the week old mile relay mark of Iowa's Woodbine HS as they averaged 58.45. Two speedsters clocked 10.9 for the century, Karen Arp in the Class A final and Michelle Wilkins, a freshman, in the 4A race. Gwen Smith turned in a 24.0 furlong, but all sprints, hurdles and long jump marks will go down as windaided as wind readings were either not taken or not reported.

Class AAAA: 100, Michelle Wilkins (Austin Lanier) 10.9w; 220, 1-Gwen Smith (Conroe) 24.0w, 2-Debra Melrose (Lanier) 24.9w, 3-Falecia Freeman (Amarillo Palo) 24.9w; 440, 1-Nedra Washington (Ft. Worth Trimble) 55.9, 2-Linda Cornelius (Ft. Worth Paschal) 55.9, 3-Renalda England (Houston Madison) 56.4; 880, 1-Laura Davis (Houston Memorial) 2:14.3, 2-Becky McClenny (Richardson) 2:14.7, 3-Carol Sheffield (New Braunfels) 2:14.9; 80yH, Lena Gibbs (Houston Washington) 10.4w; 60, Toni Burks (El Paso Eastwood) 6.9w; 440yR, 1-Conroe (Cynthia Jones, Jimmie Morrow, Missy Weisinger, Gwen Smith) 47.5, 2-Temple 47.9; 880yR, 1-Conroe (Weisinger, Morrow, Jones, Smith) 1:39.8, 2-Temple 1:40.0; MileR, 1-Temple (Althea Mathis, Sharan Haisler, Jeneria Malone, Arthurene Gainer) 3:53.8, 2-Bay City 3:57.8, 3-Irving 3:58.2; HJ, Linda Cornelius (Paschal) 5'6; EJ, Karen Holmes (Ft. Worth Wyatt) 37'1%; SP, Ann Moon (Angelton) 43'5.

<u>Class B: 440</u>, Elizabeth Morris (Santa Ana) 56.9; 100, Karen Arp (Ropesville) 10.9w.

Class A:TJ, Pattie Falls (Granger) 37'll; 440, Essie Kelley (Spur) 55.5; HJ, Louise Ritter (Red Oak) 5'll; 880yR, Paducah

HS MILE RELAY RECORD BROKEN & BROKEN & BROKEN

Woodbine High School of Iowa toured the four lap relay in 3:54.7 at the Drake Relays on April 26. Fastest ever by a high school quartette. This record didn't last too long as Temple HS in Texas, covered the same distance in 3:53.8 on the 3rd of May. And this didn't last too long either, for Woodbine came back on May 16 to run 3:53.1s.

NATIONAL PENTATHLON CHAMPIONSHIPS

LOS ALAMOS, NEW MEXICO

For Information Contact:

William V. Hassenzahl, Chairman Los Alamos County Pentathlon Committee P. O. Box 30 Los Alamos, New Mexico 87544

JUNE 20-21, 1975

WRIGHT (Continued)


The Rest on Wright: Born - May 16, 1956 Height 5'4 Weight - 109 Birthplace, Phoenix, Arizona; School, Glendale (Ariz) City College; Future plans - Finish college, get track scholar-ship; Career high point - Winning the Junior Nationals and setting the National Junior record.

KALEIDOSCOPE

Charlotte Lettis edged Jackie Hansen to win the Fourth Annual Mini-marathon (6 miles) in New York's Central Park in 35:56.6 to 36:03.6. 310 starters competed including Brenda Webb (3rd), Karen MacHarg (4th), Doreen Ennis (5th), Kathy Switzer (17th) and Anita Scandurra (25th).....Marlene Harewicz of the Western Pennsylvania TC was named 1974 Athlete of the Year by the Road Runners Club of America.... Those New Orleans Superdames used to be the Dryades YMCA.... The Penn State Lady Lions will be a factor in the eastern collegiate track circles in the years to come. Two reasons: 1) most of the large team are freshmen and 2) an energetic coach in Christine Brooks....Lynn Polk must win the 'vagabond of the year' award for 1975. Already she has competed for the Mesa Track Club, the Falcon Track Club and the Seattle Pacific team Incidentally, Ken Foreman's Seattle Pacific team has been undefeated this year in dual competition and also annexed team victories in the Flathead Valley Invitational, the Simon Fraser Invitational, their own Seattle Pacific Invitational and the Vancouver Relays..... "Celebrity Discus Competition" took place at the Millbrae Relay Carnival when spectators were invited to come onto the field to have a throw. The big surprise was the fine calibre of the results: 1) Maren Seidler 131'4, Lynn Cannon 128'11, 3) Cel Rutledge 121'10 and 4) Marilyn King 121'0 ... 13-year old Eryn Forbes from Beaverton, Oregon, sped four laps in 4:54.0 recently. Eryn is an eighth grader.....Ever notice how certain coaches seem to coach "extra hard" a day or two before big meets to impress the railbirds?....USA-Pan Africa-West Germany meet will be in Durham, North Carolina, July 18-19.

The newly-formed Klub Keystone has been challenged as to legality by some members of the AAU. The Klub was formed by disbanding four other clubs, establishing a charter and going at it. Except for the four months transfer rule, which was made invalid by the disbanding of the four old clubs, there can be no legal questions Drake Relays mile winner Francie Larrieu said, "This is the worst weather I've ever run in". ... Theme song of the AAU appointed international coaches must be "That Old Gang of Mine". Going to China were Pat Rico, Harmon Brown, Ed Temple, Roxy Anderson and Trueman Betts. For sure no one had to introduce themselves to anyone. The Olympic coaches are not exactly strangers either - Alex Forenczy, Jack Griffin and Brooks Johnson And who's coach of the Pan-Am Games team? Ed Temple with assistants Ken Foreman and Dave Rodda and manager Maralyn West. Sounds like old home week all over again....Glad to see Martha Watson named captain of the US team to China. Well deserved honor for a fine person who, among other things, has never moved an opponent's step marker Young pentathlete Lisa Kinimaka of the San Jose Cindergals is out for the rest of the season with an undiagnosed leg injury....14-year old Wende Pusch of the Syracuse Chargers ran a 20 mile road race in 2:21:40, averaging about 7:05 per mile Norm Banks, field event coach of the newly reformed La Jolla Track Club and former internationalist sprinter Kathi Lawson will be married in Kathi's hometown of Keene, New Hampshire on June 21. The couple will live in Pacific Beach, California What do Pat Daniels Connolly, Cathy Rigby, Heide Rosendahl, Trina Hosmer and Chi Cheng have in common? Ask again in September

Kraft Foods has contributed fifty thousand pounds to help the British prepare for the forthcoming Olympics..... "Leichtathletik" reports a rumor that Irena Szewisnka's 22.0 record for the 200m may not be declared official....Penny DeMoss of the West Valley TC ran the 50 kilometers in 3:56:00 at the PA-AAU Championships. A record?....Australian coaches have proposed three items relative to the 1976 Olympics: 1) the "upper tier" of athletes, (such as Boyle, Robertson, etc.) be named to the team without having to take part in any trials, thereby enabling them to train as they see fit for the Games and not have to 'peak' for a try-out competition, 2) all others be required to take part in the trials and 3) every athlete who is best in her event in Australia, regardless of whether she has reached the Olympic qualification standard, should be named to the team.... Mamie Rallins has suffered a knee injury and may be forced into retirement. If true, she will be sorely missed....IATC's Terri Sabol is scheduled to be on the cover of "Parade" May 18....Club records are always interesting to observe, but the AGAA set is something else. EVERY record is held by "Jan" or "Judy". Jan Merrill has the 880, 1500, mile, 2000m, 3000m, two mile, 5000m 3 mile, 6 mile and one hour run. Judy Fontaine has the 80yH, 100mH, 100m, 200m, 220y, 440, LJ, HJ, SP and pentathlon....New track club



Jamaica's Debbie Byfield is the spark behind the newly formed Berkeley East Bay Track Club. Byfield has run 24.1w and 54.1 this year.

in New Mexico is the Albuquerque PAL Striders. And doing very well, thank you....

Beth Harwick won the 5000m race walk at the Eastern USTFF Championships in 32:03.1.... The New Orleans Superdames, hardly an apt title for such runners of the tender ages of 15 and 16, sped to a couple of quickie relay times recently. The team of Wanda Nicholson (15), Geneva Stark (16, Bernadine Givens (16) and Isabelle Hartford (16) zipped the 440 in 46.2. With Kim Alexander (16) substituting for Hartford, they added a 3:44.4 mile relay mark. Remarkable Wanta compete in the Sixth Annual Greater Bangor Open Invitational on July 19? Contact Jim Ballinger, %Bangor Daily News, 491 Main Street, Bangor, Maine 04401....Oregon College of Education has three shot putters over the 40 foot mark....Add announcer errors: heard recently at a championship MEN's meet, "Competitors will please weigh their shot puts with the officials"....Add more names I like: Catie Cakebread, Redondo HS, California; Janet Walk-Up, University of California; Merri Furlong, University of Montana; Karla Amble, Huron, Minnesota; Linda Griggers of the Arizona TC; April Hickey of the Patriots; Candy Acres of the Santa B rbara Striders....Plus Shiavhonne Shy of the LB Comets....Question mark department: Sandra Cheeseborough of Jacksonville Ribault HS, Florida, claimed a 24.2 furlong time in her heat - but won the final in 25.8. What do you believe? Cathy Shrader, Electric City Striders, won the 30 kilometer Schenectady-to-Albany road race in 2:10:39....Who said track is a 'non-injury' sport? Kansas State's Wildkittens team had the following: high jumper Ann King broke her right foot in an indoor meet, hurdler Jackie Bowman expected to have knee surgery, sprinter Becky Bradley torn tendons in right foot, sprinter Sharon McKee an ankle injury, distance runner Joyce Urish a leg injury, shot putter Shirley Mitzner with a virus, discus thrower Jolene Spain a jammed thumb....AAU Executive Committee has approved women's 1975 Pan-Am Trials for UCLA on August 30-31....There will be a three week pre-Pan American Games training camp opening September 10 in Los Alamos, New Mexico. Great place. Wonderful people And don't forget Terri Christmas of Whittier HS.

1975 USA LIST MARKS RECEIVED TO MAY 17

Listed here are marks received to May 16, 1975. As usual, we are having difficulty with wind readings for the sprints, hurdles and long jump. Meet directors don't or won't record wind readings making all performances wind-aided. So bad is the situation that in all of the United States we have had only five legal 220's! * indicates athlete is not a US citizen.

100 Vanda	880 Yards	4:55.9 Cook (SWMSt)
100 Yards	2:04.8 Madelime Manning (Clev TC)	4:56.3 Eileen Claugus (WS)
10.6 Deborah Clay (TSU)		
10.8 Lorna Forde (Atoms) *	2:05.4 Wendy Koenig (ColSt)	4:57.2 Carol Flournoy (SCC)
10.8 Gail Douglas (LBC)	2:07.3 Cheryl Toussaint (Atoms)	4:57.3 Georgette Goonan (IS)
10.9 Dollie Fleetwood (SCC)	2:07.6* Robin Campbell (SITC)	4:57.7 Becky Wolfinbarger (SCC)
10.9 Charlene Branch (PV)	2:08.4 Tecla Chemabwai (ChiSt) *	4:58.0 Maria Stearns (LATC)
		4:58.9 Linda Stecker (DCD)
10.9 Carmen Brown (Atoms) *	2:08.5* Ruth Kleinsasser (Redlands)	
10.9 Pat Collins (Atoms)	2:08.9 Kathy Weston (WS)	4:59.2 Kim Merritt (Pks)
10.9 Martha Watson (LITC)	2:08.9 Cyndy Poor (SJC)	4:59.8 Robin Campbell (SITC)
10.9 Renaye Bowen (LITC)	2:09.2 Lee Chiu-Shia (Redlands) *	4:59.8 Alice Kelly (SeatPac)
10.9 Carmen Thomas (CYC)	2:09.8* Mary Decker (Un)	
10.9 Rosetta Birt (LITC)	2:10.1 Francie Larrieu (PCC)	3000 Meters
10.9 Rosecta birt (biro)		10:03.6 Mary Seybold (SyrChgs)
Wind-aided	2:10.1 Pat Helms (KK)	10:07.5 Katy Schilly (SyrChgs)
10.3w Rosalyn Bryant (MDYF)	2:10.2 Kathy Gubbons (GG)	10:10.4 Kathy Mills (SyrChgs)
	2:10.3 Julie Brown (UCLA)	
10.6w Angel Doyle (KK)	2:10.5* Paula Rose (BA) 14y	10:23.0 Carrie Pusch (SyrChgs)
10.6w Pam Riggs (CentWash)	2:11.7* Ann Larsen (WWW) *	10:51.5 Chris Gardner (SyrChgs)
10.7w Marjorie Grimmett (MichSt)		10:58.6 Chris Bankes (SyrChgs)
10.7w Veronica Harris (ChiUn)	2:11.8 Liane Swegle	
10.8w Karen Dennins (MichSt)	2:12.1 Kate Keyes (UCLA)	THE REPORT OF THE PARTY OF THE PARTY OF THE PARTY.
10.8w Frieda Cobbs (BerEBTC)	2:12.1 Chris Caldwell (AugClg)	Two Miles
	2:12.2 Julie Wise (Cav)	10:07.0 Judy Graham (SJC)
10.8w Beatrice Emodi (UNLV) *	2:12.3* Val Cooper (SJC)	
10.9w Denise Roberson (KK)	2:13.1 Rochelle Collins (MC)	10:12.8 Julie Brown (UCLA)
10.9w Valerie Milan (MDYF)	2:13.1 Cathie Twomey (UMinn)	10:24.1 Eva Gustaffson (WWW) *
10.9w Brady (MHYF)		10:25.8 Kate Keyes (UCLA)
10.9w Michelle Wilkins (Tx HS)	2:13.2* Kathy Costello (Un)	10:27.6 Eileen Claugus (WS)
10.9w Karen Aro (Tx HS)	2:13.2 Kathy Keys (Pet)	10:30.3 Peg Neppel (IS)
	2:13.4 K ren MacHarg (KS)	10:31.2 Cheryl Bridges (LATC)
10.9w Sandra Upshaw (Orange)	2:13.5 Doreen Ennis (Nutley)	
10.9w Lisa Thompson (CW)	2:13.6* Lynn Smith (WWW)	10:33.8 Carol Cook (SWMSt)
220 Vanda		10:36.4 Linda Heinmiller (UCLA)
220 Yards	2:13.7 Carol Flournoy (SCC)	10:36.6 Cyndy Poor (SJC)
24.1 Rosalyn Bryant (MDYF) 23.6w	2:13.8 Sherri Sessions (NTxSt)	10:38.2 Debbie Heald (LMM)
24.1 Debra Byfield (BerkEBTC)	2:14.2 Cindy Ashby (AlbOC)	10:39.6 Lynn Morin (UCLA)
24.5 Deborah Clay (TSU)	2:14.3 Laura Davis (TxHS)	10:40.0 Lee Chiu-Shia (Redlands) *
24.6 Katie Gaston (SDChgrs)	2:14.4 Shari Cassin (ArizTC) 14y	
24.6 Cindy Tyler (MM)	2:14.7 Donna Campbell (SITC)	
Live office allest (int)		10:49.4 Pam Bowers (SJC)
Wind-aided		10:51.6 Suzanne Keith (RRR) 15y
24.0w Gwen Smith (Tx HS)	2:14.8 Laura Davis (TxHS)	10:54.8 Susi Greenberg (SJC)
24.lw Robin Campbell (SITC)	2:14.8 Roma Antoniewicz (LATC)	10:54.8 Alice Kelly (SeatPac)
24.3w Jane Frederick (LATC)	2:14.9 Robin Blaine (Atoms)	10:56.2 Sue Kinsey (CSNthrdge)
24.4w Rosetta Birt (LITC)	2:14.9 Marilyn Carlson (CenMoSt)	10:57.7 Marjorie Kaput (PhoeTC)
24.5w Frieda Cobbs (BerkEBTC)	2:14.9 Peg Neppel (IS)	10:58.6 Lauer Miller (SeatPac)
	2:14.9 Carol Sheffield (TxHS)	10:59.0 Phyliss Olrich (WVTC)
24.5w Jarvis Scott (PreTC)	2:15.0 Marilyn Neufville (UC)	10:59.4 Karen Cramond (AOC)
24.6w Pam Riggs (CentWash)		
24.6w Pam Greene (ColSt)	and the little to be at another the advantage and	11:03.0 Sue Mallery (OhioSt)
24.7w Karen Willis (TSU)		11:04.4 Laurie Jewell (LBC)
24.7w Gail Douglas (LBC)	1500 Meters	11:05.0 Kathy Adams (WS)
24.7w Sandy Muse (CW))	4:21.8 Francie Larrieu (PCC)	11:05.2 Donella Biggin (LaCrosse)
24.8w Denise Pemberton (ML)	4:22.3 Cyndy Poor (SJC)	11:06.8 Dominique Carron (ML)
	4:22.8 Lee Chiu-Shia (Redlands) *	11:07.2 Karen McKeachie (MichSt)
24.8w Lisa Thompson (CW)	4:28.2 Gunnilla Lindh (WWW) *	11:08.4 Beth Welch (OhioSt)
440 Yards		11:08.4 Goonan (IS)
53.5 Robin Campbell (SITC)	4:30.8 Cheryl Toussaint (Atoms)	11:00.4 Goonan (15)
	4:33.4 Sue Parks (EstMich)	Three Miles
54.1 Sheila Choates (TSU)	4:33.5 Brenda Webb (KS)	16:04.0 Judy Graham (SJC)
54.1 Debra Byfield (BerkEBTC)	4:33.7 Karen MacHarg (KS)	
54.2 Lorna Forde (Atoms) *	4:33.8 Suzanne Keith (RRR) 14y	16:35.1 Lee Chiu-Shia (Red) *
55.3 Brenda Nichols (Atoms)	4:38.5 Kathy Jewell (Un)	16:42.0 Jackie Hansen (SFVTC)
55.4 Jarvis Scott (PreTC)		17:24.6 Peggy Lyman (WVTC)
55.5 Shirley Williams (PV)	4:39.0 Judy Graham (SJC)	5000 W I
	4:39.3 Terry Crawford (KTC)	5000 Meters
55.5 Essie Kelley (Tx HS)		16:56.0 Judy Graham (SJC)
55.7 Debra Sapenter (PV)		17:06.6 Lee Chiu-Shia (Red) *
55.8 Kathy Weston (WS)		17:29.8 Jackie Hansen (SFVTC)
55.8 Deborah Roberson (UCLA)		17:55.8 Suzanne Keith (RRR)
55.9 Karel Jones (Atoms)	One Mile	17:57.9 Lisa Greenberg (SJC)
55.9 Nedra Washington (Tx HS)	4:40.2 Francie Larrieu (PCC)	
	4:43.5 Julie Brown (UCLA)	18:07.8 Kathy Adams (WS)
55.9 Linda Cornelius (Tx HS)	4:43.8 Cindy Bremser (UWisc)	Mile Walk
56.1 Mary Williams (TSU)		
56.3 Karen Willis (TSU)	4:44.8 Cyndy Poor (SJC)	
56.4 Michelle McMillan (Atoms)	4:45.0 Kate Keyes (UCLA)	7:45.5 Linda Brodock (RRR)
56.4 Gwen Smith (ColClgTC)	4:47.8 Lee Chiu-Shia (Red) *	7:47.5 Chris Sakelarios (RCF)
56.4 Renalda England (Tx HS)	4:47.9 Peg Neppel (IOS)	7:57.0 Esther Marquez (RRR)
56.4 Yolanda Rich (LBC)	4:47.9 Debbie Quatier (Falcon)	7:57.5 Cynthia Johnson (BA)
56.5 Lynn Smith (WWW)	4:51.1 Kathy Gibbons (GG)	8:00.7 Lisa Metheney (RRR)
	4:52.4 Jackie Hansen (SFVTC)	8:01.0 Teri Teagarden (BA)
56.6 Pat Helms (KK)		8:06.8 Sheila Thomas (Un)
56.7 Julie Lake (LITC)	4:52.8 Lynn Morin (UCLA)	
56.7 Sarah Diebel (Tx HS)	4:53.7 Doreen Ennis (Nutley)	8:11.7 Becky Villalvazo (RRR) 13y
	1. El 0 E - (0) 37	
56.8 Mary Decker (Un)	4:54.0 Eryn Forbes (Ore) 13y	8:13.5 Georgia Sakelarios (RCF) 13y
	4:54.4 Madeline Manning (ClevTC)	8:22.0 Joyce Brodock (RRR) 13y
56.8 Mary Decker (Un)		

13.8 Andrea Bruce (PV) * 19'2½ Jodi Anderson (PreTC) 163'5 Monette Driscoll (LATC) 14.1 Janice Lester (LBC) 18'11¼ Kim Moran (LATC) 163'5 Terri Sabol (LATC) 14.2 Mary Ayers (PV) 18'10½ Lorraine Ray (CYC) 157'4 Jan Svendsen (WWW) 14.3 Rhonda Brady (MHYF) 18'8 Shelly Harris (CW) 154'0 Denise Wood (Un) 14.3 Deanne Carlsen (WWW) 18'7 Cindy Mitchell (CW) 151'5 Lynette Matthews (Seath 14.6 Mitzi McMillin (UCcl) 18'6¼ Gwen Bilslend (KearSt) 144'6 Barbara Butler (AOC) 14.7 Pat Donnelly (LITC) 14.2w 14.8 Lorriane Ray (CYC) Wind-aided 14.9 Janet Benford (CP-SLO) 14.2w 21'4 Kathy McMillan (NC HS) 138'11 Cynne Griffin (FVCC) 14.9 Rosalind Anderson (FredTFC) 20'0½ Sherron Walker (Wash HS) 138'11 Lynne Winbigler (UCre) 19'6½ Vicki Sturn (MontHS) 137'11 Lisa Kirk (OreHS) 19'2% Beatrice Emodi (UNIW) 137'8 Jackie Gordon (VaHS) 14.0w Lorraine Tummings (Atoms) 19'2 Karen Elmore (ML) 133'9 Debbie Rivera (SthCstTC)	13.76 Pat Van Wolvelaere (WWW)	Long Jump 21'0 Martha Watson (LITC)	Discus
18-13 Mar Norma (Larco)	13.8 Andrea Bruce (PV) *		172'1 Linda Langford (MDYF)
14.2 Sherry Sellev (201) 13.5c 18/106 increasing Say (202) 1.4.5 Beans Brasky (1972) 1.4.5 Beans Brasky (1972) 1.4.5 Beans Carliers (2014) 1.4.6 Might Modhlikh (102) 1.4.5c 14.6 Migh			
14.5 Bloads Brady (WIT) 14.6 Mixed Bondard (WIT) 14.6 Mixed Bondard (WIT) 14.6 Mixed Bondard (WIT) 14.7 Part Domnally (LITC) 14.9 Janet Benford (CP-SIG) 14.26 14.9 Janet Mathigler (CP-SIG) 14.26 14.9 Janet Benford (CP-SIG) 14.26 14.16 Land Careface (CP-SIG) 14.26 14.26 Lan			
14.5 Deamn Gralem (600) 14.6 Mixed McMillin (10cl) 14.6 Mixed McMillin (10cl) 14.7 Feb Domelly (13TC) 14.50 14.8 Lordan Ray (702) 14.9 Bonal June (13TC) 14.50 14.1 Startan Ray (702) 14.1 Startan Ray (702) 14.2 Bonal And Anderson (FredTe) 14.1 Mixed Mixed (10cl) 15.7 Feb Domelly (13TC) 14.50 14.1 Mixed Mixed (10cl) 15.7 Feb June (10cl) 15.7 June (10cl) 1			The state of the s
14.6 Misch McMillin (1001) 14.7 Pea Dornelly (1170) 14.20 14.4 Borriams Ray (170) 14.4 Do Lorrains Tumming (Atoms) 14.4 Borriams Ray (170) 14.5 Borry Ray (170) 14.6 Borriams		18'7 Cindy Mitchell (CW)	
14.9 Lorison Eag (CFC) 14.25 20.05 20.			144'6 Barbara Butler (AOC)
14.8		18'6 Andrea Bruce (PV) *	
14.9 Jamet Benford (GP-SID) 14.2		Wind-aided	
		21'4 Kathy McMillan (NC HS)	0
Mind-added 13-77-60-70-70-70-70-70-70-70-70-70-70-70-70-70	14.9 Rosalind Anderson (FredTFC)		
13.77/Gard Thomson (DelSO) 14.5 3.5 3.5 3.5 4.5 3.5 4.5 3.	Wind-aided		
14-10 Lorraine Tummings (Atoms) * 1591 Battes (Missell III) 14-10 Live Intermediate (LIATO) 14-20 Clydine Croader (UCLA) 14-10 Clydine Croader (UCLA) 14-10 State Winninghas (ORSE) 14-10			
14-10 Jane Frederick (LATC) 13-9 (W. Carol Thomson (DeLSG) 13-2 (**) Lealey Winhigher.(FVGO) 14-32 (**) Carol Thomson (DeLSG) 13-10 (**) Annual Carolina (LaScalle) 13-10 (**) Sherry Ballew (TSU) 13-2 (**) Winhigher.(FVGO) 13-10 (**) Sherry Ballew (TSU) 13-2 (**) Winhigher.(FVGO) 14-32 (**) Minimal Type (LaTC) 13-10 (**) Sherry Ballew (TSU) 13-2 (**) Winhigher.(FVGO) 14-32 (**) Minimal Type (LaTC) 13-10 (**) Minimal Type (LaTC) 1			
18-14	14.1w Jane Frederick (LATC)		
18-10 Sherry Ballev (TSU) 14-6 Sund Mindights (ORS) 14-6 Sund Windights (ORS) 14-6 Sund Windights (ORS) 14-6 Sund Windights (ORS) 14-6 Sund Windights (ORS) 14-6 Sund Tyler (UTC) 15-6 Sund Sund Tyler (UTC) 15-7 Sund Sund Tyler (UTC) 16-7 Sund Sund Sund Sund Sund Sund Sund Sund	14.2w Clydine Crowder (UCLA)		132'2 Vivian White (TxHS)
14.6 Suzia Minningham (ORS5) 14.6 Suzia Minningham (ORS5) 14.6 Suzia Minningham (ORS5) 14.6 Wary Officer (UD0) 14.6 W Sandi Tyler (LITC) 14.6 W Sandi Tyler (LITC) 14.6 W Sandi Tyler (LITC) 14.6 Maran Johnson (Pennst) 14.9 Denise Ropers (Mi) 14.9 Denise Ropers (Mi) 14.9 A. Reifel (Indi) 14.9 Tan Asha (Mi) 14.9 Tan Asha (Mi) 14.9 Tan Asha (Mi) 14.9 Tan Rill (URK) 60.5 Butly Dap (IRC) 60.6 Fatty Dap (IRC) 60.9 Michelle Hopper (PerC) 61.3 Clydine Growler (UGA) 61.9 Marty Ayers (W) 62.9 Andrea Bruce (W) 63.4 Linda Wight (W) 64.9 Linda Wight (W) 64.9 Carol Bing (SIC) 64.4 Carol Ring (SIC) 64.2 Carol Bing (SIC) 64.2 Carol Ring (SIC) 64.5 Laurie Gilliana (AbbCO) 64.5 Laurie Gilliana (AbbCO) 64.5 Laurie Gilliana (AbbCO) 64.6 Solution (Rings) 64.7 Annette Godrich (Mn) 64.7 Annette Godrich (Mn) 64.7 Beth Howell (Wa) 64.9 Beth Partridge (PennSt) 64.9 Beth Partridge (PennSt) 64.9 Beth Partridge (PennSt) 64.9 Baren Johnson (ReamSt) 65.0 Suze White (SIC) 66.1 Suavo (Minnish) 66.2 Suze White (SIC) 66.3 Suavo (Minnish) 66.4 Solution (Rings) 66.5 Suze White (SIC) 66.6 Sind North (Mn) 67.9 Annet Goodrich (Mn) 68.0 Suze White (SIC) 69.9 Karen Moller (Templell) 69.9 Karen Moll			
14.65 Marc Officer (1970) 14.65 Marc Officer (1970) 14.65 Marc Officer (1970) 14.65 March (1971) 14.65 March (1971) 14.65 March (1971) 14.69 March (1971) 14.60			
14.98 Sandi Tyler (INTO) 14.98 Lenns (BS) 14.98 Lenns (Bogers (ML) 14.98 Lenns (Bogers (ML) 14.99 Lenns (Bogers (ML) 14.9		18'71/2 Roxanne Keating (PC) 13y	
14. % Karen Johnson (Pennst) 14. % Pam Ashe (Un) 14. % The Hill (Unky) 14. % The Hill (Unky) 14. % The Hill (Unky) 15. % The Hill (Unky) 16. % Pam Ashe (Un) 16. % Pam	-10 - ()		
14. 99 Dendee Rogers (MC) 14. 99 A. Reifel (Indi) 14. 99 A. Reifel (Indi) 14. 99 A. Reifel (Indi) 14. 99 The Reifel (Indi) 14. 99 The Rill (Usky) 14. 90 Cheryl Foirier (FredTC) 14. 10 Check Reifel (Indi) 14. 10 Check (Indi) 14. 10 Check Reifel (Indi) 14. 10 Check (Indi) 14. 11			130'3 Pat Taylor (Cantolg)
14.99 Fam Ashe (Um) 14.99 Tina Hill (UnKy) 48.14 Emily Dole (LITC) 17.91 17.90 Tina Hill (UnKy) 48.14 Emily Dole (LITC) 17.91 17.90 Tina Hill (UnKy) 48.14 Emily Dole (LITC) 17.91		18'6 Marilyn King (ML)	
14.99 A. Reifel (IndU)	7	Shot Put	
14.9 Tins Hill (Unky) 14.9 Tins Hill (Unky) 14.9 Edity Dole (LITC) 14.9 Coreyl Poirier (FredTFC) 14.00 Hirdles 16.3 Fatty Cape (LBC) 16.3 Janice Lester (LBC) 16.4 Janice Lester (LBC) 16.9 Michelle Hopper (PerC) 16.1.5 Clydine Crowder (UCLA) 16.19 Mary Ayers (FV) 16.19 Mary Ayers (FV) 16.19 Mary Ayers (FV) 16.29 Andrea Bruce (FV) 16.30 Patches Anderson (SePac) 16.34 Linda Wright (03) 16.37 Bennett (Colst) 16.39 Pat Hodgson (LSC) 16.40 Land Wright (03) 16.41 Care I Bing (Sar) 16.42 Carel Bing (Sar) 16.42 Carel Bing (Sar) 16.42 Dannette Wilson (BC) 16.4.4 Carel Addy (ChiorCT) 16.4.5 Mary Officer (CreB) 16.4.7 Eather Mee (BWT) 16.4.7 Annette Goodrich (Un) 16.4.7 Bethi Howell (Un) 16.4.8 Death Howell (Un) 16.4.9 Beth Howell (Un) 16.4.9 Beth Howell (Un) 16.4.9 Beth Howell (Un) 16.4.0 Jane White (SATC) 16.4.0 Jane White (SATC) 16.4.0 Gard Mary (Missar) 16.4.1 Carel Mary (Missar) 16.4.2 Carel Mary (Missar) 16.4.3 Dannette Wilson (Coment of the Complex of the C		48'll Linda Lengford (MDYF)	AND IN THE SELECTION OF T
14.9c Cheryl Foirier (FredWC) 47/8 Kathy Devine (Un) 1/27 Cachy Stained (Un) 1/27 Cachy St			
400m Hurvales 477		1 0 1	
	AND AND ASSESSMENT OF THE PARTY		
			- 60
Shirler Miscale No. No		46'1 Lynette Matthews (SeatPac)	- ()
61.9 dry Apers (FV) 62.9 Andrea Bruce (FV) 62.2 Danies Andreaon (SePac) 63.2 Denies Andreaon (SePac) 63.4 Linda Wright (66) 63.7 Bennett (Collst) 63.7 Bennett (Collst) 63.9 Pat Hodgson (IS) 64.2 Carol Bing (SIC) 64.2 Dannette Wilson (B) 64.2 Dannette Wilson (B) 64.3 Dannette Wilson (B) 64.4 Carol Addy (Ohioff) 64.5 Laurie Gilliland (Alboo) 64.5 Mary Officer (Orel) 64.7 Beth Howell (Un) 64.7 Beth Howell (Un) 64.8 Colleen Wiegert (MessTO) 64.8 Diane White (Carrollog) 64.9 Beth Fartridge (Pennst) 65.0 Jackie Guichard (Watwash) 65.0 Jackie Guichard (45'3 Shirley Mitzner (KanSt)	- (- : - : - : : : : : : : : : : : : :
61.9 Mary Ayers (FV) 62.9 Andrea Bruce (FV)* 63.2 Denise Andreson (SeFac) 63.4 Linda Wright (63) 63.4 Elmida Wright (63) 63.7 Bemmett (Colist) 64.2 Carol Bing (SIC) 64.2 Carol Bing (SIC) 64.4 Carol Addy (OntoRC) 64.5 Laurie Gilliand (AlboC) 64.5 Mary Officer (Orell) 64.6 Mary Officer (Orell) 64.7 Annette Goodrich (Un) 64.7 Esther Moe (RWFLs) 64.8 Colleen Wiegert (MessRC) 64.9 Karen Johnson (PennSt) 64.9 Karen Johnson (PennSt) 65.0 Janet Reusser (KanSt) 65.0 Janet Reusser (Kan			
62.9 Andrea Bruce (W) * 63.2 Denies Anderson (SePac) 63.4 Linda Wright (GG) 63.4 Bennett (Colist) 63.7 Bennett (Colist) 63.9 Pat Hodgson (IS) 64.2 Carol Bing (SJC) 64.2 Dannette Wilson (BC) 64.4 Carol Addy (OhioffC) 64.4 Laurie Gilliland (AlbOC) 64.5 Laurie Gilliland (AlbOC) 64.5 Laurie Gilliland (AlbOC) 64.7 Annette Goodrich (Un) 64.7 Annette Goodrich (Un) 64.7 Esther Nec (RVFls) 64.8 Diane White (CarrollOlg) 64.8 Diane White (CarrollOlg) 64.9 Beth Fartridge (Pennst) 65.0 Janet Reusser (Kanst) 65.0 Ja	· · · · · · · · · · · · · · · · · ·		
63.4 Denise Anderson (SePac) 63.4 Binda Wright (GG) 63.7 Bennett (Colst) 63.9 Pat Hodgson (IS) 64.2 Carol Bing (SC) 64.2 Carol Bing (SC) 64.4 Carol Adv (OhioTC) 64.5 Laurie Gilliland (Alboc) 64.5 Mary Officer (Orell) 64.5 Mary Officer (Orell) 64.6 Annette Godstin (Un) 64.6 Band Wright (Un) 64.7 Esther Moc (RVF)s) 64.8 Colleen Wiegert (MeasaC) 64.8 Colleen Wiegert (MeasaC) 64.9 Karen Johnson (PennSt) 65.0 Janet Reusser (KanSt) 65.0 Janet Reusser (KanSt) 65.0 Janet Reusser (KanSt) 65.1 Louise Ritter (THS) 65.0 Janet Reusser (KanSt) 65.1 Pan Blackburn (Un) 67.2 Mary Babow (UM-Madison) 67.3 John Huntley (OreTC) 67.4 Mary Miles (Kernst) 67.5 Am Gilliland (Alboc) 67.5 Am Gilliland (Alboc) 67.6 Marilyn Wiese (Kernst) 67.7 Cindy Standerg (SJC) 67.7 Cindy Standerg (SJC) 67.8 Marilyn Wiese (Kernst) 67.9 Committed (Wall) 67.0 Suz Van Bentler (THS) 67.0 Committed (Wall) 67.0 Suzie White (SITC) 67.0 Janet Reusser (KanSt) 67.0 Janet Reusse			
63.4 Linda Wright (03) 63.7 Bennett (Collst) 63.9 Pat Hodgson (IS) 64.2 Carol Bing (SAC) 64.2 Dannette Wilson (BC) 64.2 Dannette Wilson (BC) 64.4 Dannette Wilson (BC) 64.5 Mary Officer (Orel) 64.5 Mary Officer (Orel) 64.5 Mary Officer (Orel) 64.5 Mary Officer (Orel) 64.7 Annette Goodrich (Un) 64.7 Esther Moe (RVFLs) 64.7 Esther Moe (RVFLs) 64.8 Dolane white (Carollog) 64.8 Dolane white (Garollog) 64.9 Berh Hovell (Un) 64.8 Dolane white (Garollog) 64.9 Each Fartriage (PennSt) 65.0 Janet Reusser (KanSt) 65.0 Janet Reusser (KanSt) 65.0 Janet Reusser (KanSt) 65.0 Janet Reusser (KanSt) 65.1 Louise Bitter (T.HS) 65.1 Den Blackburn (Un) 65.2 Joni Huntley (OrefC) 65.1 Louise Bitter (T.HS) 65.1 Den Blackburn (Un) 65.2 Janet Reusser (KanSt) 65.1 Comine Dorsey (TRC) 65.1 Annette (T.HS) 65.1 Den Blackburn (Un) 65.2 Janet Reusser (KanSt) 65.3 Annette (T.HS) 65.4 Doni Huntley (OrefC) 65.5 Janet Reusser (KanSt) 65.6 Marially Wiese (KernSt) 65.7 Connie Dorsey (THC) 65.8 Marilyn Wiese (KernSt) 65.9 Ann Gilliland (AlbOC) 65.0 Janet Reusser (KanSt) 65.0 The Read (Mary Mary Bebox (UM-Madison) 65.1 Louise Bitter (T.HS) 65.2 Janet Reusser (KanSt) 65.3 Annette (Mary Mary Bebox (UM-Madison) 65.4 Louise Bitter (T.HS) 65.5 Annette (Mary Mary Bebox (UM-Madison) 65.6 Mary Mary Bebox (UM-Madison) 65.7 Connie Dorsey (THC) 65.8 Janet (Mary Mary Bebox (UM-Madison) 65.9 Karen Moller (TempleU) 65.0 Sackie Guichard (Mary Mary Bebox (UM-Madison) 65.0 Janet Reusser (Mary Mary Mary Mary Mary Mary Mary Mary			
63.9 Pat Hodgson (IS) 64.2 Carol Bing (SIC) 64.2 Carol Bing (SIC) 64.4 Carol Aday (OkioTC) 64.4 Carol Aday (OkioTC) 64.4 Carol Aday (OkioTC) 64.5 Mary Officer (OreU) 64.7 Manette Goddrich (Un) 64.7 Manette Goddrich (Un) 64.7 Beth Howell (Un) 64.8 Colleen Wiegert (MesaTC) 64.8 Diane White (CarollClg) 64.9 Bern Jackie Guichard (WetWash) 65.0 Jackie Guichard (WetWash) 66.2 Sand Hiller (WetWash) 67.0 Pypll Silmone (WetWash) 68.0 Pypll			
64.2 Dannette Wilson (BC)			
C4-2 Darnette Wilson (BC) 64-4, Garan Addy (ChicfC) 64-5, Marurie Gilliland (AlbCC) 64-5, Mary Officer (OreU) 64-7, Eather Moc (RwFls) 64-7, Eather Moc (RwFls) 64-7, Eather Moc (RwFls) 64-8, Colleen Wiegert (MessTC) 64-8, Colleen Wiegert (MessTC) 64-9, Karen Johnson (PennSt) 64-9, Karen Johnson (PennSt) 65-0, Jackie Guichard (WetWash) 65-0, Jackie G	63.9 Pat Hodgson (IS)		150'8 Kelly Fuiks (CW)
C4.4. Dannette Wilson (BC) 64.5 Laurie Gilliland (AlbOC) 64.5 Laurie Gilliland (AlbOC) 64.5 Mary Officer (OreU) 64.7 Annette Goodrich (Un) 64.7 Annette Goodrich (Un) 64.7 Annette Goodrich (Un) 64.7 Beth Howell (Un) 64.8 Colleen Wiegert (MessTC) 64.8 Diane White (CarrollClg) 64.8 Diane White (CarrollClg) 64.9 Karen Johnson (PennSt) 64.9 Karen Johnson (PennSt) 65.0 Jackie Guichard (WstWash) 65.0 Jankie Gernst) 75.1 Louise Ritter (THS) 75.2 Louise Ritter (THS) 75.3 Louise Ritter (THS) 75.4 Louise Ritter (THS) 75.5 Louise Ritter (THS) 75.6 Louise Ri			
64.5 Laurie Gilliland (AlDOC) 64.5 Mary Officer (OreU) 64.7 Annette Goodrich (Un) 64.7 Esther Moe (RVFLs) 64.7 Esther Moe (RVFLs) 64.8 Colleen Wiegert (MessTC) 64.8 Diane White (CarrollClg) 64.9 Beth Howell (Un) 64.8 Each Wiegert (MessTC) 64.9 Beth Partridge (PennSt) 65.0 Jackie Guichard (NstWash) 65.0 Jackie Guichard (NstWash) 65.0 Janet Reusser (KanSt) 66.0 Janet Reusser (KanSt) 67.0 Janet Reusser (KanSt) 68.0 Janet Reusser (KanSt) 68.0 Janet Reusser (KanSt) 69.10 Pam Blackburn (Un) 69.10		1	
			0
11			
64.7 Esther Moe (RVF1s) 64.7 Beth Howell (Un) 64.8 Colleen Wiegert (MesaTC) 64.8 Diane White (CarrollClg) 64.9 Beth Fartridge (PennSt) 64.9 Beth Fartridge (PennSt) 65.0 Jackie Guichard (WstWash) 65.0 Jackie Guichard (WstWash) 65.0 Janet Reusser (KanSt) 64.9 Janet Reusser (KanSt) 65.0 Jackie Guichard (WstWash) 65.0 Janet Reusser (KanSt) High Jump 62.8 Joni Huntley (OreTC) 57.11 Louise Ritter (THRS) 57.12 Pan Blackbourn (Un) 57.9 Ann Gilliland (AlbOC) 57.9 Ann Gilliland (AlbOC) 57.9 Karen Moller (TempleU) 57.9 Karen Moller (TempleU) 57.9 Karen Moller (TempleU) 57.7 Cindy Mitchell (CW) 15y 57.7 Cindy Mitchell (CW) 15y 57.7 Cindy Sandberg (SJC) 57.7 Connie Dorsey (THTC) 57.7 Connie Dorsey (THTC) 57.7 Connie Dorsey (THTC) 57.6 Saud Tyler (LITC) 57.6 Rosetta Birt (USC) 57.6 Marcia Menny (WashSt) 57.5 Monique Donithan (W) 57.5 Sue McMahon (SeatPac) 57.6 Sue McMahon (SeatPac) 57.6 Sue McMahon (SeatPac) 57.6 Sue McMahon (SeatPac) 57.7 Sue McMahon (SeatPac) 57.7 Sue McMahon (SeatPac) 57.8 Sue McMahon (SeatPac) 57.7 Sue McMahon (SeatPac) 57.7 Sue McMahon (SeatPac) 58.7 Sue McMahon (SeatPac) 59.8 Sue McMahon (SeatPac) 59.8 Sue McMahon (SeatPac) 59.8 Sue McMahon (SeatPac) 59.8 Sue McMahon (SeatPac) 5		41'3½ Jackie Gordon (VaHS)	
64.7 Beth Howell (Un) 64.8 Diane White (CarrollClg) 64.9 Karen Johnson (PennSt) 64.9 Karen Johnson (PennSt) 65.0 Suzie White (SITC) 65.0 Jackie Guichard (WstWash) 65.0 Janet Reusser (KanSt) 65.0 Janet Reusser (KanSt) 66.2 Might Jump 67.2 Joni Huntley (OreTC) 67.1 Louise Ritter (TxHS) 67.1 Louise Ritter (TxHS) 67.1 Pam Blackburn (Un) 67.2 Mar Guilland (AlbOC) 67.3 Marilyn Wiese (KernSt) 67.4 Am Gilliland (AlbOC) 67.5 Am Gilliland (AlbOC) 67.5 Am Gilliland (AlbOC) 67.6 Janet Reusser (KanSt) 68.6 Joni Huntley (OreTC) 69.1 Louise Ritter (TxHS) 69.10 Pam Blackburn (Un) 69.11 Louise Ritter (TxHS) 69.12 Louise Ritter (TxHS) 69.13 Parl Reusser (RanSt) 69.14 Narilyn Wiese (KernSt) 69.5 Janet Reusser (RanSt) 69.6 Narilyn Wiese (KernSt) 69.7 Cindy Sandberg (SJC) 69.6 Sandi Tyler (LITC) 69.7 Chris Remmling (WwW) 69.12 Sand Tyler (LITC) 69.15 Sue Von Behren (Pks) 69.16 Rosetta Birt (USC) 69.16 Chris Hart (OhioSt) 69.17 Pat Daley (PennSt) 69.18 Marcia Menny (WashSt) 69.19 Pat Daley (PennSt) 69.10 Linda Cornelius (TxHS) 69.11 Louise Ritter (Rind) 69.12 Sandberg (SJC) 69.2 Linda Cornelius (TxHS) 69.11 Louise Ritter (Rinder (MichSt) 69.2 Linda Cornelius (TxHS) 69.11 Louise Ritter (Rinds) 69.12 Sandberg (SJC) 69.2 Linda Cornelius (TxHS) 69.2 Linda Cornelius (TxHS) 69.3 Linda Cornelius (TxHS) 69.4 Linda Cornelius (TxHS) 69.5 Sue McMahon (SeatPac) 60.5 Sue McMahon (SeatPac) 61.6 Sc Cheetahs 61.7 Levaice (Acans) 62. Charlotte Lewis (Local (Rind)) 62.7 Lakewood International TC 62.8 Earbara Butler (AOC) 62.8 Earbara Butler (UCla) 63.0 Louise Meas (UCla) 64.2 New Orleans Superdames 64.2 New Orleans Superdames 64.2 Cacus Wrens 64.2 Cacus Wrens 64.3 Patric View 64.2 New Orleans Superdames 64.3 Pat			
64.8 Colleen Wiegert (MessTC) 64.9 Diane White (CarrollClg) 64.9 Karen Johnson (PennSt) 65.0 Suzie White (SITC) 65.0 Jackie Guichard (WetWash) 65.0 Janet Reusser (KanSt) 66.1 Jump 66.2 Jonit Huntley (OreTC) 67.1 Louise Ritter (TxHS) 67.1 Louise Ritter (TxHS) 67.2 Janet Reusser (KanSt) 67.2 Janet Reusser (KanSt) 67.3 Janet Reusser (KanSt) 67.4 Jonit Huntley (OreTC) 67.4 Jonit Huntley (OreTC) 67.5 Janet Reusser (KanSt) 67.6 Sandi Tyler (LITC) 67.6 Sandi Tyler (LITC) 67.7 Connie Dorsey (THTC) 67.7 Connie Dorsey (THTC) 67.8 Sandi Tyler (LITC) 67.6 Sandi Tyler (LITC) 67.6 Sandi Tyler (LITC) 67.6 Rosetta Birt (USC) 67.7 Chris Remmiling (WW) 67.6 Sandi Tyler (LITC) 67.6 Rosetta Birt (USC) 67.7 Chris Remmy (MashSt) 67.8 Sandi Tyler (LITC) 67.6 Rosetta Birt (USC) 67.7 Linds Cornelius (TxHS) 67.8 Sind Cornelius (TxHS) 67.9 Linds Cornelius (TxHS) 67.0 Linds Cornelius (
64.8 Diane White (CarrollClg) 64.9 Beth Partridge (PennSt) 64.9 Beth Partridge (PennSt) 65.0 Suzie White (SITC) 65.0 Jackie Guichard (WatWash) 65.0 Janet Reusser (KanSt) 66.0 Janet Reusser (KanSt) 67.0 Janet Re			
64.9 Karen Johnson (Pennst) 64.9 Beth Partridge (Pennst) 65.0 Suzie White (SITC) 65.0 Jackie Guichard (WstWaeh) 65.0 Janet Reusser (Kanst) High Jump 67.2 Joni Huntley (OreTC) 67.1 Louise Ritter (TMS) 67.10 Pam Blackburn (Un) 67.2 Ann Gilliland (AlbOC) 67.3 Karen Moller (TempleU) 67.4 Mary Bebow (WstWaeh) 67.5 Karen Moller (TempleU) 67.6 Mary Intellated (AlbOC) 67.7 Cindy Mitchell (CW) 67.8 Marilyn Wiese (Kernst) 67.9 Cindy Mitchell (CW) 67.0 Connie Dorsey (THTC) 67.0 Connie Dorsey (THTC) 67.1 Connie Dorsey (THTC) 67.1 Kandi Tyler (LITC) 67.1 Kandi Tyler (LITC) 67.1 Kandi Tyler (LITC) 67.1 Chris Remmling (WwW) 67.1 Lakewood International TC 67.2 Marilyn Wiese (Kernst) 67.2 Marilyn Wiese (Kernst) 67.3 Marilyn Wiese (Kernst) 67.4 Cindy Mitchell (CW) 67.5 Connie Dorsey (THTC) 67.6 Sandi Tyler (LITC) 67.6 Sandi Tyler (LITC) 67.6 Sandi Tyler (LITC) 67.6 Chris Hart (OhioSt) 67.6 Chris Hart (OhioSt) 67.6 Chris Hart (OhioSt) 67.6 Chris Hart (OhioSt) 67.6 Mary Bebow (W-Mahon (SeatPac) 67.2 Millbrae Lions TC 67.2 Klub Keystone 67.2 Klub Keystone 67.2 Millbrae Lions TC 67.2 Klub Keystone 67.2 Millbrae Lions TC 67.2 Klub Keystone 67.2 Millbrae Lions TC 67.4 Klub Keystone 67.5 Marilyn Wiese (Marylandu) 67.6 Sue Won Behren (Pks) 67.6 Linda Cornelius (TxHS) 67.6 Mary Bebow (W-Mahon (SeatPac) 67.2 Klub Keystone 67.2 Mary Bebow (W-Makdison) 67.2 Klub Keystone 67.2 Mary Bebow (W-Makdison) 67.3 Klub Keystone 67.2 Mary Bebow (W-Makdison) 67.4 Klub Keystone 67.2 Mary Bebow (W-Makdison) 67.2 Klub Keystone 67.2 Mary Bebow (W-Makdison) 67.3 Klub Keystone 67.4 Klub Keystone 67.5 Klub Keystone 67.6 Kathy Schmidt (UGl) 67.6 Kathy Schmidt (UGl) 67.7 Connie Remming (Ww) 67.8 Klub Keystone 67.8 Klub Keystone 67.9 Karen Mollen (Millin (UGl) 67.9 Kathy Schmidt (UGl) 67.0 Kathy Schmidt (Michael) 67.0 Julie Service 67.1		1 0	
64.9 Beth Partriage (PennSt) 65.0 Suzie White (SITC) 65.0 Jackie Guichard (WstWash) 66.0 Jackie Guichard (WstWash) 67.0 Jackie Guichard (WstWash) 68.0 Jackie Guichard (WstWash) 69.0 Jackie Guichard (WstWash) 69.0 Jackie Guichard (WstWash) 69.0 Jackie Guichard (WstWash) 60.0 Jackie Guichard (Wichold) 60.0 Jack		1 01	
65.0 Jackie Guichard (WstWash) 65.0 Janet Reusser (KanSt) High Jump 6'2% Joni Huntley (OreTC) 5'11 Louise Ritter (TxHS) 5'9 Ann Gilliland (AlbOC) 5'9 Karen Moller (TempleU) 5'8 Marilyn Wiese (KernSt) 5'7 Cindy Mitchell (CW) 15y 5'7 Connie Dorsey (THTC) 5'7 Connie Dorsey (THTC) 5'6 Mary Officer (OreU) 5'6 Sandi Tyler (LITC) 5'6 Chris Hart (OhioSt) 5'6 Rosetta Birt (USC) 5'6 Marcia Menny (WashSt) 5'6 Marcia Menny (WashSt) 5'7 Pat Daley (PennSt) 5'8 Marilyn (WashSt) 5'7 Chris Remnling (WWW) 5'8 Mary Officer (OreU) 5'9 Anny Officer (OreU) 5'10 Sue Von Behren (Pks) 5'11 Sue Wonder Women 5'12 Chris Hart (OhioSt) 5'12 Chris Hart (OhioSt) 5'13 Chris Hart (OhioSt) 5'14 Down Relay (Hyas80) 5'15 Pat Daley (PennSt) 5'15 Sue McMahon (SeatPac) Distance Medley Relay (H40-880-1320-M) 11:29.0 UCLA 46.2 New Orleans Suprdames 46.2 New Orleans Suprdames 46.2 New Orleans Suprdames 47.1 Lakewood International TC 47.5 Chub Kaystone 47.6 Club Orange 47.6 Club Orange 47.7 Connoe HS, Texas 5'10 Kathy Schmidt (UCLA) 47.6 Club Orange 47.7 Long Beach Comets 47.8 Millbrae Lions 47.8 Willbrae Lions 47.9 Temple HS, Texas 47.8 Willts Wonder Women 48.2 Wilts Wonder Women 48.2 Eastern Hills HS, Ft.Worth 48.3 Abilene HS, Texas 48.3 Abilene HS, Texas 48.4 Lows State University 48.5 Berkeley TC 48.6 SC Cheetahs 48.7 Chico State 48.8 Mesa TC 48.8 Tennessee State University 48.9 San Diego Chargers			
40'2 Smith (Flast) 40'2 Barbara Butler (AOC) 40'0% Mary Bebow (UW-Madison) 47.2 Klub Keystone 40'2 Barbara Butler (AOC) 47.5 Corroe ES, Texas 47.6 Club Orange 47.7 Cong Beach Comets 47.7 Lakewood International TC 47.8 Klub Keystone 47.8 Klub Keystone 47.6 Club Orange 47.7 Cong Beach Comets 47.8 Millbrae Lions 5'9 Ann Gilliland (AlbOC) 5'9 Karen Moller (TempleU) 5'9 Karen Moller (TempleU) 5'8 Marilyn Wiese (Kernst) 5'8 Marilyn Wiese (Kernst) 5'7 Cindy Mitchell (CW) 15y 5'7 Cindy Mitchell (CW) 15y 5'7 Connie Dorsey (THTC) 5'7 Connie Dorsey (THTC) 5'7 Chris Remmling (WWW) 5'6 Mary Officer (OreU) 5'6 Sandi Tyler (LITC) 5'6 Sie Von Behren (Pks) 5'6 Chris Hart (OhioSt) 5'6 Rosetta Birt (USC) 5'6 Marcia Kenny (WashSt) 5'5 Marcia Kenny (WashSt) 5'5 Marcia Kenny (WashSt) 5'5 Marcia Kenny (WashSt) 5'5 Sue McMahon (SeatPac) MO'2 Barbara Butler (AOC) 40'0% Mary Bebow (UW-Madison) 47.2 Klub Keystone 47.2 Klub Keystone 47.5 Corroe ES, Texas 47.6 Club Orange 47.7 Cong Beach Comets 47.7 Long Beach Comets 47.8 Millbrae Lions 47.8 Millbrae Lions 47.8 Millbrae Lions 47.8 Millbrae Lions 47.9 Temple HS, Texas 47.9 Temple HS, Texas 48.2 Cactus Wrens 48.2 Eastern Hills HS, Ft.Worth 48.2 Eastern Hills HS, Ft.Worth 48.3 Seattle Pacific College 48.3 Seattle Pacific College 48.3 Seattle Pacific College 48.4 Towa State University 48.6 UCLA 48.7 Chico State 48.8 Tennessee State University 48.8 Tennessee State University 48.9 San Diego Chargers 48.9 San Diego Chargers			
High Jump 6'2% Joni Huntley (OreTC) 5'11 Louise Ritter (TxHS) 5'10 Pam Blackburn (Un) 5'9 Ann Gilliland (AlboC) 5'9 Karen Moller (TempleU) 5'6 Marilyn Wiese (KernSt) 5'7 Cindy Mitchell (CM) 15y 5'7 Cindy Sandberg (SJC) 5'7 Connie Dorsey (THTC) 5'7 Connie Dorsey (THTC) 5'6 Sandi Tyler (LITC) 5'6 Sue Von Behren (Pks) 5'6 Mary Officer (OreU) 5'6 Sue Von Behren (Pks) 5'6 Marcia Menny (WashSt) 5'6 Marcia Menny (WashSt) 5'7 Pat Daley (PennSt) 5'8 Danie (Mahon (SeatPac) 40'0% Mary Bebow (UW-Madison) 47.2 Klub Keystone 39'11 Wendy Sorrick (DelSC) 47.5 Conore HS, Texas 47.6 Club Orange 47.7 Long Beach Comets 47.8 Millbrae Lions 47.8 Millbrae Lions 47.8 Millbrae Lions 47.8 Millbrae Lions 47.9 Temple HS, Texas 47.9 Temple HS, Texas 48.2 Wilts Wonder Women 48.2 Albuquerque TC 48.2 Cactus Wrens 48.3 Malvaerque TC 48.4 Towa State University 48.5 Eastern Hills HS, Ft.Wortl 48.6 Sports International TC 48.6 Sports International TC 47.8 Klub Keystone 47.6 Club Orange 47.7 Long Beach Comets 47.8 Millbrae Lions 47.9 Temple HS, Texas 48.2 Wilts Wonder Women 48.2 Cactus Wrens 48.3 Seattle Pacific College 48.3 Seattle Pacific College 48.3 Seattle Pacific College 48.4 Towa State University 48.5 Berkeley TC 48.6 UCLA 48.7 Chico State 48.7 Chico State 48.8 Tennessee State University 48.9 San Diego Chargers			
High Jump 6'2% Joni Huntley (OreTC) 5'11 Louise Ritter (TKHS) 5'10 Pam Blackburn (Un) 5'9 Ann Gilliland (AlboC) 5'9 Ann Gilliland (AlboC) 5'8 Marilyn Wiese (KernSt) 5'10 Cindy Mitchell (CW) 15y 5'7 Cindy Mitchell (CW) 15y 5'7 Cindy Sandberg (SJC) 5'7 Comnie Dorsey (THTC) 5'7 Chris Remmling (WWW) 5'6% Mary Officer (OreU) 5'6 Sandi Tyler (LITC) 5'6 Mitzi McMillin (UCol) 5'6 Rosetta Birt (USC) 5'6 Rosetta Birt (USC) 5'6 Marcia Wenny (WashSt) 5'6 Marcia Wenny (WashSt) 5'7 Pat Daley (PennSt) 5'8 Sue McMahon (SeatPac) 40'0% Mary Bebow (UW-Madison) 47.2 Klub Keystone 47.6 Club Orange 47.7 Long Beach Comets 47.8 Millbrae Lions 47.9 Temple HS, Texas 48.2 Wilts Wonder Women 48.2 Cactus Wrens 48.3 Abilene HS, Texas 48.3 Abilene HS, Texas 48.3 Abilene HS, Texas 48.3 Abilene HS, Texas 48.4 Iowa State University 48.5 Berkeley TC 48.6 UCLA 48.7 Chico State 48.6 UCLA 48.7 Chico State 48.8 Mesa TC 48.9 San Diego Chargers 48.9 San Diego Chargers	65.0 Janet Reusser (KanSt)		
5'24 Joni Huntley (OreTC) 5'11 Louise Ritter (TxHS) 5'10 Pam Blackburn (Un) 5'9 Ann Gilliland (AlbOC) 5'9 Ann Gilliland (AlbOC) 5'9 Karen Moller (TempleU) 5'8 Karen Moller (TempleU) 5'7 Cindy Mitchell (CW) 15y 5'7 Cindy Sandberg (SJC) 5'7 Comie Dorsey (THTC) 5'7 Comie Dorsey (THTC) 5'7 Comie Dorsey (THTC) 5'7 Chris Remmling (WW) 5'6 Sandi Tyler (LITC) 5'6 Mitzi McMillin (UCol) 5'6 Sue Von Behren (Pks) 5'6 Chris Hart (OhioSt) 5'6 Marcia Kenny (WashSt) 5'6 Marcia Kenny (WashSt) 5'5 Pat Daley (PennSt) 5'5 Sue McMahon (SeatPac) 39'11 Wendy Sorrick (DelSC) 47.6 Club Orange 47.7 Counce HS, Texas 47.6 Club Orange 47.7 Club Crab, Atthy Schmidt (UCIA) 47.8 Millbrae Lions 47.8 Millbrae Lions 47.9 Temple HS, Texas 48.2 Wilts Wonder Women 48.2 Albuquerque TC 48.2 Cactus Wrens 48.2 Cactus Wrens 48.3 Abilene HS, Texas 48.3 Frederick TFC 48.4 Berkeley TC 48.4 UCIA 48.5 Berkeley TC 48.6 Scenttle Pacific College 48.7 Chico State 48.8 Mesa TC 48.8 Mesa TC 48.8 Mesa TC 48.8 Mesa TC 48.9 San Diego Chargers 48.9 San Diego Chargers	High Jump		47.2 Klub Keystone
5'11 Louise Ritter (TxHS) 5'10 Pam Blackburn (Un) 5'11 Pam Polk (SeatPac) 5'12 Pat Daley (PennSt) 5'14 Pam Polks (SeatPac) 5'15 Pat Daley (PennSt) 5'16 Pat Daley (PennSt) 5'16 Pat Daley (PennSt) 5'17 Pan Blackburn (Un) 5'18 Pat Daley (PennSt) 5'19 Pat Daley (PennSt) 5'10 Pam Blackburn (Un) 5'10 Pam Blackburn (Un) 5'11 Pam Polk (SeatPac) 5'12 Par Daley (PennSt) 5'14 Pam Polks (SeatPac) 5'15 Pat Daley (PennSt) 5'15 Pat Daley (PennSt) 5'16 Pat Daley (PennSt) 5'16 Pat Daley (PennSt) 5'17 Pat Daley (PennSt) 5'18 Pat Daley (PennSt) 5'19 Pat Daley (PennSt) 5'10 Pat Daley (PennSt) 5'10 Pat Daley (PennSt) 5'11 Pat Daley (PennSt) 5'12 Pat Daley (PennSt) 5'13 Pat Daley (PennSt) 5'14 Pat Daley (PennSt) 5'15 Pat Daley (PennSt) 5'15 Pat Daley (PennSt) 5'16 Pat Daley (PennSt) 5'17 Pat Daley (PennSt) 5'18 Pat Daley (PennSt) 5'19 Pat Daley (PennSt) 5'10 Pat Daley (PennSt) 5'10 Pat Daley (PennSt) 5'11 Pat Daley (PennSt) 5'12 Pat Daley (PennSt) 5'15 Pat Daley (PennSt) 5'15 Pat Daley (PennSt) 5'16 Pat Daley (PennSt) 5'17 Pat Daley (PennSt) 5'18 Pat Daley (PennSt) 5'19 Pat Daley (PennSt) 5'19 Pat Daley (PennSt) 5'10 Pat Daley (PennSt) 5'10 Pat Daley (PennSt) 5'11 Pat Daley (PennSt) 5'12 Pat Daley (PennSt) 5'15 Pat Daley (PennSt) 5'16 Pat Daley (PennSt) 5'17 Pat Daley (PennSt) 5'18 Pat Daley (PennSt) 5'19 Pat Daley (PennSt) 5'19 Pat Daley (PennSt) 5'19 Pat Daley (PennSt) 5'19 Pat Daley (PennSt) 5'10 Pat Daley (PennSt) 5'10 Pat Daley (PennSt) 5'11 Pat			47.5 Conroe HS. Texas
5'10 Pam Blackburn (Un) 5'9 Ann Gilliland (AlbOC) 5'9 Karen Moller (TempleU) 5'8 Marilyn Wiese (KernSt) 5'9 Cindy Mitchell (CW) 15y 5'7 Cindy Sandberg (SJC) 5'7 Connie Dorsey (THTC) 5'7 Chris Remmling (WW) 5'6 Mary Officer (OreU) 5'6 Sandi Tyler (LITC) 5'7 Sue Von Behren (Pks) 5'6 Rosetta Birt (USC) 5'7 Chris Rart (OhioSt) 5'6 Rosetta Birt (USC) 5'7 Chris Rarny (WashSt) 5'6 Marcia Menny (WashSt) 5'7 Chris Rarny (WashSt) 5'7 Sue McMahon (SeatPac) 5'8 Marcia Menny (WashSt) 5'9 Marcia Menny (WashSt) 5'10 Marcia Menny (WashSt) 5'11 Monique Donithan (CW) 5'12 Dynne Winbigler (UOre) 5'13 Apiler (Doane) 5'14 Donna Larson (YakVICC) 5'15 Monique Donithan (CW) 5'16 Marcia Menny (WashSt) 5'17 Chris Remmling (WW) 5'18 Marcia Menny (WashSt) 5'19 Pat Daley (PennSt) 5'19 Sue McMahon (SeatPac) 5'2 Marcia Menny (WashSt) 5'2 Pat Daley (PennSt) 5'3 Sue McMahon (SeatPac) 5'4 Sharon Butler (Doane) 5'47.8 Millbrae Lions Beach Comets 47.8 Millbrae Lions 47.8 Millbrae Lions 47.9 Temple HS, Texas 48.2 Wilts Wonder Women 48.2 Albuquerque TC 48.2 Eastern Hills HS, Ft.Worth 48.3 Seattle Pacific College 48.3 Seattle Pacific College 48.4 Jowa State University 48.5 Berkeley TC 48.6 UCLA 48.7 Chico State 48.8 Mesa TC 48.9 San Diego Chargers			47.6 Club Orange
5'9 Ann Gilliland (AlboC) 5'9 Karen Moller (TempleU) 5'8 Marilyn Wiese (KernSt) 5'7 Cindy Mitchell (CW) 15y 5'7 Cindy Sandberg (SJC) 5'7 Connie Dorsey (THTC) 5'7 Chris Remmling (WW) 5'6 Mary Officer (OreU) 5'6 Sandi Tyler (LITC) 5'6 Mitzi McMillin (UCol) 5'6 Chris Hart (OhioSt) 5'6 Chris Hart (OhioSt) 5'6 Marcia Wenny (WashSt) 5'7 Chris Remning (WW) 5'8 Mary Officer (OreU) 5'9 Sandi Tyler (LITC) 5'9 Mary Officer (OreU) 5'10 Sue Von Behren (Pks) 5'11 Sue Von Behren (Pks) 5'12 Chris Hart (OhioSt) 5'13 Sue Mitzi McMillin (UCol) 5'14 Millbrae Lions (Tandu) 47.9 Temple HS, Texas 48.2 Cactus Wrens 48.2 Cactus Wrens 48.3 Abilene HS, Texas 48.3 Seattle Pacific College 48.3 Abilene HS, Texas 48.3 Seattle Pacific College 48.4 Iowa State University 48.5 Berkeley TC 48.6 UCLA 48.7 Chico State 48.8 Berkeley TC 48.8 Millbrae Lions 47.9 Temple HS, Texas 48.2 Cactus Wrens 48.3 Abilene HS, Texas 48.3 Seattle Pacific College 48.3 Frederick TFC 48.4 Iowa State University 48.5 Berkeley TC 48.6 UCLA 48.7 Chico State 48.8 Tennessee State University 48.9 San Diego Chargers 48.1 Day State University 48.5 Berkeley TC 48.6 UCLA 48.7 Chico State 48.8 Tennessee State University 48.9 San Diego Chargers		39'5 Lynne Winbigler (UOre)	47.7 Long Beach Comets
Signature Sign		39'5 Linn Polk (SeatPac)	47.8 Millbrae Lions
5'7 Cindy Mitchell (CW) 15y 5'7 Cindy Sandberg (SJC) 5'7 Comnie Dorsey (THTC) 5'7 Chris Remmling (WWW) 5'6 Mary Officer (OreU) 5'6 Sandi Tyler (LITC) 5'6 Mitzi McMillin (UCol) 5'6 Chris Hart (OhioSt) 5'6 Chris Hart (OhioSt) 5'6 Rosetta Birt (USC) 5'6 Marcia Kenny (WashSt) 5'6 Marcia Kenny (WashSt) 5'5 Pat Daley (PennSt) 5'5 Sue McMahon (SeatPac) 39'14 Donna Larson (YakV1CC) 48.2 Cactus Wrens 48.2 Eastern Hills HS, Ft.Worth 48.2 Albuquerque TC 48.2 Cactus Wrens 48.3 Abilene HS, Texas 5'8 Wilts Wonder Women 9:15.8 Wilts Wonder Women 9:21.2 San Jose Cindergals 9:23.6 Sports International TC 9:41.4 Millbrae Lions TC 9:41.4 Millbrae Lions TC 48.6 UCIA 48.7 Chico State 48.8 Mesa TC 48.8 Mesa TC 48.8 Mesa TC 48.8 Mesa TC 48.9 San Diego Chargers			47.9 Temple HS, Texas
5'7 Cindy Mitchell (CW) 15y 5'7 Cindy Sandberg (SJC) 5'7 Comnie Dorsey (THTC) 5'7 Chris Remmling (WWW) 5'6 Mary Officer (OreU) 5'6 Sandi Tyler (LITC) 5'6 Mitzi McMillin (UCol) 5'6 Chris Hart (OhioSt) 5'6 Chris Hart (OhioSt) 5'6 Rosetta Birt (USC) 5'6 Marcia Kenny (WashSt) 5'7 Chris Remmling (WWW) 5'6 Rosetta Birt (USC) 5'6 Data Cornelius (TxHS) 5'7 Chris Hart (OhioSt) 5'7 Chris Hart (OhioSt) 5'8 Rosetta Birt (USC) 5'9 Pat Daley (PennSt) 5'9 Pat Daley (PennSt) 5'9 Sue McMahon (SeatPac) 5'7 Chris Hart (OhioSt) 5'8 Sue McMahon (SeatPac) 5'9 Sue McMahon (SeatPac) 5'9 Chris Hart (OhioSt) 5'10 Chris Hart (OhioSt) 5'10 Sandi Tyler (LITC) 5'11 Severly Pendelton (PreTC) 5'12 San Jose Cindergals 5'13 Wilts Wonder Women 5'15 Sue McMahon (SeatPac) 5'15 Sue McMahon (SeatPac) 5'16 Chris Hart (OhioSt) 5'16 Chris Hart (OhioSt) 5'17 Chris Hart (OhioSt) 5'18 Severly Pendelton (PreTC) 5'18 Suin Sylvason 5'19 Severly Pendelton (PreTC) 5'18 Swilts Wonder Women 5'18 Suilts Wonder Women 5'19:12.5 Wilts Wonder Women 5'10 Wills W			48.2 Wilts Wonder Women
5'7 Connie Dorsey (THTC) 5'7 Chris Remmling (WWW) 5'6 Mary Officer (OreU) 5'6 Sandi Tyler (LITC) 5'6 Mitzi McMillin (UCol) 5'6 Sue Von Behren (Pks) 5'6 Chris Hart (OhioSt) 5'6 Rosetta Birt (USC) 5'6 Marcia Kenny (WashSt) 5'5 Monique Donithan (CW) 5'5 Pat Daley (PennSt) 5'5 Sue McMahon (SeatPac) 39'1½ Beverly Pendelton (PreTC) 48.2 Eastern Hills HS, Ft.Worth 48.3 Abilene HS, Texas 48.3 Seattle Pacific College 48.4 Jowa State University 48.5 Berkeley TC 48.6 UCLA 48.7 Chico State 48.8 Mesa TC 48.9 San Diego Chargers			48.2 Albuquerque TC
5'7 Chris Remmling (WWW) 5'6% Mary Officer (OreU) 5'6 Sandi Tyler (LITC) 5'6 Mitzi McMillin (UCol) 5'6 Sue Von Behren (Pks) 5'6 Chris Hart (OhioSt) 5'6 Rosetta Birt (USC) 5'6 Linda Cornelius (TxHS) 5'5 Marcia Kenny (WashSt) 5'5 Pat Daley (PennSt) 5'5 Sue McMahon (SeatPac) Two Mile Relay (4x880) 9:15.8 Wilts Wonder Women 9:21.2 San Jose Cindergals 9:23.6 Sports International TC 9:41.4 Millbrae Lions TC 9:42.7 Klub Keystone 9:42.7 Klub Keystone 9:46.6 SC Cheetahs 9:46.6 SC Cheetahs 48.7 Chico State 48.8 Mesa TC 48.8 Mesa TC 48.8 Mesa TC 48.8 Mesa TC 48.9 San Diego Chargers			48.2 Cactus Wrens
5'6% Mary Officer (OreU) 5'6 Sandi Tyler (LITC) 5'6 Mitzi McMillin (UCol) 5'6 Sue Von Behren (Pks) 5'6 Chris Hart (OhioSt) 5'6 Rosetta Birt (USC) 5'6 Linda Cornelius (TxHS) 5'5 Marcia Kenny (WashSt) 5'5 Pat Daley (PennSt) 5'5 Sue McMahon (SeatPac) 5'6 Sue McMahon (SeatPac) 5'6 Sue Won Behren (Pks) 5'7 Sandi Tyler (LITC) 9:15.8 Willts Wonder Women 9:21.2 San Jose Cindergals 9:23.6 Sports International TC 9:41.4 Millbrae Lions TC 9:42.7 Klub Keystone 9:42.7 Klub Keystone 9:46.6 SC Cheetahs 48.7 Chico State 48.8 Mesa TC 48.8 Mesa TC 48.8 Mesa TC 48.8 Mesa TC 48.9 San Diego Chargers		99' 1/2 Beverly Pendelton (PreTC)	40.2 Eastern Hills HS, Ft.Worth
5'6 Sandi Tyler (LITC) 5'6 Mitzi McMillin (UCol) 5'6 Sue Von Behren (Pks) 5'6 Chris Hart (OhioSt) 5'6 Rosetta Birt (USC) 5'6 Linda Cornelius (TxHS) 5'6 Marcia Kenny (WashSt) 5'5 Monique Donithan (CW) 5'5 Pat Daley (PennSt) 5'5 Sue McMahon (SeatPac) 5'6 Sue Von Behren (Pks) 9:21.2 San Jose Cindergals 9:22.6 Sports International TC 9:41.4 Millbrae Lions TC 9:41.4 Millbrae Lions TC 48.4 I Towa State University 48.5 Berkeley TC 48.6 UCIA 48.7 Chico State 48.8 Mesa TC 48.8 Mesa TC 48.8 Mesa TC 48.8 Mesa TC 48.9 San Diego Chargers		Two Mile Relay (4x880)	48 3 South Paris: Gara
5'6 Mitzi McMillin (UCol) 5'6 Sue Von Behren (Pks) 5'6 Chris Hart (OhioSt) 5'6 Rosetta Birt (USC) 5'6 Linda Cornelius (TxHS) 5'6 Marcia Kenny (WashSt) 5'5 Monique Donithan (CW) 5'5 Pat Daley (PennSt) 5'5 Sue McMahon (SeatPac) 5'6 Mitzi McMillin (UCol) 9:23.6 Sports International TC 9:41.4 Millbrae Lions TC 9:41.4 Millbrae Lions TC 9:42.7 Klub Keystone 9:46.6 SC Cheetahs 48.7 Chico State 48.8 Mesa TC 48.8 Mesa TC 48.8 Mesa TC 48.8 Mesa TC 48.9 San Diego Chargers			48 3 Frederick MEG
5'6 Sue Von Behren (Pks) 5'6 Chris Hart (OhioSt) 5'6 Rosetta Birt (USC) 5'6 Linda Cornelius (TxHS) 5'6 Marcia Kenny (WashSt) 5'5 Monique Donithan (CW) 5'5 Pat Daley (PennSt) 5'5 Sue McMahon (SeatPac) 9:41.4 Millbrae Lions TC 9:42.7 Klub Keystone 9:46.6 SC Cheetahs 48.6 UCIA 48.8 Mesa TC 48.8 Mesa TC 48.8 Mesa TC 48.8 Tennessee State University 48.9 San Diego Chargers			48 4 Town State University
5'6 Chris Hart (OhioSt) 5'6 Rosetta Birt (USC) 5'6 Linda Cornelius (TxHS) 5'6 Marcia Kenny (WashSt) 5'5 Monique Donithan (CW) 5'5 Pat Daley (PennSt) 5'5 Sue McMahon (SeatPac) 9:42.7 Klub Keystone 9:46.6 SC Cheetahs 48.7 Chico State 48.8 Mesa TC 48.8 Mesa TC 48.8 Jennessee State University 48.9 San Diego Chargers			48.5 Berkeley TC
5'6 Rosetta Birt (USC) 5'6 Linda Cornelius (TxHS) 5'6 Marcia Kenny (WashSt) 5'5 Monique Donithan (CW) 5'5 Pat Daley (PennSt) 5'5 Sue McMahon (SeatPac) 9:46.6 SC Cheetahs 48.7 Chico State 48.8 Mesa TC 48.8 Tennessee State University 48.9 San Diego Chargers 48.9 San Diego Chargers		9:41.4 Millbrae Lions TC	48.6 UCLA
5'6 Linda Cornelius (TxHS) 5'6 Marcia Kenny (WashSt) 5'5 Monique Donithan (CW) 5'5 Pat Daley (PennSt) 5'5 Sue McMahon (SeatPac) 9:40.8 SC Cheetans 48.8 Mesa TC 48.8 Tennessee State University 48.9 San Diego Chargers 12:34.2 Syracuse Chargers			
5'6 Marcia Kenny (WashSt) 5'5 Monique Donithan (CW) 5'5 Pat Daley (PennSt) 5'5 Sue McMahon (SeatPac) Distance Medley Relay (440-880-1320-M) 11:29.0 UCLA 12:34.2 Syracuse Chargers 48.8 Tennessee State University 48.9 San Diego Chargers	5'6 Linda Cornelius (TxHS)	9:40.0 SC Uneetahs	
5'5 Monique Donithan (CW) 11:29.0 UCLA 48.9 San Diego Chargers 5'5 Pat Daley (PennSt) 12:34.2 Syracuse Chargers 5'5 Sue McMahon (SeatPac)	5'6 Marcia Kenny (WashSt)	Distance Medley Relay (440-880-1320-M)	48.8 Tennessee State University
5'5 Pat Daley (PennSt) 12:34.2 Syracuse Chargers 5'5 Sue McMahon (SeatPac)		11:29.0 UCLA	
5'5 Sue McMahon (SeatPac)	5'5 Pat Daley (PennSt)		
ELI(ser?) althe soluble of the Cally recognise the control of the partition of the partition of the control of	5'5 Sue McMahon (SeatPac)	This should have a second particular	
THE REPORT OF THE PROPERTY OF			

COLLEGE TRACK

KEARNEY SWAMPS KANSAS STATE

Kearney State College scored a 99-18 victory over Kansas University in a dual meet. Best performances were turned in by Kearney's crew of high jumpers led by Marilyn Wiese at 5'8 and by Kansas' Jessie Riddle who tossed the shot 40'8%.

440yR/MileR, Kearney 49.3/4:06.0; 880, Charlyce Remington (KS) 2:25.4; SP, 1-Jessie Riddle (KU) 40'8½, 2-Vickie Warrick (KS) 37'1½; 50yH, Gwen Bilslend (KS) 7.0; LJ, Bilslend 18'6½; 100/220, Janet Lake (KS) 11.4/25.9; HJ, 1-Marilyn Wiese (KS) 5'8, 2-Polly Rothwell (KS) 5'4, 3-Debbie Jakubowski (KS) 5'2; 440, Shannon Welch (KS) 59.8; 100yH, Colleen Kindig (KS) 13.4; DT, Kendra Atkins (KS) 108'9; JT, Vickie Warrick (KS) 120'1; Mile, Jeri Torczon (KS) 5:41.1.

SOUTHWEST MISSOURI INTERSTATE MEET

Springfield, Missouri, April 5:-Iowa State continued its dominance of the midwest college scene with an easy victory in the Southwest Missouri Interstate Meet. Peg Neppel scored a good double with a sub-5 minute mile and a fine 10:39.1 two mile. Kansas State's Shirley Mitzner had 43'4% in the shot for another good mark.

440yR, K nsas State 49.6; Mile, 1-Peg Neppel (IS) 4:56.7, 2-Carol Cook (SWMS) 5:04.4, 3-Georgette Goonan (IS) 5:07.3; 100mH, Pat Hodgson (IS) 16.0; SP, 1-Shirley Mitzner (KS) 43' 44, 2-Linda Angeloff (IIlSt) 39'3½; 400mH, 1-Hodgson 66.4, 2-Janet Reusser (KS) 66.6; JT, 1-Susie Norton (KS) 145'9, 2-Marsha Poppe (KS) 135'6; 440, Sherry Edwards (IowaSt) 59.4; 880yMedR, Kansas State 1:55.0; 100, Jan Smith (KS) 11.6; 880, Tweety Wolf (IowaSt) 2:22.6; 220, Diane Grout (KS) 26.5; LJ, Jan Smith 16'3½; HJ, Hodgson 5'2; 2M, Peg Neppel (IS) 10:39.1; DT, Sharon Black (SWMS) 116'4; MileR, Iowa State 4:03.7; Scores, 1-Iowa State 195½, 2-Kansas State 135, 3-Murray State 68½, 4-Illinois State 41, 5-SWMS 32, 6-Memphis State 11.

MICHIGAN STATE WINS TRIANGULAR

Knoxville, Tennessee, April 5:-Michigan State outscored the University of Tennessee and Ohio State University to win a triangular competition with 67 points. Best mark of the day was Marjorie Grimmett's 10.7 100y sprint which, unfortunately must be listed as wind-aided as no wind reading was recorded.

100, Marjorie Grimmett (MSU) 10.7w, 2-Karen Dennis (MSU) 10.8w; 220, 1-Grimmett 25.0w, 2-Dennis 25.2w; 440, Sue Latter (MSU) 57.5; 880, Siri Hohenstein (MSU) 2:24.5; Mile, Missy Alsten (Tenn) 5:10.6; 2M, 1-Sue Mallery (OS) 11:03.0, 2-Karen McKeachie (MSU) 11:09.1; 100mH/400mH, Zsa Zsa Yow (Tenn) 15.6/69.5; HJ, Laura Ward (Tenn) 5'2; LJ, Laurel Vletzke (MSU) 16'4; SP, 1-Phyll Silcock (Tenn) 40'5, 2-Barbara Grider (MSU) 40'2½; DT, Silcock 119'3; JT, Burline Pullin (Tenn) 123'3; MileR, MSU 4:03.7; Scores, MSU 67, 2-Tennessee 56, 3-0S 36.

NEPPEL IN GOOD DOUBLE

April 12:-Sixteen teams took part in the Murray State Invitational as Iowa State's Peg Neppel produced two good distance marks. Neppel took the mile in 4:54.5 and returned to annex the two mile in a fine 10:30.3, just barely three seconds in front of Southwest Missouri's Carol Cook. Bates of Mississippi won the 100 and took the long jump with a good mark of 19'1 - both performances wind aided.

440yR, Iowa State 49.3; 400mH, Hodgson (IS) 65.3; 440, 1-Knight (Purdue) 58.2; 880, Wolfe (IS) 2:22.0; Mile, 1-Peg Neppel (IS) 4:54.5, 2-Carol Cook (SWM) 4:55.8, 3-Goonan (IS) 5:07.0; 2M, 1-Neppel 10:30.3, 2-Cook 10:33.8, 3-Goonan 11:08.4; 100/LJ, Bates (MissSt) 11.9w/19'lw; MileR, Iowa State 4:03.0; HJ, Hodgson (IS) 5'4; SP, 1-Smith (FloridaSt) 40'2, 2-Angeloff (IU) 40'14, 3-Silcock (Tenn) 39'24; DT, Silcock (Tenn) 120'8, 2-Baack (SWM) 117'9; JT,1-Sewing (MSU) 128'3, 2-Laha (MSU) 123'11; Scores, 1-Iowa State 146%, 2-Murray St. 46, 3-Un.Kentucky 45, 4-SWMissouri St 42, 5-Western Ky 38.

UCLA WINS SAN DIEGO AFFAIR

San Diego, California, April 5:-Monette Driscoll, with a double win in the shot and discus, led the UCLA tracksters to an easy team triumph as San Diego State University hosted an SC WIAC competition. The Bruins tallied 181 points, far ahead of runner-up San Diego's 119. USC's Rosetta Birt was another double winner, triumphing in the 220 and high jump. Clydene Crowder had a good 62.4 win in the 400m hurdles.

HJ, Rosetta Birt (USC) 5'4; DT, 1-Monette Driscoll (UCIA) 151'3, 2-Roberta Bruder (UCIA) 114'2; LJ, Pat McPhatter (SD) 16'9; SP, Driscoll 37'5; JT, Teri Wiley (SD) 141'3; 400mH, 1-Clydene Crowder (UCIA) 62.4, 2-Dale Raymond (UCIA) 65.5; 2M, (Ran 9 laps due to official's error), 1-(Tie), Julie Brown (UCIA) and Kate Keyes (UCIA) 12:19.1, 3-Linda Heinmiller(UCIA) 12:25.8; 880yMedR, CalState LA 1:48.2; 880, 1-Brown (UCIA) 2:12.2, 2-Keyes (UCIA) 2:14.1, 3-Ruth Klrinsasser (Redlands) 2:17.0; 100mH, 1-Janet Bedford (CP-SIO) 14.9, 2-Crowder 15.0; 440, 1-Ruth Kleinsasser (Redlands) 58.4...3-Brown (UCIA) 59.4; 100, Gayle Butler (UCIA) 11.5; Mile, 1-Keyes (UCIA) No time, 2-Lee Chiu-Shia (Redlands) 5:01.3, 3-Heinmiller (UCIA) 5:11.7; 220, Rosetta Birt (USC) 25.4; MileR, UCIA 4:06.7; 440yR, 1-USC 49.8, 2-UCIA 49.9; Scoring, 1-UCIA 181, 2-San Diego 119, 3-USC 51, 4-CP-SIO 38%, 5-Redlands 38, 6-CS Northridge 34%, 7-CS Fullerton 18, 8-CS Los Angeles 15.

HANCOCK JUNIOR COLLEGE CHAMPS

Valencia, California, May 10:-Hancock City College won the Western States Conference team title at the College of the Canyons field over five other junior college teams. Jan Smith of Glendale was selected 'Athlete of the meet" for her wins in the 880 and mile plus a speedy anchor leg on the mile relay team.

HJ, Farrell (Ventura) 5'0%; 880/Mile, Jan Smith (Glendale) 2:34.6/5:53.6; DT/JT, Morter (V) 120'4/122'1; 100/220, St. Amour (College of Canyons) 11.7/26.7; 440yR, Hancock 50.6; 100MH, Black (H) 16.9; LJ, Isom (Moorpark) 16'3; 440, McElroy (H) 59.9; MileR, Ventura 4:19.1; SP, Burrell (H) 34'11%; Team Scores, 1-Hancock 103%, 2-Ventura 100, 3-Moorpark 99, 4-Glendale 48%, 5-College of the Canyons 32, 6-Santa Barbara CC 16.

MICHIGAN STATE DOWNS TSU

Richmond, Kentucy, April 26:-25 colleges and universities gathered at Eastern Kentucky University for the Becky Boone Relays but the team battle narrowed down very soon to two of the nations top collegiate teams with Michigan State University edging the perennial powerful Tennessee State Tigerbelles 80-75. Good marks were the order of the day with Southern Michigan's Carol Cook taking top honors with her 10:38.2 two mile victory.

100, 1-Veronica Harris (Chicago) 10.7w, 2-Marjorie Grimmett (MSU) 10.8w, 3-Deborah Clay (TSU) 11.0w, 4-Karen Dennis (MSU) 11.0w; 220, 1-Karen Willis (TSU) 24.7w, 2-Karen Dennis (MSU) 25.0w, 3-Veronica Harris (Chi) 25.6w...6-Deborah Clay (TSU) 28.0w; 440, 1-Sheila Choates (TSU) 56.2, 2-Mary Williams (TSU) 56.9, 3-Tecla Chemabwai (Chi) 57.1, 4-Sue Latter (MSU) 58.4; 880, 1-Tecla Chemabwai 2:15.8, 2-Judith Smith (TSU) 2:17.0; Mile, 1-Carol Cook (SMSU) 5:01.3, 2-Ann Forshee (MSU) 5:09.6; 2M, 1-Cook 10:38.2, 2-Karen McKeachie (MSU) 11:07.2; 100MH, 1-Sherry Ballew (TSU) 14.0w, 2-Tina Hill (UK) 14.9w; 400MH, Zsa Zsa Yow (Tenn) 66.2; 440yR, MSU 49.0; 880yMedR, TSU 1:47.3; MileR, 1-Un.of Florida 4:03.2, 2-MSU 4:04.0; HJ, 1-Chris Hart (OSC) 5'6, 2-Laura Ward (Tenn) 5'3; SP, Linda Angeloff (IllSU) 43'2; JT, 1-Bruline Pullin (Tenn) 133'4, 2-Charlotte Lewis (ISU) 130'2; DT, 1-Sharon Baack (SMSU) 116'11, 2-Neesa Calabrese (U of IU) 114'3; LJ, 1-Sherry Ballew (TSU) 18'10w, 2-Lale Yurdakul (Miami) 18'3/w, 3-Laurel Vietzka (MSU) 37, 6-ISU 36.

OREGON WINS AT CHENEY

Cheney, Washington, April 19:-The University of Oregon and Flathead Valley CC staged a ding-dong team battle at the Eastern Washington State College Invitational with the Oregonians coming out on top 67%-59 as 13 colleges and universities took part. Flathead's Lorna Griffon was the spotlight stealer as she won the shot at 44'8% and the discus with a thorw of 140'1".

100mH, Mary Officer (UO) 15.1w; 440, Ruth Alexander (FV) 57.8; 100, Pam Riggs (Central WashSt) 10.9w; 2M, Pat Olson (UO) 12:30.2; 220, Riggs 25.5w; 880, Cindy Robertson (FV) 2:22.5; 440yR, CWSC 50.6; MileR, FV 4:08.8; LJ, Melaine Kiehn (CWSC) 17'6/w, 2-Officer 17'6w; SP. 1-Lorna Griffon (FV) 44' 8%, 2-Karen Marshall (UO) 44'6/w, 3-Lynne Winbigler (UO) 39'5, 4-Donna Larson (Yakima Valley) 39'4; JT, Donna Smith (EstOre) 138'1, 2-Marcia Walter (WSU) 136'4, 3-Merri Furlong (Mont) 122'3; DT, 1-Griffon 140'1, 2-Winbigler 135'10, 3-Mary Petree (CWSC) 135'4, 4-Lesley Winbigler (UO) 132'6, 5-Kim Erekson (FV) 130'3; HJ, Marcia Kinney (WSU) 5'0; 400mH, Rhonda Trask (FV) 65.8; 880yMedR, Flathead Valley 1:50.4; Mile, Trowbridge (UO) 5:30.1; Scores, 1-Un.Oregon 67%, 2-Flathead Valley 59, 3-Central Washington 29, 4-Washington State 21, 5-Eastern Washington 12, 6-Whitworth 9.

MICHIGAN STATE WINS AGAIN

Urbana, Illinois, April 19:-Powerful Michigan State conquored six other universities to grab top honors at the University of Illinois Outdoor T&F Carnival. Karen Dennis was a double winner for the Michigan crew in the sprints.

100, Karen Dennis (MSU) 11.25w, 2-Marjorie Grimmett (MSU) 11.3w; 220, Dennis 25.7w; 440yR, Michigan State 50.2; Mile, Karen McKeachie (MSU) 5:22.0; 440, Sue Latter (MSU) 59.3; SP, 1-L. Angekoff (Ill.State) 41'6%, 2-D. McCann (Indiana State) 39'4½; 880, Ann Forshee (MSU) 2:24.6; LJ, L. Porter (MSU) 17'4¼w; MileR, MSU 4:04.2; Scores, 1-MSU 168, 2-Illinois State 97, 3-Un.Illinois 59, 4-Southern Ill.Un. 51, 5-Purdue 45, 6-Indiana State Un. 42, 7-Eastern Ill.Un. 32.

PENN STATE WINS TRIANGULAR

University Park, Pa, April 19:-Penn State easily whipped Pitt and Western Pennsylvania 84-34-24 in the rain at Beaver Stadium. Karen Johnson set two new Penn State records as she won the 100 and 400 meter hurdles in 14.8 and 65.8s.

440yR, Pitt 54.4; Mile, (tie) Kris Banks (PS) and Mary Lochner (PS) 5:24.6; 100mH, 1-Karen Johnson (PS) 14.8, 2-Michelle Bressant (Pitt) 15.1; JT, Chris Landis (PS) 97'2; 440, Carolyn Wernstedt (PS) 64.9; 100, Bressant 12.0w; 880, (tie) Mary Lochner (PS) and Janie Colton (PS) 2:28.8; 440yH, Karen Johnson (PS) 65.8; 220, Wernstedt 27.5; HJ, Pat Daley (PS) 5'2; SP, Martha Suhyada (Pitt) 35'11; MileR, Penn State 4:25.7; LJ, Pat Daley (PS) 14'9; DT, Suhayda 104'11.

IOWA STATE WINS BIG 8 TITLE

Ames, Iowa, May 2:-Led by internationalist Peg Neppel who won the three distance races, Iowa State University had no trouble annexing the Big 8 Track title here today with 269 points, far ahead of runner-up Kansas State. Debbie Carroll, also of Iowa State, took the two sprints, but it remained for Susie Norton of Kansas State to turn in the best mark of the meet, a 168'10 toss of the javelin.

HJ. (tie) Hodgson (IS) and Crumpton (IS) 5'0; LJ, Brown (IS) 16'3/w; SP, 1-Shirley Mitzner (KS) 41'11, 2-Jessie Riddle (Kan) 40'6; DT, 1-Betty Sheldahl (IS) 128'9, 2-Susie Norton (KS) 123'9; JT, Norton 168'10, 2-Poppe (KS) 137'2; 100/220, Debbie Carroll (IS) 11.1w/26.7w; 440, Wallace (KS) 58.3; 880, 1-Peg Neppel (IS) 2:17.3, 2-Wolf (IS) 2:18.0; Mile, 1-Neppel 4:56.2, 2-Goonan (IS) 4:57.3; 2M, 1-Neppel 11:11.6, 2-Goonan 11:15.9; 100MH, Winningham (OklS) 14.7w; 440yH, 1-Pat Hodgson (IS) 63.9, 2-Janet Reusser (KS) 65.0; 440yR, Towa State 48/4; 880yMedR, Kansas State 1:50.9; MileR, Towa State 3:56.8; Scores, 1-Iowa State 269, 2-Kansas State 121, 3-Oklahoma State 50, 4-Kansas 31, 5-Missouri 13.



University of Wisconsin's CINDY BREMSER who has a 4:43.5 mile this year, her first serious season of running.

(Don Wilkinson photo)

MARYLAND INVITATIONAL

College Park, Maryland, April 26:-Karen Moller, Temple University, turned in the best mark at the Maryland Invitational as she bounced over 5'9 to annex the high jump. Kim Pyles, Maryland, took the discus by less than two feet with a good toss of 132'0.

100, Carolyn McRoy (Maryland) 11.2; 220, Carol Walker (Rutgers) 25.7; 440, 1-Lorraine Tummings (Brookline)59.4, 2-Beth Partridge (Penn St) 59.5; 880, 1-Mary Loncher (Penn St) 2:18.7, 2-Kris Bankes (Penn St) 2:19.7; Mile, Sue North (Springfield) 5:17.1; 100mH, 1-LaVonne Neal (LaSalle) 14.4w, 2-Lorraine Tummings (Brookline) 14.8w; 2M, Becky Ahtle (Penn St) 11:39.6; HJ, Karen Moller (Temple) 5'9, 2-Maureen Fitzpatrick (Westchester) 5'3; LJ, Debbie Baker (Trenton) no mark; SP, 1-Branwen Smith (Cherokee) 39'6, 2-Kim Pyles (Maryland) 39'2; DT, 1-Pyles 132'0, 2-Pat Taylor (Cantonsville) 130'3; JT, Kathy Yachmetz (Salisbury) 110'8; 440yR, Maryland 50.1; 880y MedR, Rutgers 1:52.4.

PENN STATE OVER STROUDSBERG

University Park, Pa, April 23:-With high jumper Pat Daley soaring over 5'5 for the best mark of the day, Penn State's powerful dual meet squad easily overcame East Stroudsberg State in a dual meet at Beaver Stadium 82-36.

440yR, Penn State 52.9; Mile, (tie) Kris Banks and Mary Lochner (PS) 5:20.0; LJ, Ann Willard (ESS) 15'4½; SP, Cindy Drapcho (PS) 34'4; 100mH, Karen Johnson (PS) 15.5; 440, Carol Wernstedt (PS) 61.6; 100, Diane Groner (ESS) 11.9; 880, Mary Lochner (PS) 2:23.9; DT, Cindy Drapcho (PS) 107'11; 440yH, Karen Johnson (PS) 64.9, 2-Beth Partridge (PS) 64.9; 220, Diane Groner (ESS) 27.1; HJ, Pat Daley (PS) 5'5; JT, Anne Wenninger (ESS) 107'4; MileR, Penn State 4:23.5.

COLLEGE TRACK (Continued) UCLA SOUTHERN CAL CHAMPS

San Luis Obispo, California, May 3:-To the surprise of no one, UCLA walked off with the Southern California Women's Intercollegiate track championships as the Chuck Debus coached crew scored 187 points to far outdistance runner-up San Diego State with 75. Cold weather and very strong winds made good marks an impossibility, but the competition was exceedingly close in nearly every event. Veteran Jarvis Scott, Cal State LA, annexed the 440 and 100 and picked up a second in the 220 to garner high point honors along with UCLA's Kathy Schmidt who won the javelin and shot and was second in the discus. The UCLA distance crew of Julie Brown, Kate Keyes and Linda Heinmiller outmanouvered the Redlands University runners to take the 880, mile and two mile runs. Janet Benford, Cal Poly-SLO, scored a wind-aided 14.2 in the 100m hurdles but had to settle for third in the 100. Michelle Hopper once again scored a win over UCLA's Clydine Crowder in the 400m hurdles as she led all the way, breaking the tape in 62.6s. Sprinter Rosetta Birt, USC, won the 220 as expected and then added the high jump crown to her list with a good leap of 5'6.

RESULTS (All races wind-aided), 100, 1-Jarvis Scott (CSLA) 11.0, 2-Anna Biller (USA)11.3, 3-Janet Benford (CP-SLO) 11.4; 220, 1-Rosie Birt (USC) 24.9, 2-Jarvis Scott (CSLA) 25.0, 3-Gayle Butler (UCLA) 25.2; 440, 1-Jarvis Scott (CSLA) 57.7, 2-Debbie Roberson (UCLA) 58.6, 3-Ruth Kleinsasser (Redlands) 60.0; 880, 1-Julie Brown (UCLA) 2:10.3, 2-Ruth Kleinsasser (Redlands) 2:11.1, 3-Lee Chiu-Shia (Redlands) 2:11.1, 4-Kate Keyes (UCIA) 2:14.2; Mile, 1-Julie Brown (UCIA) 4:56.0, 2-Keyes (UCIA) 4:57.7, 3-Lee Chiu-Shia (Redlands) 5:01.0; 2M, 1-Linda Heinmiller (UCIA) 12:37.2, 2-Sue Kinsey (CSNorthridge) 12:38.8, 3-(tie)Brown and Keyes (UCLA) 13:02.5; 100mH, 1-Janet Benford (CP-SLO) 14.2, 2-Clydine Crowder (UCLA) 14.7, 3-Dalal Ahmad (USC) 15.1; 400mH, 1-Michelle Hopper (CSIA) 62.6, 2-Crowder (UCLA) 65.2, 3-Ahmad (USC) 66.3; 440yR, 1-UCLA 49.9, 2-USC 50.1, 3-Gal State LA 50.9; 880yMedR, 1-USC 1:47.5, 2-UCLA 1:49.2, 3-San Diego State 1:53.5; MileR, 1-UCLA 4:09.0; HJ Birt (USC) 5'6; LJ, 1-Pat McPhatter (SDS) 17'3, 2-Colleen Benedict (CP-SLO) 17'2, 3-Linda Randolph (Redlands) 17'0½; SP, 1-Kathy Schmdit (UCLA) 39'10½, 2-Monette Driscoll (UCLA) 36'10, 3-Marieanne Perrault (SDS) 33'64; DT, 1-Driscoll 157'0, 2-Schmidt 127'9, 3-Robert Bruder (UCLA) 119'7; JT, 1-Schmidt 176'7, 2-Teri Wiley (SDS) 137'9, 3-Bruder 123'6.

Scores, 1-UCLA 187, 2-San Diego State 75, 3-USC 68, 4-Cal State IA 45, 5-Cal Poly-SLO 44, 6-Redlands 34, 7-Cal State Northridge 31, 8-Cal State Long Beach 10.

KANSAS STATE AND FORT HAYES

Manhattan, Kansas, April 26:-Kansas State and Fort Hayes State colleges met in a non scoring affair and the weight tossers produced the best marks as Kansas' Shirley Mitzner tossed the shot 42'0 and teammate Marcha Poppe threw the javelin 144'8. Pam Pearson was a tripre wimmer in the 100 (11.4) 220 (26.9) and long jump (18'0%) - all marks wind aided.

WISCONSIN WINS CONFERENCE

River Falls, Wisconsin, May 2/3:-UW-Madison won the team title as the Wisconsin Women's Intercollegiate Athletic Conference staged its championships in 60° weather at River Falls. Kim Merritt, Parkside, had a good triple with wins in the 880 (2:20.8), mile (4:59.2) and two mile (10:44.1) while Lori Monk of Madison and Lynn Colby of Platteville each won two

100, Gilda Hudson (Madison) 11.5w; 220, Lori Monk (Mad) 26.2w; 440, Randee Burke (Mad) 58.3; 880, Kim Merritt (Pks) 2:20.8; Mile, Merritt 4:59.2; 2M, 1-Merritt 10:44.1, 2-Donella Biggin (LaCrosse) 11:05.2; 100mH, Chris O'Rourke (LX) 15.4w; 400mH, Esther Moe (River Falls) 64.7, 2-Diane White (Caroll) 64.8, 3-Holtz (Mad) 66.0, 4-Goodrich (Oshkosh) 66.8; 440yR/MileR, Madison 49.6/4:11.1; 880yMedR, LaCrosse 1:53.4; HJ, Sue Von Behren (Pks) 5'4; LJ, 1-Lori Monk (Mad) 18'0w, 2-Von Behren (Pks) 17'9%; SP, 1-Lynn Colby (Plat) 41'7%, 2-Mary Bebow (Mad) 40'0%; DT, Mari Kalair (Eau Claire) 122'2; JT, Colby 124'11; Scores, 1-Madison 120, 2 LaCrosse 105%, 3-Parkside 52, 4-Eau Claire 38, 5-(tie) River Falls and Stevens Point 36, 7-Milwaukee 33, 8-Platteville 31, 9-Carroll 26.

NCWSA CHAMPIONSHIPS

Mt. Hood, Oregon, May 1/3:-Debbie Roth and Joni Huntley each bagged triple wins as the North Coast Women's Sports Association (Southern area) staged its championship meet, but it remained for the University of Oregon's Mary Officer to produce the best mark of the meeting. Officer scored a fine 3870 to take the pentathlon title including a 14.55 hurdles, 5'6% in the high jump, 18'2 in the long jump and 25.52 in the 200. Officer also won the individual title over the 400m hurdles in a respectable 64.5 and picked up a third in the open 100m hurdles. Roth won the 880, mile and two mile while Huntley annexed the two jumps and added the 100m hurdles to her victory list. Oregon College of Education was a surprise team winner over favored Oregon State and University of Oregon.

880/Mile/2M, Debbie Roth (Lane College) 2:23.2/5:13.1/1:58.2; 100/220, Edet (OCE) 11.46w/26.72w; 440, McClary (OCE) 60.85; 400mH, Mary Officer (UO) 64.5; 440yR, OCE 50.73; JT, Stottenberg (Puget Sound Un) 127'1; HJ/LJ/100mH, Joni Huntley (OState) 5'7/18'8/w/15.1w; MileR, OCE 4:16.38; DT, Lynne Winbiggler (UOre) 138'11; 880yMedR, U.ore 1:52.79; SP, 1-Okeke (OCE) 44'1½, 2-Ledgerwood (OCE) 42'10½, 3-Marshall (U.ore) 42'6, 4-Bryant (OCE) 40'8½; Scores, 1-Oregon College of Education 143, 2-University of Oregon 115, 3-Oregon State 90, 4-Lane College 66, 5-Mt. Hood CC 22, and 7 others.

CAN-AM INTERNATIONAL

Eastern United States and Canada's finest Track-Field and Cross Country Instruction. Age group, Junior/Senior High School, menwomen, Summer Track-Field Event Programs. August Distance Training Camp and Collegiate-Masters Track Clinic.

> Write: Can-Am International Camp % Country Hills Touring Cntr. Tully, New York 13159 (315) 696-8774

US LIST (Continued)

1:47.6

1:47.7

1:47.7 1:47.9

1:48.0

Long Beach Comets

Cactus Wrens

UCLA

Los Angeles TC

Colorado State

One Mile Relay (4x440)	880y Relay (4x220)
3:40.8 Prairie View	1:37.0 Atoms TC
3:44.4 New Orleans Superdames	1:37.3 Tennessee State
3:50.8 UCLA	1:39.8 Conroe, Texas, HS
3:52.5 Long Beach Comets	1:40.0 Temple, Texas, HS
3:52.5 Premier TC	1:41.2 Motor City TC
3:52.7 Atoms TC	1:42.3 Eastern Hills, Ft.Worth
3:53.1 Woodbine HS, Iowa	1:42.7 Beeville Jones HS, Tex
3:53.8 Temple HS, Texas	1:42.8 Lakewood International
3:54.7 Duke City Dashers	1:43.5 Capitol City TC
3:55.6 Tennessee State	1:43.7 Paducah, Texas, HS
3:56.2 Seattle Pacific	1:43.8 Washington HS, Houston,
3:56.8 Iowa State	1:44.0 Lanier HS, Austin, Tx
3:57.8 Millbrae Lions	1:44.2 Long Beach Comets
3:57.8 Bay City HS, Texas	1:44.5 Garden City HS, Tx
3:58.2 Irving HS, Texas	1:44.5 Eldorado HS, Tx
3:58.4 Pflugerville HS, Texas	1:44.9 Rankin HS, Tx
880y Medley (220-110-110-440)	Pentathlon
1:41.8 Grambling University	3870 Mary Officer (Oregon Un
1:46.1 Prairie View	3717 Sandi Tyler (LITC)
1:47.1 Jackson State	3344 Hancock (Adams State)
1:47.3 Tennessee State	JOHT HAHCOCK (Mdams State)
1:47.4 Seattle Pacific	
1:47.5 USC	
1:47.5 000	

MARTIN LUTHER KING GAMES

YOU'VE COME A LONG WAY, BAY-BEE

Kingston, Jamaica, May 17:-The ever-moving Martin Luther King Games produced a passel of acceptable marks by a host of different nations. 400 and 800 meter races produced the best performances as Lorna Forde (Barbados and the Atoms) won over Debbie Byfield (Jamaica and Berkeley East Bay TC) 53.3 to 54.4, and Canada's Maureen Crowley annexed the 800 over countrywoman Abby Hoffman 2:06.3 to 2:09.7. Alice Annum (Ghana and the Sports International) took the 100 and Baileye (Canada) the 200.

100m, 1-Alice Annum (Ghana) 11.5, 2-Denise Robertson (Australia) 11.5, 3-Marj Bailey (Canada); 200, 1-Bailey 23.4, 2-Robertson 23.7, 3-Annum 23.7; 400, 1-Lorna Forde (Barbados) 53.3, 2-Debbie Byfield (Jamaica) 54.3, 3-Blake (Jamaica) 54.3, 4-Brenda Nichols (Atoms) 55.5; 800, Maureen Crowley (Canada) 2:04.3, 2-Abby Hoffman (Canada) 2:09.7, 3-Mwaniaia (Tanzania) 2:10.4; 100mH, 1-Modupe Oshikoya (Nigeria) 14.0, 2-Carmen Smith (Jamaica) 14.3, 3-Lorraine Cummings (Jamaica) 14.3.

LETTER FROM ED FRIEL, Jersey City

"You sound like a real Californian knocking the Nationals at White Plains. My AAU rule source says you are wrong on 3 qualifying places and it could be two which would compensate for six lane track."

FLORIDA MEET

Miami, Florida, April 26:-Lorraine Ray, Community Youth Club, won three events at the Dade County Recreation meeting. Ray long jumped 18'10% and took the hurdles in 14.8 and then added a 31'l heave in the shot which was good enough for the win. Other results included:

100, Carmen Thomas (CYC) 10.9; 440yR, CYC 48.9; 880, Ruth Evanshank (Un) 2:27.5





Francie Larrieu on her way to victory at the Drake Relays mile followed by Iowa State's Peg Neppel and Wisconsin's Cindy Bremser. (Don Wilkinson photo)

Pictured above is the 4x100 Scandinavian relay team of 1913 in their daring costumes. The team of Alma Rantanen, Alli Nyman, Tyyne Sandstrom and Martta Lindvall managed to cover the 400 in 56.9.

Pictured below is the GFR 4x100 relay team of 1974. Frederike Gobbers, Elke Barth, Maria Stahl and Elvira Springsguth had a time of ah, let me see - well, who cares.



Women's WOMENTRACK & FIELD WOMENTRACK & FIELD

P. O. BOX 371 Claremont, California 91711

USA

Valley Track & Field 1717 S. Chestnut Ave. Fresno, Calif. 93702

PC



More information available at your next sporting goods dealer or write to: Libco 1 Silver Court Springfield, N. J. 07081 U.S.A. (201) 379-1630 Closso, Inc. 2200 Martin Avenue P. O. Box 299 Santa Clara, Ca. 95050 (408) 246-8350 Vanco 5133 W. Grand River Ave. P. O. Box 870 Lansing, Michigan 48901 (517) 485-1726 Hughesco, Inc. 2830 Merrell Road Dallas, Texas 75229 (214) 358-4291 adidas (Canada) Ltd. 550 Oakdale Road Downsview, Ontario M3N 1W6 (416) 742-3872-6