
Women's

TRACK & FIELD W@RLD

January/February 1971, Vol. 5, No. 1/2

Special Annual Edition \$1



Sorry this Annual Edition is so late reaching you. We knew it would be late, but not THIS late. Fact is, the final information from Elio Trifari for the World Ranking did not reach us until January 27 which slowed things down a bit. We hope the contents will be enjoyable and we will confine this issue mostly to statistics, all star selections, etc. The March issue is already being prepared and will be ready within three weeks. In it we will bring you up to date on results and the other usual items of each issue.

Let's talk a little more about those Pan American Games trials. The women will decide the Pan Am entrants at Butler Stadium, Marine Corps Base, Quantico, Virginia - on APRIL 30 and MAY 1, 1971. Every time the subject is brought up, the question arises - Why? Why in April/May? The answer as told to WTFW is entries must be into the Pan Am Games Committee by June 15. Well, I must say, that's plenty of time, all right. But the thing that puzzles me is 1-The Pan Am Games dates have been moved back five days and now begin on July 30; 2-Canada is conducting its Pan Am Games trials in Richmond, BC, on June 26/27; 3-The USA men's trials will be at Eugene, Oregon, on June 25/26; 4-The USA women's pentathlon trials will be held in Los Alamos, New Mexico, June 12. Whatever happened to that June 15 deadline? And what is the real reason the trials are being held in Quantico three months before competition begins in Colombia? _______

We have received word that one of our international athletes has been suspended from international competition for a one year period for alleged indicretions during last summer's foreign junket. I say "alleged" because the individual involved was never given a hearing or even received the decency of being charged or the right to defend against accusations. It was my impression we lived in a country where one is innocent until proven guilty. In addition, the penalty seems strangely inconsistent with reality for the alleged misconduct of which this individual is accused is impossible to carry on alone - what has happened to the others involved in this case? Being males will they be allowed to represent their country abroad although guilty of exactly the same crime? I also remember my Sunday School lessons which said something about "let (s)he who is without guilt cast the first vote - or was it stone?"

TENSION AND RELAXATION:-Relaxing is a chaneling of effort rather than a lessening of effort....Tension is the greatest single factor that prevents an athlete from realizing her full potential....Tension creates unnecessary fatigue and mistakes....Relaxation is the trade mark of championship performance....It is too universally assumed that greater effort will give better results, and it is natural for anyone Wince Ree, without the same and the

'Published monthly at Claremont, California, 91711, USA, by Women's Track and Field World Publications, Inc. Entered as second class mail May 1967 at P.O., Claremont, Calif.

AREA EDITORS: Asia, Sy Yinchow; Africa, Yves Pinaud; Europe, Jan Popper; Oceana, Bernie Cecins; South America, Jaime Ortiz Alvear; Age Group, Calvin Brown.

LEADING CORRESPONDENTS: Argentina, Gerardo Bonhoff; Austria, Erich Kamper; Australia, Katrina Graham, V.V. Kolatchoff; Belgium, Albert Vancayseele; Bulgaria, Marko Petrunov; Canada, Diane Clement, Chris Pickard, Ernest Westerhove; Chile, Hernan Soto; Czechoslovakia, Alfred Janecky, Milan Skocovsky, Milan Sykora; Denmark, Palle Lassen; Finland, Torsten Lindquist; France, Andre Alberty, Robert Pariente; East Germany, Ernst Elert, Wolfgang Gitter; West Germany, Heinz Cavalier, Max Heilrath, Fritz Steinmetz, Stefan Von Devan; Great Britain, Pete Pozzoli, Andrew Huxtable, Mal Watman; Holland, J. Koumans, J.H. Moerman; Hungary, Gabriel Szabo; Iceland, Orn Eidson; India, T.D. Parthasarthy, Ramu Sharma; Israel, Abraham Green; Italy, Elio Trifari, Salvatore Massara, Luigi Mengoni; Japan, Atsushi Hoshino, Wakaki Maeda; Malaysia, Gurbaksh Singh Kler; New Zealand, Laurence Booth, Graham Sheath; Nicaragua, Istvan Hidvegi; Norway, Einar Oren, Erik Aarset; South Africa, Gert Le Roux; Spain, Jose Corominas; Sweden, Rooney Madnusson; Turkey, Turhan Goker; USA, Dick Bank, Harmon Brown, Lyle Jones; USSR, Ilya Lokshin, Anatoliy Kashcheyev, Vladimir Otkalenko; UAR, Khalil Sherif; West Indies, Richard Ashenheim; Republic of China, Wong Chin-Chen; Yugoslavia, Olga and Miodrag Acic.

REVOLUTIONARY NEW AID TO COACH AND RUNNER!!

COMPUTERIZED RUNNING TRAINING PROGRAMS

By James B. Gardner & J. Gerry Purdy

\$4.50

"The tremendous capability of the electronic computer has been put to work to create a valuable aid to the track coach and runner alike...

"A continuing problem for the coach is to set up training schedules that are neither too hard nor too easy for the runners. The information given in this book solves this problem by giving workout schedules designed for the individual runner's ability. Most of the established forms of interval and repetition training are contained within these tables as well as less conventional forms of training. This will give the coach and runner a wide choice of workouts for their training programs. . .



ORDER YOUR COPY NOW!!



"This book should be as valuable an aid to the coach as the stopwatch itself for it provides a vast resource of variety workouts that can be extremely effective in bringing the runner to the peak of performance. It also provides a means for the inexperienced coach to evaluate the progress of his runners in each workout...

"I fully endorse the contents of this book as an indispensable aid to every coach and every serious competitor in track."

From his foreword to Computerized Running Training Programs by Payton Jordan, Head Track & Field Coach, Stanford University and 1968 U.S. Men's Olympic team.

100 pages of explanatory text (a valuable training guide in itself!) and 122 pages of tables. 1970. \$4.50

Please add 25¢ per book for postage and handling.



Exclusively designed for action with femininity

The track-basketball-volleyball suit of knit two-way stretch nylon moves and breathes with the contestant. It's feather light, durable and yet, feminine in every respect. The Broderick originated double-knit nylon warmup suit, with two-way stretch, is the last word in quality and style. The perfect suit to compliment the modern athletic ensemble. Broderick clothing is competition convenient too. Easy wash—quick dry—wrinkle proof—everything the ideal track outfit should have. So put your girls into Broderick—choice of National AAU Girls Track and Field Teams and choice of those who always insist on clothing of quality, comfort and convenience.

Send me your new full color brochure describing Broder- ick's new fabrics and styles	□ Send me your new stretch nylon knitwear brochure, for pool, dance, gym and team wear.	
Name	School/Organization _	
Address		
City	State	Zip
Broderick	TOM BRODEF	RICK COMPANY, INC.

ATHLETES OF THE YEAR


WORLD ATHLETE OF THE YEAR - CHI CHENG



CHI CHENG



IRIS DAVIS



BURGLINDE POLLAK

Chi Cheng of the Republic of China becomes the first athlete to repeat winning the World Athlete of the Year award. Her victory last year was extremely close as nine athletes received first place votes and only five points separated the winner from the third place winner. For the 1970 award, however, the voting was not close as Chi won 37½ first place votes out of a total of 42 possible and had a 100 point advantage over runner-up Heide Rosendahl. The voting was done by 42 correspondents from 26 nations and the list of voters appears elsewhere in this issue. Seven of the eight athletes who received votes for World Athlete of the Year were world record setters during the season - only Nadyezhda Chizhova, USSR, did not set a record in 1970 and she received only one point in the voting. During the 1970 season, Chi set or equalled world records nine times, (counting 2 indoor world marks), and at one time held five outdoor and two indoor world bests. Her 12.8 100m hurdle mark was later beaten by Balzer and Sukniewicz, but she still has the 100 yard record (10.0), the 220 yard record (22.6), the 200 meter record (22.4) and shares the 100 meter dash record (11.0). Listed below are the scores in the voting with 5 points being given for a first place vote, 3 for second place vote and 1 for third. The number of first place votes is shown in parenthesis.

1. Chi Cheng, Republic of China (37.	200
2. Heide Rosendahl, West Germany (3	2) 100
3. Marilyn Neufville, Jamaica	42
4. Burglinde Pollak, East Germany	15
5. Renate Meissner, East Germany	12
6. Karin Balzer, East Germany (1	8
7. Teresa Sukniewicz, Poland	1
Nadyezhda Chizhova, Russia	1

Cover picture from an oil painting by Ezar Swanson loaned through courtesy of Pearl Strathman.

NORTH AMERICA - IRIS DAVIS

One of the pleasant surprises in North America during the 1970 season was Tennessee State's Iris Davis who was voted North American Athlete of the Year by the WTFW correspondents. Davis lost only once outdoors over 100y/100m and that was to Chi in the USA National Championships. Iris was also second to Chi in the US Indoor Championships over 60y for a sensational year of running. Runner-up was Canada's Debbie Brill, the Commonwealth Games high jump champion and the first North American to clear 6' in the high jump. Brill barely edged young Mavis Laing for the runner-up spot while last year's second placer, Kathy Hammond, wound up fourth.

1.	Iris Davis, USA (15)	120
2.	Debbie Brill, Canada (15)	89
3.	Mavis Laing, USA (6)	81
4.	Kathy Hammond, USA (5)	53
5.	Cheryl Toussaint, USA	7
6.	Doris Brown, USA	5
	Francie Larrieu, USA	5
8.	Barbara Ferrell, USA	4
9.	Thelma Fynn, Canada	2
	Pat Johnson, USA	2
	Kathy Schmidt, USA	2
12.	Pat Hawkins, USA	1

Photo by Don Chadez

EASTERN EUROPE - BURGLINDE POLLAK

As usual the voting for Eastern Europe was close and many athletes received votes. The top three are all East German athletes and all set world records sometime during the year. Pentathlete Burglinde Pollak edged sprinter Renate Meissner by only two points to win the award with 32 year old Karin Balzer close behind. Interesting to note that in the voting for World Athlete of the Year Pollak edged Meissner by three points for the fourth place indicating how close these two were in talent.

1.	Burglinde Pollak, East Germany (11)	85
2.	Renate Meissner, East Germany (10)	83
	Karin Balzer, East Germany (7)	63
	Nadyezhda Chizhova, Soviet Union (7)	48
	Teresa Sukniewicz, Poland (3)	44
	Karin Illgen, East Germany (1)	21
	Karen Burneleit, East Germany	3
8.	Snezhana Hrepevnik, Yugoslavia	1
	Annelie Jahns, East Germany	1
	Danuta Jaworska, Poland	1
	Maria Moskalenko, Soviet Union	1

Photo by Tony Duffy

WESTERN EUROPE - HEIDE ROSENDAHL

After the close fight for the title in 1969, the 1970 voting proved no contest as Heide Rosendahl won easily over fellow countrywoman Ingrid Mickler. Rosendahl received every first place ballot but one as she led the voting over 13 other athletes. Sixth in the voting last year, Rosendahl came into her own in 1970 with a world record in the long jump and a "near miss" in the pentathlon. Fourteen athletes figured in the voting for the Western Europe Athlete of the Year.

	-	
	Heide Rosendahl, West Germany (38)	194
2.	Ingrid Mickler, West Germany (1)	62
3.	Ilona Gusenbauer, Austria	35
4.	Maria Sykora, Austria	15
5.	Liesel Westermann, West Germany	12
6.	Mary Peters, Great Britain	8
7.	Wilma van den Berg, Holland	7
8.	Hildegard Janze, West Germany	5
9.	Ilja Keizer, Holland	4
	Sheila Sherwood, Great Britain	4
11.	Ellen Tittel, West Germany	3
	Ann Wilson, Great Britain	3
13.	Sheila Carey, Great Britain	1
	Paola Pigni, Italy	1

HEIDE ROSENDAHL

ASIA - CHI CHENG

For the Tourth consecutive year, Chi Cheng is the Asian Athlete of the Year and for the third consecutive year she gathered every first place vote. Indicating the rise in interest of track and field in Asia is the fact that 13 athletes received votes more than double the number in 1969.

1. Chi Cheng. Republic of China (42)	210
	-
2. Hiroko Yamashita, Japan	49
3. Khana Shezifi, Israel	44
4. Esther Shakhamorov, Israel	29
5. Josephine Dela Vina, Philippines	3
6. Haruyo Fukui, Japan	1
Adi Gross, Israel	1
Lolita Lagrossas, Philippines	1
Teru Yagashita, Japan	1
Hung Mei Yi, Republic of China	1
Kyoko Shimizu, Japan	1
Noboku Morita, Japan	1
Michiyo Inaoka, Japan	1



ALICE ANNUM

AFRICA - ALICE ANUM

The great improvement of Alice Annum brought her the title of African Athlete of the Year in a good contest with last year's winner Judith Ayaa. Annum had fine performances in Europe and at the Commonwealth Games. Sixteen year old sprinter Claudie van Straaten of South Africa won the third place honors.

1.	Alice Annum, Ghana (28)		173
2.	Judith Ayaa, Uganda (9)		112
3.	Claudie van Straaten, South Africa	(1)	41
4.	Anna Boltman, South Africa (1)		13
5.	Pauline Craven, South Africa		6

Photo by Tony Duffy



the runaway title as Athlet of the Year for Central and South America and the Caribbean area. Marilyn garnered every first place vote for an easy win over the previous first placer, everygreen Miguelina Cobian. There is a great rise in interest in track and field in this section of the world, and Neufville's contribution to the sport will be great. Cuba dominates the quantity faction of the voting but Neufville is the quality.

Marilyn Neufville, Jamaica	(39)	195
Miguelina Cobian, Cuba		70
Carmen Truste, Cuba		54
Marlene Elejarde, Cuba		12
Marcia Garbey, Cuba		5
Cristina Echevarria, Cuba		4
Yvonne Saunders, Jamaica		2
Carmen Romero, Cuba		1
	Miguelina Cobian, Cuba Carmen Truste, Cuba Marlene Elejarde, Cuba Marcia Garbey, Cuba Cristina Echevarria, Cuba Yvonne Saunders, Jamaica	Miguelina Cobian, Cuba Carmen Truste, Cuba Marlene Elejarde, Cuba Marcia Garbey, Cuba Cristina Echevarria, Cuba Yvonne Saunders, Jamaica



MARILYN NEUFVILLE

OCEANIA - RAELENE BOYLE

Commonwealth sprint champion, young Raelene Boyle of Australia, won the voting here over perennial Pam Kilborn, the 1969 winner. Kilborn, who set a world 200m hurdle mark in 1970, has announced her retirement at age 31 - but don't bet on it. Fantastic javelin thrower Petra Rivers grabbed off the third place but her 202'8 throw came in late November after most of the ballots were already in so she may have been entitled to a higher placing - although it would be tough to unseat the top two.

)		
	1. Raelene Boyle, Australia (23)	145
1	2. Pam Kilborn, Australia (7)	91
	3. Petra Rivers, Australia (6)	58
	4. Sandra Brown, Australia (1)	31
	5. Maureen Caird, Australia (2)	21
	6. Marion Hoffman, Australia	3
	7. Sylvia Potts, New Zealand	2

Photo by Tony Duffy

Photo by Tony Duffy



RAELENE BOYLE

ALL ABOUT CHI by Vince Reel

When I write articles for this magazine, I make every effort to be impartial. I know many times it seems the opposite to some people. But I try and write about each athlete as if she were my own personal property and to say as many good things as I can. But now it comes time to write something about one who is my own personal property and I am stuck. If I enthuse I will be accused of blowing my own horn, so to speak. But if I hold back, it would be just false modesty.

So what do I say about this year's World Athlete of the Year that won't bring sly innuendos from some individuals who might not be as great a backer of the Chinese girl as I? Just tell the fact, ma'am, I guess. That nine times during the 1970 outdoor season she equalled or broke world records. That at one time in July she held five outdoor world records. She has since lost one, (the 100m hurdles), but still has a handfull. That she is a fierce competitor but a shy person. That I have yet to hear her say anything "bad" or "against" a competitor in spite of what may have been written to the contrary. She wants to beat them all, no doubt about that, but the hate is only between the firing of the gun and the breaking of the tape. That this would be a wonderful sport and a wonderful world if everyone had her philosophy.



Talk about pressure! This is how Chi had to take her practice starts at the Asian Games. Actually, several photographers were quite insulted when the officials asked them to move out of Chi's lane.

There are other things I could say - that she loves to eat but is not a good cook; that she loves to travel but is a poor traveler. But the things I should really report are the honors she has won for her 1970 performances and that she was not selected only by "Women's Track & Field World" for her awards. Chi also was selected world athlete of the year (male and female) by the European Sports Editors in Munich, West Germany. Runner-up in that voting was Pele, the famous Brazilian soccer player. The Dutch magazine "de Atletiekwerld" selected her as track athlete of the year as did the English publication "Athletics Weekly". The previous anti-woman "Track & Field News" voted her the women's world athlete of the year. She won the Associated Press voting as "female athlete of the year" over swimmer Debbie Meyer and received the Babe Zaharias trophy from George Zaharias himself, the husband of the famed "Babe".



People may say there are no Chinese Pixies, but this photo by Don Chadez proves otherwise.

Several awards involved travel. In mid January she was whisked to New York to receive the World Almanac-Benrus award and dined with Ed Sullivan and Joan Crawford on each side of her and Lowell Thomas, Jack Dempsey, Allan King, Yvette Mimeux, Toots Shor and 'Lassie' at her table. On February 12 she will be in Paris to receive the "L'Equipe-Athletisme" award as the world athlete of the year (male and female), the award won in 1969 by Bill Toomey. In March she goes again to New York to receive the Tanquery Award.

She has made television programs, dozens of clinics and it seems hundreds of banquets. And she does them all with the same attitude she had nine years ago - wonder and awe at anyone paying her any heed. She just likes to run! Now if she could only cook I might write a nicer tribute!

'YOEMAN'S ERROR' BRINGS LETTERS

"I have enjoyed browsing through your December issue of WTFW which you evidently put to bed before you took off for Siam. I was much amused by your term "yeoman's error". (I was a Storekeeper 2c during WWII.) At the foot of the same column I detected another "yeoman's error" in that you said that the top price for tickets to the Opening Ceremony at Munich would be \$250. Perhaps you could print a retraction and make it \$25 bucks instead"

Cordially, C. Robert Paul Director Public Information US Olympic Committee

"In the December issue in your column "Kaleidoscope" you refer to a "Yoeman's error". This was in reference to typographical errors.

"Well, you have another one! It is correctly "Yeoman" (not Yoeman) which just goes to show you Navy brass never did have any regard for we enlisted men.

"Please be so kind as to print a retraction"

Unsigned

(Ed. Note:-Thanks for the correction, Casper - but we all make mistakes, you should have said "us enlisted men".

SFVR

AUSTRALIAN ROUNDUP from Bernie Cecins

Perth, November 22: Lynette Tillett, 18, the Australian National Junior pentathlon champion, provided the new season with the most headlines as she sped to a clocking of 7.1 for the 60m dash for a new world record. Although Tillett had never run the 100m faster than 11.9, she won by a good margin over Alison Ross-Edwards who equalled the old record at 7.2s. The race was run on the new artificial surface and against a headwind. Later Lynette clocked 11.7 for the 100m and high jumped 5'3. Melbourne, October 31: JT, Petra Rivers 175'11. Sydney, October 31: 100m, Kay Thomas 11.6, Margaret Sargant 11.6, Alison Ross-Edwards 11.7, Monica Pegg 11.7; 200mH, Diane Pease 27.2. Melbourne, November 7: 800m, Jenny Orr 2:10.8 (ran 56.2 400m on October 24). Sydney, November 7: 200, Sargant 24.1, Lamy 24.3 (separate races). Melbourne, November 8: 200mH, Kilborn 27.2 (missed step after 4th hurdle). Melbourne, November 14: Kilborn 27.1 (wind -4.0mps); JT, Rivers 180'6. Perth, November 14: Erica Parkin, who will turn 16 in January, recorded a windy 1j mark of $19^110\frac{1}{2}$ and had a legal leap of $19^15\frac{1}{2}$ plus three other jumps over the 19 foot mark. In March her best was only 17'6. Sydney, November 14: LJ, Kathy Csardas 19'10'w; 100m, Ross-Edwards, Thomas and Lamy all 11.5. Another race, Lamy 11.5, Csardas 11.6, Thomas 11.6; 400m, Sandra Brown 55.7.

Sydney, November 21: 200m (separate races), Lamy 24.3, Ross-Edwards 24.4. Perth, November 22: This day will go down in history as the first triple jump competition for women in Australia. Anne Masters and Eileen Hindle gave a very neat display with best marks of 38'8½ and 38'0½. There is a medical thought expressed in Australia that contrary to medieval belief, triple jumping is not harmful for members of the "weaker sex" and in Victoria hundreds of girls under 12 are encouraged to take part in the triple jump competition. Sydney, November 22: 200m, Sargant 23.8, Pegg 24.1; DT, Hilda Atkins 154'0. Sydney, November 28: 100 (windy) Lamy 11.3w, Thomas 11.6w; 200mH, Helen Windred 28.1; other 100m races, Lamy 11.5, Pegg 11.6. Adelaide, November 28: HJ, Jenny Symon 5'5. Perth, November 28: LJ, Parkin 19'5½w.

Sydney, December 12: 200m (separate races), Sargant and Kay Thomas both 24.1, Lamy 24.2. Adelaide, December 12: 400, Roslyn Owens 55.8. Melbourne, December 12: 200mH, Kilborn 27.1; DT, Jean Roberts 174'0. Adelaide, December 12: LJ, Erica Parkin (15) 19'72w, Anne Masters 19'32. Sydney, December 12: 1500, Beth Stanford 4:38.0; LJ, Katie Csardas 20'02, Tillett 19'42. Melbourne, December 18: (Night meet at Olympic Park.) Pam Kilborn (32) won the 100mH with an Australian open record of 13.1 from Gaye Dell (14.1). It was Kilborn's last big race. Earlier in the week she clocked a 12.9 time trial. 100m, Noyle 11.6, Lamy 11.8, Kilborn 12.0; 200m, Boyle 23.7, Lamy 24.5; JT, Natasha Urbancic won with her longest competitive mark to date in Australia with 184'9. Melbourne, December 19: 100mH, Kilborn 13.7 (strong headwind). Kilborn will marry Darren Ryan in August. Adelaide, December 19: HJ, Symon 5'6. Sydney, December 19: 200, Lamy 24.0, Ross-Edwards 24.1.

When the gun is up... are you ready?

TOP STOPWATCH BUYS from Women's T&F World



HANHART SPLIT 30

Our Number One Recommendation



This is the watch we have supplied to more than 1100 satisfied users. It's big, it's rugged, it's accurate. And you can't beat the price anywhere. You can pay a lot more but will have a hard time being more satisfied. The world's most popular split. 7 jewels. 1/10 sec. 30 sec. face. Protective carrying case.

HANHART SPLIT 30 (Reg. Retail Price: up to \$81) Special T&FN Price....\$43.75 School Price\$39.95

HANHART SWING SPLIT 30 with lanyard

(Reg. Retail Price: up to \$84) Special T&FN Price.....\$45.95 School Price\$41.95



THREE CIRCLE

Unique three dials make this watch very easy to read. Separate dials for minutes, seconds, tenths. Reading more exact as tenth hand always stops accurately on the stroke of the scale. 7 jewels. Large. (Regular retail price \$39.00)

EASY READER



At last, no more mistakes. The security of a 60 second face (eliminating the "30 second" and "10 second" errors in reading). Plus the ease and accuracy of a special tenth-second dial with divisions five times larger than on a 30 second face.

With neck lanyard and

protective case.

EASY READER

(Reg. retail price \$30.00) Special T&FN Price \$22.75

ECONOMY SPECIAL



Multi-purpose track and all sports timer at the lowest price anywhere. Time out feature for football, etc. Sturdy jewel movement. Double back. 1/10th. 30 sec.

(Reg. retail price \$15.00) Special T&FN Price......\$9.95

315 MORE TO CHOOSE FROM-ALL AT PRICES REDUCED ONE-THIRD OR MORE!

NOW - THREE BY JOE HENDERSON!

NEW THOUGHTS ON THE RUN

Joe Henderson's gift for refreshing, relevant writing about distance running subjects finds its greatest expression to date in this provocative new book. Writer-runner Henderson keeps a diary of the ideas and thoughts that come to him while running and this 112-page volume is a collection of his gems on over 140 topics (Failure, Fear, Jay-running, Competing, Hair, Dogs, Quitting, Heroes, etc.). Most of this is related to running—an activity which he engages in for pleasure, not the surface rewards of "a little recognition and some trinkets." A very readable, rewarding book that athletes and fans should own and treasure. 1970. Illustrated. Paperbound. \$2.95

ROAD RACERS and Their Training

This new work promises to become the bible of training for the marathoner and road runner. Joe Henderson has complied really the first comprehensive overview of the sport: its people, their training ideas and philosophies, their personalities. It contains the workout and race routines of Derek Clayton, Ron Hill, Ken Moore, Amby Burfoot, and about 50 other notables of various ages and levels. Plus info on best times, evolution of training methods, etc. 15 photographs. 96 pages. Paperbound.

\$2.50



LONG
SLOW
DISTANCE

EXTRA! Free LSD button with every book!

The Humane Way to Train

"Generally I believe in relaxed training, whatever pace that may mean. Marathons are getting much faster but it is speed through strength. Strength is always the single most important factor, and it is gained through many miles of training. And these miles are possible only if one is training at an easy pace." So say Amby Burfoot, one of America's top marathoners, in his afterword to Joe Henderson's LONG SLOW DISTANCE. Burfoot's point about the value of long, relaxed training runs is one of the main tenets of the LSD theory, which eschews the rigid schedule and the notion that training has to hurt to be beneficial. No distance runner or running coach can afford not to read this book; it is bringing stimulation and fresh ideas to every corner of the distance running world. 64 pages, with illustrations from the training of Amby Burfoot, Bob Deines, Tom Osler, Ed Winrow, etc. \$2.00

ALL ITEMS ON THIS PAGE AVAILABLE FROM WOMEN'S T&F WORLD
PO Box 371, Claremont, California, 91711

Please add 25¢ per book for postage and handling

1970 WORLD RANKINGS by JAN POPPER & LUIGI MENGONI

Commentery by ELIO TRIFARI

For the 15th consecutive year Jan Popper, Czechoslovakia, presents his World Ranking. This year Jan was assisted once again by Luigi Mengoni and these two are the most knowledgeable people on women's track and field athletics in the world. No matter who wins the "voting polls", THIS is the ranking the athletes of the world look for and respect. When Popper and Mengoni who wins the voting points, this is the taking still another expert in the field of women's athletics is Elio Trifari, and he has written most of the commentary for the rankings. I say "most" because due to Christmas mail, letters from Europe were late and in my panic I wired Popper for help and he replied with his own commentary just in case Trifari's was lost en route. So I have combined the two where possible since both these men have much to give to our sport. This makes the fourth consecutive year Women's Track and Field World has had the privilege of announcing the World Rankings and once again the authors point out the ranking positions were determined by three major criteria: 1-Major honors won and placings in important competitions, 2-Win-loss record, and 3-Sequence of marks, i.e., the quality and quantity of best performances for each athlete. And the biggest news of the 1970 Rankings is that for the first time Popper and Mengoni have ranked the top 20 competitors in each event. Previously only the top ten were ranked. As you might suspect, this took additional time and much, much delving into results, records and statistics that only track nuts such as Jan Popper, Luigi Mengoni and Elio Trifari







NETI. (Peter Tempest)



CORTAN



GOLDEN (Bruce Edwards)



VAN DEN BERG

100 METERS/100 YARDS

1. CHI CHENG (REPUBLIC OF CHINA)

1 0	OILE OIL	3110 (ITH ODDIEG OF OTHER	11/	1101 0
	10.3y 10.5y 10.4yw 11.1w 10.6y 10.4y 10.3y 10.3yh 10.2y 11.1 11.0 11.2	(1) (1) (1) (1) (1) (1) (1) (1)	Mt. SAC Rel San Diego Calif Rel Compton Inv SPA Chmps WR, Portland Orange Inv AAU Chmps AAU Chmps Innsbruck WRe, Vienna Stockholm	28/3 26/4 9/5 23/5 6/6 13/6 20/6 3/7 4/7 14/7 18/7 29/7 11/12	confe
2.	RENATE	MEIS	SNER (EAST GERMA	NY)	Force
	11.2 11.5 11.2 11.5 11.2 11.0 11.4 11.5	(1) (2) (1) (1) (1) (1) (2) (1) (1)	EC final Universiade	17/6 20/6 3/7 10/7 26/7 2/8 22/8 4/9 26.9	well- major Great early the s ed at times first
3.	IRIS D	AVIS	(UNITED STATES)		Even
	11.4	(1) (1) (1) (1) (1)	King Games AAU Chmps vs GFR vs USSR Moscow vs Rumania Cologne Helsinki (DT)	2/5 16/5 4/7 16/7 23/7 26/7 4/8 11/8 24/8	once Europ timin quali Davis

Her appearances all throughout the world caused more positive effects than all the rences and symposiums on women's sports put together. Even Wilma Rudolph was so far above her opponents during her best days as was Chi in 1970. Her 0.3s evement of the 100 yard world record is unprecidented in modern day track; the such achievement happened in 1959 at the miraculous Zurich track when Martin r ran 13.2 over the men's high hurdles. She set the world 100y record and tied OOm record and is really the fastest girl in the world with an average speed 2.918 kilometers per hour in her 10 flat 100 yard race, a "top" for the women's e on this planet. Chi defeated Ferrell by 0.2 and 0.4 secs, Iris Davis by 0.2s, ty Mickler, the European Cup winner, by 0.3s. She contested mostly over the ar distance and her 12 (!) 10.5 or faster times over 100y give her an unpreced career total of 20 such times, (she is followed by Tyus and Cuthbert, each a mere 10). Chi was ranked first in 1969, 7th in 1968 and 4th in 1966.

ed to substitute for the injured Petra Vogt over the short sprint distance, the -built GDR girl did very well tying the world 100m record and conquoring several r wins such as the Olympic Day Meet, the GDR Championships and the matches vs t Britain and Poland/USSR and winning the Universiade. She lost only to Telliez y in the year and to Mickler at the European Cup final as she was surprised at start by the aparent jump of Balogh and expected a recall. Meissner, who starttt 14 with a 9.5 75 meter DDR juvenile record. Renate ran 11.4 or faster 11 s in 1970. Her coach, H. Hille, predicts 10.8 for Renate in 1971. This is the t time Renate has been ranked in the 100.

if her Helsinki time was suspect, Iris had a nearly perfect record losing only to Chi Cheng in their only meeting outdoors. Unbeaten in a long seven week pean tour and showed great consistency and determination. As for her "doubtful ng" in Helsinki, things are not clear even now for some Finnish sources disify it for poor timing while others speak of bad clocks for the "also rans". s was ranked 4th last year.

Only one major win after the Australian Championships, the Commonwealth Games, but this win was against a strong field and practically out of season for an Australian. She had no opportunity to meet any of the other top five and maybe this place is an underestimation for Australia's best sprinter of these days. She is reported to be thinking of trying the one lap event, but as of now she has confirmed her Mexico results and is consistently one of the top sprinters in the world in spite of the few opportunities to compete against strong opponents abroad. Raelene was not ranked in 1969, but was fourth in 1968.

77.4

11.6

11.7

10.5y

11.3w

77.2w

Cdsf

CGf

M.J.bourne

Aus Chmps

Melbourne

CG warmup meet

15/3 17/3 5/7 18/7

4. RAELENE BOYLE (AUSTRALIA)

(1)

(1)

(1)

(3)

(1)

(1)

5. INGRID MICKLER (WEST GERMANY)

11.6	(2)	WAAA Chmps	20/6
disq	(-)	Istaf	4/7
11.5	(1)	Rotterdam	5/7
11.3	(1)	Munich	12/7
11.3	(2)	vs USA	16/7
11.3	(2)	Vienna	19/7
11.3	(1)	GFR Chmps	8/8
11.7	(1)	ECsf, Herford	2/8
11.3	(1)	EC final	22/8

6. ALICE ANNUM (GHANA)

_	MULUE	MINIMOLI	(GIIANA)	
	11.19	(1)	vs Nigeria	25/4
	11.3	(1)	Stuttgart	24/6
	11.5	(1)	Stuttgart	27/6
	11.2w	(1)	CG heat	17/7
	11.2w	(1)	CG sf	18/7
	11.3w	(2)	CG final	18/7

The surprise winner of the European Cup final at Budapest's old-fashioned dirt track, Ingrid lost three other big races, (WAAA Championships at London, GFR vs USA at Stuttgart and the clash with Chi at Vienna), but surely the sprinting comeback of the Olympic pentathlon champion was one of the sensations of the year. She ran 11.3 five times, a feat accomplished by only a few dash girls up to now. She was 2:0 over Balogh and finally matured as a sprinter without apparently hurting her performances in the penathlon events. Ingrid has not been previously ranked in the 100.

Really isolated from the rest of the world, the Ghanian sprinter showed her class in a brief tour through West Germany and was a tough opponent for Boyle at the Commonwealth Games. She ran the fastest Black Africa time with her 11.3, and only the tricky Edinburgh winds robbed her of better ones. The CG silver medal and her 2:0 vs Hoffman gave her this place. The diminutive African girl emerged in 1965 when she won the long jump at the African Games after an unnoticed participation in the Tokyo Olympics. She is aiming for 10.9 and 22.3 at the next Olympics. This is the first ranking for Annum over the 100 distance.



LAING (Jeff Johnson)



KERNER



(Peter Kemp)



SCHLITTENHELM



TELLIEZ

7. WILMA VAN DEN BERG (HOLLAND)

_	and the same of the same of	NAME AND ADDRESS OF THE OWNER, WHEN	THE RESERVE THE PARTY OF THE PA	-
	11.6	(1)	vs GB	17/5
	11.4	(2)	Olympic Day	17/6
	11.3	(1)	Kusocinski heat	19/6
	11.2	(1)	Kusocinski	19/6
	11.7	(1)	vs France	28/6
	11.6	(1)	Notturna	1/7
	11.7	(3)	Rotterdam	5/7
	11.4	(4)	ECsf Berlin	2/8
	11.6	(2)	Universiade	4/9

8. MARION HOFFMAN (AUSTRALIA)

ll.lw	(1)	Sydney	17/1
11.2w	(2)	Sydney	17/1
11.9	(2)	Aus Chmps	14/3
11.3	(1)	CG warmup meet	5/7
11.4w	(2)	CGsf	18/7
11.3w	(3)	CG final	18/7

9. GYORGY BALOGH (HUNGARY)

•	CIOINCI	Druic	all (Howarder)	
	11.6w	(1)	Nepszava C	14/6
	11.4	(2)	Kusocinski	19/6
	11.4	(1)	vs Pol/Cze	27/6
	12.0	(2)	ECsf Herford	2/8
	11.4	(3)	Ec final	22/8
	11.7	(3)	Universiade	4/9
	11.9	(5)	vs GB/Rum	19/9

10. MIGUELINA COBIAN (CUBA)

11.4	(1)	Cuba Chmps	10/1
11.3	(1)	Havana heat	16/1
11.3	(1)	Havana final	16/1
11.2w	(1)	CAC Games heat	2/3
11.4w	(1)	CAC Games final	3/3
11.7	(4)	Universiade	4/9
11.6	(1)	Rum Int Chmps	12/9
11.6	(1)	XII Aniv.	31/10

One of the most prolific competitors of the season, Wilma defeated some fine performers while winning such big competitions as Kusocinski, Notturna and the dual meets against Great Britain and France. She was runnerup at both the Universiade and Olympic Day, but was badly defeated at her major meeting, the European Cup final. She ran 11.4 or faster eight times to bring her career total to 12 to rank second in European history, (behind Szewinska who has 35 such marks!). She was 2:0 over Balogh and 1:1 with Telliez. She was ranked 5th in 1969.

Runnerup in the Australian Championships, the 19 year old sprinter defeated Boyle at the Aussie trials for the Commonwealth Games - but at the Edinburgh stadium the result was reversed - and also Annum slipped in ahead. She was the winner of many domestic clashes and had some fine marks. This is the first time she has been ranked.

The blonde Hungarian scored only one big win against Czechoslovakia and Poland, but she was third at the Universiade and in the European Cup final. On other occasions she sometimes found several runners ahead of her at the finish line, (5th vs Great Britain/Rumania). Her times were inferior to Cobian, but she defeated the Cuban 1:0 to gain the number 9 spot. This is her first ranking for the 100.

The star of Central America is fading. The 29 year old Cuban won the Central American Championships in Panama and the Rumanian International but was well beaten at the Universiade and was unable to repeat her fine clockings in Europe. Cobian, however, was unbeaten after the Universiade. She has run 11.3/11.4 fourteen times up to 1970. She was ranked 9th last year, 8th in 1968, 5th in 1967, 5th in 1965 and 5th in 1964.

11. SYLVIANE TELLIEZ (FRANCE). Best mark of 11.4 (2nd EC of at Berlin; won Mem Mericamp (11.5) and French chmps (11.6).

12. (Tie) BARBARA FERRELL (USA). Best mark 10.4y (1st Sacramento, June 13); was 3rd at AAU Chmps (10.4y).

12. (Tie) HELENA KERNER (POLAND). Best time 11.4 (heat, Polish Chmps); won EC sf at Bucharest (11.7) & Eur. Jr. Chmps (12.0).

12. (Tie) VALERIE PEAT (GREAT BRITAIN). Best mark 11.4 (3rd, ECsf Berlin); 4th in CG final (11.3w).

12. (Tie) ANITA NEIL (GREAT BRITAIN). Beat mark 11.5 (1st vs Pol); won WAAA Chmps (11.6) & vs Rum/Hun (11.6).

- 16. (Tie) MATTELINE RENDER (USA). Best time 11.4 (2nd, Moscow, July 26); 5th AAU Chmps (10.5y).
- 16. (Tie) HEIDE ROSENDAHL (WEST GERMANY). Best mark 11.4 (3rd GFR Chmps).
- 16. (Tie) ELFGARD SCHITTENHELM (WEST GERMANY). Best mark 11.4 (2nd GFR Chmps).
- 19. (Tie) STEPHANIE BERTO (CANADA). Best mark 11.5 (1st Victoria, June 12); won Can CG tryouts (11.5).
- 19. (Tie) CLAUDIE VON STRAATEN (SOUTH AFRICA). Best mark 11.4 (1st Pretoria, March 17); won SA Chmps (11.6).

200 METERS/220 YARDS

20	0 M	ETERS	/220 YARDS	
	OTT	CITTO	(DEDIENTE OF CUT	NA)
	23.2 22.1 22.1	2y (1) 7y (1) 7yw (1) 6v (1)	Mt SAC Rel WR, Portland Calif Chmps WR, AAU Chmp h AAU Chmps final Paris WR, Munich	25/4 13/6 21/6 3/7
	22.1 23.0 22.1 23.1	+yw (1) 0 (1) 4 (1) 1 (1)	AAU Chmps fina Paris WR, Munich Innsbruck	1 4/7 8/7 12/7 14/7
2.		ATE MEI	SSNER (EAST GERM	ANY)
	23.2 22.5 23.5 23.5 23.5 23.5 23.5	2 (1) 8 (1) 7 (1) 5 (1) 7 (1) 1 (1) 7 (1)	Mem Mericamp GDR Chmps sf GDR Chmps final vs GB ECsf Berlin EC final Universiade vs SU/Pol	21/6 4/7 1 4/7 10/7 2/8 22/8 6/9 27/9
<u>3.</u>		CENE DO	ILE (HUSIKALITA)	
	22.9 23.3 23.3	()	Aus Chmps Melbourne CG sf CG final	8/2 15/3 17/3 22/7 22/7
4.			G (UNITED STATES)	
	23.6 23.6	7y (2) 5yw (1) 5 (2) 2 (1) 5 (1) + (1)	Paris vs GFR	25/4 1/7 8/7 15/7 24/7 5/8
<u>5•</u>			(GHANA)	
_	23.2	y (1) (1) w (2) w (2)	CG sf	24/4 3/7 22/7 22/7
6.	21. 2	(2)		
<u>7•</u>	INGR	ID MICK	LER (WEST GERMAN	Y)
	23.3 23.3 23.6	(2) (2) (1)	EC final GFR Pent Chmp GFR team Chmp	22/8 13/9 19/9
8.			GH (HUNGARY)	
	23.4 23.6 23.6 23.6 23.3 23.3 23.2 23.6	(1) (2) (1) (1) (1) (3) (2) (1)	Nepszava Cup Kusocinski Mem vs Pol/Cze ECsf Herford Hung Chmps EC final Universiade vs Rum/GB	14/6 20/6 28/6 2/8 9/8 22/8 6/9 18/9
		A VAN D		-
	23.7 22.90 23.3 24.1 23.4 23.5	(1) (1) (1) (4) (3) (3)	vs GB Kusocinski vs France Zurich "A" EC sf Berlin Universiade	17/5 20/6 28/6 3/7 2/8 6/9

Unbeaten, but how! Her closest runner-up, Mavis Laing at Walnut, was half a second back. With three sub-23 second marks she equals Szewinska, Ferrell and Boyle at the absolute top, but she also ran 22.4y and 22.7y with not too strong winds. A fantastic season with two more world records. How did it feel to run a 200 against Chi? "I was shocked", said Rita Jahn the West German champion. Chi's start earned her the ultimate compliment from the German press, "She has the start of Armin Harry". Chi was ranked third in 1969.

Unbeaten, an immaculate record for the powerful GDR sprinter. Renate won the 200 at the Berlin EC semi-final, at the EC final and at the Universiade. She now has eight 23.2 or faster clockings, more than anyone outside Szewinska (14). She missonly the world record that would have made the selection between her and Chi more difficult. Of the 200 Renate says, "It is much more difficult to better the 200m record than to break the 11.0 100 meters barrier". Meissner was ranked 6th last year.

Outside the heat at Edinburgh, she was undefeated. She contested this event a few more times than the 100. The Commonwealth Games sprint queen won both major titles she tried for: the Commonwealth Games and the Australian Championships. She defeated Annum, Critchley and Golden. Boyle was ranked 7th last year and 2nd in 1968.

Mavis revealed herself as a 400m specialist, but for lack of good sprinters she ran this distance with the US squad in Europe and won all three dual meets vs West Germany, the Soviet Union and Rumania. She lost only to Chi (twice), won the US girls (junior) championship ahead of Fergerson and last year's surprise Pam Greene. Her fourth place ranking at the end of only her first international competition must be considered as a really fine achievement. This is her first ranking.

At the domestic track of Africa she ran only 24.6y, but at Zurich's Letzigruna where she was wrongly seeded into the "B" race, she smashed the Black Africa best with 23.6. She had even fewer competitions over this distance than did Laing. During the wind festival at Meadowbank she showed real potential and her two 0.1 losses to Boyle at Ediburgh are more significant than her listing place at the top of the third dozen of the world. She is ranked for the first time.

Another new name for the books. Won a major competition when she gained the WAAA title, then had a second place vs GDR, and in the European Cup semi-final she lost to Meissner but was ahead of van den Berg and Telliez; this all together with a new British record made her 1:2 loss to Neufville forgettable. She would perhaps have reached a higher ranking, but the 21 year old bank clerk from Bristol suffered a leg injury and missed some international appointments during the last two months of the season. She is ranked for the first time.

In strict terms of ranking, Mickler competed too few times over 200m to be ranked, but she had two high calibre races gaining a second in the EC final behind Meissner and winning the GFR team title. Then she sped to a 23.3 clocking while on her way to scoring 5289 points in the pentathlon and she could not be left out. This is the Olympic pentathlon champion's first ranking for 200 meters.

Some major achievements for this busy Hungarian, frequently referred to in the past as strictly a domestic runner. Eight times she ran 23.6 or better, (plus one windy mark). A tough fighter when competing for her team she won the Cze/Pol and Rum/GB matches and placed second at both the Universiade and Kusocinski and finished head-to-head with Mickler at the EC final. Beat Golden 2:0. This is the first time Balogh has been ranked in the 200.

The Dutch sprinter had major wins, (vs GB, vs France and at Kusocinski) along with major defeats, (4½ in Zurich, 3rd at Universiade and in the EC semi final). She was less scintillating than in the 100. Scored a 1:0 over Balogh who is ranked higher, but was more erratic. Beat Telliez 2:1. Ranked 5½ in 1969.

10. HELEN GOLDEN (GREAT BRITAIN)

24.2	(1)	British Gms	13/6
24.4	(3)	vs GDR	10/7
23.5w	(4)	CG sf	22/7
23.4w	(4)	CG final	22/7
23.7	(4)	EC final	22/8
23.7	(1)	Eur Jr Chmp h	13/9
24.3	(1)	Eur Jr Chmp f	13/9
24.3	(4)	vs Rum/Hun	18/9

According to Cliff Temple, Helen Golden should be awarded with the title of "Miss Resilience" 1970. She opened the season on April 18th and competed week after week until the end of September. Finally on September 13 she gave the writers of headlines the chance they had been waiting for for so long to write "Gold for Golden" when she won the European Junior title. Only 17 years old she ran a tough schedule at the Commonwealth Games with seven races in eight days. Defeated Critchley and Neufville at the British Games and downed Australia's Lamy and Hoffman at Edinburgh. Ranked for the first time.

11. (Tie) MIGUELINA COBIAN (CUBA). Best mark 23.5 (1st, CAC Games); won Cuban Chmps (23.7) & Rum Int Chmp (23.9).

11. (Tie) JENNIFER LAMY (AUSTRALIA). Best mark 23.4 (1st, Sydney, Feb 2); was 64 CG (23.6w).

11. (Tie) SYLVIANE TELLIEZ (FRANCE). Best mark 23.5 (4th, EC sf at Berlin); won Zurich "A" race 23.8 & French Chmps (23.6).

14. (Tie) HEIDE ROSENDAHL (WEST GERMANY). Best mark 23.1 (GFR pentathlon championships).

14. (Tie) CLAUDIE VAN STRAATEN (SOUTH AFRICA). Best mark 23.5 (1st, Pretoria, Oct 3); won RSA Chmps (23.3w).

16. (Tie) WILLIOMAE FERGERSON (UNITED STATES). Best mark 23.8yw(2nd AAU Chmps); was 2nd AAU Jr Chmps (23.7yw)

16. (Tie) CHRISTINE HEINRICH (EAST GERMANY). Best mark 23.4 (2nd vs SU/Pol); was 2nd GDR Chmps (23.8).

16. (Tie) MARION HOFFMAN (AUSTRALIA). Best mark 23.3 (2nd Aus Chmps); was 7th CG (23.7w).

16. (Tie) URSZULA JOZWIK (POLAND). Best mark 23.6 (5th vs GDR/SU); won Polish Chmps (23.8) & vs GB (23.9).

16. (Tie) MARILYN NEUFVILLE (JAMAICA). Best mark 23.6 (1st Edinburgh, May 2); won at Chiswick June 6 (23.6w).











SYKORA

NIKOLIC

LUNDGREN

GOVONI

400 METERS/440 YARDS

1.	MARILY	NEU NEU	FVILLE (JAMAICA)	
	54.8	(1)	vs GDR indoor	21/2
	53.0	(1)	Eur Ind Chmps	14/3
	52.0	(1)	London (Dbt St)	30/5
	52.6	(1)	WAAA Chmps	20/6
	52.7	(1)	Stockholm	1/7
	52.3	(1)	Istaf	4/7
	51.0	(1)	WR, OG	23/7
	54.7	(7)	Coca-cola	5/9

2. CHI CHENG (REPUBLIC OF CHINA)

_	AND DESCRIPTION OF THE PERSON NAMED IN			
	53.4y	(1)	Calif Rel	23/5
	52.6y	(1)	Compton Inv	6/6
	52.5у	(1)	Orange Inv	20/6
	52.6	(7)	Stockholm	29/7

3. KATHY HAMMOND (UNITED STATES)

55.2y 56.7y	(1) (4)	AAU Ind Chmps Calif Rel	27/2 23/5
55.3y	(3)	Compton Inv	6/6
54.0y	(4)	AAU Chmps	4/7
53.1	(3)	vs GFR	16/7
54.8	(2)	vs USSR	23/7
52.4	(1)	Moscow	26/7
53.1	(1)	vs Rum	6/8
53.1	(1)	Cologne	11/8
53.2	(1)	Malmo	19/8
53.1	(1)	Skra meet	3/9

4. HELGA FISCHER (EAST GERMANY)

54.3	(2)	Olym Day "B"	17/6
52.8	(1)	GDR Chmps h	3/7
52.9	(2)	GDR Chmps final	4/7
53.5	(1)	vs GB	11/7
52.8	(2)	EC sf Berlin	2/8
53.2	(1)	EC final	22/8

Although she competed in several meetings against first class opponents, such as the European Indoor Championships, the Commonwealth Games and the WAAA Championships, Marilyn remained undefeated. Her world record improvement by 0.7 at the Meadowbank tartan seems to be the second most impressive world record beating of 1970, just behind Chi's 100y mark. She also cancelled that "toublesome" 51.2 by North Korea's Sin Kim Dan and must be defined as THE newcomer of the year since she was still over 57 seconds as late as August 1969. Neufville is ranked here for the first time.

Also unbeaten during the season, the Taiwan representative scored an impressive 4:0 over Hammond before her European tour and accomplished some distinguished performances, notably a 52.5y relay leg the very day after setting a US all comers record with the same clocking in the individual race, just one tenth off the world record. Paradoxically, one can say that Chi impressed in this event more for what she could do in the future than for what she actually did. She is ranked for the first time in the 400.

With a series of defeats in early season meets plus a 4th in the AAU, a 3rd vs GFR and a 2nd against the Soviet Union she seems to be overestimated by this high ranking. But look at her victorious road after Leningrad where she beat, for example Frese and Besson with a clear margin; look to her scores (Besson 1:0, Lundgren 2:0, Frese 1:1 and consider the fact that Kathy - still at age 19 - has 22 marks under 54 seconds! Hammond was ranked 2nd last year, 10th in 1968 and 5th in 1967.

Rankings number 4-5-6 were very hard to determine. As late as June 7th this GDR girl was still running around 56 seconds and no one had heard of her last year. Although she entered only five first class events during the season, Helga improved to 52.8 and gained the gold medal in a hard European Cup final. Curiously, she won only once over teammate Monika Zehrt scoring 1:2. Her EC victory gave her this ranking. She was not ranked previously.

WORLD RANKINGS (Continued)					
5. CHRISTEL FRESE (WEST GERMANY)	Very strong from a chronometrical point of view with seven marks under 53 seconds				
53.1 (2) Eur Ind Chmps 14 54.3 (2) WAAA Chmps 20 53.7 (2) Istaf 4 52.7 (1) vs USA 16 53.5 (1) EC sf Herford 2 53.5 (2) Cologne 11 52.6 (1) GFR Chmps 8 53.5 (2) EC final 22 52.4 (1) Bonn 11 52.5 (1) Athens 24	11 July against the United States when she defeated Laing and Hammond. She opened her long season by defeating Besson for 2nd place at the European Indoor Champion-ships and closed with two fast times in cold weather in late October. Beat Besson 1:0 and Lundgren 4:0. Christel was ranked 9th last year.				
52.5 (1) Athens 24	10				
53.6 (3) Eur Ind Chmps 14 52.8 (1) vs Hol 28 52.6 (1) Notturne 1 52.6 (1) Zurich 3 53.9 (2) French Chmps 19 52.7 (1) EC sf Berlin 2 53.5 (2) Skra meet 3	final and two big night meetings at Zurich and Milan, but overall she also had some weak points as her loss in the French Championships indicates and a general fading in the second half of the season. She defeated Lundgren 4:0 and was 1:0 over Sykora and Fischer. Besson was ranked 4th last year and 1st in 1968.				
7. MONIKA ZEHRT (EAST GERMANY)	Her very good competitive record, including only one defeat (by Fischer) and her				
54.3 (1) Olym Day "A" 17, 53.2 (2) GDR Chmps h 3, 52.9 (1) GDR Chmps final 4, 54.1 (2) vs GB 11, 54.0 (1) Eur Jr Chmps 12, 53.6 (1) vs SU/Pol 27,	and the Eriurt triangular should have given her a higher placing - if only her times had been adequate and she was under 54 seconds only three times - although still much better than her 55.3 personal best last year. She is ranked for the first time.				
8. KARIN LUNDGREN (SWEDEN)	Really the globetrotter of the event, Karin met nearly all of the top ten ranked				
53.8 (4) Eur In Chmps 14, 53.2 (1) Zauli Mem 16, 53.9 (1) Mem Mericamp 21, 55.4 (2) Notturne 1, 52.8 (2) Zurich 3, 54.1 (4) Istaf 4, 54.4 (3) Cologne 11, 55.4 (1) Swe Chmps 15, 53.6 (2) Malmo 19, 53.2 (1) vs Nor/Can 19,	sae had good scores against Govoni 4:0, Sykora 1:0, but her Zauli and Mericamp Mem wins were offset by her 4th places at Zurich and the European Indoor Champion- ships. Lundgren was ranked 7th last year and 3rd in 1967.				
9. MAVIS LAING (UNITED STATES)	When Mavis left the USA for her European tour, this talented youngster had high				
52.8 (2) vs GFR 16	1 ant AAU win, but team necessities prevented her from competing in a sufficient number of 400m events. Although she heat Hammond 3:1, she did more over 200m from				
54.8 (5) EC sf Buchar 2	and 5 at bucharest semilial diminished her chances. Brown, the 11 ranked athlete, had a faster time but less opportunities to compete. Sykora was ranked 5 last year.				
11. SANDRA BROWN (AUSTRALIA). Best mark 52.4 (1st, Aus Chmps); was 2nd at CG (53.6).					
12. (Tie) JUDITH AYAA (UGANDA). Be	t mark 52.8 (heat, CG); won East African Chmps (54.0); 3rd CG (53.7).				
12. (Tie) DONATA GOVONI (ITALY). Best mark 53.2 (1st ECsf, Bucharest).					
14. (Tie) INGE ECKHOFF (WEST GERMA	Y). Best mark 53.1 (2nd, GFR Chmps); won Munich meet July 12 (53.3).				
14. (Tie) CARMEN TRUSTE (CUBA). Best mark 52.5 (1st CAC Games); won Cuba Chmps (54.7); 2nd Universiade (53.5).					
14. (Tie) VYERA POPKOVA (SOVIET UNION). Best mark 53.4 (2nd EC sf Bucharest); won vs US (54.1) & SU Chmps (54.0).					
17. (Tie) ANNA BOLTMAN (SOUTH AFRI	A). Best mark 53.7 (1st Pretoria, March 20); won RSA Chmps (54.5).				
	RMANY). Best mark 53.0 (3rd GDR Chmps).				
17. (Tie) USCHI MEYER (SWITZERLAND). Best mark 53.6 (3rd Zurich meet).					

800 METERS/880 YARDS

1. GUNHILD HOFFMEISTER (EAST GERMANY)	Unbeaten during the season, the threadlike East Germany specialist won the Univ-
2:08.8 (1) Berlin indoor 1/3	ersiade title with the best time of the year; defeated Burneleit twice and Sykora
2:02.7 (1) GDR Chmps 5/7	once. Because she was selected for the 1500 in the European Cup final, she did
2:01.8 (1) Universiade 6/9	not get to meet Hildegard Janze, but twice ran faster times than Janze. She im-
2:06.2 (1) vs Bul/Fin 16/9	proved four seconds over last year and was in good shape at the right time for
2.00.2 (1) AB DUT/1.11 10/ à	the Universiade. This is the first time Hoffmeister has been ranked

17. (Tie) JARVIS SCOTT (UNITED STATES). Best mark 53.4y (2nd AAU Chmps).

2.	HILDEGA	RD JA	NZE (WEST GERMA	MY)
	2:09.5	(8)	Eur Ind Chmp	15/3
	2:05.8	(4)	Istaf	4/7
	2:04.6	(1)	vs USA	15/7
	2:04.1	(1)	EC sf Herford	2/8
	2:02.8	(1)	GFR Chmps	9/8
	2:04.9	(1)	EC final	22/8

	(,)	TOOKE	1//
2:04.6	(1)	vs USA	15/7
2:04.1	(1)	EC sf Herford	2/8
2:02.8	(1)	GFR Chmps	9/8
2:04.9	(1)	EC final	22/8

3.	MARIA	SYKORA	(AUSTRIA)		
	2.00 ((1)	771	T . 3	CTI.

2:07.0	(1)	Eur Ind Chmp	15/3
2:05.5	(2)	Olympic Day	17/6
2:07.9	(5)	Stockholm	2/7
2:04.7	(1)	Universiade h	5/9
2:01.9	(2)	Universiade f	6/9

4. VERA NIKOLIC (YUGOSLAVIA)

2:05.7	(5)	Hanzekovic Mem	7/6
2:04.8	(1)	Belgrade	10/6
2:07.9	(2)	Copenhagen	30/6
2:04.8	(1)	Stockholm	2/7
2:02.2	(1)	Istaf	4/7
2:04.9	(1)	vs Italy	19/7
2:05.2	(2)	EC sf Herford	2/8
2:02.3	(1)	Balkan Games	14/8
2:04.1	(5)	Universiade	6/9
2:05.4	(1)	Yug Chmps	13/9
2:07.6	(2)	Zagreb	30/9

The blonde GFR runner emerged three years ago but failed to perform at predicted levels until last July. From this moment until the end of August she did not lose any races including a win in the tough European Cup semi-final against a hard field including Niklic and Nenzell, then beating Carey and Wieck in the Bud-apest final. But she had only one world class time. Ranked for the first time.

Perhaps the most interesting prospect in this event in Europe. The bronze medalist from the 400m in Athens showed great possibilities here; in four top races she won the European Indoor title, was 2nd at the Universiade and lost heavily at Stockholm. She beat Silai, Burneleit, Keizer, Janze and Damm-Olesen all 1:0, tied with Nikolic 1:1 and lost to Wieck, Stirling and Hoffmeister O:1. Her second place at the Universiade gives her the #3 ranking and we consider her the best of the tightest group ever ranked in this event (up to 11th place). This is her first ranking.

Vera's all-time record is quite impressive; when she ran her heat in Turin in 2:04.3 on September 5, it was her 50th race under 2:07 with 36 under 2:05, (second best in this respect behind Silai who has 20 sub 2:05 performances). Competitively speaking, it was the same old controversial Vera with many good wins and then again many defeats such as 5^{th} places in Zagreb and the Universiade. Vera was ranked 5^{th} last year, 2nd in 1968, 3rd in 1967 and 1st in 1966.



BURNELEIT (Tony Duffy)



CAREY



KEIZER



JANZE



MERTEN

5. ILEANA SILAI (RUMANIA)

2:04.2	(1)	Rosicky Men	23/6
2:03.8	(1)	EC sf Buchar	2/8
2:03.3	(1)	vs USA	5/8
2:02.5	(2)	Balkan Games	14/8
2:04.6	(1)	Rum Chmps	30/8
2:02.6	(2)	Universiade h	5/9
2:02.6	(4)	Universiade f	6/9
2:03.6	(1)	Rum Int Chmps	12/9
2:04.4	(2)	vs GB/Hun	18/9

TITA VETVED (HOTTAND)

•	LLUA KE	TZÆR	(HOLLIAND)	
	2:07.7	(4)	Eur Ind Chmps	15/3
	2:08.9	(3)	Rosicky Mem	23/6
	2:06.0	(1)	vs France	28/6
	2:04.6	(1)	Zurich	3/7
	2:03.7	(1)	EC sf Berlin	2/8
	2:04.6	(1)	Cologne	11/8
	2:03.6	(1)	Arnhem	2/9
	2:05.6	(3)	Rum Int Chmps	12/9

7. SHETLA CAREY (GREAT BRITAIN)

DIDTTL	ORIGIT	(CILLIA DICETATION)
2:07.8	(1) (1)	Edinburgh 2/5 vs Holland 17/5
2:04.3	(2)	Hanzekovic Mem 7/6
2:03.6	(1)	WAAA Chmps 20/6
2:05.4	(3)	vs GDR 10/7
2:04.7	(1)	CG heat 24/7
2:18.5	(8)	OG final 25/7
2:03.8	(2)	EC sf Berlin 2/8
2:05.3	(2)	EC final 22/8
2:05.5	(1)	vs Poland 13/9

Didn't seem to miss her fame as a pacesetter and added three more clockings to her previous five under 2:03. She won three big races, (Bucharest EC semifinal, Rumanian International Championships and vs USA), but was only 4th at Turin. However, she beat Keizer 2:0, Wieck 1:0 and has nine times under 2:05 and excellent average time. Silai was ranked 3rd in 1969 and 3rd in 1968.

Although Ilja did better over 1500 meters, her EC semifinal win over Carey, Wieck and Damm-Olesen gave her this ranking in a season which was not free from defeats as she lost the Rosicky Memorial and the Rumanian International Championships, both times to Silai. Keizer was not previously ranked in the 800.

Her misfortune at the Commonwealth Games final where she fell after being in good position prevented her from possibly being ranked much higher. Her WAAA title and her win over Poland gave her the seventh ranking - the same as she had last year. She beat Wieck 2:1 and was ranked as the best Britain by their NUTS group of statisticians. Ranked 7th in 1968.

8. BARBARA WIECK (EAST GERMANY)

2:08.7	(1) (1)	Narodna Olympic Day	30/5 17/6
2:03.3	(2)	GDR Chmps	5/7
2:04.8	(1)	vs GB	10/7
2:04.1	(3)	EC sf Berlin	2/8
2:05.4	(3)	EC final	22/8
2:03.7	(2)	Rum Int Chmps	12/9
2:05.1	(2)	vs Pol/SU	27/9

Barbara won comfortably in the Olympic Day competition and won against Great Britain and scored 1:0 against Sykora, Damm-Olesen and Burneleit, but she had only two marks under 2:05 and could not be ranked higher as she also failed in some important competitions. She was ranked 6th last year.

9. KARIN BURNELEIT (EAST GERMANY)

2:04.4	(7)	Berlin	7/6
2:03.4		GDR Chmps	5/7
2:02.2		Universiade h	
2:02.2	(3)	Universiade f	6/9
2:06.2	(1)	GDR Team Chmps	19/9
2:06.1	(1)	Sochi meet	4/10

Tempo races are Karin's specialty; but only at Sochi in October did she score a major win. Her third places at Turin and the GDR Championships as well as the responsibility for the fast times in most of her races where she took part give her this ranking spot. She runs so regularly that, for example, she ran the same time, 2:02.2, in her heat and the final at the Universiade, in spite of the different conditions. She is ranked for the first time here.

10. ROSEMARY STIRLING (GREAT BRITAIN)

2:06.5 2:10.4 2:05.4 2:07.2 2:05.9 2:04.9 2:06.2	(1) (2) (1) (4) (2) (2) (1)	Cosford ind Edinburgh Scott Chmps WAAA Chmps h Stockholm CG heat CG final vs Hun/Rum	31/1 2/5 5/6 19/6 2/7 24/7 25/7
2:04.2	(1)	vs Hun/Rum	18/9

One win over Silai, another over Damm-Olesen and the Commonwealth Games title raised her from a low position on the world list to ranking honors. Damm-Olesen, ranked 11th, had better marks but was more erratic. Stirling has not been previously ranked.

11. ANNELISE DAMM-OLESEN (DENMARK). Best mark 2:04.1 (1st, Sundsvall, Aug 5); won Malmo (2:04.3) and Zagreb (2:06.7).

12.(Tie) ANNAMARIA NENZELL (SWEDEN). Best mark 2:03.5 (2nd, Istaf); won Swedish Chmps (2:04.7).

12. (Tie) CHERYL TOUSSAINF (UNITED STATES). Best mark 2:05.1y (1st, AAU Chmps); won vs USSR (2:05.6).

14. MARTA VELEKET (HUNGARY). Best mark 2:03.3 (1st vs Pol/Cze); won Hanzekovic Memorial (2:03.9).

15. DANUTA WIERZBOWSKA (POLAND). Best mark 2:03.7 (2nd vs Hun/Cze); won Polish chmps (2:05.8).

16. NADYA KOLYESNIKOVA (USSR). Best mark 2:04.1 (vs GDR/Pol); 2nd USSR Chmps (2:07.0).

17. WALTRAUD POHLAND (EAST GERMANY). Best mark 2:04.4 (3rd, Hanzekovic Memorial); won European Jr Chmps (2:05.2).

18. (Tie) FRANCIE JOHNSON (UNITED STATES). Best mark 2:05.3y (2nd, AAU Chmps).

18. (Tie) MAGDOLNA KULCSAR (HUNGARY). Best mark 2:04.7 (3rd vs GB/Rum); won Hungarian Chmps (2:08.8).

18. (Tie) CHERYL PEASLEY (AUSTRALIA). Best mark 2:05.0 (heat, CG); won Australian chmps (2:05.6), 3rd CG final (2:06.3).









RIDLEY (Tony Duffy)

PIGNI (Athletisme)

TITTEL (Tony Duffy)

SORIIM (Guy Mattsson)

LARRIEU (Jeff Johnson)

1500 METERS/ONE MILE

PAOLI PI	EGNI	(ITALY)	
		Warsaw Mem Poli	1/5
4:32.2m	(1)	Mem Zaulid	16/5
4:14.3	(1)	Notturna	1/7
4:20.0 4:25.5	(1) (1)	vs Yug EC sf Buchrst	19/7
	4:19.0 4:21.4 4:32.2m 4:17.5 4:14.3 4:16.8 4:20.0	4:19.0 (1) 4:21.4 (1) 4:32.2m (1) 4:17.5 (1) 4:14.3 (1) 4:16.8 (1) 4:20.0 (1)	4:21.4 (1) Mem Poli 4:32.2m (1) Mem Zaulid 4:17.5 (1) Olympic Day 4:14.3 (1) Notturna 4:16.8 (1) Ita Chmps 4:20.0 (1) vs Yug

2.

5/2 570			
GUNHILD	HOFF	MEISTER (EAST	GERMANY)
4:22.3 4:21.0 4:20.2 4:20.0 4:21.6 4:16.0 4:15.8 4:16.5 4:20.8	(1) (2) (1) (1) (2) (1) (1) (1) (2) (4)	GDR Ind Chmps Warsaw Narodna Priz Pravda Olympic Day GDR Chmps vs GB EC sf Berlin EC final vs SU/Pol	15/2 1/5 31/5 11/6 17/6 3/7 11/7 2/8 22/8 27/9

The only surviving girl from the famous Athens "trio" was really underestimated in almost every voting of the year, yet the fact remains she had an undefeated season, (cut short in August for reasons of maternity), and won not only her usual "tempo races" but developed into a good tactician as shown by her win over Bragina at the EC semi final. Paoli defeated Hoffmeister 2:0 and Keizer 2:0. The definition of Paoli as an excellent pace-runner with tactical troubles seems after this - even brief - season really obsolete. Pigni was ranked second last year.

) Gunhild didn't have the super fast times during the season but she won many big competitions such as her national title and the dual meet against GB and was runner-up in the Europan Cup final. She also scored 2:0 over Ridley and 2:1 over both Burneleit and Bragina. Even though she faded greatly at the big SU/ Poland triangular, it was only after a long, tough season of many 800's and 1500's. Hoffmeister was not previously ranked.

3. ILJA KEIZER (HOLLAND) Ilja failed to win any major races and was badly beaten at Warsaw (6th) and in Milan (Notturne), but she scored 2:0 over Tittle and this gave her the necessary 4:26.4 (6) 1/5 Warsaw credentials for this third spot ranking. Generally speaking, after Pigni it is 1/7 4:19.4 (3) Notturne difficult to find other outstanding athletes in this specialty. Keizer was rank-6/8 4:16.6 (1) Oslo ed sixth last year in this event. 19/8 4:15.0 (1)Arnhem 26/8 4:20.3 (1) Sittard 4:13.0 (1) Bonn 29/8 4. ELLEN TITTEL (WEST GERMANY) Perhaps the biggest improvement at high level in this event during the year goes to the blonde from West Germany. She improved from a 4:28.5 mark in 1969 and show-(4) 1/7 4:19.9 Notturna ed real spirit in some of her races. After losing to teammate Merten in the USA 4:17.2 (2) vs USA 16/7 dual, she ended the year with a 3:1 advantage. She scored an important win in the 8/8 4:13.1 (1) GFR Chmps EC final over Hoffmeister, Bragina and Ridley won her this spot in the ranking 22/8 4:16.3 (1) EC final list. She was not previously ranked. 29/8 4:13.0 (2) Bonn 5. LYUDMILA BRAGINA (SOVIET UNION) One of the first women to dedicate herself to running this distance, the veteran from Krasnodar leads the short history of the event now with 12 marks under 4:20. 4:20.9 (2) Prix Pravda 11/6 (Pigni has 11, Maria Gommers 10). Her 1970 season was not quite as good as the 4:23.9 (1)3/7 Znamenski 1969 season, but she still won her national title, the Znamenski meet and the dual 4:16.8 vs USA 23/7 (1) against the USA. Debits showed she lost at Erfurt and was 3rd in the EC final after 4:19.5 (1) Moscow 26/7 losing a tactical race to Pigni at Bucharest. Nevertheless, she and Pangelova are 2/8 4:26.1 (2) EC sf Buchrst the only two Soviet runners placed in the first ten in this event and Bragina leads 22/8 4:17.2 (3) EC final Pangelova 3:1 win-loss total. She was ranked fourth last year. 14/9 4:18.4 (1)SU Chmps 4:13.4 (2) vs GDR/Pol 26/9 6. TAMARA PANGELOVA (SOVIET UNION) After years of mediocrity, Tamara Dunaysakaya got married and as Pangelova finds now a place in ranking due essentially to her win and her time at the Erfurt triangular. 4:24.3 (1) Kusocinski 19/6 Tamara beat Burneleit 1:0 and collected second places against the USA and in her na-4:24.2 (1) Znamenski "B" 3/7 tionsal championships to rate the ranking. This is her first time in the rankings 4:20.6 23/7 (2) vs USA and she did not appear last year. 14/8 SU Chmpa 4:21.4 (2) 4:13.4 (1) vs GDR/Pol 26/9 4:22.8 (1) SU Army Chmps 22/10 7. KARIN BURNELEIT (EAST GERMANY) Although Karin is the leader of the world list with the best 1970 time (4:12.2), she won only one major race (vs Bul/Fin), and lost the national title and was third 4:20.4 (2) 31/5 Narodna at Erfurt in the big triangular (SU-Pol-GDR). She made a brilliant comeback after 10/6 4:14.2 (1) Erfurt a year of absence from the track moving up to the 1500 and turning in four clock-3/7 1/8 4:16.1 GDR Chmps (2)ings under 4:15 without an impressive array of victories. In ranking terms this 4:12.2 (1) Berlin simply means that Karin has to be placed at the bottom of the leading group of 4:16.5 (1) UISP Milano 8/9 runners. She was not previously ranked. 4:13.7 (1) vs Fin/Bul 15/9 4:14.0 (3) vs SU/Pol 26/9 4:18.7 (1)Sochi meet 4/10 8. RITA RIDLEY (GREAT BRITAIN) The Commonwealth Games champion and the winner of the WAAA title, Rita leads the "second division" in the 1500; despite losing to Carey 0:1, she is the best Brit-4:22.3 17/5 (1)vs Holland on. A win over Merten gave her her 8th place ranking ahead of the GFE blonde. Rita 20/6 4:15.4 (1) WAAA Chmps was also ranked 8th last year. 4:18.8 (1) **CGames** 23/7 4:17.3 (2) EC sf Berlin 2/8 4:19.8 (4) EC final 22/8 12/9 4:17.8 (1)vs Poland 4:22.1 (2) vs Hun/Rum 19/9 9. CHRISTA MERTEN (WEST GERMANY) Another West German newcomer (4:26.1 last year), Christa won the USA dual meet and her European Cup semifinal, but she lost the national title and was then 4:24.0 7/5 (2) Poli Mem caught by the fast rising countrywoman, Tittel. This is the first ranking for 4:46.9m (5) 16/5 Zsula Mem Merten. 20/6 4:16.0 WAAA Chmps (2) 1/7 4:20.8 (5) Notturna 4:16.8 (1)vs USA 16/7 2/8 4:20.0 (1) EC sf Herfrd 8/8 GFR Chmps 4:17.6 (2) 10. NORINE BRAITHWAITE (GREAT BRITAIN) No major wins to note for this promising newcomer and she is still a little far from world class standards. Defeated Page 2:1 and didn't meet Carey, who com-4:23.4 6/6 (1)Blackburn peted too few times in this event to rate a higher ranking. This is Braith-4:16.8 (3) WAAA Chmps 20/6 waite's first ranking.

11. (Tie) SHEILA CAREY (GREAT BRITAIN). Best mark 4:17.6 (2nd Notturnna); won Hun/Rum triangular (4:20.8).

- <u>ll. (Tie) ANNEKE DE LANGE (HOLLAND)</u>. Best mark 4:17.9 (3rd EC of Berlin); won vo France (4:24.6).
- 11. (Tie) JOAN PAGE (GREAT BRITAIN). Best mark 4:17.6 (41 WAAA Chmps); second at Commonwealth Games (4:19.0).
- 11. (Tie) WENCHE SOERUM (NORWAY). Best mark 4:18.7 (4th EC of Berlin); won vs Can/Swe (4:20.6).
- 15. NASIMA GIMATOVA (SOVIET UNION). Best mark 4:20.0 (2nd vs USA).

11/7

23/7

(2)

(6)

vs GDR

Com Games

4:21.2

4:22.2

- 16. (Tie) SARDA KLOPFER (WEST GERMANY). Best mark 4:19.0 (3rd GFR Championships).
- 16. (Tie) FRANCIE LARRIEU (UNITED STATES). Best mark 4:17.3 (1st vs Rumania); won AAU Championships (4:20.8).
- 16. (Tie) SARA LIGETKUTI (HUNGARY). Best mark 4:19.0 (2nd USIP Milano); won Hungarian Championships (4:23.1).
- 19. (Tie) ZOFIA KOLAKOWSKA (POLAND). Best mark 4:21.3 (6th Notturna); won vs Hun/Cze (4:24.6).
- 19. (Tie) VERA NIKOLIC (YUGOSLAVIA). Best mark 4:20.4 (1st, Balkan Games).

WORLD RANKINGS (Continued) 100 METER HURDLES

1.	KADIN	BATZED	(FACT	GERMANY)	
	MARLIN	DALKIER	(TAROL	GERMANI	

13.3	(1)	Erfurt	24/5
13.3	(3)	Olympic Day	17/6
13.1	(2)	GDR Chmps	4/7
13.2w	(1)	vs GB	11/7
12.7	(1)	WR, Berlin	26/7
13.0	(1)	Berlin	31/7
13.0	(1)	Amizia Meet	8/8
13.1	(1)	EC final	22/8
13.1	(1)	Skra meet	3/9
12.9	(1)	GDR team Chmp	19/9

2. TEREZA SUKNIEWICZ (POLAND)

13.4 12.8w 12.8 13.0 13.5 12.6w 13.2 13.0 13.2 12.8 12.8	(1) (1) (1) (2) (1) (1) (1) (1) (1)	Zauli Mem Kusocinski heat WR, Kusocinski Istaf EC sf Bucharest Polish Chmps EC final Universiade UISP Milan vs GB Warsaw WReq, Warsaw	16/5 20/6 20/6 4/7 2/8 6/8 22/8 3/9 8/9 12/9 20/9
12.7	(1)	WReq, vs GDR/SU	27/9

3. CHI CHENG (REPUBLIC OF CHINA)

<u>.</u>	OILL OILLIIO		(Amar Orange of Orange of		
	13.3	(1)	Mt SAC Rel	25/	
	13.0w	(1)	San Diego	9/	
	13.3	(1)	Kennedy Games	30/	
	13.2	(1)	Portland	13/	
	13.2	(1)	Orange Inv	20/	
	12.9w	(1)	Munich heat	12/	
	12.8	(1)	WReq, Munich	12/	
	13.1	(1)	Innsbruck	14/	
	Carlo Carlo				

4.

TOT	(-1-)	THIS OF GOVE	- 1/ /
PAMELA	KILE	BORN (AUSTRALIA).	
13.3	(2)	Aus. Chmps	11/3
13.3	(1)	Koblena	24/6
13.3	(1)	Notturna	1/7
13.1	(2)	Zurich	3/7
13.3	(2)	Istaf	4/7
13.2	(1)	C Games	23/7
13.2	(2)	Amizia meet	8/8
13.2	(1)	Cologne	11/8
13.1	(1)	Melbourne	18/12

The second "official" season over the new 100m hurdles was a very turbulent one. It was a very tough season with many races and record improvements and a decision as to who should be the number one ranking athlete for 1970 was made only after very close study of the ranking criterea. Balzer, the senior among this year's ranked runners, won the only clash with Sukniewicz on Budapest's dirt track - and that must be the decisive reason even though Karin claimed only one world record to Sukniewicz' three, only three sub-13-sec marks against Tereza's eight. Balzer started slowly and lost twice to teammate Jahns, a newcomer. Interesting to note that Balzer won the "Golden Spike" award from the Czechoslovakian-organized sport Prague by more than 100 votes over Sukniewicz. Karon, the 1964 80mH Olympic champion, was also ranked first last year and in 1964, ranked 4th in 1968, was 2nd in 1967, 3rd in 1966, 4th in 1963, 5th in 1962 and 9th in 1960.

To be honest we must state that the attractive Warsaw student of planning and statistics was fully prepared and ready to run against Balzer on two other occasions. but at the last minute Balzer withdrew for "physical reasons", (at Kusocinski and the triangular against GDR/SU). In spite of this fantastic year of hurdle record breaking, Tereza and her coach, Tadeusz Szczepanski, are certainly not satisfied with her basic speed of 11.7 for 100m and hope to improve for the coming season. Tereza's record was outstanding against tough competitors with scores of 4:0 over Bufanu, 3:0 over Podeswa, 3:1 vs Nowak, and 1:0 over Jahns and Kilborn. She was selected Polish athlete of the year. Previously Sukniewicz was ranked 6th in both 1969 and 1968.

A perfect competition record - unbeaten - and a world best, but no opportunity to meet any of the other top four. Chi had no problem, however, defeating the top American hurdler Pat Johnson three out of three times while Johnson was a tough opponent for many Europeans during the summer which shows Chi's hurdling potential more accurately. Chi was ranked 3rd in 1969 and 1968, 4th in 1966 and 9th in 1965.

The European trip offered to the "Steadiest Star of the Sixties" the opportunity to meet many of the top hurdle specialists. The result was a 4th place ranking, her lowest since her first appearance in the ranking lists in 1961 when she was also ranked fourth. Pam won the Commonwealth Games title then split with her European races winning three and losing three but she defeated Rosendahl 2:1, Nowak 2:0 and Bufanu 2:0. Her domestic position is confirmed by 2:1 vs Caird, even tho the lone loss was the Australian title - but she was not yet recovered from an injury. Kilborn was ranked 2nd in 1969 and 68, 1st in 1967 and 1966, 2nd in 1965, 3rd in 1964, 1st in 1963, 2nd in 1962 and 4th in 1961.



SUKNIEWICZ



STERK



PODESWA



KIT.BORN



BALZER

WETTE DOCEMBAUT (WEST CEDMANY)

HELDE	RUSE	NDARL (WEST GERLE	TIATA
13.4	(2)	Koblens	24/6
13.1	(1)	Zurich	3/7
13.5	(3)	Istaf	4/7
13.1	(1)	vs USA	15/7
13.8	(1)	EC sf Herford	2/8
13.2	(1)	GFR Chmps	9/8
13.1	(1)	GFR pent chmps	12/9

Even though Rosendahl consideres herself first a long jumper, then a pentathlete and the hurdles her "third string", three 13.1 clockings, the win at the Zurich meet and the USA competition plus such good scores as 2:1 over Bach and 1:0 over Johnson, Nowak and Bufanu shows she is also world class in this event. This is her first ranking in the hurdles.

6. PAT JOHNSON (UNITED STATES)

13.3	(2)	Mt SAC Rel	25/4
13.8	(2)	Portland	13/6
13.5	(2)	AAU Chmps	4/7
13.3	(2)	vs GFR	15/7
13.5	(1)	vs SV	24/7
13.4	(1)	vs Rumania	6/8
13.5	(2)	Cologne	11/8
13.5	(2)	Skra meet	3/9

The former Miss Van Wolvelaere started the season slowly and was second in the AAU Championships behind Mamie Rallins, but performed very well during her European tour winning against the Soviet Union and Rumania and defeating Jahns, Bufanu and Nowak and deserves a world ranking position. She was ranked 5th in 1968.

7. TEREZA NOWAK (POLAND)

13.2	(1)	vs Bulgaria	14/6
13.3	(1)	Olympic Day	17/6
13.1	(2)	Kusocinski	20/6
13.7	(1)	vs Hun/Cze	28/6
13.5	(2)	Notturna	1/7
13.3	(3)	Zurich	3/7
13.2w	(2)	Pol Chmps	6/8
13.5	(3)	Skra meet	3/9
13.3	(2)	vs GB	12/9

Two steps back for the experienced Polish veteran who opened the season by whipping Balzer and Sukniewicz, (final scores were 1:1 and 1:3), won the Olympic Day meet, beat Jahns twice and Bufanu three times and the third best Polish hurdler, Zebrowska, 3:1. But Tereza suffered an injury in a fall and was not able to produce fast times later on. She was ranked 5th last year and 10th in 1967.

8. ANNELIESE JAHNS (EAST GERMANY)

13.7	(3)	Erfurt	24/5
13.3	(2)	Olympic Day	17/6
13.1	(1)	GDR Chmps	4/7
13.3w	(2)	vs GB	11/7
12.9	(2)	Berlin	26/7
13.1	(1)	EC sf Berlin	2/8
13.7	(5)	Skra meet	3/9
13.4	(2)	vs Bul/Fin	16/9
13.3	(4)	vs Pol/SU	27/9

At the end of last season, Jahns was just a mediocre performer with a best of 14.1, but by early July she had beaten Balzer twice and run 13.1! She was not able to maintain the pace of this brilliant start and finally faded to a bad 5^{th} place at the important Skra meet. She tied 3:3 with Podeswa. This is her first ranking.

9. BARBEL PODESWA (EAST GERMANY)

13.4	(2)	Erfurt	24/5
13.8	(4)	Olympic Day	17/6
13.3	(3)	GDR Chmps	4/7
13.5	(3)	Berlin	26/7/
13.6	(3)	Amizia meet	8/8
13.4	(2)	Universiade	3/9
13.6	(2)	UISP Milan	8/9
13.3	(1)	vs Bul/Fin	16/9
13.3	(2)	GDR team chmps	19/9
13.0	(2)	vs SU/Pol	27/9

The Athens runner-up was second in both the Universiade and the Erfurt triangular against USSR and Poland, but had only one major win during the year, the triangular against Bulgaria/Finland in Leipzig. She was 1:0 over Bufanu and lost to Nowak O:1. Surely not up to her 1969 level. Podeswa was ranked 4m last year.

10. VALERIA BUFANU (RUMANIA)

13.8	(2)	Zaúli meet	16/5
13.6	(5)	Kusocinski	20/6
13.9	(4)	Notturna	1/7
13.8	(6)	Zurich	3/7
13.6	(2)	EC sf Bucharest	2/8
13.5	(2)	vs USA	6/8
13.5	(1)	Balkan Games	16/8
13.5	(3)	Universiade	3/9
13.4	(1)	Rum Int Champs	12/9
13.5	(1)	vs GB/Hun	18/9
13.0	(1)	vs Poland	3/10
12.9	(1)	Rum pent chmp	10/10

Although she was very brilliant during the final two months of her season, one must remember her poor showings earlier such as 6½ at Kusocinski and Zurich. She was the bronze medalist at the Universiade and won against Poland, (who went without Sukniewicz and Nowak) and has losing scores against all athletes ranked above her. She ranks ahead of Caird only because of the few competitions engaged in by the Australian. She tied with Zebrowska and Strazsynska 1:1. She was not previously ranked.

11. MAUREEN CAIRD (AUSTRALIA). Best mark 13.2 (Sydney, Feb. 2); won Australian championships (13.3); 2nd Comm Gms (13.7).

12. MARGIT BACH (WEST GERMANY). Best time 13.1 (1st, GFR chmps); 3rd EC final (13.7).

13. (Tie) DANUTA STRASZYNSKA (POLAND). Best time 13.3 (3rd Kusocinski); 3rd Polish Championships (13.3w).

13. (Tie) ELZBIETA ZEBROWSKA (POLAND). Best mark 13.1 (3rd vs GDR/SU); was 4th Polish Championships (13.5w).

15. BURGLINDE POLLAK (EAST GERMANY). Best mark 13.3 (4th, GDR Championships).

16. TATYANA KONDRASHEVA (SOVIET UNION). Best mark 13.3 (1st, Dnyepropetrovsk, Oct 19); won Znamenski Memorial (13.6).

17. (Tie) CHRISTINE BELL (GREAT BRITAIN). Best mark 13.4 (2nd, EC sf Berlin); 3rd Commonwealth Games (13.8).

17. (Tie) MAMIE RALLINS (UNITED STATES). Best mark 13.4 (2nd Mt SAC Relays); won AAU Championships (13.4).

19. (Tie) PENNY McCALLUM (AUSTRALIA). Best mark 13.4 (2nd, Sydney, Feb 7); was 3rd Australian Championships (13.5).

19.(Tie) MIEKE STERK (HOLLAND). Best mark 13.4 (Amsterdam, May 24); won vs France (13.5).

HIGH JUMP			
1. ILONA GUSEN	BAUER	(AUSTRIA)	
1.87/6'1¼i	(1)	Vienna	6/2
1.83/6'0i	(1)	Ind. Univers	22/2
1.84/6'0½i	(1)	Dynamo Inv	1/3
1.88/6'2i	(1)	Eur Ind Chmps	15/3
1.77/5'9%	(1)	Koblenz	24/6
1.78/5'10 1.85/6'0¾	(1) (1)	Istaf	4/7
1.81/5'111/4	(1)	Innsbruck Austrian Chmps	14/7 24/7
1.84/6'0%	(1)	EC sf Buchrst	2/8
1.83/6'0	(1)	vs Denmark	23/8
1.83/6'0	(3)	Universiade	5/9
1.83/6'0	(i)	Munich	9/9
1.74/519/2	(2)	vs Italy/Swit	20/9
1.83/6'0	(1)		11/10
2. RITA SCHMID	r (Ea:	ST GERMANY)	
1.83/6'0i	(1)	GDR Ind Chmps	15/2
1.84/6'0/21	(2)	Dynamo Inv	1/3
1.82/5'11¾i	(3)	Eur Ind Chmps	15/3
1.65/5'5	(6)	Praga Academica	5/6
1.83/6'0	(1)	Leipzig	10/6
1.77/5'9%	(2)	Olympic Day	17/6
1.80/5'10%	(1)	GDR Chmps	5/7
1.85/6'0% 1.82/5'11%	(1)	vs GB	11/7
1.84/6'0%	(1) (1)	EC sf Berlin EC final	2/8 22/8
1.80/5'10%	(1)	vs Bul/Finland	16/9
1.82/5'11%	(1)	GDR Team Chmps	19/9
1.82/5'11%	(1)	vs SU/Pol	27/9
3. SNEZHANA HRI	EPEVN	•	
1.77/5'9¾i	(2)	SU Ind Chmps	25/2
1.76/5'9%i	(5)	Eur Ind Chmps	15/3
1.78/5'10	(2)	Istaf	4/7
1.78/5'10	(1)	vs Italy	19/7
1.82/5''1¾	(1)	EC sf Herford	2/8
1.83/6'0	(2)	Balkan Games	16/8
1.86/6'11/4	(1)	Universiade	5/9
1.81/5'11¼	(1)	Yug Chmps	13/9
4. CORNELIA PO	PESCU	(RUMANIA)	
1.83/6'0i	(1)	Crystal Cup	1/3
1.83/6'0i 1.82/5'11¾i	(1) (2)	Crystal Cup Eur Ind Chmps	1/3 15/3
1.83/6'0i 1.82/5'11%i 1.80/5'10%	(1) (2) (1)	Crystal Cup Eur Ind Chmps Zauli Mem	15/3 16/5
1.83/6'0i 1.82/5'11¾i 1.80/5'10¾ 1.84/6'0½	(1) (2) (1) (p)	Crystal Cup Eur Ind Chmps Zauli Mem Bucharest	15/3 16/5 27/5
1.83/6'0i 1.82/5'11¾i 1.80/5'10¾ 1.84/6'0½ 1.77/5'9¾	(1) (2) (1) (p) (1)	Crystal Cup Eur Ind Chmps Zauli Mem Bucharest Kusocinski	15/3 16/5 27/5 19/6
1.83/6'0i 1.82/5'11¾i 1.80/5'10¾ 1.84/6'0½ 1.77/5'9¾ 1.84/6'0½	(1) (2) (1) (p) (1) (1)	Crystal Cup Eur Ind Chmps Zauli Mem Bucharest Kusocinski vs USA	15/3 16/5 27/5 19/6 5/8
1.83/6'0i 1.82/5'11¾i 1.80/5'10¾ 1.84/6'0½ 1.77/5'9¾ 1.84/6'0½ 1.76/5'9¼	(1) (2) (1) (p) (1) (1) (5)	Crystal Cup Eur Ind Chmps Zauli Mem Bucharest Kusocinski vs USA EC sf Buchrst	15/3 16/5 27/5 19/6 5/8 2/8
1.83/6'01 1.82/5'11¾1 1.80/5'10¾ 1.84/6'0½ 1.77/5'9¾ 1.84/6'0½ 1.76/5'9¼ 1.85/6'0¾	(1) (2) (1) (p) (1) (1) (5) (1)	Crystal Cup Eur Ind Chmps Zauli Mem Bucharest Kusocinski vs USA EC sf Buchrst Balkan Games	15/3 16/5 27/5 19/6 5/8 2/8 16/8
1.83/6'01 1.82/5'11¾1 1.80/5'10¾ 1.84/6'0½ 1.77/5'9¾ 1.84/6'0½ 1.76/5'9¼ 1.85/6'0¾ 1.78/5'10	(1) (2) (1) (p) (1) (1) (5)	Crystal Cup Eur Ind Chmps Zauli Mem Bucharest Kusocinski vs USA EC sf Buchrst Balkan Games Rum Chmps	15/3 16/5 27/5 19/6 5/8 2/8 16/8 30/8
1.83/6'01 1.82/5'11¾1 1.80/5'10¾ 1.84/6'0½ 1.77/5'9¾ 1.84/6'0½ 1.76/5'9¼ 1.78/5'10 1.83/6'0	(1) (2) (1) (p) (1) (1) (5) (1) (1) (2)	Crystal Cup Eur Ind Chmps Zauli Mem Bucharest Kusocinski vs USA EC sf Buchrst Balkan Games	15/3 16/5 27/5 19/6 5/8 2/8 16/8 30/8
1.83/6'01 1.82/5'11¾1 1.80/5'10¾ 1.84/6'0½ 1.77/5'9¾ 1.84/6'0½ 1.76/5'9¼ 1.85/6'0¾ 1.78/5'10	(1) (2) (1) (p) (1) (1) (5) (1) (1)	Crystal Cup Eur Ind Chmps Zauli Mem Bucharest Kusocinski vs USA EC sf Buchrst Balkan Games Rum Chmps Universiade	15/3 16/5 27/5 19/6 5/8 2/8 16/8 30/8
1.83/6'01 1.82/5'11¾1 1.80/5'10¾ 1.84/6'0½ 1.77/5'9¾ 1.84/6'0½ 1.76/5'9¼ 1.85/6'0¾ 1.78/5'10 1.83/6'0 1.80/5'10¾	(1) (2) (1) (p) (1) (1) (5) (1) (1) (2) (1)	Crystal Cup Eur Ind Chmps Zauli Mem Bucharest Kusocinski vs USA EC sf Buchrst Balkan Games Rum Chmps Universiade Rum Int Chmps	15/3 16/5 27/5 19/6 5/8 2/8 16/8 30/8 5/9 13/9
1.83/6'0i 1.82/5'11¼i 1.80/5'10¾ 1.84/6'0½ 1.77/5'9¾ 1.84/6'0½ 1.76/5'9¼ 1.85/6'0¾ 1.78/5'10 1.83/6'0 1.80/5'10¾ 1.80/5'10¾	(1) (2) (1) (p) (1) (1) (5) (1) (2) (1) (1)	Crystal Cup Eur Ind Chmps Zauli Mem Bucharest Kusocinski vs USA EC sf Buchrst Balkan Games Rum Chmps Universiade Rum Int Chmps vs GB/Hum vs Poland	15/3 16/5 27/5 19/6 5/8 2/8 16/8 30/8 5/9 13/9 4/10
1.83/6'01 1.82/5'11¾1 1.80/5'10¾ 1.84/6'0½ 1.77/5'9¾ 1.84/6'0½ 1.76/5'9¼ 1.85/6'0¾ 1.78/5'10 1.83/6'0 1.80/5'10¾ 1.79/5'10½ 5. ANTONINA IAZ	(1) (2) (1) (p) (1) (1) (5) (1) (2) (1) (1)	Crystal Cup Eur Ind Chmps Zauli Mem Bucharest Kusocinski vs USA EC sf Buchrst Balkan Games Rum Chmps Universiade Rum Int Chmps vs GB/Hun vs Poland	15/3 16/5 27/5 19/6 5/8 2/8 16/8 30/8 5/9 13/9 4/10
1.83/6'01 1.82/5'11¾1 1.80/5'10¾ 1.84/6'0½ 1.77/5'9¾ 1.84/6'0½ 1.76/5'9¼ 1.85/6'0¾ 1.78/5'10 1.83/6'0 1.80/5'10¾ 1.79/5'10½	(1) (2) (1) (p) (1) (5) (1) (2) (1) (1) (1) (1)	Crystal Cup Eur Ind Chmps Zauli Mem Bucharest Kusocinski vs USA EC sf Buchrst Balkan Games Rum Chmps Universiade Rum Int Chmps vs GB/Hun vs Poland VA (SOVIET UNION	15/3 16/5 27/5 19/6 5/8 2/8 16/8 30/8 5/9 13/9 19/9 4/10)_ 25/2 4/6
1.83/6'01 1.82/5'11¾1 1.80/5'10¾ 1.84/6'0½ 1.77/5'9¾ 1.84/6'0¾ 1.76/5'9¼ 1.85/6'0¾ 1.78/5'10 1.83/6'0 1.80/5'10¾ 1.79/5'10¾ 1.79/5'10¾ 1.77/5'9¾ 1.85/6'0¾ 1.85/6'0¾	(1) (2) (1) (p) (1) (1) (5) (1) (2) (1) (1) (1) ZARYE	Crystal Cup Eur Ind Chmps Zauli Mem Bucharest Kusocinski vs USA EC sf Buchrst Balkan Games Rum Chmps Universiade Rum Int Chmps vs GB/Hun vs Poland VA (SOVIET UNION SU Ind Chmps	15/3 16/5 27/5 19/6 5/8 2/8 16/8 30/8 5/9 13/9 4/10
1.83/6'0i 1.82/5'11¾i 1.80/5'10¾ 1.84/6'0½ 1.77/5'9¾ 1.84/6'0¾ 1.76/5'9¼ 1.85/6'0¾ 1.78/5'10 1.83/6'0 1.80/5'10¾ 1.79/5'10¼ 1.79/5'10½ 5. ANTONINA LAZ 1.77/5'9¾i 1.85/6'0¾ 1.86/6'1¼ 1.87/6'1¾	(1) (2) (1) (p) (1) (1) (1) (2) (1) (1) (1) (1) (1) (1) (1)	Crystal Cup Eur Ind Chmps Zauli Mem Bucharest Kusocinski vs USA EC sf Buchrst Balkan Games Rum Chmps Universiade Rum Int Chmps vs GB/Hum vs Poland VA (SOVIET UNION SU Ind Chmps Riga Cup	15/3 16/5 27/56 5/8 2/8 16/8 30/8 5/9 13/9 4/10) 25/2 4/6 23/6 2/7
1.83/6'01 1.82/5'11¾1 1.80/5'10¾ 1.84/6'0½ 1.77/5'9¾ 1.84/6'0½ 1.76/5'9¼ 1.85/6'0¾ 1.85/6'0% 1.80/5'10¾ 1.79/5'10½ 1.77/5'9¾1 1.85/6'0¾ 1.85/6'0¾ 1.85/6'0¾ 1.85/6'0¾ 1.85/6'0¾ 1.85/6'0¾ 1.85/6'0¾ 1.85/6'1¾ 1.87/6'1¾ 1.80/5'10¾	(1) (2) (1) (p) (1) (1) (1) (2) (1) (1) (1) (1) (1) (1) (1) (1)	Crystal Cup Eur Ind Chmps Zauli Mem Bucharest Kusocinski vs USA EC sf Buchrst Balkan Games Rum Chmps Universiade Rum Int Chmps vs GB/Hun vs Poland JA (SOVIET UNION SU Ind Chmps Riga Cup Rosicky Mem Znamenski Mem vs USA	15/3 16/5 27/5 19/6 5/8 2/8 16/8 30/8 5/9 13/9 4/10) 25/2 4/6 2/7 23/7
1.83/6'0i 1.82/5'11¾i 1.80/5'10¾ 1.84/6'0½ 1.77/5'9¾ 1.84/6'0½ 1.76/5'9¼ 1.85/6'0¾ 1.78/5'10¾ 1.80/5'10¾ 1.79/5'10½ 5. ANTONINA LAZ 1.77/5'9¾i 1.85/6'0¾ 1.86/6'1¼ 1.86/6'1¼ 1.80/5'10¾	(1) (2) (1) (p) (1) (1) (2) (1) (1) (1) (1) (1) (1) (1) (1) (1) (2)	Crystal Cup Eur Ind Chmps Zauli Mem Bucharest Kusocinski vs USA EC sf Buchrst Balkan Games Rum Chmps Universiade Rum Int Chmps vs GB/Hun vs Poland VA (SOVIET UNION SU Ind Chmps Riga Cup Rosicky Mem Znamenski Mem vs USA EC sf Buchrst	15/3 16/5 27/5 19/6 5/8 2/8 16/8 30/9 13/9 19/9 4/10) 25/2 4/6 23/6 23/7 23/7
1.83/6'01 1.82/5'11¾1 1.80/5'10¾ 1.84/6'0½ 1.77/5'9¾ 1.84/6'0½ 1.76/5'9¼ 1.85/6'0¾ 1.78/5'10¾ 1.80/5'10¾ 1.79/5'10½ 5. ANTONINA LAZ 1.77/5'9¾1 1.85/6'0¾ 1.86/6'1¼ 1.87/6'1¾ 1.80/5'10¾ 1.80/5'10¾ 1.80/5'10¾ 1.80/5'10¾ 1.80/5'10¾ 1.80/5'10¾	(1) (2) (1) (p) (1) (1) (1) (2) (1) (1) (1) (1) (1) (1) (1) (2) (2) (2)	Crystal Cup Eur Ind Chmps Zauli Mem Bucharest Kusocinski vs USA EC sf Buchrst Balkan Games Rum Chmps Universiade Rum Int Chmps vs GB/Hun vs Poland VA (SOVIET UNION SU Ind Chmps Riga Cup Rosicky Mem Znamenski Mem vs USA EC sf Buchrst EC final	15/3 16/5 27/5 19/6 5/8 2/8 16/8 30/9 13/9 19/9 4/10) 25/2 2/7 23/6 2/7 2/8 22/8
1.83/6'01 1.82/5'11¾1 1.80/5'10¾ 1.84/6'0½ 1.77/5'9¾ 1.84/6'0½ 1.76/5'9¼ 1.85/6'0¾ 1.78/5'10 1.83/6'0 1.80/5'10¾ 1.77/5'9¾1 1.85/6'0¾ 1.78/6'1¾ 1.86/6'1¼ 1.87/6'1¾ 1.80/5'10¾ 1.80/5'10¾ 1.80/5'10¾ 1.84/6'0½ 1.84/6'0½	(1) (2) (1) (p) (1) (1) (1) (1) (1) (1) (1) (1) (1) (1	Crystal Cup Fur Ind Chmps Zauli Mem Bucharest Kusocinski vs USA EC sf Buchrst Balkan Games Rum Chmps Universiade Rum Int Chmps vs GB/Hun vs Poland VA (SOVIET UNION SU Ind Chmps Riga Cup Rosicky Mem Znamenski Mem vs USA EC sf Buchrst EC final Universiade	15/3 16/5 27/5 19/6 5/8 2/8 16/8 30/9 13/9 19/9 4/10) 25/2 2/7 23/6 2/7 23/8 22/8 5/9
1.83/6'01 1.82/5'11¾1 1.80/5'10¾ 1.84/6'0½ 1.77/5'9¾ 1.84/6'0½ 1.76/5'9¼ 1.85/6'0¾ 1.78/5'10 1.80/5'10¾ 1.80/5'10¾ 1.77/5'9¾1 1.85/6'0¾ 1.86/6'1¾ 1.86/6'1¾ 1.80/5'10¾ 1.80/5'10¾ 1.80/5'10¾ 1.80/5'10¾ 1.80/5'10¾ 1.80/5'10¾ 1.80/5'10¾ 1.80/5'10¾ 1.80/5'10¾ 1.80/5'10¾ 1.80/5'10¾ 1.84/6'0½ 1.83/6'0 1.83/6'0	(1) (2) (1) (p) (1) (1) (1) (1) (1) (1) (1) (1) (1) (1	Crystal Cup Eur Ind Chmps Zauli Mem Bucharest Kusocinski vs USA EC sf Buchrst Balkan Games Rum Chmps Universiade Rum Int Chmps vs GB/Hun vs Poland VA (SOVIET UNION SU Ind Chmps Riga Cup Rosicky Mem Znamenski Mem vs USA EC sf Buchrst EC final Universiade SU Chmps	15/3 16/5 27/56 5/8 16/8 30/8 13/9 13/9 4/10) 25/2 23/7 2/8 2/8 5/9 13/9
1.83/6'01 1.82/5'11¾1 1.80/5'10¾ 1.84/6'0½ 1.77/5'9¾ 1.84/6'0½ 1.76/5'9¼ 1.85/6'0¾ 1.80/5'10¾ 1.79/5'10½ 1.80/5'10¾ 1.80/5'10¾ 1.80/5'10¾ 1.80/5'10¾ 1.80/5'10¾ 1.80/5'10¾ 1.80/5'10¾ 1.80/5'10¾ 1.80/5'10¾ 1.80/5'10¾ 1.80/5'10¾ 1.80/5'10¾ 1.80/5'10¾ 1.80/5'10¾ 1.83/6'0 1.83/6'0 1.76/5'9¾	(1) (2) (1) (p) (1) (1) (1) (1) (1) (1) (1) (1) (1) (1	Crystal Cup Eur Ind Chmps Zauli Mem Bucharest Kusocinski vs USA EC sf Buchrst Balkan Games Rum Chmps Universiade Rum Int Chmps vs GB/Hun vs Poland VA (SOVIET UNION SU Ind Chmps Riga Cup Rosicky Mem Znamenski Mem vs USA EC sf Buchrst EC final Universiade SU Chmps vs GDR/Poland	15/3 16/5 27/5 19/6 5/8 2/8 16/8 30/9 13/9 19/9 4/10) 25/2 4/6 23/6 2/7 23/8 22/8 5/9 13/9 27/9
1.83/6'01 1.82/5'11¾1 1.80/5'10¾ 1.84/6'0½ 1.77/5'9¾ 1.84/6'0½ 1.76/5'9¼ 1.85/6'0¾ 1.80/5'10¾ 1.79/5'10½ 1.80/5'10¾ 1.80/5'10¾ 1.80/5'10¾ 1.80/5'10¾ 1.80/5'10¾ 1.80/5'10¾ 1.80/5'10¾ 1.80/5'10¾ 1.80/5'10¾ 1.80/5'10¾ 1.80/5'10¾ 1.80/5'10¾ 1.84/6'0½ 1.83/6'0 1.76/5'9¾	(1) (2) (1) (p) (1) (1) (1) (2) (1) (1) (1) (1) (1) (1) (2) (4) (1) (2) (2) (4) (2) (2) (2)	Crystal Cup Eur Ind Chmps Zauli Mem Bucharest Kusocinski vs USA EC sf Buchrst Balkan Games Rum Chmps Universiade Rum Int Chmps vs GB/Hun vs Poland VA (SOVIET UNION SU Ind Chmps Riga Cup Rosicky Mem Znamenski Mem vs USA EC sf Buchrst EC final Universiade SU Chmps vs GDR/Poland (CZECHOSLOVAKIA	15/3 16/5 27/56 5/8 2/8 16/8 30/9 13/9 19/9 4/10) 25/2 23/6 2/7 23/8 22/8 5/9 13/9 27/9)
1.83/6'01 1.82/5'11¾1 1.80/5'10¾ 1.84/6'0½ 1.77/5'9¾ 1.84/6'0¾ 1.76/5'9¼ 1.85/6'0¾ 1.78/5'10 1.83/6'0 1.80/5'10¾ 1.79/5'10½ 5. ANTONINA IA½ 1.77/5'9¾1 1.85/6'0¾ 1.86/6'1¾ 1.80/5'10¾ 1.80/5'10¾ 1.84/6'0½ 1.83/6'0 1.83/6'0 1.76/5'9¼ 6. MILENA HUBNI 1.64/5'4¾	(1) (2) (1) (p) (1) (1) (1) (1) (1) (1) (1) (1) (1) (1	Crystal Cup Eur Ind Chmps Zauli Mem Bucharest Kusocinski vs USA EC sf Buchrst Balkan Games Rum Chmps Universiade Rum Int Chmps vs GB/Hun vs Poland VA (SOVIET UNION SU Ind Chmps Riga Cup Rosicky Mem Znamenski Mem vs USA EC sf Buchrst EC final Universiade SU Chmps vs GDR/Poland (CZECHOSLOVAKIA Zauli Mem	15/3 16/5 27/5 19/6 5/8 2/8 16/8 30/9 13/9 4/10) 25/2 23/6 2/7 23/7 23/7 23/7 23/9 27/9 16/5
1.83/6'01 1.82/5'11¾1 1.80/5'10¾ 1.84/6'0½ 1.77/5'9¾ 1.84/6'0½ 1.76/5'9¼ 1.85/6'0¾ 1.78/5'10 1.80/5'10¾ 1.80/5'10¾ 1.79/5'10½ 5. ANTONINA IA½ 1.77/5'9¾1 1.85/6'0¾ 1.86/6'1¾ 1.80/5'10¾ 1.80/5'10¾ 1.80/5'10¾ 1.80/5'10¾ 1.84/6'0½ 1.83/6'0 1.83/6'0 1.64/5'9¼ 6. MILENA HUBNI 1.64/5'4¾ 1.85/6'0¾	(1) (2) (1) (p) (1) (1) (1) (1) (1) (1) (1) (1) (1) (1	Crystal Cup Eur Ind Chmps Zauli Mem Bucharest Kusocinski vs USA EC sf Buchrst Balkan Games Rum Chmps Universiade Rum Int Chmps vs GB/Hun vs Poland VA (SOVIET UNION SU Ind Chmps Riga Cup Rosicky Mem Znamenski Mem vs USA EC sf Buchrst EC final Universiade SU Chmps vs GDR/Poland (CZECHOSLOVAKIA Zauli Mem Golden Spikes	15/3 16/5 27/56 5/8 2/8 16/8 30/8 13/9 19/9 4/10) 25/2 23/7 23/7 23/7 22/8 5/9 13/9 27/9) 16/5 28/5
1.83/6'01 1.82/5'11¾1 1.80/5'10¾ 1.84/6'0½ 1.77/5'9¾ 1.84/6'0½ 1.76/5'9¼ 1.85/6'0¾ 1.78/5'10 1.83/6'0 1.80/5'10¾ 1.79/5'10¾ 1.85/6'0¾ 1.87/6'1¾ 1.85/6'0¾ 1.88/6'1¼ 1.88/6'1¼ 1.88/6'10¾ 1.88/6'0½ 1.88/6'0 1.76/5'9¾ 6. MILENA HUBNI 1.64/5'4¾ 1.85/6'0¾ 1.85/6'0¾ 1.81/5'11¼	(1) (2) (1) (p) (1) (1) (1) (2) (1) (1) (1) (1) (1) (2) (2) (4) (4) (2) (2) (2) (4) (1) (2) (1) (1) (1) (1) (1) (1) (1) (1) (1) (1	Crystal Cup Eur Ind Chmps Zauli Mem Bucharest Kusocinski vs USA EC sf Buchrst Balkan Games Rum Chmps Universiade Rum Int Chmps vs GB/Hun vs Poland VA (SOVIET UNION SU Ind Chmps Riga Cup Rosicky Mem Znamenski Mem vs USA EC sf Buchrst EC final Universiade SU Chmps vs GDR/Poland (CZECHOSLOVAKIA Zauli Mem Golden Spikes Prague Acad	15/3 16/5 27/56 5/8 16/8 30/8 13/9 13/9 4/10) 25/2 23/7 2/8 27/9 13/9 27/9 16/5 5/6
1.83/6'01 1.82/5'11¾1 1.80/5'10¾ 1.84/6'0½ 1.77/5'9¾ 1.84/6'0½ 1.76/5'9¾ 1.85/6'0¾ 1.85/6'0¾ 1.80/5'10¾ 1.80/5'10¾ 1.87/6'1¾ 1.86/6'1¾ 1.86/6'1¾ 1.86/6'1¾ 1.86/6'1¾ 1.88/5'10¾ 1.88/6'0 1.83/6'0 1.83/6'0 1.83/6'0 1.83/6'0 1.64/5'4¾ 1.85/6'0¾ 1.85/6'0¾ 1.81/5'11¾ 1.85/6'0¾ 1.81/5'11¾ 1.85/6'0¾ 1.81/5'11¾	(1) (2) (1) (p) (1) (1) (1) (2) (1) (1) (1) (1) (1) (2) (2) (4) (1) (2) (2) (4) (1) (2) (1) (1) (2) (1) (1) (1) (1) (1) (1) (1) (1) (1) (1	Crystal Cup Eur Ind Chmps Zauli Mem Bucharest Kusocinski vs USA EC sf Buchrst Balkan Games Rum Chmps Universiade Rum Int Chmps vs GB/Hun vs Poland JA (SOVIET UNION SU Ind Chmps Riga Cup Rosicky Mem Znamenski Mem vs USA EC sf Buchrst EC final Universiade SU Chmps vs GDR/Poland (CZECHOSLOVAKIA Zauli Mem Golden Spikes Prague Acad Rosicky Mem	15/3 16/5 19/6 5/8 16/8 30/8 13/9 13/9 19/9 4/10) 25/2 23/6 23/6 23/9 27/9 16/5 5/6 23/6
1.83/6'01 1.82/5'11¾1 1.80/5'10¾ 1.84/6'0½ 1.77/5'9¾ 1.84/6'0½ 1.76/5'9¼ 1.85/6'0¾ 1.78/5'10¾ 1.80/5'10¾ 1.79/5'10½ 5. ANTONINA LAY 1.77/5'9¾1 1.85/6'0¾ 1.80/5'10¾ 1.80/5'10¾ 1.80/5'10¾ 1.80/5'10¾ 1.80/5'10¾ 1.80/5'10¾ 1.80/5'10¾ 1.80/5'10¾ 1.80/5'10¾ 1.85/6'0¾ 1.83/6'0 1.76/5'9¼ 6. MILENA HUBNI 1.64/5'1¼ 1.85/6'0¾ 1.81/5'11¼ 1.82/5'11¾ 1.82/5'11¾	(1) (2) (1) (p) (1) (1) (1) (1) (1) (1) (1) (1) (1) (2) (2) (4) (1) (2) (2) (7) (1) (2) (1) (1) (2) (1) (1) (1) (1) (1) (1) (1) (1) (1) (1	Crystal Cup Eur Ind Chmps Zauli Mem Bucharest Kusocinski vs USA EC sf Buchrst Balkan Games Rum Chmps Universiade Rum Int Chmps vs GB/Hun vs Poland JA (SOVIET UNION SU Ind Chmps Riga Cup Rosicky Mem Znamenski Mem vs USA EC sf Buchrst EC final Universiade SU Chmps vs GDR/Poland (CZECHOSLOVAKIA Zauli Mem Golden Spikes Prague Acad Rosicky Mem vs Hun/Pol	15/3 16/5 19/6 5/8 2/8 16/8 30/9 13/9 19/9 4/10) 25/2 23/6 23/6 22/8 5/9 13/9 27/9) 16/5 5/6 23/6 23/6
1.83/6'01 1.82/5'11¾1 1.80/5'10¾ 1.84/6'0½ 1.77/5'9¾ 1.84/6'0½ 1.76/5'9¼ 1.85/6'0¾ 1.78/5'10 1.83/6'0 1.80/5'10¾ 1.79/5'10½ 5. ANTONINA IA½ 1.77/5'9¾1 1.85/6'0¾ 1.86/6'1¾ 1.80/5'10¾ 1.80/5'10¾ 1.84/6'0½ 1.83/6'0 1.76/5'9¼ 6. MILENA HUBNI 1.64/5'4¾ 1.85/6'0¾ 1.81/5'11¼ 1.82/5'11¾ 1.82/5'11¾ 1.82/5'11¾ 1.82/5'11¾	(1) (2) (1) (p) (1) (1) (1) (1) (1) (1) (1) (1) (1) (2) (2) (4) (1) (2) (2) (7) (1) (1) (1) (1) (1) (1) (1) (1) (1) (1	Crystal Cup Eur Ind Chmps Zauli Mem Bucharest Kusocinski vs USA EC sf Buchrst Balkan Games Rum Chmps Universiade Rum Int Chmps vs GB/Hun vs Poland VA (SOVIET UNION SU Ind Chmps Riga Cup Rosicky Mem Znamenski Mem vs USA EC sf Buchrst EC final Universiade SU Chmps vs GDR/Poland (CZECHOSLOVAKIA Zauli Mem Golden Spikes Prague Acad Rosicky Mem vs Hun/Pol Budapest	15/3 16/5 19/6 5/8 16/8 30/9 13/9 19/9 4/10 25/2 23/7 23/7 23/7 22/8 13/9 27/9 16/5 5/6 23/6 6/7
1.83/6'01 1.82/5'11¾1 1.80/5'10¾ 1.84/6'0½ 1.77/5'9¾ 1.84/6'0½ 1.76/5'9¼ 1.85/6'0¾ 1.78/5'10 1.83/6'0 1.80/5'10¾ 1.80/5'10¾ 1.86/6'1¾ 1.86/6'1¾ 1.86/6'1¾ 1.80/5'10¾ 1.88/5'10¾ 1.88/5'10¾ 1.88/5'10¾ 1.86/6'1¾ 1.80/5'10¾ 1.81/6'1¾ 1.83/6'0 1.76/5'9¾ 6. MILENA HUBNI 1.64/5'4¾ 1.82/5'11¾ 1.82/5'11¾ 1.82/5'11¾ 1.78/5'10	(1) (2) (1) (p) (1) (1) (1) (1) (1) (1) (1) (1) (1) (2) (2) (4) (1) (2) (7) (1) (2) (1) (2) (1) (2) (1) (2) (1) (2) (1) (2)	Crystal Cup Eur Ind Chmps Zauli Mem Bucharest Kusocinski vs USA EC sf Buchrst Balkan Games Rum Chmps Universiade Rum Int Chmps vs GB/Hun vs Poland JA (SOVIET UNION SU Ind Chmps Riga Cup Rosicky Mem Znamenski Mem vs USA EC sf Buchrst EC final Universiade SU Chmps vs GDR/Poland (CZECHOSLOVAKIA Zauli Mem Golden Spikes Prague Acad Rosicky Mem vs Hun/Pol	15/3 16/5 19/6 19/6 19/8 16/8 30/9 13/9 19/9 25/6 23/7 23/7 23/8 5/9 27/9 16/5 27/9 16/5 27/7 28/5 6/7 12/7
1.83/6'01 1.82/5'11¾1 1.80/5'10¾ 1.84/6'0½ 1.77/5'9¾ 1.84/6'0½ 1.76/5'9¼ 1.85/6'0¾ 1.78/5'10 1.83/6'0 1.80/5'10¾ 1.79/5'10½ 5. ANTONINA IA½ 1.77/5'9¾1 1.85/6'0¾ 1.86/6'1¾ 1.80/5'10¾ 1.80/5'10¾ 1.84/6'0½ 1.83/6'0 1.76/5'9¼ 6. MILENA HUBNI 1.64/5'4¾ 1.85/6'0¾ 1.81/5'11¼ 1.82/5'11¾ 1.82/5'11¾ 1.82/5'11¾ 1.82/5'11¾	(1) (2) (1) (p) (1) (1) (1) (1) (1) (1) (1) (1) (1) (2) (2) (4) (1) (2) (2) (7) (1) (1) (1) (1) (1) (1) (1) (1) (1) (1	Crystal Cup Eur Ind Chmps Zauli Mem Bucharest Kusocinski vs USA EC sf Buchrst Balkan Games Rum Chmps Universiade Rum Int Chmps vs GB/Hun vs Poland VA (SOVIET UNION SU Ind Chmps Riga Cup Rosicky Mem Znamenski Mem vs USA EC sf Buchrst EC final Universiade SU Chmps vs GDR/Poland (CZECHOSLOVAKIA Zauli Mem Golden Spikes Prague Acad Rosicky Mem vs Hun/Pol Budapest Czech Chmps	15/3 16/5 19/6 5/8 16/8 30/9 13/9 19/9 4/10 25/2 23/7 23/7 23/7 22/8 13/9 27/9 16/5 5/6 23/6 6/7
1.83/6'0i 1.82/5'11¾i 1.80/5'10¾ 1.84/6'0½ 1.77/5'9¾ 1.84/6'0½ 1.76/5'9¼ 1.85/6'0¾ 1.78/5'10¾ 1.80/5'10¾ 1.80/5'10¾ 1.79/5'10½ 5. ANTONINA LAZ 1.77/5'9¾i 1.85/6'0¾ 1.86/6'1¼ 1.87/6'1¾ 1.80/5'10¾ 1.80/5'10¾ 1.80/5'10¾ 1.80/5'10¾ 1.80/5'10¾ 1.81/5'10¾ 1.82/5'11¾ 1.82/5'11¾ 1.78/5'8½ 1.80/5'10¾ 1.81/5'11¼ 1.78/5'8½ 1.80/5'10¾ 1.81/5'11¼ 1.78/5'8½ 1.80/5'10¾ 1.81/5'11¼ 1.78/5'8½ 1.80/5'10¾ 1.81/5'11¼ 1.78/5'8½ 1.80/5'10¾ 1.81/5'11¼ 1.78/5'8½	(1) (2) (1) (p) (1) (1) (1) (1) (1) (1) (1) (1) (1) (2) (4) (1) (2) (7) (1) (1) (2) (1) (2) (3)	Crystal Cup Eur Ind Chmps Zauli Mem Bucharest Kusocinski vs USA EC sf Buchrst Balkan Games Rum Chmps Universiade Rum Int Chmps vs GB/Hun vs Poland JA (SOVIET UNION SU Ind Chmps Riga Cup Rosicky Mem Znamenski Mem vs USA EC sf Buchrst EC final Universiade SU Chmps vs GDR/Poland (CZECHOSLOVAKIA Zauli Mem Golden Spikes Prague Acad Rosicky Mem vs Hun/Pol Budapest Czech Chmps EC sf Buchrst vs Fra Juniors CSSR Chmps	15/3 16/5 19/6 19/6 27/5 19/8 16/8 13/9 13/9 19/9 25/2 23/8 23/8 27/9 16/5 23/6 27/7 23/8 22/8 5/9 13/9 16/7 23/6 27/7 23/6 23/6 27/7 23/6 27/7 23/8 23/6 23/6 23/6 23/6 23/6 23/6 23/6 23/6
1.83/6'0i 1.82/5'11¾i 1.80/5'10¾ 1.84/6'0½ 1.77/5'9¾ 1.84/6'0½ 1.76/5'9¼ 1.85/6'0¾ 1.85/6'0¾ 1.80/5'10¾ 1.79/5'10½ 5. ANTONINA LAZ 1.77/5'9¾i 1.85/6'0¾ 1.86/6'1¾ 1.86/6'1¾ 1.86/6'1¾ 1.80/5'10¾ 1.80/5'10¾ 1.80/5'10¾ 1.81/5'11¾ 1.85/6'0½ 1.83/6'0 1.76/5'9¼ 6. MILENA HUBNI 1.64/5'4¾ 1.85/6'0¾ 1.81/5'11¼ 1.78/5'10 1.74/5'8½ 1.80/5'10¾ 1.80/5'10¾	(1) (2) (1) (p) (1) (1) (1) (1) (1) (1) (1) (1) (1) (2) (4) (1) (2) (4) (7) (1) (1) (1) (2) (3) (1) (1) (2) (2) (1) (1) (1) (1) (1) (1) (1) (1) (1) (1	Crystal Cup Eur Ind Chmps Zauli Mem Bucharest Kusocinski vs USA EC sf Buchrst Balkan Games Rum Chmps Universiade Rum Int Chmps vs GB/Hun vs Poland VA (SOVIET UNION SU Ind Chmps Riga Cup Rosicky Mem Znamenski Mem vs USA EC sf Buchrst EC final Universiade SU Chmps vs GDR/Poland (CZECHOSLOVAKIA Zauli Mem Golden Spikes Prague Acad Rosicky Mem vs Hun/Pol Budapest Czech Chmps EC sf Buchrst vs Fra Juniors CSSR Chmps vs Finland	15/3 16/5 19/6 19/6 19/8 16/8 13/9 13/9 13/9 25/8 23/6 23/7 23/8 27/9 16/5 27/7 12/8 30/9 18/9
1.83/6'0i 1.82/5'11¾i 1.80/5'10¾ 1.84/6'0½ 1.77/5'9¾ 1.84/6'0½ 1.76/5'9¼ 1.85/6'0¾ 1.78/5'10¾ 1.80/5'10¾ 1.80/5'10¾ 1.79/5'10½ 5. ANTONINA LAZ 1.77/5'9¾i 1.85/6'0¾ 1.86/6'1¼ 1.87/6'1¾ 1.80/5'10¾ 1.80/5'10¾ 1.80/5'10¾ 1.80/5'10¾ 1.80/5'10¾ 1.81/5'10¾ 1.82/5'11¾ 1.82/5'11¾ 1.78/5'8½ 1.80/5'10¾ 1.81/5'11¼ 1.78/5'8½ 1.80/5'10¾ 1.81/5'11¼ 1.78/5'8½ 1.80/5'10¾ 1.81/5'11¼ 1.78/5'8½ 1.80/5'10¾ 1.81/5'11¼ 1.78/5'8½ 1.80/5'10¾ 1.81/5'11¼ 1.78/5'8½	(1) (2) (1) (p) (1) (1) (1) (2) (1) (1) (1) (1) (1) (2) (4) (1) (2) (7) (1) (2) (2) (1) (2) (2) (3) (4) (2) (4) (2) (2) (3) (4) (2) (4) (2) (2) (3) (4) (2) (4) (2) (2) (3) (4) (2) (4) (2) (2) (3) (4) (2) (4) (2) (2) (4) (2) (2) (3) (4) (2) (4) (2) (2) (3) (4) (2) (4) (2) (4) (2) (2) (4) (2) (2) (4) (2) (2) (3) (4) (2) (4) (2) (4) (2) (4) (4) (2) (4) (4) (2) (4) (4) (4) (4) (4) (4) (4) (5) (6) (6) (7) (7) (7) (8) (8) (9) (9) (9) (9) (9) (1) (1) (1) (1) (2) (1) (2) (1) (2) (2) (1) (2) (3) (4) (4) (4) (2) (4) (4) (4) (4) (4) (4) (4) (4) (4) (4	Crystal Cup Eur Ind Chmps Zauli Mem Bucharest Kusocinski vs USA EC sf Buchrst Balkan Games Rum Chmps Universiade Rum Int Chmps vs GB/Hun vs Poland JA (SOVIET UNION SU Ind Chmps Riga Cup Rosicky Mem Znamenski Mem vs USA EC sf Buchrst EC final Universiade SU Chmps vs GDR/Poland (CZECHOSLOVAKIA Zauli Mem Golden Spikes Prague Acad Rosicky Mem vs Hun/Pol Budapest Czech Chmps EC sf Buchrst vs Fra Juniors CSSR Chmps	15/3 16/5 19/6 19/6 27/5 19/8 16/8 13/9 13/9 19/9 25/2 23/8 23/8 27/9 16/5 23/6 27/7 23/8 22/8 5/9 13/9 16/7 23/6 27/7 23/6 23/6 27/7 23/6 27/7 23/8 23/6 23/6 23/6 23/6 23/6 23/6 23/6 23/6

Austria's first string was the most popular winner at the European Indoor Championships at Vienna as she bettered the indoor world record and won one of the two biggest outdoor competitions, the Bucharest European Cup semi final. Ilona, a national class basketball player in the autumm, lost only twice during the year, both on Italian soil: the Torino Universiade and the Piacenza Triangular. She was over 1.83/6'0 thirteen times. Ilona as ranked 6th last year, 8th in 1968 and 7th in 1967.

Showing the best competitive spirit since summer of 1968, the GDR champion won at Budapest and Erfurt - two really major honors. She lost five times during the season, (her worst was sixth place at Prague's Academic meet on a very slippery takeoff), losing to Gusenbauer 0:2, and to Hubner-ova, Popescu and Karbanova 0:1, but beating Hrepevnik 1:0 and Lazaryeva and Blagoyeva 2:0. She had 11 jumps over 1.80/5'10%. Rita was ranked 4th last year, 2nd in 1968 and 3rd in 1967.

The tall (6'0) girl from Beograd suburb, who was not able to jump higher than 1.50/4'll in her first three seasons, won the "mostest" (in view of opposition and quality) at Turin, bettering her 1969 best by seven cm/2½". Her score with Gusenbauer is 1:2 as it is with Popescu, and she is 1:1 with Lazaryeva - but the Universiade win gave her this place in the ranking. She was ranked 9^{th} last year and 6^{th} in 1967.

THE newcomer of the event who was credited with only 1.68/5'6 as late as January and who competed in Mexico City Games only as a pentathlon prospect. Cornelia raised the flopper best to 1.85/6'0% winning the Balkan Games over Hrepevnik and surprising with a silver medal at the Vienna indoor championships. She was over 1.80/5'10% 11 times and beat Blagoyeva and Schmidt 1:0, Hrepevnik 2:1, lost to Rechner 0:1 and tied with Lazaryeva and Hubnerova 1:1. In all criteria she was almost even with Lazaryeva, but her 5:4 score against the first ranked trio, (compared with the Russian's 1:5 loss to the same three), decided the final order. Popescu was not previously ranked.

The Soviet veteran was the world's best in June and July, bettering the USSR record three times and beating everyone. But then she slipped down with defeats in the European Cup semi final and final and fourth place at Turin. But even at this time she was able to attack - and almost successfully - 1.88/6'2 at the Soviet Championships. She defeated Hubnerova 2:0, lost to Gusenabuer and Schmidt 0:2. Antonina was ranked 2nd last year, 3rd in 1968, 1st in 1967 and 10th in 1966.

The ranking leader for 1968-1969 showed very erratic form with an unheard of 9 losses during the season, (4 of them to Czech newcomer Karbanova, whom Milena beat overall 5:4). But even so, she improved her personal best to 1.85/6'0%, mastered 1.80/5'10 eight times and won big competitions such as the Warsaw Triangular. She beat Schmidt 1:0 and Valentova 9:3. She was ranked first in 1969 and first in 1968.







GARTNER





POPESCU

GUSENBAUER

HREPEVNIK

SCHMIDT (Tony Duffy)

7. DEBBIE BRILL (CANADA)

1.83/6'0i	(1)	Maple Leaf Gms	5/2
1.80/5'10%i	(1)	AAU Ind Chmps	27/2
1.67/5'5%	(1)	Mt SAC Rel	26/4
1.835/6'0%	(1)	Modesto Rel	23/5
1.75/5'8%	(1)	CG Trials	20/6
1.83/6'0	(1)	Ottowa	5/7
1.78/5'10	(1)	Comm Gms	22/7
1.80/5'10%	(1)	Can Chmps	29/8
1.69/5'61/2	(2)	vs Nor	13/9
1.76/5'9%	(1)	vs Nor/Swe	19/9

The Canadian youngster, now the second best flopper in the world, had no opportunity to show her competitive ability against any of the top jumpers - and so she must be listed at the end of the "first league". The American AAU Championships, Modesto's California Relays and the Commonwealth Games titles are her major honors. Previously unranked.

8. MILADA KARBANOVA (CZECHOSLOVAKIA)

1.70/5'7	(3)	Prague Academic	a 5/6
1.76/5'914	(5)	Rosicky Mem	23/6
1.78/5'10	(1)	Hradec Kral	28/6
1.74/5 81/2	(1)	Czech Chmps	12/7
1.77/5'9%	(1)	vs Bavaria	19/7
1.78/5'10	(1)	Prostejov	8/8
1.81/5'111/4	(1)	CSSR Chmps	13/9
1.75/5'8%	(2)	vs Finland	18/9

The Czech "fifth string" for the last three years improved mightily; she won the Czechoslovakian title at 1.81/5'11% to make her score against Olympic champion Hubnerova to even. She was 1:0 over Rechner, Mack and Schmidt and 8:4 over Valentova. This is her first ranking. At the end of 1969 she was only 38th on the all time world list

9. YORDANKA BLAGOYEVA (BULGARIA)

1.81/5'111/4i	(1)	Bul Ind Chmps	14/2
1.80/5'10%i	(2)	Ind Univ	22/2
1.84/6'0/2i	(3)	Dynamo Inv	1/3
7 00/51773/3	11.1	The Total (1)	25/2

1.82/5'11%i (4) Eur Ind Chmps

Had only four competitions, all indoors - and all at 1.80/5'10% or better! This combination plus her scores of 2:0 over Lazova;....1:0 vs Komka and Hrepevnik, gives her the ranking spot in spite of losing the entire outdoor season because of injury. She was ranked 7th last year.

10. RENATE GARTNER (WEST GERMANY)

1.74/5'8%	(3)	Istaf	4/7
1.78/5'10	(1)		15/7
1.78/5'10	(2)	EC sf Herford	2/8
1.75/5'8%	(2)	GFR Chmps	8/8
1.80/5'10%	(1)	GFR Jr Chmps	29/8
1.74/5'8%	(3)	Eur Jr Chmps	12/9
1.75/5'8%	(1)	vs GB Jrs	26/9
1.80/5'10%	(1)	Sth Am, Osorne	14/10

Two 1.80/5'10% made her the third best "flopper"; she won against the USA and defeated Mack 3:2, Valentova, Lazova, and Komka 1:0 and those items gave her the ranking spot over a very close group of other contenders. This is her first ranking.

- 11. (Tie) ADELAIDE GERTIG (SOVIET UNION). Best mark 1.79/5'10% (2nd, Znamenski Memorial).
- 11. (Tie) KAREN MACK (WEST GERMANY). Best mark 1.82/5'11% (1st GFR Championships).
- 13. (Tie) KATYA LAZOVA (BULGARIA). Best mark 1.77/5'9% (1st Olympic Day).
- 13. (Tie) TRIX RECHNER (SWITZERLAND). Best mark 1.81/5'11% (Zug, Sept. 5); won vs Austria/Italy (1.74/5'8%/
- 13. (Tie) JAROSLAVA VALENTOVA (CZECHOSLOVAKIA). Best mark 1.81/5'11%i (Uh Hradiste, March 2) and 2nd Zauli Memorial.
- 16. (Tie) VYERA GAVRILOVA (SOVIET UNION). Best mark 1.81/5'111/4 (Bryansk, Aug 8); won Izvyestia Cup (1.74/5'8/2).
- 16. (Tie) MAGDOLINA KOMKA (HUNGARY). Best mark 1.84/6'0% (Salgotarjan, April 18).
- 16. (Tie) DANUTA KONOWSKA (POLAND). Best mark 1.76/5'9% (vs Bulgaria, June 14).
- 16. (Tie) NINA ZHDAN (SOVIET UNION). Best mark 1.77/5'9% (Moscow, July 26); 2nd SU Chmps (1.76/5'9%).
- 20 KARIN SCHULZE (EAST GERMANY). Best mark 1.81/5'1114i (4th, Dynamo Inv).

WORLD RANKINGS (Continued) LONG JUMP

1.	HEIDE ROSENDA	mm /	WEST GERMANY)	
	6.16/20'2½i 6.55/21'6i 6.45/21'2 6.72/22'0½ 6.60/21'7¾ 6.64/21'9½ 6.27/20'7 6.72/22'0½ 6.80/22'3¾ 6.84/22'5¾ 6.84/22'4¼ 6.68/21'11	(5) (2) (1) (1) (1) (1) (1) (1) (1) (1) (1) (1	SU Ind Chmps Eur Ind Chmps Mericamp Mem Zurich Inv Munich vs USA EC sf Herford GFR Chmps EC Final WR, Universde GFR Team Chmp Mayen SAmer, Valpar	25/2 14/3 20/6 3/7 12/7 16/7 2/8 9/8 22/8 3/9 19/9 27/9 11/10
2.	VIORICA VISCO	OPOLE	ANU (RUMANIA)	
	6.56/21'6%i	(1)	Eur Ind Chmps	14/3
	6.32/20'8% 6.52/21'4% 6.52/21'10% 6.67/21'10% 6.37/20'10% 6.34/20'9% 6.43/21'1% 6.43/21'1% 6.45/21'2 6.50/21'4 6.40/21'0	(4) (1) (2) (1) (1) (1) (1) (1) (1) (1)	Zurich Inv Innsbruck Munich Vienna EC sf Buchrst vs USA Balkan Games Rum Chmps Rum Int Chmps vs Hun/GB Anniversario	3/7 14/7 12/7 18/7 2/8 5/8 14/8 29/8 12/9 18/9

A strict "Vogue" follower with her 15 training suits of all colors and all fashions, Heide dominated the event by a huge margin with her new world record and in the "Ten Best Average" performances - she had nine of her lifetime best jumps this year. Ironically, the event as a whole was probably the weakest event of 1970 measured on past standards - but Heide's unbeaten series was without question. She also had three unofficial (foul) jumps over 6.90/22'7% and defeated Mickler 6:0. She has been over 6.40/ 21'0 18 times in 1970 to add to her 17 previous jumps past that distance which puts her number one in that department replacing Shchelkanova who had 32 such performances. In addition, Heide did this jumping while performing in other events at the same competitions. Heide was ranked 2nd last year and 5th in 1968.

The senior jumper of all the leaders, the 31 year old Rumanian had her best season ever except for Olympic year. She won the closest competition of the year when she annexed the European Indoor title as only 4cm/11/2" separated the first four finishers. She now has 58 jumps beyond the 6.30/ 20'8 marker to rate even with Shchelkanova. She won the Balkan Games and the Warsaw triangular against Poland/Hungary, defeated Mickler 1:0, Wilson 2:1 and Antenen 3:0 among others. Viorica was ranked 5th last year, 1st in 1968, 3rd in 1967, 10th in 1966, 4th in 1965 and 6th in 1964.







WILSON



SHERWOOD



WALLS (Peter Tempest)



BAKKER (Devan)

3.	INGRID MICKL	ER (W	EST GERMANY)	
	6.50/21'4 6.43/21'1¼ 6.55/21'6 6.58/21'7w 6.57/21'6¼ 6.54/21'5½ 6.73/22'1 6.70/21'11¼ 6.67/21'10½	(1) (1) (2) (2) (2) (2) (1) (2)	WAAA Chmps Istaf vs USA Vienna GFR Chmps Coca Cola Inv	20/6 4/7 16/7 18/7 9/8 5/9 19/9 26/9 27/9
4.	SHETLA SHERW	OOD (GREAT BRITAIN)	
	6.42/21'0¾w 6.30/20'8 6.34/20'9¾ 6.73/22'1 6.67/21'10½	(1) (3) (1) (1) (1)	British Gms WAAA Chmps vs GDR Com Games EC sf Berlin	13/6 20/6 10/7 23/7 2/8
5.	ANN S. WILSO	N (GF	REAT BRITAIN)	
-	6.33/20'8¼i 6.44/21'1½w 6.45/21'2w	(8) (1) (2)	Edinburgh	14/3 2/5 17/5

(2)

(2)

(2)

(2)

(2)

(1)

(3)

WAAA Chmps

Zurich Inv

Cm Gms Pent

Coca Cola Inv

Comm Gms

EC final

vs Poland

vs Hun/Rum

vs GDR

20/6

3/7

10/7

22/7 23/7

22/8 5/8

Runner-up in the 1969 ranking, Mickler lost only to Rosendahl and Viscopoleanu during the season and had brilliant wins at the WAAA Championships and the ISTAF meet. Her duels with Rosendahl were classic and although she lost all six competitions to her West German teammate, not a single one was decided before the final jump! Ingrid defeated Sherwood 1:0 and Wilson 2:0. She was ranked 8th in 1967, 2nd in 1967 and 5th in 64.

Sheila concentrated only on winning the Commonwealth Games this year and so successful was she with her timing in this respect that she recorded the greatest series ever - all six jumps legal and an AVERAGE of 6.66/ 21'10%. She lost the WAAA title by only one inch then chose holidays over competition after her win in the European Cup semi final, thus she had only four international competitions which lost her all chance for a better record or higher ranking. She was 10th last year, 2nd in 1968.

This pretty British girl was much more active than her older teammate and regained world class after her 1969 physical troubles. Although you may say her season was not rich with victories, it was filled with many hard fights with the leading ranked top four giving her the title of "runnerup of the year" with four second place awards at Edinburhg, Zurich, WAAA and European Cup final. Beat Walls 4:2, Duclos and Herbst 1:0 but lost 0:1 to Sarna. Ann was previously unranked in the long jump.

6.32/2018%

6.50/21'4

6.55/21'6

6.50/21'4

6.57/21 634w

6.53/21'5W

6.42/21:0%

6.39/20'11/2

6.34/2019%

6. MARGIT HERBST (EAST GERMANY)

6.05/19'10%i	(3)	GDR Ind Chmps Magdeburg GDR Chmps EC final vs Fin/Bul vs SU/Pol	15/2
6.64/21'9%w	(p)		10/6
6.61/21'8%	(1)		5/7
6.44/21'1%	(3)		22/8
6.63/21'9	(1)		16/9
6.65/21'9%	(1)		27/9
6.65/21'9¾	(1)	vs SU/Pol	27/9
5.98/19'7½	(3)	Aniversario	1/11

7. MIROSLAWA SARNA (POLAND)

6.19/20'3¾i	(3).	SU Ind Chmps	25/
6.25/20'6½i	(1)	Dynamo Inv	1/
6.19/20'3¾i	(3)	Eur. Ind Chmps	14/

8. ODETTE DUCAS (FRANCE)

6.38/20'111/2	(2)	Mericamp Mem	20/6
6.25/20'6	(1)	vs Holland	28/6
6.02/19'9	(6)	Zurich Inv	3/7
6.47/21'2¾	(1)	French Chmps	17/7
6.24/20'5%	(2)	EC sf Berlin	2/8
6.30/20'8w	(1)	Font Romeu	9/8

9. META ANTENEN (SWITZERLAND)

6.36/20'10½i	(6)	Eur Ind Chmps	14/3
6.02/19'9	(7)	Zurich Inv	2/7
6.36/20'10%	(1)	Swiss Chmps	9/8
5.89/19'4	(4)	EC sf Buchrest	2/8
6.41/21:01/2	(p)	Sw Pent Chmps	23/8
6.55/21.6	$(\bar{1})$	vs Wurttemberg	12/9
6.40/21'0	(1)	Zug	27/9

10. BURGHILD WIECZOREK (EAST GERMANY)

6.41/21'0½i	(1)	Leipzig	1/2
6.32/20'8¾i	(1)	GDR Ind Chmps	15/2
6.49/21'3½i	(1)	vs GB Indoors	21/2
6.53/21'5i	(4)	Eur Ind Chmps	14/3

A newcomer to the European long jump scene, Margit comes from the long list of pentathlonist who excel in the long jump. This helps to explain why the event has not yet reached a higher level. Herbst, (which means "autumn" in German), was a middle-class pentathlonist last year and still under 20 feet in the long jump, but when asked to substitute for Wieczorek she accepted the new responsibility and came through with a fine series of performances and some major wins, (plus a close foul at 6.70/21'11%). Margit has not been previously ranked in the long jump.

One of the few Rosendahl conquerors of the season, (at Moscow indoors). Sarna, the European champion, was third at the European Indoor Championships in that very close competition mentioned before and must be ranked this high despite no outdoor starts because the overall standard of the event was higher indoor than out. Sarna ran only the sprint outdoor, her best being 23.5 200. She was ranked 3rd last year and 10m in 1968.

Although the French jumper won no major honors, she scored 2:0 against Bakker and 1:0 vs Antenen thereby earning her first ever ranking position.

Meta had a hard time getting started in 1970 and finished as far down as 7th at Zurich. She finally began to come around in August and then the Swiss clock operator had some fine domestic jumps on artificial surfaces, but wasn't seen at the big meets and lost to Bychkova 0:2 indoors. She has not been previously ranked in the long jump.

Another jumper who did not compete outdoor as she was stopped by a broken leg. She had three fine performances in February but was only fourth in the European Indoor Championships although that was her best jump of the year. She defeated Wilson 2:0 and was 1:0 over Antenen, Herbst, Rurka and Bychkova. She was previously ranked 7th in 1967.

- 11. ALLA SMIRNOVA (SOVIET UNION). Best mark 6.35/20'10 (1st, SU Chmps); won vs USA (6.26/20'6%); 2nd GDR/Pol (6.28/20'7%).
- 12. (Tie) TATYANA BYCHKOVA (SOVIET UNION). Best mark 6.38/20'11%i, (5th Eur. Ind Chmps).
- 12. (Tie) CHI CHENG (REPUBLIC OF CHINA). Best mark 6.42/21'0%i), (1st AAU Indoor Championships).
- (Tie) JARMILA NYGRYNOVA (CZECHOSLOVAKIA). Best mark 6.21/20'4% (1st vs Pol/Hun); won Eur Junior Chmps (6.27/20'7w).
- 12. (Tie) RYSZARDA RURKA (POLAND). Best mark 6.29/20'7% (4th EC final); won Kusocinski (6.28/20'7%).
- (Tie) ALIX STEVENSON (GREAT BRITON). Best mark 6.27/20'7 (2nd British Games); won Scottish Chmps (6.39/20'111/w).
- 12. (Tie) IRINA TARASOVA (SOVIET UNION). Best mark 6.43/21'14 (1st, Izvyestia Cup).
- 12. (Tie) ELENA VINTILA (RUMANIA). Best mark 6.35/20'10 (2nd Universiade).
- 12. (Tie) MORIA WALLS (GREAT BRITAIN). Best mark 6.43/21'11/4 (2nd vs Hun/Rum); won vs Holland (6.48/21'31/4w).
- 20. CORRIE BAKKER (HOLLAND). Best mark 6.38/20'114 (Oosterbeek, June 2).

SHOT PUT

1. NADYEZHDA CHIZHOVA (SOVIET UNION)

2

OVA	(SOVIET UNION)	
(4)	SU Ind Chmps	26/2
(6)	Eur Ind Chmps	15/3
(2)	Leselidze	17/5
(1)	Kusocinski	19/6
(3)	Znamenski Mem	2/7
(1)	Moscow	12/7
(2)	vs USA	24/7
(1)	Moscow Chmps	20/8
(2)	SU Chmps	12/9
(2)	vs GDR/Pol	27/9
(2)	Izvyestia Cup	9/10
	(4) (6) (2) (1) (3) (1) (2) (1) (2) (2)	(6) Eur Ind Chmps (2) Leselidze (1) Kusocinski (3) Znamenski Mem (1) Moscow (2) vs USA (1) Moscow Chmps (2) SU Chmps (2) vs GDR/Pol

An undefeated "easy" season for the veteran thrower who was over 19 meters (62'4) six times and over 18 meters (59') in every competition. According to her coach, Viktor Alexeyev, Nadyezhda worked primarily on technique during 1970 and will concentrate on strength work during the coming year. She now has passed Tamara Press in the number of plus 17 meter (55'9) throws with a score of 79-71. Chizhova leads the alltime ten-best record with an average of 19.738/64'9 and yet she did not throw that far even once in 1970! She downed Ivanova 8:0, Friedel 4:0 and Gummel 1:0 and had only one hard fight - against Friedel in Vienna. She was ranked 1st in 1969 and 1967, 3rd in 1968, and 2nd in 1966 and 1965.

Although Ivanova never won a major meet (outside of the Kusocinski Memorial), she is number two in the world. She easily won the "veteran of the year" title and is second only to Chizhova in spite of her 38 years. She had nine marks beyond the 18 meter mark (59'). She was little known until the middle of the last year, yet she made her first international appearance in 1958! Wife of an engineer and mother of a little girl, Antonina had to face many problems as a mechanical engineer herself, but her sincere love of track and field and the dedicated support of her husband, a former middle distance runner, made the miracle possible and now Antonina finds herself in this highest ranking. Her goal now is to be a member of the Soviet team and compete in the Olympic Games in Munich. Her only previous ranking was last year when she was placed 10th.

3.	MARGITTA GUMM	EL (E	AST GETMANY)	
	18.25/59'10½	(1)	Leipzig	9/9
	18.59/61'0	(1)	vs Bul/Fin	15/9
	18.74/61'5¾	(1)	GDR Team Chmps	19/9
	18.30/60'0½	(3)	vs SU/Pol	27/9
4.	HANNELORE FRI	EDEL	(EAST GERMANY)	
	17.68/58'01	(1)	GDR Ind Chmps	15/2
	17.55/57'71	(2)	Dynamo Inv	1/3
	18.39/60'41	(3)	Eur Ind Chmps	15/3
	17.84/58'6½	(1)	GDR Chmps	4/7
	18.63/61'1½	(2)	Berlin	1/8
	18.01/59'1	(2)	EC final	22/8
	17.84/58'6½	(2)	Universiade	5/9
	17.98/59'0	(2)	GDR Team Chmps	19/9
	17.56/57'7¼	(4)	vs SU/Pol	27/9
5.	IRINA SOLONTS	OVA (SOVIET UNION)	
	18.15/59'6%i	(1)	Voroshilovgr	7/2
	17.93/58'10i	(2)	SU Ind Chmps	26/2
	17.99/59'0%i	(4)	Eur Ind Chmps	15/3
	17.60/57'9	(2)	Narodna	30/5
	17.52/57'5%	(4)	Znamenski Mem	2/7
	18.10/59'4%	(1)	Kiev	14/8
	18.18/59'7%	(2)	Moscow Chmps	20/8
	17.84/58'6%	(4)	SU Chmps	12/9

17.95/58'10% (2) Cochi meet

After illness and injuries in early season, the Olympic champion came to the 1970 track wars late in the year and competed only four times whipping Friedel 2:0, Lange, Friedrich and Khristova all 1:0 - but losing to the Soviets. Margitta was ranked 2nd last year, 1st in 1968, 2nd in 1967, 6th in 1966 and 1965, 5th in 1964, 4th in 1963 and 8th in 1962.

Hannelore made her first starts as a discus thrower winning the European Junior Championships back in 1966 at Odessa. Thereafter, she developed an interest in the shot and her improvement since last season where she had a best of 16.79/55'l is impressive. She collected second places in two big meetings, (European Indoor Championships and the European Cup final), and beat Solontsova and Khristova 1:0, Lange 4:1, Friedrich 6:0 and was over 18 meters four times. She has never been ranked before.

Included in the experimental team of Gavriil Korobkov, (formerly head coach of the SU team), Laboratory of Sports Performances, the veteran Soviet specialist showed no great progress over last season although she slightly improved her 1969 ranking place. The 37 year old Irina won the Moscow "oblast" (district) championship, a sort of USSR second string parade, but did not place at either Znamenski or at the SU Championships. She beat Khristova 2:1 and was even with Korablyeva, Lange and Nyekrasova. Solontsova was ranked 6th last year, 9th in 1968 and 10th in 1967.



LANGE (Tony Duffy)



4/10

FRIEDRICH (Tony Duffy)



FUCHS



BERENDONK (Krieger)



WESTERMANN

6. MARITTA LANGE (EAST GERMANY)

17.10/56'11/4i	(3)	GDR Ind Chmps	15/2
17.33/56'10%i	(3)	SU Ind Chmps	26/2
18.08/59'3%i	(1)	Dynamo Inv	1/3
18.09/59'4%i	(3)	Eur Ind Chmps	15/3
17.42/57'1%	(2)	Olympic Day	17/6
18.08/59'3%	(1)	GDR Chmps	4/7
18.07/59'3%	(1)	vs GB	11/7
17.68/58'0	(1)	EC sf Berlin	2/8
17.27/56'8	(4)	GDR Team Chmps	19/9

7. YELENA KORABLYEVA (SOVIET UNION)

_	26 22 /501201/1	(=)	CIL T. 2 Cl	201
	16.11/52'10%i	(5)	SU Ind Chmps	26/2
	17.31/56'9%	(1)	Leningrad	24/5
	17.25/56'7%	(5)	Znamenski Mem	2/7
	18.00/59'0%	(2)	Moscow	12/7
	18.09/59'4%	(1)	Moscow	15/7
	17.82/5815%	(3)	vs USA	24/7
	17.87/5817/2	(3)	SU Chmps	12/9
	18.21/59'9	(1)	Sochi Meet	4/10
	Ser			

8.

IVANKA KHRIST	OVA (BULGARIA)	
17.38/57'8141	(5)	Eur Ind Chmps	15/3
17.84/58 61/2	(1)	Nar mladezh	30/5
17.64/57'101/2	(1)	vs Poland	14/6
17.89/58 814	(1)	Olympic Day	17/6
18.05/59'2%	(1)	Sofia	24/7
17.99/59'0%	(1)	Sofia	24/5
17.37/57'0	(1)	EC sf Herford	2/8
17.82/58:5%	(1)	Balkan Games	15/8
17.09/56'0%	(2)	vs GDR/Fin	15/9
17-20/56:5%	(3)	Sochi Meet	4/10

The short hand/typist from Halle won the GDR title, beat Korablyeva 1:0, Boy 2:1, Friedrich 4:1 and tied with Khristova 1:1. She now has 10 marks past the 18 meter barrier - but this was the weakest season of her last three years. She was ranked 3rd in 1969 and 1968, 4th in 1967 and 1966 and 7th in 1965.

Yelena Dyenisova-Korablyeva was 30 year old when the season began and the world statisticians duely noted she ranked 42nd place on the world all time list with an undistinguished mark of 16.05/52'8. But shot putting is a good hunting ground for mothers and ladies in the fourth decade of their life as is shown by the average age of this year's top ten ranking - 30 years and 10 months as of December 1970 - the oldest event of all. Korablyeva had three 18m-plus marks, and her longest came at Sochi Eastern Countries Inter-Army meet where she beat Solontsova, Khristova and Chewinska. This is her first ranking.

The Bulgarian veteran is the only ranked shot putter not from East Germany or the Soviet Union. She had a good win at Olympic Day in tough competition and had 17 marks over the 17 meter mark - a score which exactly equalled all the 17m+ marks for her entire career. She was ranked 4m last year, 6m in 1968 and 5m in 1967.

9. INGE FRIEDRICH (EAST GERMANY) 17.30/56'9%i (4) Dynamo Inv GDR Chmps 17.95/58110% (2) 17.45/5713 vs GB 11/7 (2) 18.12/5915% (2) Berlin 1/8 17.95/58 10% 6/8 (1) Jena 17.03/55'10% (3) Universiade 5/9 17.59/57.8% (3) GDR Team Chmps 19/9 10. GALINA NYEKRASOVA (SOVIET UNION)

Unfortunately Inge must be the East German's fourth stringer in spite of a season best of 18.12/59'5%. Because of this, (being only her country's fourth best), she had little opportunity to compete outside her own nation in international competition except for the Universiade where she came third. She clearly dominated the second group of GDR's shot putters. She was ranked 7th last year and 10th in 1968.

Weaker than in 1969, her second place at the Znamenski Memorial was the only highlight of the season for yet another Soviet veteran. She tied with Solontsova and Korablyeva 1:1 and outscored Adams and Chewinska by 1:0. She was ranked 9^{th} last year.

(5) 16.99/55'9i SU Ind Chmps 26/2 17.32/56 10 (3) 1/3 Dynamo Inv 17.90/58:834 (2) Znamenski Mem 2/7 17.42/57:134 12/7 (3) Moscow 17.35/56'11 (4) vs IISA 24/7 17.38/57'0% (1) Chelyzbinsk 9/8

- 11. LUDWIKA CHEWINSKA (POLAND). Best mark 17.44/57'2% (Bydogoszcz, May 17); won vs Hun/Cze (17.08/56'5).
- 12. RENATE BOY (EAST GERMANY). Best mark 17.40/57'li (2nd, GDR Indoor Championships).
- 13. MAIANNE ADAM (EAST GERMANY). Best mark by Marianne 17.60/57'9 (Rostock, July 18).
- 14. MARLENE FUCHS (WEST GERMANY). Best mark 17.25/56'7% (1st, GFR Chmps).
- 15. (Tie) GISELA KOLB (EAST GERMANY). Best mark 16.92/55'6% (Leipzig, June 30).
- 15. (Tie) ELS VAN NOORDUYN (HOLLAND). Best mark 17.01 (2nd, European Cups semifinal at Berlin); won vs France (16.94/55'7).
- 15. (Tie) RAISA TARANDA (SOVIET UNION). Best mark 17.48/57'44; 5th Soviet Championships 16.91/55'5%).
- 18. GALINA SIDYEINIKOVA (SOVIET UNION). Best mark 16.60/54'5% (7th, Znamenski Memorial).
- 19. (Tie) JUDIT BOGNAR (HUNGARY). Best mark 16.33/53'7 (2nd vs Poland/Czechoslovakia).
- 19. (Tie) GABRIELLE MORITZ (EAST GERMANY). Best mark 16.91/55'5% (1st European Junior Championships).

DISCUS THROW

1. KARIN ILIGEN (EAST GERMANY)

56.80/186 58.86/193 57.04/187 59.52/195 63.66/208 63.18/207 61.86/202 61.60/202 63.54/208 62.04/203 60.42/198 56.10/184	(1) (1) (3) (3) (2) (10 (1) (1) (1) (1) (1) (1) (2) (2) (2) (2) (2) (2) (2) (2) (2) (2	Leipzig Clympic Day GDR Chmps vs GB Leipzig Berlin Berlin EC final Berlin Universiade vs Fin/Bul GDR Team Chmps	23/5 17/6 5/7 10/7 27/7 29/7 1/8 22/8 31/8 3/9 13/9
2. FAYNA MYEI	TATK (POA	IET UNION)	
53.04/174' 52.08/170' 54.70/179' 57.96/190' 58.24/190' 61.80/202' 58.84/193' 59.46/195' 58.16/190'	10 (2) 5 (6) 2 (1) 9 (1) 9 (1) 9 (1) 0 (1) 1 (1)	Sochi Riga Cup Znamenski Mem vs USA Moscow SU Chmps vs GDR/Pol Sochi Izvyestia Cup Alughta	29/4 5/6 3/7 23/7 30/8 13/9 26/9 5/10 9/10
3. LIESEL WES	TERMANN	(WEST GERMANY)	
62.02/203' 59.12/193' 59.92/196' 59.08/193' 58.38/191' 57.20/187' 60.41/198' 61.44/201' 56.46/185'	5 (1) 11 (1) 7 (1) 10 (1) 6 (1) 8 (1) 2 (1) 7 (2) 3 (3)	Barcelona Istaf vs USA Munich EC sf Herford GFR Chmps Cologne Inv EC final Universiade	26/5 4/7 15/7 12/7 2/8 9/8 11/8 22/8
4. ANNA MICKI	er (east	GERMANY)	
55.78/183' 58.34/191' 56.20/184' 56.70/186' 57.32/181' 55.84/183' 58.52/192'	5 (1) 4 (4) 0 (1) 0 (1) 11 (2) 2 (2)	Olympic Day GDR Chmps Berlin EC sf Berlin Halle vs Fin/Bul GDR Team Chmps vs SU/Pol	17/6 5/7 1/8 2/8 12/8 13/9 19/9 26/9

A nearly perfect year for the language student from Leipzig, Karin had 10 throws beyond the 60 meter mark (about 197'). The best prospect from Karl Bauersfeld's throwing school, Illgen recorded the second, third and fourth longest throws in history. Three splendid wins at Olympic Day, European Cup final and the Universiade highlighted her season. In spite of her dominance over the rest of the throwers, nearly all of her competitions were fiercly contested and her winning throws usually did not come until her fifth or sixth trial. She scored 1:0 over Danilova, 2:0 over Westermann, 6:3 against Hinzmann, 5:1 over Mickler and a whopping 10:0 against Spielberg. Karin was ranked 3rd last year and 3rd in 1968 and 2nd in 1967.

Another of the 1970 newcomers, Fayna came from nowhere to earn the number two ranking in the world. Last year the 25 year old from Yerevan had a best throw of 54.76/179'8 made in a local meet. In spite of the fact she had only one throw over 60 meters this year, (made at Erfurt from a rain soaked circle), she won more major honors than any other thrower except Illgen such as against the USA, the Erfurt triangular against East Germany and Poland and the Soviet Championships. She began track at age 20 and was inspired by the example of Tamara Press. At the end of her first year she had a good mark of 49.30/161'9. Now, after years of hard work and diligence, she has reaped the reward of it all and had scores of 4:2 over Danilova, 1:0 against Mickler and Spielberg and 2:2 with Solontsova. This is her first ranking.

Unable to have her usual winter training background, the world record holder was not up to her 1968-1969 standard losing some big competitions such as the European Cup Final (very close) and the Universiade. In spite of this, she improved on her 60 meter plus throws to bring her total to 2^4 , eight more than her closest rival, Illgen. She outscored Danilova 1:0, Manoliu 3:0 and 6:2 over Berendonk. She is the only "western" athlete in the top ten. Was ranked 1st 1ast year and first in 1967, second in 1968 and 1966.

Perhaps a surprising choice, we understand, but her national title and her 2nd place at Erfurt in the big triangular with Foland and the Soviet Union plus her good scores against Danilova (1:0), Hinzmenn (1:1) and Spielberg (3:3), along with her losses to Abahazi and Muravyeva at O:1 only, qualified her for fourth place in strict ranking terms. She has never been ranked before.







MANOLIU (Peter Tempest)



HINZMANN (Tony Duffy)



ILLGEN (Tony Duffy)



SPIELBERG (Fionnbar Callanan)

5. TAMARA D	DANILOVA (S	OVIET UNION)
-------------	-------------	--------------

56.22/184'5 56.00/183'8 59.70/195'10 59.20/194'2 56.36/184'11 57.18/187'7 62.54/205'2 57.84/189'9 57.98/190'2 60.66/199'0 57.22/187'8	(2) (1) (1) (3) (3) (1) (3) (2) (1) (4)	Leselidze Riga Cup Podolsk Znamenski Mem vs USA Moscow EC sf Buchrst EC final SU Chmps Minsk vs GDR/Pol	25/5 5/6 27/6 3/7 23/7 26/7 2/8 22/8 13/9 22/9
57.42/188'4 58.50/191'11	(4) (2) (2)	vs GDR/Pol Izvyestia Cup Profsoyuzi Ch	9/10

6. IRINA SOLONTSOVA (SOVIET UNION)

60.70/199'1	(1)	Leselidze	20/4
54.88/180'0	(3)	Sochi	29/4
58.10/190'7	(1)	Leselidze	25/5
57.36/188'2 56.44/185'2	(1)	Nar mladezh Znamenski Mem	30/5
56.00/18,'8	(1)	Budapest	6/7
56.64/185'10	(2)	vs USA	
57.84/18919	(1)	Moscow	26/7
59.08/193'10	(1)	Kiev	15/8
59.50/195'2	(2)	Moscow Chmps	21/8
54.98/180'4	(7)	SU Chmps	13/9
55.94/183'6	(2)	Sochi	3/10

7. GABRIELLE HINZMANN (EAST GERMANY)

58.30/191'3 57.98/190'2	(1) (2)	Leipzig GDR Chmps	23/5 5/7
61.26/200'11	(1)	vs GB	10/7
59.56/195'5	(2)	Leipzig	27/7
57.02/187'1	(3)	Berlin	29/7
59.12/193'11	(2)	Leipzig	30/6
52.88/173'6	(1)	UISP Milan	8/9

8. CHRISTA SPIELBERG (EAST GERMANY)

57.96/190'2 55.96/183'7	(2) (4)	Olympic Day GDR Chmps	17/6
58.94/19314	(3)	Leipzig	27/7
60.56/19818	(2)	Berlin	29/7
61.46/20117	(2)	Berlin	1/8
55.84/183'2	(4)	Universiade	3/9
57.46/188'6	(3)	vs SU/Pol	26/9

9.

LIA MANOLIU	(RUMAN	EA)	
56.74/186'2 57.92/190'0 58.62/192'4 56.42/185'1 56.36/184'11 54.30/178'1 56.00/183'8 59.48/195'1 58.44/191'9 58.42/191'8 55.30/181'5 56.67/185'11	(3) (2) (1) (1) (1) (2)	Rosicky Mem Istaf Munich EC sf Buchrst vs USA Cologne Inv Balkan Games Rum Nat Chmps Rum Int Chmps vs GB/Hun vs Poland Aniversario	23/6 4/7 12/7 2/8 5/8 11/8 14/8 29/8 12/9 19/9 4/10 31/10

The reigning European champion was able to win the Znamenski Memorial, but could not score a single victory against the German throwers, East or West. She also had some negative scores such as 2:3 vs Solontsova and 2:4 against Myelnik. Her excellent new Soviet record at the European Cup semi-final in Bucharest - which had a great influence on this ranking position - was a clear example of the importance of wind in this event. Her positive scores of 2:1 over both Ivanova and Muravyeva were the final determining points in deciding this ranking. Tamara was ranked second last year.

The Korobkov pupil was unable to confirm in actual competition some fantastic marks she was reported to have done in early season practice. After beating Tamara Press' Soviet record, she won only one major event in July (at Budapest) although she did win the post-USA match in Moscow and was second at the Znamenski Memorial. She defeated Muravyeva 3:2, Kleiber and Khmelevskaya 2:1 and Ivanova 2:0. She was never ranked in the past.

Something seems to be missing in the GDR talent who is often beaten in the big meetings in spite of long throws in easier competitions. Gabrielle erased another of Tamara Press' records when she set an all comers record winning against Great Britain in England, but it was only her 2:1 score over Spielberg that finally decided this position in the ranking. She was ranked 7th last year.

The former world record holder and the 1966 European Champion twice threw beyond the 60m mark, a performance she had done only once prior to this season. She fought hard in all her competitions and in most of them took the lead with fine early throws, but in the end she never won in the big competitions. Her 1:0 over Muravyeva is important in securing this ranking spot, but she also lost to Berendonk O:1. Christa was ranked first in 1966, 7th in 1967.

The really shocking fact is that Lia, the reigning Olympic champion, now 38 years of age, and senior among all ranked throwers, is still improving on her own record each year while aiming toward her sixth Olympic Games in 1972. Lia won the important competition with the Hungarians at Bucharest, but lost 0:3 to Westermann and had no direct clashes with the East Germans during the year. Despite losing the Balkan Games to teammate Ctarama, she beat her 8:4 throughout the season and also had a 3:1 lead over Berendonk. Manoliu was ranked 5th last year, 1st in 1968, 4th in 1964, 10th in 1963 and 6th in 1962 and 1960.

10. LYUDMILA MURAVYEVA (SOVIET UNION)

57.96/190'2	(2)	Leselidze	20/4
56.00/183'8	(4)	Olympic Day	17/6
55.06/18017	(4)	Znamenski Mem	3/7
57.42/18814	(2)	Moscow	26/7
61.32/201'2	(1)	Moscow Chmps	21/8
57.80/18917	(3)	Moscow	30/8
57.10/187'4	(3)	SU Chmps	13/9
60.88/199'9	(1)	Moscow	30/9
55.34/181'6	(3)	Izvyestia Cup	9/10

Lyudmila was the Soviet champion in 1967, 1968 and 1969, but found the competition mighty rough in 1970 and had to settle for third in what must be ranked as one of the Russian's strongest events. She had her personal lifetime best in winning the Moscow Championship, the only domestic meet she was able to win during the year. She was 3:1 over Ivanova. Last year she was ranked $^{4\text{th}}$, she was also $^{4\text{th}}$ in 1967 and $^{9\text{th}}$ in 1968.

- 11. (Tie) OLIMPIA CATARAMA (RUMANIA). Best mark 58.26/191'1 (1st vs GB/Hungary).
- 11. (Tie) BRIGITTE BERENDONK (WEST GERMANY). Best mark 58.10/190'7 (Schwetingen, Sept 13); 2nd Universiade (56.78/186'3).
- 13. (Tie) ANTONINA IVANOVA (SOVIET UNION). Best mark 59.50/195'2 (1st Profsoyuzi Championships).
- 13. (Tie) JOLAN KLEIBER (HUNGARY). Best mark 60.00/196'10 (Budapest, July 26); won Sochi meet (57.58/188'11).
- 15. (Tie) LYUDMILA KHMELEVSKAYA (SOVIET UNION). Best mark 57.02/187'l (Sochi, April 1); 3rd Znamenski (56.12/184'l).
- 15. (Tie) NADYEZHDA TATARINTSYEVA (SOVIET UNION). Best mark 55.72/182'9 (5th Soviet Championships).
- 17. (Tie) JUDIT ABAHAZI (HUNGARY). Best mark 57.10/187'4 (3rd Olympic Day).
- 17. (Tie) VASILKA STOYEVA (BULGARIA). Best mark 56.02/183'9 (3rd Sochi, October 5).
- 17. (Tie) ARGENTINA MENIS (RUMANIA). Best mark 55.14/180'll (3rd Rumanian Int Championships).
- 17. (Tie) NELLI SIVOPLYASOVA (SOVIET UNION). Best mark 57.04/187'l (Volgograd, June 22).

JAVELIN THROW

1. DANTELA JAWORSKA (POLAND)

54.70/179'5 57.14/187'5 57.02/187'1 58.22/191'0 3 fouls 52.40/171'11 57.34/188'1 55.90/183'4 60.36/198'0 56.16/184'3 57.72/189'4 59.14/194'0 61.44/201'7 60.56/198'8	(1) (1) (1) (1) (1) (1) (2) (1) (2) (2) (2) (1) (1)	Gyula Kusocinski vs Bulgaria vs Hun/Cze Znamenski Mem EC sf Buchrst Polish Chmps EC final Budapest Universiade vs GB vs SU/GDR vs Rumania Pol Team Chmps	6/6 19/6 14/6 27/6 2/7 2/8 9/8 22/8 23/8 6/9 12/9 26/9 3/10 10/10
---	---	--	--

This was Daniela's best season marred only by the forced absence of her major opponent Ranky. Even her three fouls at Znamenski could not diminish her success for one must always remember this is a very erratic event and with this in mind even more honors go to Jaworska for such a high standard. Her wins at the Warsaw Triangular, the Universiade and the Polish Championships well compensated a second place at the European Cup final. It is interesting to note that her Turin win was her 50% (!) throw beyond 55 meters (about 180') - the second best-ever is by Ozolina who ammassed only 29 such marks. She beat Koloska 2:0, Vidos 4:0, Saulite 3:1 and Gryziecka 5:2 - tied with Fuchs 2:2. Daniela was ranked 2nd last year, 3rd in 1968 and 1st in 1967.

2. RUTH FUCHS (EAST GERMANY)

47 . 26/155 ' 0	(7)	Nepszava Cup	14/6
56.78/186'3	(1)	GDR Chmps	3/7
57.90/189'11	(1)	vs GB -	11/7
55.96/183'7	(1)	EC sf Berlin	2/8
57.76/189'6	(1)	Jena	6/8
60.60/198'9	(1)	EC final	22/8
56.26/184'7	(1)	vs Fin/Bul	15/9
53.44/175'4	(1)	GDR Team Chmps	19/9
56.06/183'11	(3)	vs Pol/SU	26/9

The 24 year old technical drafts woman from Egelin has finally found a spot at the top after changing trainers (coach) four times - her present coach is Kærl Hellmann from Jena. Although she had only three marks beyond the 57m point during the season, she managed to win the European Cup final and the GDR Championships as well as the dual against Great Britain. Fuchs still considers the sport as one of her hobbies while she completes her paedagogy studies. She had scores of 2:0 against Saulite, 1:0 over Koloska and Marakina, and was 1:1 with Jaworska and Vidos along with a 0:1 loss to Komissar, Evyert, Gryziecka and Rudas. She has never been ranked so high before with only a 7½ in 1967 as her previous accomplishment.

3. EWA GRYZIECKA (POLAND)

53.94/176'11	(2)	Kusocinski	19/6
54.16/177'8	(3)	vs Hun/Cze	27/6
56.72/186'1	(2)	Polish Chmps	9/8
58.40/191'7	(1)	vs GB	12/9
59.48/195'1	(1)	vs GDR/SU	26/9
59.12/193'11	(2)	vs Rumania	3/10
58.70/19217	(1)	Ostrowiec	10/10
56.56/185'6	(1)	Aniversario	1/11

Ranked 116th on the world all-time list at the end of 1969 with a mediocre 52.30/171.7, this talent from Gliwice not only improved her best by 23 feet in just one season, but was also able to do her best in the toughest circumstances winning the Erfurt Triangular against the Soviet Union and East Germany (where she beat Fuchs, Saulite and Marakina). During the season she bettered her personal best six times. Her only black mark a 0:1 against Vidos. Previously unranked.

4. PETRA RIVERS (AUSTRALIA)

(1) (1) (1) (1)	Melbourne Aus Chmps Com Games Melbourne	21/2 14/3 25/7 17/10
(1)	Melbourne	14/11
	(1) (1) (1)	(1) Aus Chmps (1) Com Games (1) Melbourne

The talented Latvian born Australian caused a general sensation with her throw of 61.77/202'8 mark at the opening of the 1970/71 Australian season and showed her great potential, but ranking merits are another thing. The fact remains that Petra had no opportunity to show her talent against world class throwers outside of Urbancic and her Commonwealth Games title was practically a "no contest". She has not been ranked previously.

5.	MARA SA	ULITE	(SOVI	ET UNION)	
	50.80/1	6618	(7)	Sochi	29/4
	56.74/1	8612	(1)	Ogre	27/5
	55.22/1	81'2	(1)	Riga Cup	4/6
	53.44/1	7514	(3)	Nepszava Cup	14/6
	52.30/1	71'7	(5)	Znamenski Mem	2/7
	55.08/1	8018	(1)	vs USA	23/7
	49.54/1	6215	(2)	EC sf Buchrst	2/8
	54.52/1	78'10	(3)	EC final	22/8
	56.34/1	84'10	(1)	SU Chmps	14/9
	55.46/1	81'11	(4)	vs GDR/Pol	26/9
	52.82/1	7313	(2)	Izvyestia Cup	9/10

56.26/184'7 (1) SU Army Chmps 21/10
6. MARIA MOSKALYENKO (SOVIET UNION)

59.34/194'8	(1)	Sochi	29/4
52.44/17210	(4)	Riga Cup	4/6
51.40/16817	(6)	Znamenski Mem	2/7
54.16/177'8	(1)	Beya	9/8
51.52/169'0	(1)	Kiev	16/8
51.34/168'5	(5)	SU Chmps	14/9
52.66/17219	(2)	Sochi	4/10
56.32/18419	(1)	Izvyestia Cup	9/10

7. VALYENTINA EVYERT (SOVIET UNION)

•	AUTITEDIATION DA	J. L.M. C.L.	(DOVIET CHILDITY	
	54.62/179'2	(1)	Sochi	1/4
	53.54/175'8	(4)	Sochi	29/4
	54.54/178'11	(1)	Nepszava Cup	14/6
	52.98/17319	(2)	Znamenski Mem	2/7
	53.30/174'10	(2)	vs USA	23/7
	50.00/164'0	(3)	Universiade	6/9
	48.14/157'11	(11)	SU Chmps	14/9

Without a doubt the best javelin specialists of the Soviet Union with first places at the Soviet Championships and against the USA, the 28 year old Latvian still had no long throws to count on and even lost to Evyert 2:3, but she showed more consistency in international appearances and collected good scores against Vidos and Koloska (1:0), Marakina (4:1) and Moskalyenko (3:2) and had five marks between 55.08/180'8 and 56.34/184'10. She is another newcomer to the ranking list, this being her first ranking position.

Maria won the first (Soci) and the last (Izvyestia Cup) major Soviet domestic meets in an event where the SU has more class competitors than the rest of the world combined. The 30 year old world class athlete scored 3:1 over Evyert and Marakina and also 2:1 over Kalediene. In spite of these successes, she was not imune from being badly beaten at times in this erratic event. She was ranked fourth in 1967.

The European bronze medalist at the last championships in Athens, ranks only around 20th place in this years world list, but her usual competitive spirit credited her a better place in the rankings. Valyentina won only one major meet abroad, the Nepszava Cup, but scored important wins in several domestic competitions and was a good third at the Universiade. At Nepszava Cup she defeated Vidos and Fuchs, tying with the former 1:1 for the season as well as with Komissar at 2:2. She was ranked 5th last year.







KOLOSKA



JAWORSKA



PETERS



TIKHOMIROVA

8.	MAGDOLINA	VIDOS	(HUNGARY)
-			

59.18/194'2 51.96/170'5 53.76/176'4 56.92/186'9 54.50/178'9	(1) (2) (2) (2) (1)	Budapest Gyula Nepszava Cup vs Pol/Cze Hung Chmps	9/5 6/6 14/6 27/6 9/8
55.74/182'10 53.44/175'4	(1) (4)	EC sf Herford EC final	2/8 22/8
50.60/166'0 53.40/175'2	(2)	Universiade vs Rum/GB	6/9
57.58/188'11	(1)	Budapest	7/10

9. EVA JANKO (AUSTRIA)

EVA JANKO (AUSTRIA)	
52.62/172'7 (1) Aut Chmps	24/7
56.36/184'11 (1) Kassel	15/8
56.31/184'9 (1) vs Denmar	k 23/8
52.00/170'7 (1) vs Ita/Sw	i 20/9
51.00/167'4 (1) Barcelona	26/9
57.49/188'7 (1) Vienna	11/10

10. VYERA KOMISSAR (SOVIET UNION)

-	A Truest and important			
	51.72/169'8	(1)	Nalchik	6/4
	51.78/169'10	(4)	Nepszava Cup	14/6
	54.56/179'0	(1)	Znamenski Mem	2/7
	48-94/16016	(5)	vs USA	23/7

Her season's opener was terrific, but Magdolina was unable to keep performing at that level although she had eight throws beyond the 55m mark. The Hungarian champion was runner-up both against Rumania/Great Britain and at the Universiade, but was well under her 1969 honors. However, she was still above those who follow her in the rankings with 2:0 over Koloska and 1:0 over Komissar. Plus 4:1 over Rudas. Vidos was ranked in fourth spot last year.

Third at the Mexico Olympics, the Austrian spearthrower took time out to have a child and made her comeback in July. She was undefeated during the year but did not have any international tests against the top elite. She had three throws beyond 56m and with her unbeaten record she must be ranked - but how high? Ranked fourth in 1968.

Vyera has always performed well in the cold and in the unpublicized meets, but now the former Miss Savyenkova gained a national reputation this year as she won the Znamenski Memorial and the national title. Her form was erratic elsewhere, however, She was injured from August and unable to compete. She was ranked 9th last year.

- 11. KATHY SCHMIDT (UNITED STATES). Best mark 58.37/191'6 (Los Angeles, March 14); injured, unable to compete.
- 12. (Tie) AMELI KOLOSKA (WEST GERMANY). Best mark 56.28/184'7 (Haiger, Sep 20); won vs USA (54.44/178'7); GFR Chmp (180'11).
- 12. (Tie) NINA MARAKINA (SOVIET UNION). Best mark 55.88/183'4) (1st Profsoyuzi Chmps).
- 12. (Tie) ALEXANDRA SADOVNICHAYA (SOVIET UNION). Best mark 54.38/178'5 (Kharkov, Aug 10); 3rd SU Chmps (52.90/173'6).
- 15. NATASHA URBANCIC (YUGOSLAVIA). Best mark 56.31/184'9 (Melbourne Dec 18); 2nd Aus Chmps (53.57/175'9).
- 16. (Tie) BIRUTE KALEDIENE (SOVIET UNION). Best mark 56.10/184'0 (Vilnius, May 10).
- 16. (Tie) MARTA RUDAS (HUNGARY). Best mark 55.06/180'7 (Budapest, Oct 10); won vs Rum/GB (53.90/176'10).
- 16. (Tie) CHRISTINE SCHMIDT (EAST GERMANY). Best mark 53.90/176'10 (2nd GDR Chmps).
- 16. (Tie) JACQUELINE TODTEN (EAST GERMANY). Best mark 55.20/181'1 (1st European Junior Championships).
- 20. JADVIGA PUTINIENE (SOVIET UNION). Best mark 56.90/186'8 (Vilnius, Aug 21).

PENTATHLON

1.	BURGLINDE		POLLAK	POLLAK (EAST GI		
	5089	(1)	Sofia		24/5	
	5131	(1)	Schiel	leite		
	5085	(1)	vs SU		28/6	
	5241	(1)	Berlin	1	1/8	
	5406	(1)	· WR, GI	R Chm	ps 6/9	

Something prevented the great talent of Burglinde Pollak, a girld from the small town of Altploetzin in Mecklenburg, from being recognized as it should have been. Perhaps it was the amazing performances of others such as Chi Cheng and Rosendahl which were more popular. However, the 19 year old girl should be awarded the title of "surprise of the year. She had a high last year of 4834, but in 1970 she was over 5000 points in every pentathlon she attempted. In an unofficial test shortly before her world record, she completed all five events in 90 minutes and scored more points than the then existing world record! She also has a 54.8 400m to her credit, likes the long jump and 200 and hates the shot. Don't ALL pentathletes hate the shot? Her prediction for Munich? It will take more than 5600 for the gold. Best pentathlon marks: 13.3 - 15.57/51'1 - 1.75/5'8% - 6.20/20'4 - 23.8. Previously unranked.

2. HEIDE ROSENDAHL (WEST GERMANY)

5123	(1)	Schwetzingen	14/6
5399	(1)	GFR Chmps	13/9

Contrary to Pollak, she will have to chose between the long jump and the pentathlon for the European Championships at Helsinki next year. Heide competed in only two pentathlons during the year, winning both and missing Pollak's world record by only 7 points at the GFR Championships partially due to some misunderstanding of the hand timing for the 200 meters race. Heide's weak event, the shot, still puts her below the East German girl although her other four events are outstanding. Best pentathlon marks: 13.1 - 13.33/43'8% - 1.70/5'7 - 6.56/21'6% - 23.1. Ranked 2nd last year and lst in 1968.

3. MARY PETERS (GREAT BRITAIN)

5031	(1)	Nelfast	7/6
4992	(1)	vs Hol/Bel	14/6
4841	(1)	WAAA Chmps	27/6
5148	(1)	Comm Gms	22/7

Unbeaten in the four competitions she entered and winner of the Commonwealth Games title, Mary Peters at last completed a full season after many years of troubles with Northern Ireland's Federation. Her unusual SP/hurdles combination (16.13/52'11 and 13.6) was unheard of previously in women's competition. Best pentathlon marks: 13.6 - 16.13/52'11 - 1.67/5'5% - 5.73/18'9% - 24.3w.

4. VALYENTINA TIKHOMIROVA (SOVIET UNION)

4876	(1)	Nalchik	31/5
4952	(2)	vs GDR	28/6
5121	(1)	Rostov	4/8
5092	(1)	vs GFR	16/8
5095	(1)	SU Chmps	14/9

The 30 year old bespectacled school teacher won against GFR and lost against GDR and won the Soviet title in one of her best seasons ever since Budapest in 1966. She now has 24 pentathlons over the 4700 point mark, a world best as compared with Irina Press' total of 17. After much technical training she showed improvement in the hurdles and the long jump where she was this year among the leading SU specialists. She also was finally over the 5000 point mark. Best pentathlon marks: 13.5 - 14.34/47'0½ - 1.70/5'7 - 6.29/20'7¾ - 24.4. Ranked 5th last year and 5th in 1968, 2nd in 1967 and 1966, fourth in 1965.

5. INGRID MICKLER (WEST GERMANY)

5283	(2)	GFR	Chmps	13/9
------	-----	-----	-------	------

Only one pentathlon during the year, but the 1968 Olympic champion made it a good one as she threatened Rosendahl mainly with her background of sprinting and long jumping. She has great reserve yet in the hurdles and shot and could easily be THE pentathlonist of 1971 - (and '72?). Best pentathlon marks: 13.5 - 12.97/42'6% - 1.70/5'7 - 6.51/21'4% - 23.3. Ranked 2nd in 1968, 6th in 64, 8th in 64 and 5th in 1967.

6. MARGIT HERBST (EAST GERMANY)

4	989	(1)	Magdeburg	10/5
4	883	(1)	Erfurt	24/5
5	141	(1)	Magdeburg	7/6
5	215	(2)	GDR Chmps	6/9

Last year Margit had a lifetime best of only 4599 points. In 1970 the Magdeburg student showed a big potential in early season trials and had a scintilating duel with Pollak in the GDR Championships when Pollak set the world record. Under ranking criterions, she must be ranked last of the very close group of Pollak's biggest contenders. Best pentathlon marks: 13.4w - 14.82/48'7½ - 1.68/5'6 - 6.64/21'9\%w - 24.2. Herbst was previously unranked in the pentathlon.

7. TATYANA KONDRASHOVA (SOVIET UNION)

4759	(2)	Nalchik	31/5
4929	(3)	vs GDR	28/6
5027	(2)	vs GFR	16/8
4884	(1)	Universiade	3/9
4730	(1)	Profsoyuzi	21/10

One of the few new talents emerging this season among last year's Soviet teenagers. The 20 year old Tatyana won the Universiade, overcoming Angelova in the final event, and accomplished a fine trio of wins at the SU Championships in the 200m, 100m and 4x100m relay. The Leningrad student also set the USSR 100m hurdle record 13.3) during the season and was consistent in the sprints as well. Her best pentathlon marks: 13.8 - 11.71/38'5 - 1.70/5'6 - 6.11/20'0% - 23.6. She had never been ranked in the pentathlon before.

8. NEDYALKA ANGELOVA (BULGARIA)

4859

4907	(1)	Sofia	TO/2
4780	(2)	Schielleiten	7/6
4886	(1)	Bulg Chmps	27/6
4020	(1)	Balken Games	15/8

(2) Universiade

The Bulgarian prospect, in spite of not possessing much speed, maintained her nation's tradition in pentathloning gaining second place in both the Universiade and at Schielleiten where she defeated Sterk and Skolobanova, and winning the Balkan Games plus her own national title. Best pentathlon marks: 13.8 - 13.24/43'5% - 1.70/5'7 - 6.23/20'5% - 25.4. She was ranked 9th last year.

9.	MIEKE	STER	K (HOLLAND)	
			vs GB/Belg	14/6
	4828	(3)	Universiade	3/9
	4806	(1)	vs GFR	20/9

10. ANN S. WILSON (GREAT BRITAIN)

4921	(3)	vs Hol/Belg	14/6
5037	(2)	Comm Gms	22/7

Only 12th in the World List, the Netherland speedster, (a member of the Olympic sprint relay team), won against GFR and had three performances over the 4800 mark, and these were the deciding factors in her ranking position. She outscored van Beek 2:0, Wilson and Mack 1:0 to strengthen her ranking position. Best pentathlon marks: 13.5 - 11.88/38'11% - 1.66/5'5% - 6.08/19'11% - 23.9w. Previously unranked.

A full international since 1966 although she turned 21 only at the end of this year, Ann trained harder than ever this winter to get revenge for her exclusion from the GB team at the 1969 European Championships. Her reward came in the shape of personal bests set or equalled on 16 occasions this season! She added 400 points to her pentathlon score and outscored van Beek 1:0. Best pentathlon marks: 13.6w - 11.04/3612% - 1.74/518% - 6.55/21.6 - 24.5w. Previously unranked.

11. JITKA BIRNBAUMOVA (CZECHOSLOVAKIA). Best mark 4868 (Copenhagen, June 21); won vs Pol/Hum (4860).

12. KAREN MACK (WEST GERMANY). Best mark 4939 (3rd vs SU).

13. MIEP VAN BEEK (HOLLAND). Best mark 4925 (1st Holland Championships).

14. (Tie) MONIKA PEIKERT (EAST GERMANY). Best mark 4772 (4th vs SU); won European Junior Chmps (4578).

14. (Tie) LYUDMILA SKOLOBANOVA (SOVIET UNION). Best mark 4793 (4th Universiade); won SU Jr Chmps (4770).

14. (Tie) CHRISTEL VOSS (WEST GERMANY). Best mark 4812 (4th vs SU).

17. (Tie) CORNELIA POPESCU (RUMANIA). Best mark 4762 (Bucharest, May 28); won vs Italy/France (4708).

17. (Tie) MARIA SYKORA (AUSTRIA). Best mark 4831 (Schielleiten, Oct. 18); won Austrian Chmps (4570).

19. (Tie) CORRIE BAKKER (HOLLAND). Best mark 4798 (3rd vs GFR).

19. (Tie) RYSZARDA RURKA (POLAND). Best mark 4760 (1st Polish Championships).

Which nation grabbed off the most places in the 1970 World Ranking? In the past we have had only the top 10 ranked, but now we have added 11-20, a sort of "second division". Taking into account only the top 10, the East Germans win the title, but adding the second 10 we come up with the Russians as the winners. We have listed them below and you can award the title of the top nation in the world to your interpretation of the statistics.

	TOP 10			SECOND 1	.0		TOTAL		
1. USSR 2. GDR 3. GFR 4. GB 5. POL 6. USA 7. AUS 8. HOL HUN 10.RUM 11.BUL ROC CZE 14.FRA	Track 2 12 7 6 2 5 4 4 2 2 0 4 0 1 2	Field 16 14 6 4 3 0 2 1 1 3 3 0 2 1 1	Total 18 26 13 10 5 5 6 5 3 5 3 4 2 2	Track 4 6 5 6 8 6 2 3 0 0 0 2	Field 17 8 6 2 4 1 0 4 5 4 2 1 3 0 1	Total 21 12 12 12 10 9 6 6 8 4 2 1 3 2 1	Track 6 16 13 11 8 13 10 6 5 2 0 4 0 3 2	Field 33 22 12 6 7 1 2 5 6 7 5 1 5 1 2	Total 39 38 25 17 15 14 12 11 11 9 5 5 4 4
AUT YUG 17 • GUBA S Afr SWI 20 • GHA CAN JAM SWE ITA 25 • UGA DEN NOR	2 1 1 0 0 2 0 1 1 1 0 0 0 0	000000000000000000000000000000000000000	321012110000	2 3 1 0 1 1 1 1	000000000000000000000000000000000000000	22320111111111	2 3 3 1 2 2 2 2 1 1 1	200000000000000000000000000000000000000	433322222111







1971's FIRST INDOOR WORLD RECORDS go to (left to right), HEIDE ROSENDAHL, West Germany, with a new mark of 8.0 for the 60 meter hurdles and a record-equalling 6.5 for the 50 yard hurdles; England's MARGARET BEACHAM who broke Doris Brown's 1500 meter mark with a clocking of 4:20.5; and NADYEZHDA CHIZHOVA, Soviet Union, who improved her own shot put mark to 61'1. (Rosendahl photo by Fionnbar Callanan from "Athletics Weekly".)



Photo by Tony Duffy

LILLIAN BOARD 1949-1971

Munich, Germany, December 26:-Lillian Board, Golden Girl of British track, died here today from cancer at the age of 22 near the Olympic stadium where she had hoped to run in the 1972 Olympic Games. She lost her race against cancer after a six month battle.

The daughter of a London bricklayer was voted Britain's top sportswoman of 1970 but she was too weak to receive the

The Cockney girl who was quick to smile even in defeat narrowly missed a gold medal in the 400 meters at the 1968 Mexico City Olympics, settling for a silver after being edged by Colette Besson of France in the final yards.

The greatest victories in her short career came in the 1969 European Games in Athens where she won the 800 meters gold medal, anchored Britain to victory in the 1600m relay and was honored as the outstanding woman competitor.

Only last June, a month after her illness was diagnosed, she helped set a world record, running the last leg for the British 3200m women's relay to a record time of 8:28.7.

She was expected to reach new heights in her career at the Commonwealth Games in Edingburgh last July but illness prevented her from competing.

Miss Board, who learned of the nature of her illness only in early November, sought the aid of Dr. Josef Issels, the controversial exponent of "natural methods" of treating cancer, in a last ditch effort to overcome the disease.

"I want to get well again", she said at that time. trust Dr. Issels, and I want to run again."

She died in her sleep. Her parents, twin sister and her boy friend were with her when she died.

I won't forget her after she lost the Olympic final in Mexico. She just happened to be in the same resting room as Chi and I as we waited for the hurdles final. What do you say to a favorite who has just lost the Olympic gold medal? I needn't have worried. She came in, said "Hi", then "Good luck" - then I think she said "Damnit!". Then she smiled again. She was the Golden Girl.

ALL TIME TOP TEN from 'Athletisme'

11.0	Tyus, USA, 1968
	Chi Cheng, ROC, 1970
	Meissner, EG, 1970
11.1	Klobukowska, Pol, 1965
	Kirzenstein, Pol, 1965
	Samotessova, SU, 1968
	Bailes, USA, 1968
	Ferrell, USA, 1968
	Boyle, Aus, 1968

.0	Tyus, USA, 1968	22.4	Chi Cheng, ROC, 1970
	Chi Cheng, ROC, 1970	22.5	Szewinska, Pol, 1968
	Meissner, EG, 1970	22.7	Boyle, Aus, 1968
.1	Klobukowska, Pol, 1965		Meissner, EG, 1970
	Kirzenstein, Pol, 1965	22.8	Burvill, Aus, 1964
	Samotessova, SU, 1968		Ferrell, USA, 1968
	Bailes, USA, 1968		Lamy, Aus, 1968
	Ferrell, USA, 1968	22.9	Rudolph, USA, 1960
	Boyle, Aus, 1968		Klobukowska, Pol, 1967
			Bailes, USA, 1968
O M	eters	800 M	eters
	0.000	000 11	COCLD

400 M	eters
51.0	Neufville, Jam, 1970
51.2	Sin Kim Dan, NK, 196
51.7	Duclos, Fra, 1969
	Besson, Fra, 1969
52.0	Cuthbert, Aus, 1964
52.1	Pollock, Aus, 1965
	Board, GB, 1968
	Hammond, USA, 1969
52.2	Chi Cheng, ROC, 1970
52.4	Frese, WG, 1970
	Brown, Aus, 1970
7500	V-+
T200	Meters

52.2 Chi Cheng, ROC, 1970 52.4 Frese, WG, 1970 Brown, Aus, 1970	2:01.8 Silai, Rum, 1968 Hoffmeister, EG, 197
1500 Meters	100m Hurdles
4:10.7 Jehlickova, Cze,1969	12.7 Sukniewicz, Pol, 1970
4:11.9 Gommers, Hol, 1969	Balzer, EG, 1970
4:12.0 Pigni, Ita, 1969	12.8 Chi Cheng, ROC, 1970
4:12.2 Burneleit, EG, 1970	12.9 Jahns, EG, 1970
4:13.0 Keizer, Hol, 1970	Bufanu, Run, 1970
Tittel, WG, 1970	13.0 Podeswa, EG, 1970
4:13.2 Bragina, SU, 1969	13.1 Bach, WG, 1970
4:13.4 Pangelova, SU, 1970	Kilborn, Aus, 1970
	, , , , , , , ,

High	
6 5/4	Balas, Rum, 1961
6'1%	Schmidt, EG, 1968
	Lazareva, SU, 1970
6'114	Hrepevnik, Yug, 1970
6:034	
	Hubnerova, Cze, 1970
	Popescu, Rum, 1970
6:01/2	Komka, Hun, 1970
610	Brown, Aus, 1964

Schulze, EG, 1968

Blagoyeva, Bul, 1969

Mracnova, Cze, 1969

4:15.2 Kleinau, EG, 1969 4:15.4 Ridley, GB, 1969

	Long Ju	amp
	22'5%	Rosendahl, WG, 1970
	2214%	Viscopoleanu, Rum, 1968
	22'2%	Rand, GB, 1964
	22'1	Mickler, WG, 1970
C		Sherwood, GB, 1970
	21'10%	Szewinska, Pol, 1968
	21'10%	Talisheva, SU, 1968
	21 9 9 34	Herbst, EG, 1970
	21 91/2	Ammann, Swi, 1969
	21 634	Wieczorek, EG, 1968

209'10 Westermann, WG, 1969

Discus Throw

Nowak, Pol, 1970 Rosendahl, WG, 1970 Zebrowska, Pol, 1970

1:58.0 Sin Kim Dan, NK, 1964 2:00.5 Nikolic, Yug, 1968 2:00.9 Manning, USA, 1968 2:01.0 Pollock, Aus, 1967 2:01.1 Packer, GB, 1964 2:01.2 Willis, Aus, 1962 2:01.4 Chamberlain, NZ, 1962 Board, GB, 1969

	Brill, Can, 1970
Shot P 67'0¼ 65'11¼ 62'1¾ 61'7½ 61'1½ 61'0 59'9	Chizhova, SU, 1969 Gummell, EG, 1969 Ivanova, SU, 1970 Lange, EG, 1968 Friedel, EG, 1970 T.Press, SU, 1965
59'5½ 59'4½ 59'2¾	Korablyeva, SU, 1970 Friedrich, EG, 1970 Solontsova, SU, 1970 Khristova, Bul, 1970
Javelin 204'8 202'7 201'7 201'4 198'9%	Gorchakova, SU, 1964 Rivers, Aus, 1970 Jaworska, Pol, 1970 Ozolina, SU, 1964 Fuchs, EG, 1970

Holland, 1968

44.2 France, 1968

Australia, 1968

Soviet Union, 1968

West Germany, 1968

East Germany, 1968 Poland, 1964 43.7 Great Britain, 1968

65'11¼ 62'1¾ 61'7½ 61'1½ 61'0 59'5½	Ivanova, SU, 1970 Lange, EG, 1968 Friedel, EG, 1970 T.Press, SU, 1965 Korablyeva, SU, 1970 Friedrich, EG, 1970	208'10 Illgen, EG, 1970 205'2 Danilova, SU, 1970 202'9 Melnik, SU, 1970 202'2½ Spielberg, EG, 1968 202'2 Muravyeva, SU, 1970 200'll Hinzmann, EG, 1970 199'1 Solontsov, SU, 1970
59 ' 4½ 59 ' 2¾	Solontsova, SU, 1970 Khristova, Bul, 1970	196'10 Kleiber, Hun, 1970 196'2 Popova, SU, 1968
Javelii 204'8 202'7 201'7 201'4 198'9% 198'9 198'8 198'7 196'4	Gorchakova, SU, 1964 Rivers, Aus, 1970 Jaworska, Pol, 1970 Ozolina, SU, 1964 Fuchs, EG, 1970 Ranky, Hun, 1969 Friedrich, USA, 1967 Penes, Rum, 1964 Koloska, WG, 1969	Pentathlon 5406 Pollok, EG, 1970 5398 Rosendahl, WG, 1970 5352 Prokop, Aut, 1969 5283 Mickler, WG, 1970 5215 Herbst, EG, 1970 5148 Peters, GB, 1970 5121 Tikhomirova, SU, 1970 5046 Antenen, Swi, 1969 5037 Wilson, GB, 1970
4x100 F 42.8 U 43.3 C	Relay United States, 1968 Cuba, 1968	4x400 Relay 3:30.8 Great Britain, 1969

54		Pollok, EG, 1970
	5398 I	Rosendahl, WG, 1970
)	5352 I	Prokop, Aut, 1969
	5283 I	Mickler, WG, 1970
		Herbst, EG, 1970
		Peters, GB, 1970
57		likhomirova, SU, 1970
		Intenen, Swi, 1969
		Jilson, GB, 1970
	4x400 F	
	7.70	Con t Dail in 1960
	2:30.0	Great Britain, 1969
	7.70 0	France, 1969
	3:32.0	01-71-
		West Germany, 1969
	3:33.6	, -, -
	3:33.7	Soviet Union, 1969
	3:35.4	Sweden, 1969
	3:35.8	Hungary, 1969
	3:36.2	Denmark, 1969
	3:36.5	Poland, 1970

1970 WORLD CHAMPIONSHIPS

Again for 1970 WTFW conducted a "Theoretical World Championship". The selection listed below are the result of the voting by WTFW correspondents from all over the world. This year 42 voters from 26 different nations sent in their choices, listing their first three selections in each event. The athletes were scored 5 for first, 3 for second and 1 for third. The number of first place votes is listed in parenthesis after the athlete's name. For an interesting comparison with the World Ranking as compiled by Jan Popper and Luigi Mengoni, their ranking is listed in parenthesis following the place of the athlete by the correspondents. In most cases it is similar. The correspondents whose votes were counted this year include the following: Palle Lassen (Denmark), Sy Yinchow (Philippines), Milan Skocovskyi (Czechoslovakia), Alfred Janecky (Czechoslovakia), Yves Pinaud (France), Vince Reel (USA), Ted Radcliffe (Canada), Wang Ching-Cheng (Republic of China), Fritz Steinmetz (West Germany), Alfonso Poseda (Spain), Calvin Brown (USA), Jan Koumans (Holland), Henri Schubert (Australia), Herman Guzman Soto (Chile), Einar Otto Oren (Norway), Andre Alberty (France), Luigi Mengoni (Italy), Jan Popper (Czechoslovakia), Erich Kamper (Austria), Abraham Green (Israel), Elio Trifari (Italy), Laurence Booth (New Zealand), Ernst Elert (East Germany), Torsten Lindquist (Finland), Cliff Temple (England), Peter Martin (England), Andrew Huxtable (England), Nic Lemmens (Holland), Turhan Goker (Turkey), Jeff Johnson (USA), Atsushi Hoshino (Japan), Gert le Roux (South Africa), Erik Aarset (Norway), Zoltan Subert (East Germany), Gurbaksh Singh Kler (Malaysia), Bill Peck (USA), Richard Ashenheim (Jamaica), Kauko Niemela (Finland), Stefan von Devan (West Germany), Josep Corminas (Spain), Rolf van der Laage (West Germany), Dick Bank (USA).

100 METER DASH:-Four athletes dominated the voting and received nearly all the points. Chi was the favorite of 33 voters with Meissner getting 7 first place votes. Of the top four only Chi and Davis met in actual competition.

1	(1)	Chi Cheng, Rep of China (33)	180	
2	(2)	Renate Meissner, East Germany (7)	114	
3	(3)	Iris Davis, USA (1)	45	
4	(4)	Raelene Boyle, Australia	21	
5	(12)	Barbara Ferrell, USA (1)	9	
6	(7)	Wilma van den Berg, Holland	4	
	(5)	Ingrid Mickler, West Germany	4	
8	(10)	Miguelina Cobian, Cuba	1	

200 METER DASH:-An overwhelming win here for the new world record holder as Chi received 40 of the 42 first place votes. Again Meissner was runner-up while Boyle moved to third. The rest of the field was far behind.

1	(1)	Chi Cheng, Rep of China (40)	206
2	(2)	Renate Meissner, East Germany (1)	101
3	(3)	Raelene Boyle, Australia	60
4	(-)	Barbara Ferrell, USA (1)	5
5	(-)	Mavis Laing, USA	2
6	(11)	Miguelina Cobian, Cuba	1
	(5)	Alice Annum, Ghana	1
	(8)	Gyorgy Balogh, Hungary	1
	(9)	Wilma van den Berg, Holland	1

400 METER DASH:-A waltz for new world record holder Marilyn Neufville as she and Chi received all the first place ballots. A real fight for the third spot with Hammond, Besson, Frese and Brown all close with the USA champion Mavis Laing almost frozen out and forgotten by the voters.

(1)	Marilyn Neufville, Jamaica (35)	193
		83
(3)	Kathy Hammond, USA	26
(6)	Colette Besson, France	24
(5)	Christel Frese, West Germany	22
(11)	Sandra Brown, Australia	16
(9)	Mavis Laing, USA	6
(4)	Helga Fischer, East Germany	5
(12)	Judith Ayaa, Uganda	2
(10)	Maria Sykora, Austria	2
	(2) (3) (6) (5) (11) (9) (4) (12)	(1) Marilyn Neufville, Jamaica (35) (2) Chi Cheng, Rep of China (7) (3) Kathy Hammond, USA (6) Colette Besson, France (5) Christel Frese, West Germany (11) Sandra Brown, Australia (9) Mavis Laing, USA (4) Helga Fischer, East Germany (12) Judith Ayaa, Uganda (10) Maria Sykora, Austria

800 METER RUN:-East Germany's Gunhild Hoffmeister dominated the voting for the two-lapper although seven athletes received first place votes. Sykora and Janze waged a dingsong battle for second with Sykora getting the nod from the correspondents and Janze from the rankers Popper & Mengoni.

-	OLI	espo	Ideirop and democ from one remons	we To To co	
	_	(1)	Gunhild Hoffmeister, East Germany	y (14)	
	2	(3)	Maria Sykora, Austria (7)		72
	3	(2)	TIER GOOD CO. C.	11)	63
	4	(4)	Vera Nikolic, Yugoslavia (4)		37
	5	(9)	Karin Burneleit, East Germany (1	+)	35
	6	(5)	Ileana Silai, Rumania (1)		16
	7	(6)	Ilja Keiser, Holland (1)		13
	8	(7)	Sheila Carey, Great Britain		5
	9	(12)	Cheryl Toussaint, USA		1
		(-)	Falck		1

1500 METER RUN:-Another close contest with four athletes dominating the voting and Karin Burneleit winning by virtue of many first place votes. This is one of the very few instances where the voters and the rankers disagreed as Burneleit was ranked only 7th by Popper and Mengoni.

	(7) (4)	Karin Burneleit, East Germany (18) Ellen Tittel, West Germany (5)	112 73
3	(1)	Paoli Pigni, Italy (9)	71
4	(3)	Ilja Keizer, Holland (6)	62
5	(2)	Gunhild Hoffmeister, East Germany (3)	29
6	(8)	Rita Ridley, Great Britain	5
7	(16)	Francie Larrieu, USA	4
	(5)	Lyudmila Bragina, Soviet Union	4
9	(6)	Tamara Pangelova, Soviet Union	3
10	(-)	Doris Brown, USA	1
	(-)	Kathy Hammond, USA	1

100 METER HURDLES:-Veteran Karin Balzer wins this four-way battle while Teresa Sukniewicz, in spite of getting fewer first place votes than Chi, wound up second. Balzer defeated both Sukniewicz and Kilborn during the year, did not meet Chi.

		Karin Balzer, East Germany (20) Teresa Sukniewicz, Poland (8)	139
		Chi Cheng, Rep of China (13)	88
		Pam Kilborn, Australia (1)	28
		Anneliese Jahns, East Germany	3
6	(6)	Pat Johnson, USA	1
	(10)	Valeria Bufanu, Rumania	1

200 METER HURDLES:-Another four-way fight with Sukniewicz winning out by virtue of more first place votes. Popper and Mengoni did not rank the 200mH.

1	Teresa Sukniegicz, Poland (18)	128
2	Chi Cheng, Rep of China (12)	76
3	Anneliese Jahns, East Germany (3)	68
3 4	Pam Kilborn, Australia (7)	66
5	Danuta Strazynska, Poland	10
6	Valeria Bufanu, Poland (1)	9
7	Maureen Caird, Australia	7
8	Karin Balzer, East Germany	14
9	Pat Hawkins, USA	2

HIGH JUMP:-Again very close competition in the voting, this time involving five outstanding athletes who traded wins during the season. Austria's Ilona Gusenbauer with 15 first place votes won out by virtue of her consistency.

1	(1)	Ilona Gusenbauer, Austria (15)	113
2	(5)	Antonina Lazeryeva, Soviet Union (5)	73
3	(2)	Rita Schmidt, East Germany (9)	72
4	(3)	Snezhana Hrepevnik, Yugoslavia (6)	54
5	(6)	Milena Hubnerova, Czechoslovakia (6)	53
6	(7)	Debbie Brill, Canada	10
7	(4)	Cornelia Popescu, Rumania	5

1970 WORLD CHAMPIONSHIPS (Continued)

LONG JUMP:-A decisive win for Heide Rosendahl and a good battle for runner-up spot. Rosendahl was undefeated outdoors and set the world record at 22'5% at the Universide.

1	(1)	Heide Rosendahl, West Germany	(40)	206
2	(4)		(2)	71
3	(3)	Ingrid Mickler, West Germany		65
4	(2)	Viorica Viscopoleanu, Rumani		29
5	(6)	Margit Herbst, East Germany		4
6	(5)	Ann Wilson, Great Britain		3

SHOT PUT:-The only "clean sweep" of the competition. For the second year in a row Nadyezhda Chizhova got every first place vote to completely dominate her specialty.

	(1)	Nadyezhda Chizhova, Soviet Union (42)	210
2	(3)	Margitta Gummel, East Germany	74
	(2)	Antonina Ivanova, Soviet Union	59
4	(4)	Hannelore Friedel, East Germany	24
	(6)	Maritta Lange, East Germany	9
6	(5)	Irina Solontsova, Soviet Union	2

DISCUS THROW:-East Germany's Karin Illgen rose to the top in 1970 and replaced Leisel Westermann as the world best. Between them they gathered all the first place votes with Illgen getting most of them.

1 (1)	Karin Illgen, East Germany (38)	196
2 (3)	Liesel Westermann, West Germany (3)	120
3 (5)	Tamara Danilova, Soviet Union	22
	Faini Melnik, Soviet Union	14
5 (9)	Lia Manoliu, Rumania	6
6 (8)	Christa Spielberg, East Germany	3
7 (10)	Lyudmila Muravyeva, Soviet Union	1
(6)	Irina Solontsova, Soviet Union	1
(13)	Jolan Kleiber, Hungary	1

JAVELIN THROW: -DanielaJaworska of Poland captured the victory here and with Popper/Mengoni in an event never noted for its consistency. Five athletes received first place votes.

1	(1)	Daniela Jaworska, Poland (24)	155
2	(2)	Ruth Fuchs, East Germany (10)	108
3	(4)	Petra Rivers, Australia (6)	52
4	(6)	Maria Moskalyenko, Soviet Union (1)	25
5	(8)	Magdolna Vidos, Hungary (1)	19
		Ewa Gryziecka, Poland	8
7	(11)	Kathy Schmidt, USA	5
8	(9)	Eva Janko, Austria	1

PENTATHLON:-A real upset in the voting as WTFW correspondents voted West Germany's Heide Rosendahl the top honor over East Germany's world record holder Burglinde Pollak. Heide received 30 first place votes to only 11 for Pollak to secure the victory. Surprise vote getters were Liese Prokop and Chi both of whom have been away from the pentathlon wars for some

1	(2)	Heide Rosendahl, West Germany	(30)	186
2	(1)	Burglinde Pollak, East Germany	(11)	131
3	(5)	Ingrid Mickler, West Germany		43
4	(3)	Mary Peters, Great Britain		11
5	(-)	Liese Prokop, Austria		3
6	(6)	Margit Herbst, East Germany		2
7	(-)	Meta Antenen, Switzerland		1
	(-)	Chi Cheng, Rep of China		1



From Nicaragua comes two fresh talents, Russel Carrero (left) and Lourdes Rodriguez. Miss Carrero holds the national records in the 100, 200, 400, 1500, 100mH, 200mH, LJ and pent-



With shoes designed according to orthopedic principles to give you natural foot action and help you get full use of your abilities. Take advantage of the built-in performance in New Balance shoes. They're light with lots of GO-POWER. You'll like the fit and comfort. And the special design helps prevent foot, leg and knee problems. Put it all together with the shoe that has more going for you.

AVAILABLE IN EXACT SIZES

B, C: 41/2-13 D, E: 6-13 Non-stock sizes available

Order From Your Dealer Or Direct From New Balance

CANADA: Michel Rose 6976 Des Erables #3 Montreal 330, Quebec

BALANCE 176 BELMONT ST.

ATHLETIC SHOE CO. WATERTOWN, MASS. 02172

ANNUAL HANFORD

LION'S CLUB

INVITATIONAL

APRIL 17, 1971

P.O. BOX 698 HANFORD, CALIFORNIA

CLUB RECORD CONTEST

And still the interest in WTFW's Club Record Contest grows! We are thankful to Dick Bank for the translation of the Russian Clubs and to correspondent Winfried Kramer the up-to-date records of the West German Clubs. The Russians, with their powerful field event performances, have taken over the top spots in the world while the Los Angeles Track Club leads the USA division. Next listing will come in the July issue, so keep us informed of new club records. (Marks converted to meters.)

ision. Next listing wi	LI COME		orally and or	_			COLLACTOR	sa to meters.
UNITED STATES CLUBS	POINTS 14381	1-Dyna 100	mo (SU)	- 14926 Lyudmila Golomazova		estnik (SU) - 14750 Vyera Popkova		ak (SU) - 14637 Tatyana Novikova
1. Los Angeles TC 2. Millbrae Lions	13339	200		Maria Itkina				Raisa Olontsova
3. Angels TC	13138	400		Maria Itkina	200	Natalia Chistyakova	54.4	Olga Kleyn
4. Cleveland Rec TC	12814	-		Alla Krivoshchekova		Lyudmila Lysenko	2:03.7	Zoya Skobtsova
5. Albuquerque OC	12504			Lyudmila Bragina	4:20.4	Larisa Safronova	4:22.7	Katalina Prodan
6. Ohio TC	12422	100H	10000	Lia Khitrina		Rimma Larionova		Kira Kuzmina
7. Mayor Daley YF	12361	200H		Galina Mitrokhina		Marina Nikiforova	27.0	Tamara Stratyus
8. Nebraska TC	12224	HJ		Valentina Kozyr	0.1	Taisya Chenchik	610%	Antonina Lazaryeva
9. Delaware TFC	12129	LJ		Tatyana Talisheva		Tatyana Shchelkanova	20'10	Lyudmila Pogrebnyak
10. Laurel TC	11779	SP		Irina Solontsova		Nadyezhda Tsyerkova	67'014	Nadyezhda Chizhova
11. Kalispell Tmbtts	11637		199'1	Irina Solontsova	19214	Antonina Popova	181'10	Tamara Danilova
12. Ozark TC	11485	JT	185'0	Maria Dubograyeva	20415	Yelena Gorchakova	195'6	Vyera Savyenkova
13. Atoms TC	11476	Pent	4660	Tatyana Aleksandrov	a 4687	Galina Bystrova	4876	Valentina Tikhomva
14. Compton TC	11315		(att) -			-1	6-Tag A	ngeles TC - 14381
15. Topeka Cosmo Club	11288	CANADA CONTRACTOR OF THE PARTY	(SU) - 1			zhennyie (SU) - 14472	11.0	Chi Cheng
16. Dave's Speedettes	11234	100	11.1	Lyudmila Samotyesov		Galina Bukharina Nad. Besfamilnaya	22.4	Chi Cheng
17. Falcon TC	11223	200	23.0 53.7	Lyudmila Samotyesov		Yekaterina Parlyuk	52.2	Chi Cheng
18. Phoenix TC	11204	400	2:04.8	Lyudmila Samotyesov Inna Nishchuk	2:04.0	Tamara Dmitriyeva	2:14.7	Pat Cole
19. Canton TC	11095		4:22.1		4:20.7	Tamara Dmitriyeva	4:38.0	Pat Cole
20. Oregon TC	11083	100H	13.9	Galina Sobolyeva Anna Zadoshchenko	14.2	Natalya Suprun	12.8	Chi Cheng
21. Long Beach Comets	10982	200H	27.4	Tatyana Klimchuk	26.7	Roza Babich	26.2	Chi Cheng
22. SEMO TC	10916	HJ	5'8%	Klara Pushkaryeva	5'9%	Galina Dolya	5'74	Sharon Callahan
23. Will's Spikettes	10742	LJ		Tatyana Bychkova	22'1	Tatyana Shchelkanova	21'0%	Chi Cheng
24. Flanagan Clan	10634	SP	61'0	Tamara Press	55 9 9 34	Galina Nyekrasova		Pat Bank
25. Illini TC	10610		195'10	Tamara Press	194'4	Lyudmila Murayeva	175'1	Olga Connolly
26. Seattle Olympic C	10518		181'2	Alvetina Shastiko	186'2	Marite Saulite	167'3	Babs Brandon
27. Chicago Heights TC	10430	Pent	4502	Galina Gracheva	4633	Tatyana Arkipova	4735	Pat Bank
28. Motor City TC	10404		550000					
29. Wolverines	10246			(EG) - 14257		th (SU) - 14196	Control of the last of the las	o Berlin (EG) - 14190
30. Iowa TC	10220	100	11.7	Ute Hiemisch	11.6	Tatyana Novikova	11.5	Gisela Birkemeyer
31. Santa Ynez TC	10185	200	23.9	Ute Hiemisch	24.4	Tatyana Kondrashova	23.5	Christa Stubnick
32. SC Missiles	10178	400	56.4	Regina Kleinau	54.7	Anna Zimina	54.4	Monika Zehrt
33. Liberty AC	10152		2:05.7	Regina Kleinau	2:04.4	Anna Zimina	2:02.2	Karin Burneleit
34. Tennessee State U	10027		4:15.2	Regina Kleina	4:23.2	Maria Petrova	4:12.2	Karin Burneleit
35. Lassen Cinderellas	9905	100H	15.0	Angela Schmalfeld	13.7	Tamara Kapysheva	13.7	Inge Koppen
36. Lipke TC	8206	200H	28.5	Marion Grube	27.8		27.8	Eva Maletzki
37. Siuslaw HS	7989	HJ	6'11/2	Rita Schmidt	5'81/2		5'10	Gabrielle Thiele
38. Knoxville TC	7275	LJ	21'6%	Burghild Wieczorek			21'3%	Hildrum Laufer
39. Alcorn A&M	7165	SP		Margitta Gummel		Antonina Ivanova	53 734	Marianne Adam
40. Penn Striders	7165	DT	208'10		194'6	Tamara Danilova	188'4	Inge Schwalbe
41. Shore AC	6924	Pent	4419	Angela Schmalfeld	4780	Tatyana Kondrashova	4219	Marianne Adam
42. Sports Internatnal	6236	no Energ	rie (Aus	tria) - 1418 <u>3</u>	11-Londo	on Olympiads - 13852	12-Tus I	evenkusen (EG)-13771
43. Ambler OC	5994	100	11.7	Helga Kapfr	11.4	Della James	11.4	Heide Rosendahl
44. Denver All Stars	5644	200	23.8	Helga Kapfr	23.4	Lillian Board	23.1	Heide Rosendahl
45. Miami Run For Fun	5246	400	52.8	Maria Sykora		Lillian Board	55.0	Gisela Ellenberger
FOREIGN TRACK CLUBS	POINTS	-	2:01.9		2:01.4	Lillian Board	2:05.4	Ellen Tittel
1. Dynamo (SU)	14926		5:16.8	Chris Kirchbichler	4:38.4	Enid Harding	4:13.0	Ellen Tittel
2. Burovestnik (SU)	14750	100H	13.5	Liese Prokop	14.1		13.1	Heide Rosendahl
3. Spartak (SU)	14637	200H		Maria Sykora	30.0			
4. Trud (SU)	14509	HJ	6:0%	Ilona Gusenbauer	5'8	Mary Rand	5'7	Heide Rosendahl
5. Vooruzhennyie (SU)	14472	LJ	21 1 314	Liese Prokop	221214		22'5%	
6. Dhfk Leipzig (EG)	14257	SP	5018	Liese Prokop		Josephine Honnor		Liesel Westermann
7. Zhenith (SU)	4000		126'6	Liese Prokop			200170	Liesel Westermann
	14196	DT	100	TITODO TI ONOD	145'5	Margaret Pulman		
	14196 14190			Eva Janko	145'5 182'5	Susan Platt	182'10	Gisa Jappener
8. Dynamo Berlin (EG)			190'11					Gisa Jappener Heide Rosendahl
8. Dynamo Berlin (EG) 9. Energie (Austria)	14190	JT Pent	190'11 5352	Eva Janko Liese Prokop	182'5 5035	Susan Platt Mary Rand	182'10 5399	Heide Rosendahl
8. Dynamo Berlin (EG) 9. Energie (Austria) 10. London Olympiads	14190 14183 13852	JT Pent 13_Birc	190'11 5352 hfield H	Eva Janko Liese Prokop arriers (Eng)-13754	182'5 5035 14-ASK I	Susan Platt Mary Rand Potsdam (EG) - 13727	182'10 5399 15-SC C	Heide Rosendahl nemnitz (EG) - 13482
8. Dynamo Berlin (EG) 9. Energie (Austria)	14190 14183 13852) 13771	Pent 13-Birc	190'11 5352 hfield H	Eva Janko Liese Prokop arriers (Eng)-13754 Daphne Arden	182'5 5035 14-ASK I	Susan Platt Mary Rand Potsdam (EG) - 13727 Ellen Strophal	182'10 5399 15-SC CH	Heide Rosendahl nemnitz (EG) - 13482 Angela Vogel
8. Dynamo Berlin (EG) 9. Energie (Austria) 10. London Olympiads 11. Tus Levenkusen (WG 12. Birchfield Harrier	14190 14183 13852) 13771	JT Pent 13-Birc 100 200	190'11 5352 hfield H 11.5 23.5	Eva Janko Liese Prokop arriers (Eng)-13754 Daphne Arden Daphne Arden	182'5 5035 14-ASK I 11.7 23.9	Susan Platt Mary Rand Potsdam (EG) - 13727 Ellen Strophal Ellen Strophal	182'10 5399 15-SC CF 11.6 24.0	Heide Rosendahl memnitz (EG) - 13482 Angela Vogel Angela Vogel
8. Dynamo Berlin (EG) 9. Energie (Austria) 10. London Olympiads 11. Tus Levenkusen (WG 12. Birchfield Harrier 13. ASK Potsdam (EG)	14190 14183 13852) 13771 s 13754	JT Pent 13-Birc 100 200 400	190'11 5352 hfield H 11.5 23.5 54.6	Eva Janko Liese Prokop arriers (Eng)-13754 Daphne Arden Daphne Arden Pat Lowe	182'5 5035 14-ASK I 11.7 23.9 55.9	Susan Platt Mary Rand Potsdam (EG) - 13727 Ellen Strophal Ellen Strophal Dagmar Drechsler	182'10 5399 15-SC Ch 11.6 24.0 56.3	Heide Rosendahl memnitz (EG) - 13482 Angela Vogel Angela Vogel Helga Fischer
8. Dynamo Berlin (EG) 9. Energie (Austria) 10. London Olympiads 11. Tus Levenkusen (WG 12. Birchfield Harrier	14190 14183 13852) 13771 s 13754 13727	JT Pent 13-Birc 100 200 400 800	190'11 5352 hfield H 11.5 23.5 54.6 2:02.9	Eva Janko Liese Prokop arriers (Eng)-13754 Daphne Arden Daphne Arden Pat Lowe Pat Lowe	182'5 5035 14-ASK I 11.7 23.9 55.9 2:12.6	Susan Platt Mary Rand Potsdam (EG) - 13727 Ellen Strophal Ellen Strophal Dagmar Drechsler Gudrun Braungen	182'10 5399 15-SC CH 11.6 24.0 56.3 2:11.0	Heide Rosendahl memnitz (EG) - 13482 Angela Vogel Angela Vogel Helga Fischer Angelika Lehmkuhl
8. Dynamo Berlin (EG) 9. Energie (Austria) 10. London Olympiads 11. Tus Levenkusen (WG 12. Birchfield Harrier 13. ASK Potsdam (EG) 14. SC Chemnitz (EG) 15. Vancouver OC (Can)	14190 14183 13852) 13771 s 13754 13727 13482 13441	JT Pent 13-Birc 100 200 400 800 1500	190'11 5352 hfield H 11.5 23.5 54.6 2:02.9 4:22.2	Eva Janko Liese Prokop arriers (Eng)-13754 Daphne Arden Daphne Arden Pat Lowe Pat Lowe Diane Leather	182'5 5035 14-ASK I 11.7 23.9 55.9 2:12.6 4:38.4	Susan Platt Mary Rand Potsdam (EG) - 13727 Ellen Strophal Ellen Strophal Dagmar Drechsler Gudrun Braungen Gudrun Braungen	182'10 5399 15-SC CH 11.6 24.0 56.3 2:11.0 4:40.3	Heide Rosendahl memnitz (EG) - 13482 Angela Vogel Angela Vogel Helga Fischer Angelika Lehmkuhl Inge Attig
8. Dynamo Berlin (EG) 9. Energie (Austria) 10. London Olympiads 11. Tus Levenkusen (WG 12. Birchfield Harrier 13. ASK Potsdam (EG) 14. SC Chemnitz (EG)	14190 14183 13852) 13771 s 13754 13727 13482 13441	JT Pent 13_Birc 100 200 400 800 1500 100H	190'11 5352 hfield H 11.5 23.5 54.6 2:02.9 4:22.2 13.8	Eva Janko Liese Prokop arriers (Eng)-13754 Daphne Arden Daphne Arden Pat Lowe Pat Lowe Diane Leather Pat Jones	182'5 5035 14-ASK I 11.7 23.9 55.9 2:12.6 4:38.4 13.3	Susan Platt Mary Rand Potsdam (EG) - 13727 Ellen Strophal Ellen Strophal Dagmar Drechsler Gudrun Braungen Gudrun Braungen Burglinde Pollak	182'10 5399 15-SC CI 11.6 24.0 56.3 2:11.0 4:40.3 14.6	Heide Rosendahl nemnitz (EG) - 13482 Angela Vogel Angela Vogel Helga Fischer Angelika Lehmkuhl Inge Attig Renate Ihle
8. Dynamo Berlin (EG) 9. Energie (Austria) 10. London Olympiads 11. Tus Levenkusen (WG 12. Birchfield Harrier 13. ASK Potsdam (EG) 14. SC Chemnitz (EG) 15. Vancouver OC (Can) 16. Turbine Erfurt (EG 17. Mitchame AC (GB)	14190 14183 13852) 13771 s 13754 13727 13482 13441) 13420	JT Pent 13-Birc 100 200 400 800 1500 100H 200H	190'11 5352 hfield H 11.5 23.5 54.6 2:02.9 4:22.2 13.8 27.3	Eva Janko Liese Prokop arriers (Eng)-13754 Daphne Arden Daphne Arden Pat Lowe Pat Lowe Diane Leather Pat Jones Pat Jones	182'5 5035 14-ASK I 11.7 23.9 55.9 2:12.6 4:38.4 13.3 28.5	Susan Platt Mary Rand Potsdam (EG) - 13727 Ellen Strophal Ellen Strophal Dagmar Drechsler Gudrun Braungen Gudrun Braungen Burglinde Pollak Roswitha Walden	182'10 5399 15-SC C1 11.6 24.0 56.3 2:11.0 4:40.3 14.6 29.0	Heide Rosendahl memnitz (EG) - 13482 Angela Vogel Angela Vogel Helga Fischer Angelika Lehmkuhl Inge Attig Renate Ihle Gisela Hermann
8. Dynamo Berlin (EG) 9. Energie (Austria) 10. London Olympiads 11. Tus Levenkusen (WG 12. Birchfield Harrier 13. ASK Potsdam (EG) 14. SC Chemnitz (EG) 15. Vancouver OC (Can) 16. Turbine Erfurt (EG 17. Mitchame AC (GB) 18. 1860 Munchen (WG)	14190 14183 13852) 13771 s 13754 13727 13482 13441) 13420 13331	JT Pent 13-Birc 100 200 400 800 1500 100H 200H	190'11 5352 hfield F 11.5 23.5 54.6 2:02.9 4:22.2 13.8 27.3 5'8	Eva Janko Liese Prokop arriers (Eng)-13754 Daphne Arden Daphne Arden Pat Lowe Pat Lowe Diane Leather Pat Jones Pat Jones Gwenda Matthews	182'5 5035 14-ASK I 11.7 23.9 55.9 2:12.6 4:38.4 13.3 28.5 5'8%	Susan Platt Mary Rand Potsdam (EG) - 13727 Ellen Strophal Ellen Strophal Dagmar Drechsler Gudrun Braungen Gudrun Braungen Burglinde Pollak Roswitha Walden Burglinde Pollak	182'10 5399 15-SC C1 11.6 24.0 56.3 2:11.0 4:40.3 14.6 29.0 5'8%	Heide Rosendahl memnitz (EG) - 13482 Angela Vogel Angela Vogel Helga Fischer Angelika Lehmkuhl Inge Attig Renate Thle Gisela Hermann Gerda Kopferschmidt
8. Dynamo Berlin (EG) 9. Energie (Austria) 10. London Olympiads 11. Tus Levenkusen (WG 12. Birchfield Harrier 13. ASK Potsdam (EG) 14. SC Chemnitz (EG) 15. Vancouver OC (Can) 16. Turbine Erfurt (EG 17. Mitchame AC (GB)	14190 14183 13852) 13771 s 13754 13727 13482 13441) 13420 13331 13326	JT Pent 13_Birc: 100 200 400 800 1500 100H 200H HJ	190'11 5352 hfield H 11.5 23.5 54.6 2:02.9 4:22.2 13.8 27.3 5'8 20'9%	Eva Janko Liese Prokop arriers (Eng)-13754 Daphne Arden Daphne Arden Pat Lowe Pat Lowe Diane Leather Pat Jones Pat Jones Gwenda Matthews Susan Scott	182'5 5035 14-ASK I 11.7 23.9 55.9 2:12.6 4:38.4 13.3 28.5 5'8% 20'4	Susan Platt Mary Rand Potsdam (EG) - 13727 Ellen Strophal Ellen Strophal Dagmar Drechsler Gudrun Braungen Gudrun Braungen Burglinde Pollak Roswitha Walden Burglinde Pollak Burglinde Pollak	182'10 5399 15-SC Ct 11.6 24.0 56.3 2:11.0 4:40.3 14.6 29.0 5'8% 19'9%	Heide Rosendahl memnitz (EG) - 13482 Angela Vogel Angela Vogel Helga Fischer Angelika Lehmkuhl Inge Attig Renate Ihle Gisela Hermann Gerda Kopferschmidt Gisela Hermann
8. Dynamo Berlin (EG) 9. Energie (Austria) 10. London Olympiads 11. Tus Levenkusen (WG 12. Birchfield Harrier 13. ASK Potsdam (EG) 14. SC Chemnitz (EG) 15. Vancouver OC (Can) 16. Turbine Erfurt (EG 17. Mitchame AC (GB) 18. 1860 Munchen (WG) 19. Chemie Halle (EG) 20. Hamburg SV (WG)	14190 14183 13852) 13771 s 13754 13727 13482 13441) 13420 13331 13326 13191	JT Pent 13-Bire 100 200 400 800 1500 100H 200H HJ LJ SP	190'11 5352 hfield H 11.5 23.5 54.6 2:02.9 4:22.2 13.8 27.3 5'8 20'94 42'113	Eva Janko Liese Prokop arriers (Eng)-13754 Daphne Arden Daphne Arden Pat Lowe Pat Lowe Diane Leather Pat Jones Pat Jones Gwenda Matthews Susan Scott Iris Mouger	182'5 5035 14-ASK I 11.7 23.9 55.9 2:12.6 4:38.4 13.3 28.5 5'8% 20'4 51'1	Susan Platt Mary Rand Potsdam (EG) - 13727 Ellen Strophal Ellen Strophal Dagmar Drechsler Gudrun Braungen Gudrun Braungen Burglinde Pollak Roswitha Walden Burglinde Pollak Burglinde Pollak Burglinde Pollak Burglinde Pollak	182'10 5399 15-SC C 11.6 24.0 56.3 2:11.0 4:40.3 14.6 29.0 5'8% 19'9% 49'1%	Heide Rosendahl memnitz (EG) - 13482 Angela Vogel Angela Vogel Helga Fischer Angelika Lehmkuhl Inge Attig Renate Ihle Gisela Hermann Gerda Kopferschmidt Gisela Hermann Christine Spielberg
8. Dynamo Berlin (EG) 9. Energie (Austria) 10. London Olympiads 11. Tus Levenkusen (WG 12. Birchfield Harrier 13. ASK Potsdam (EG) 14. SC Chemnitz (EG) 15. Vancouver OC (Can) 16. Turbine Erfurt (EG 17. Mitchame AC (GB) 18. 1860 Munchen (WG) 19. Ghemie Halle (EG) 20. Hamburg SV (WG) 21. Motor Jena (EG)	14190 14183 13852) 13771 s 13754 13727 13482 13441) 13420 13331 13326 13191 13102	JT Pent 13-Biro: 100 200 400 800 1500 100H 200H HJ LJ SP DT	190'11 5352 hfield H 11.5 23.5 54.6 2:02.9 4:22.2 13.8 27.3 5'8 20'9% 42'113	Eva Janko Liese Prokop arriers (Eng)-13754 Daphne Arden Daphne Arden Pat Lowe Pat Lowe Diane Leather Pat Jones Pat Jones Gwenda Matthews Susan Scott Iris Mouger Maureen Arnold	182'5 5035 14-ASK I 11.7 23.9 2:12.6 4:38.4 13.3 28.5 5'8% 20'4 51'1 152'10	Susan Platt Mary Rand Potsdam (EG) - 13727 Ellen Strophal Ellen Strophal Dagmar Drechsler Gudrun Braungen Gudrun Braungen Burglinde Pollak Roswitha Walden Burglinde Pollak Burglinde Pollak Burglinde Pollak Surglinde Pollak Sylria Friedrich	182'10 5399 15-SC CR 11.6 24.0 56.3 2:11.0 4:40.3 14.6 29.0 5'8% 19'9% 49'1% 202'2	Heide Rosendahl memnitz (EG) - 13482 Angela Vogel Angela Vogel Helga Fischer Angelika Lehmkuhl Inge Attig Renate Ihle Gisela Hermann Gerda Kopferschmidt Gisela Hermann Christine Spielberg Christine Spielberg
8. Dynamo Berlin (EG) 9. Energie (Austria) 10. London Olympiads 11. Tus Levenkusen (WG 12. Birchfield Harrier 13. ASK Potsdam (EG) 14. SC Chemnitz (EG) 15. Vancouver OC (Can) 16. Turbine Erfurt (EG 17. Mitchame AC (GB) 18. 1860 Munchen (WG) 19. Ghemie Halle (EG) 20. Hamburg SV (WG) 21. Motor Jena (EG) 22. Essex Ladies (GB)	14190 14183 13852) 13771 s 137754 13754 13482 13441) 13420 13331 13326 13191 13102 13020	JT Pent 13-Birc 100 200 400 800 1500 100H 200H HJ LJ SP DT JT	190'11 5352 hfield E 11.5 23.5 5:02.9 4:22.2 13.8 27.3 5'8 20'91 42'113 150'0 162'5	Eva Janko Liese Prokop arriers (Eng)-13754 Daphne Arden Daphne Arden Pat Lowe Pat Lowe Diane Leather Pat Jones Pat Jones Gwenda Matthews Susan Scott Iris Mouger Maureen Arnold Averil Williams	182'5 5035 14-ASK I 11.7 23.9 55.9 2:12.6 4:38.4 13.3 28.5 5'8% 20'4 51'1 152'10 175'11	Susan Platt Mary Rand Potsdam (EG) - 13727 Ellen Strophal Ellen Strophal Dagmar Drechsler Gudrun Braungen Gudrun Braungen Burglinde Pollak Roswitha Walden Burglinde Pollak Burglinde Pollak Burglinde Pollak Surglinde Pollak Surglinde Pollak Surglinde Pollak Surglinde Pollak Sylria Friedrich Narianne Buchholz	182'10 5399 15-SC C1 11.6 24.0 56.3 2:11.0 4:40.3 14.6 29.0 5'8% 19'9% 49'1% 202'2 180'9	Heide Rosendahl memnitz (EG) - 13482 Angela Vogel Angela Vogel Helga Fischer Angelika Lehmkuhl Inge Attig Renate Ihle Gisela Hermann Gerda Kopferschmidt Gisela Hermann Christine Spielberg Christine Spielberg Helgard Richter
8. Dynamo Berlin (EG) 9. Energie (Austria) 10. London Olympiads 11. Tus Levenkusen (WG 12. Birchfield Harrier 13. ASK Potsdam (EG) 14. SC Chemnitz (EG) 15. Vancouver OC (Can) 16. Turbine Erfurt (EG) 17. Mitchame AC (GB) 18. 1860 Munchen (WG) 19. Chemie Halle (EG) 20. Hamburg SV (WG) 21. Motor Jena (EG) 22. Essex Ladies (GB) 23. Lokomotiv (SU)	14190 14183 13852) 13771 s 13754 13757 13482 13441) 13420 13331 13326 13191 13102 13020 12864	JT Pent 13_Birs: 100 200 400 800 1500 100H 200H HJ LJ SP DT JT Pent	190'11 5352 hfield H 11.5 23.5 54.6 2:02.9 4:22.2 13.8 27.3 5'8 20'9/4 42'11* 150'0 162'5 4786	Eva Janko Liese Prokop arriers (Eng)-13754 Daphne Arden Daphne Arden Pat Lowe Pat Lowe Diane Leather Pat Jones Gwenda Matthews Susan Scott Iris Mouger Maureen Arnold Averil Williams Susan Scott	182'5 5035 14-ASK I 11.7 23.9 55.9 2:12.6 4:38.4 13.3 28.5 5'8% 20'4 51'1 152'10 175'11 5406	Susan Platt Mary Rand Potsdam (EG) - 13727 Ellen Strophal Ellen Strophal Dagmar Drechsler Gudrun Braungen Gudrun Braungen Burglinde Pollak Roswitha Walden Burglinde Pollak Burglinde Pollak Burglinde Pollak Sylria Friedrich Narianne Buchholz Burglinde Pollak	182'10 5399 15-SC C1 11.6 24.0 56.3 2:11.0 4:40.3 14.6 29.0 5'8% 19'9% 49'1% 202'2 180'9 4462	Heide Rosendahl memnitz (EG) - 13482 Angela Vogel Angela Vogel Helga Fischer Angelika Lehmkuhl Inge Attig Renate Ihle Gisela Hermann Gerda Kopferschmidt Gisela Hermann Christine Spielberg Christine Spielberg Helgard Richter Gisela Hermann
8. Dynamo Berlin (EG) 9. Energie (Austria) 10. London Olympiads 11. Tus Levenkusen (WG 12. Birchfield Harrier 13. ASK Potsdam (EG) 14. SC Chemnitz (EG) 15. Vancouver OC (Can) 16. Turbine Erfurt (EG 17. Mitchame AC (GB) 18. 1860 Munchen (WG) 19. Chemie Halle (EG) 20. Hamburg SV (WG) 21. Motor Jena (EG) 22. Essex Ladies (GB) 23. Lokomotiv (SU) 24. ASV Cologne (WG)	14190 14183 13852 13771 13754 13727 13482 13441) 13420 13331 13326 13191 13102 13020 12864 12793 12705	JT Pent 13-Birs: 100 200 400 800 1500 100H 200H HJ LJ SP DT JT Pent	190'11 5352 hfield E 11.5 23.5 52.5 54.6 2:02.9 4:22.2 13.8 27.3 5'8 20'94 42'113 150'0 162'5 4786	Eva Janko Liese Prokop arriers (Eng)-13754 Daphne Arden Daphne Arden Pat Lowe Pat Lowe Diane Leather Pat Jones Pat Jones Gwenda Matthews Susan Scott Lris Mouger Maureen Arnold Averil Williams Susan Scott	182'5 5035 14-ASK I 11.7 23.9 55.9 2:12.6 4:38.4 13.3 28.5 5'8% 20'4 51'1 152'10 175'11 5406	Susan Platt Mary Rand Potsdam (EG) - 13727 Ellen Strophal Ellen Strophal Dagmar Drechsler Gudrun Braungen Gudrun Braungen Burglinde Pollak Roswitha Walden Burglinde Pollak Burglinde Pollak Burglinde Pollak Surglinde Pollak Surglinde Pollak Sylria Friedrich Narianne Buchholz Burglinde Pollak	182'10 5399 15-SC C1 11.6 24.0 56.3 2:11.0 4:40.3 14.6 29.0 5'8% 19'9% 49'1% 202'2 180'9 4462	Heide Rosendahl memnitz (EG) - 13482 Angela Vogel Angela Vogel Helga Fischer Angelika Lehmkuhl Inge Attig Renate Ihle Gisela Hermann Gerda Kopferschmidt Gisela Hermann Christine Spielberg Christine Spielberg Helgard Richter Gisela Hermann
8. Dynamo Berlin (EG) 9. Energie (Austria) 10. London Olympiads 11. Tus Levenkusen (WG 12. Birchfield Harrier 13. ASK Potsdam (EG) 14. SC Chemnitz (EG) 15. Vancouver OC (Can) 16. Turbine Erfurt (EG 17. Mitchame AC (GB) 18. 1860 Munchen (WG) 19. Chemie Halle (EG) 20. Hamburg SV (WG) 21. Motor Jena (EG) 22. Essex Ladies (GB) 23. Lokomotiv (SU) 24. ASV Cologne (WG) 25. Saskatoon TFC (Can	14190 14183 13852 13771 13777 13482 13441 13420 13331 13326 13191 13102 13020 12864 12793 12705 12453	JT Pent 13-Birs: 100 200 400 800 1500 100H 200H HJ LJ SP DT JT Pent	190'11 5352 hfield E 11.5 23.5 52.5 54.6 2:02.9 4:22.2 13.8 27.3 5'8 20'94 42'113 150'0 162'5 4786	Eva Janko Liese Prokop arriers (Eng)-13754 Daphne Arden Daphne Arden Pat Lowe Pat Lowe Diane Leather Pat Jones Pat Jones Gwenda Matthews Susan Scott Lris Mouger Maureen Arnold Averil Williams Susan Scott	182'5 5035 14-ASK I 11.7 23.9 55.9 2:12.6 4:38.4 13.3 28.5 5'8% 20'4 51'1 152'10 175'11 5406	Susan Platt Mary Rand Potsdam (EG) - 13727 Ellen Strophal Ellen Strophal Dagmar Drechsler Gudrun Braungen Gudrun Braungen Burglinde Pollak Roswitha Walden Burglinde Pollak Burglinde Pollak Burglinde Pollak Surglinde Pollak Surglinde Pollak Sylria Friedrich Narianne Buchholz Burglinde Pollak	182'10 5399 15-SC C1 11.6 24.0 56.3 2:11.0 4:40.3 14.6 29.0 5'8% 19'9% 49'1% 202'2 180'9 4462	Heide Rosendahl memnitz (EG) - 13482 Angela Vogel Angela Vogel Helga Fischer Angelika Lehmkuhl Inge Attig Renate Ihle Gisela Hermann Gerda Kopferschmidt Gisela Hermann Christine Spielberg Christine Spielberg Helgard Richter Gisela Hermann
8. Dynamo Berlin (EG) 9. Energie (Austria) 10. London Olympiads 11. Tus Levenkusen (WG 12. Birchfield Harrier 13. ASK Potsdam (EG) 14. SC Chemnitz (EG) 15. Vancouver OC (Can) 16. Turbine Erfurt (EG 17. Mitchame AC (GB) 18. 1860 Munchen (WG) 19. Chemie Halle (EG) 20. Hamburg SV (WG) 21. Motor Jena (EG) 22. Essex Ladies (GB) 23. Lokomotiv (SU) 24. ASV Cologne (WG) 25. Saskatoon TFC (Can 26. Spartan Ladies (GB)	14190 14183 13852 13771 13777 13784 13727 13482 13441) 13420 13331 13326 13191 13102 13020 12864 12793) 12453) 12449	JT Pent 13-Birs: 100 200 400 800 1500 100H 200H HJ LJ SP DT JT Pent	190'11 5352 hfield E 11.5 23.5 52.5 54.6 2:02.9 4:22.2 13.8 27.3 5'8 20'94 42'113 150'0 162'5 4786	Eva Janko Liese Prokop arriers (Eng)-13754 Daphne Arden Daphne Arden Pat Lowe Pat Lowe Diane Leather Pat Jones Pat Jones Gwenda Matthews Susan Scott Lris Mouger Maureen Arnold Averil Williams Susan Scott	182'5 5035 14-ASK I 11.7 23.9 55.9 2:12.6 4:38.4 13.3 28.5 5'8% 20'4 51'1 152'10 175'11 5406	Susan Platt Mary Rand Potsdam (EG) - 13727 Ellen Strophal Ellen Strophal Dagmar Drechsler Gudrun Braungen Gudrun Braungen Burglinde Pollak Roswitha Walden Burglinde Pollak Burglinde Pollak Burglinde Pollak Sylria Friedrich Narianne Buchholz Burglinde Pollak	182'10 5399 15-SC C1 11.6 24.0 56.3 2:11.0 4:40.3 14.6 29.0 5'8% 19'9% 49'1% 202'2 180'9 4462	Heide Rosendahl memnitz (EG) - 13482 Angela Vogel Angela Vogel Helga Fischer Angelika Lehmkuhl Inge Attig Renate Ihle Gisela Hermann Gerda Kopferschmidt Gisela Hermann Christine Spielberg Christine Spielberg Helgard Richter Gisela Hermann
8. Dynamo Berlin (EG) 9. Energie (Austria) 10. London Olympiads 11. Tus Levenkusen (WG 12. Birchfield Harrier 13. ASK Potsdam (EG) 14. SC Chemnitz (EG) 15. Vancouver OC (Can) 16. Turbine Erfurt (EG 17. Mitchame AC (GB) 18. 1860 Munchen (WG) 19. Chemie Halle (EG) 20. Hamburg SV (WG) 21. Motor Jena (EG) 22. Essex Ladies (GB) 23. Lokomotiv (SU) 24. ASV Cologne (WG) 25. Saskatoon TFC (Can	14190 14183 13852 13771 13777 13482 13441) 13420 13331 13326 13191 13102 13020 12864 12793) 12453) 12449	JT Pent 13-Birs: 100 200 400 800 1500 100H 200H HJ LJ SP DT JT Pent	190'11 5352 hfield E 11.5 23.5 52.5 54.6 2:02.9 4:22.2 13.8 27.3 5'8 20'94 42'113 150'0 162'5 4786	Eva Janko Liese Prokop arriers (Eng)-13754 Daphne Arden Daphne Arden Pat Lowe Pat Lowe Diane Leather Pat Jones Pat Jones Gwenda Matthews Susan Scott Lris Mouger Maureen Arnold Averil Williams Susan Scott	182'5 5035 14-ASK I 11.7 23.9 55.9 2:12.6 4:38.4 13.3 28.5 5'8% 20'4 51'1 152'10 175'11 5406	Susan Platt Mary Rand Potsdam (EG) - 13727 Ellen Strophal Ellen Strophal Dagmar Drechsler Gudrun Braungen Gudrun Braungen Burglinde Pollak Roswitha Walden Burglinde Pollak Burglinde Pollak Burglinde Pollak Surglinde Pollak Surglinde Pollak Sylria Friedrich Narianne Buchholz Burglinde Pollak	182'10 5399 15-SC C1 11.6 24.0 56.3 2:11.0 4:40.3 14.6 29.0 5'8% 19'9% 49'1% 202'2 180'9 4462	Heide Rosendahl memnitz (EG) - 13482 Angela Vogel Angela Vogel Helga Fischer Angelika Lehmkuhl Inge Attig Renate Ihle Gisela Hermann Gerda Kopferschmidt Gisela Hermann Christine Spielberg Christine Spielberg Helgard Richter Gisela Hermann

29. Richmond Kayjaks

30. SC Leipzig (EG)

11599

16-Vancouver OC (Can) - 13441		rbine Erfurt (EG) 13420		llbrae Lions - 13339		chame AC (Eng) - 13331
100 11.4 Irene Piotrowski 200 23.5 Berto & Loverock		Petra Weyher Marion Wagner		Kathy Smallwood Pat Winslow		Jill Hall Jill Hall
400 55.7 Noreen Liepens		Iris Claus	55.5			Jenny Pawsey
800 2:05.0 Noreen Liepens		Iris Claus		Cis Schafer		Anne Smith
1500 4:19.1 Thelma Fynn	4:27.3 13.9	Iris Claus		Linda McCain Marilyn King		Anne Smith Linda Griffith
100H 14.7 Vi Tittler 200H 29.3 Vi Tittler		Christine Bodner Annerose Krumpholz		Marilyn King		Marcia Lusted
HJ 6'0% Debbie Brill		Johanna Schaller		Pat Winslow		Eleanor Rowe
LJ 19'0 Jana Lundy		AChristine Bodner		Pat Winslow		Janette Neil
SP 47'7 Joan Pavelich DT 158'3 Joan Pavelich		Ingeburg Friedrich		Lynn Graham Linda Langford		Brenda Bedford Brenda Bedford
DT 158'3 Joan Pavelich JT 179'4 Jay Dahlgren		Ingeburg Friedrich Marie Reichenbach		Linda Langford		Pat Parkin
Pent 4340 Jana Lundy		Christine Bodner		Marilyn King		Barbara Barett
20-1860 Munchen (WG) - 13326	21-Ch	emie Halle (EG) - 1319	1 22-An	gels TC - 13138		nburg SV (WG) - 13102
100 11.5 Martha Pensberger	11.3	Petra Vogt	11.9	Pat Johnson		Jutta Stock
200 24.0 Martha Pensberger 400 60.8 Jutta von Hoose	1	Petra Vogt Ingelore Lohse		Pat Johnson Joan Pirie		Jutta Stock Helga Henning
800 2:13.2 Jutta von Hoose	2:04.8	•		Linda Iddings		Helga Henning
1500 4:49.9 Ursula Nottnogel		Waltraud Pohlitz		Linda Iddings		Karin Zander
100H 14.0 Elke Hindemuth	-	Barbel Podeswa	13.3	Pat Johnson		Gudrun Gulck
200H 28.3 Karen Mack	5 ! 81/a	Monika Lorenz	26.7	Pat Johnson Judy Durham		Gudrun Gulck Rita Kress
HJ 5'11¼ Karen Mack LJ 20'5¼ Elke Hindemuth		Heidi Rabiger	19'3	Judy Durham		Christa Herzog
SP 45'6½ Almut Brommel		Marita Lange	4512	Pauline Thomas		Donit Breul
DT 162'6 Martha Gross	5	Anita Otto		Helen Thayer		Gudrun Kapolke
JT 180'11 Almut Brommel	146'1	Elisabeth Schneidewd		Joyce Hombel	153'1	Ursula Ganber
Pent 4939 Karen Mack		Anna Mickler	4302	Judy Durham		Christa Herzog
24-Motor Jena (EG) - 13020 100 11.0 Renate Meissner	25-Es 12.0	sex Ladies (Eng)-12864 Shelia Ganett	26-C1 11.7	eveland Rec - 12814 Robyn Russell		komotiv (SU) - 12793 Vyera Krepkina
200 22.7 Renate Meissner	24.9	Sheila Ganett		Robyn Russell		Vyera Krepkina
400 53.1 Hannelore Middecke		Jean Dicks	53•9	Madeline Manning	55•?	P. Rybashevskaya
800 2:04.3 Hannelore Middecke		Iris Lincoln		Madeline Manning	2:09.4	
1500 4:25.2 Waltraud Pohland 100H 14.7 Christa Georgi	13.9	Rita Ridley Sheila Ganett	4:36.7	Sandra Knott Annie Cullum	13.7	Maya Slobodyanyuk Galina Kuznyetsova
200H	27.7			Annie Cullum		Lidia Cherenyeva
HJ 5'5% Inge Exnor	5'3	Susan Wright		Eleanor Montgomery		Galina Akimova
LJ 20'7% Inge Exnor	20'0	Jean Pickering		Rose Lovelace		Vyera Krepkina
SP 61'1½ Hannelore Friedel	41'2 142'0	Irena Lorrell Gail Smith	4813 15511	Sharon Shepherd Sharon Shepherd		Birute Bagdobaviciute Olga Titova
DT 182'3 Barbara Schubert JT 149'1 Brunhilde Trolitzsch		Monica Hatland	124'10	Delores Melton	180'9	Galina Savyenkova
Pent 4321 Ramona Gottermann	3997		3860			
00 ACT C.7 (MC) 7.000E	20 47	7.050	70.0			/- >!!-
28-ASV Cologne (WG) - 12705	29-A1	buquerque OC - 12504	<u> 50−Sa</u>	iskatoon TC (Can)-1245	5 <u>3</u> 31-Sp	artan Ladies (Eng)-12449
100 11.5 Jutta Heine	11.7	Nora Carter	11.8	askatoon TC (Can)-1245 Eleanor Haslam	11.5	Jenny Smart
100 11.5 Jutta Heine 200 23.8 Jutta Heine	11.7 24.9	Nora Carter Lisa Chiavario	11.8 24.0	Eleanor Haslam Eleanor Haslam	11.5 23.6	Jenny Smart Jenny Smart
100 11.5 Jutta Heine 200 23.8 Jutta Heine 400 52.4 Christel Frese	11.7 24.9 56.3	Nora Carter Lisa Chiavario Carol Hudson	11.8 24.0 56.7	Eleanor Haslam Eleanor Haslam Eleanor Haslam	11.5 23.6 54.0	Jenny Smart Jenny Smart
100 11.5 Jutta Heine 200 23.8 Jutta Heine	11.7 24.9 56.3 2:07.3	Nora Carter Lisa Chiavario Carol Hudson	11.8 24.0 56.7	Eleanor Haslam Eleanor Haslam Eleanor Haslam	11.5 23.6	Jenny Smart Jenny Smart
100 11.5 Jutta Heine 200 23.8 Jutta Heine 400 52.4 Christel Frese 800 2:06.0 Christa Merten 1500 4:16.0 Christa Merten 100H 13.9 Heidi Schuller	11.7 24.9 56.3 2:07.3 4:55.9 14.5	Nora Carter Lisa Chiavario Carol Hudson Carol Hudson Carol Hudson Sallie Caton	11.8 24.0 56.7 2:10.1 5:02.0 15.0	Eleanor Haslam Eleanor Haslam Eleanor Haslam Eleanor Haslam Sandra Stewart Diane Jones	11.5 23.6 54.0 2:05.0 15.8	Jenny Smart Jenny Smart
100 11.5 Jutta Heine 200 23.8 Jutta Heine 400 52.4 Christel Frese 800 2:06.0 Christa Merten 1500 4:16.0 Christa Merten 100H 13.9 Heidi Schuller 200H	11.7 24.9 56.3 2:07.3 4:55.9 14.5 28.3	Nora Carter Lisa Chiavario Carol Hudson Carol Hudson Carol Hudson Sallie Caton Lisa Chiavario	11.8 24.0 56.7 2:10.1 5:02.0 15.0 29.6	Eleanor Haslam Eleanor Haslam Eleanor Haslam Eleanor Haslam Sandra Stewart Diane Jones Brenda Zeman	11.5 23.6 54.0 2:05.0 15.8 28.6	Jenny Smart Jenny Smart Joy Jordan Anne Forsythe
100 11.5 Jutta Heine 200 23.8 Jutta Heine 400 52.4 Christel Frese 800 2:06.0 Christa Merten 1500 4:16.0 Christa Merten 100H 13.9 Heidi Schuller 200H	11.7 24.9 56.3 2:07.3 4:55.9 14.5 28.3 5.4%	Nora Carter Lisa Chiavario Carol Hudson Carol Hudson Carol Hudson Sallie Caton Lisa Chiavario Sallie Caton	11.8 24.0 56.7 2:10.1 5:02.0 15.0 29.6 5'6%	Eleanor Haslam Eleanor Haslam Eleanor Haslam Eleanor Haslam Sandra Stewart Diane Jones Brenda Zeman Diane Jones	11.5 23.6 54.0 2:05.0 15.8 28.6 5'8	Jenny Smart Jenny Smart Joy Jordan Anne Forsythe Dorothy Shirley
100 11.5 Jutta Heine 200 23.8 Jutta Heine 400 52.4 Christel Frese 800 2:06.0 Christa Merten 1500 4:16.0 Christa Merten 100H 13.9 Heidi Schuller 200H	11.7 24.9 56.3 2:07.3 4:55.9 14.5 28.3 5.4%	Nora Carter Lisa Chiavario Carol Hudson Carol Hudson Carol Hudson Sallie Caton Lisa Chiavario Sallie Caton	11.8 24.0 56.7 2:10.1 5:02.0 15.0 29.6 5'6%	Eleanor Haslam Eleanor Haslam Eleanor Haslam Eleanor Haslam Sandra Stewart Diane Jones Brenda Zeman	11.5 23.6 54.0 2:05.0 15.8 28.6	Jenny Smart Jenny Smart Joy Jordan Anne Forsythe
100 11.5 Jutta Heine 200 23.8 Jutta Heine 400 52.4 Christel Frese 800 2:06.0 Christa Merten 1500 4:16.0 Christa Merten 100H 13.9 Heidi Schuller 200H	11.7 24.9 56.3 2:07.3 4:55.9 14.5 28.3 5'4% 19'3 40'4%	Nora Carter Lisa Chiavario Carol Hudson Carol Hudson Carol Hudson Sallie Caton Lisa Chiavario Sallie Caton Lisa Chiavario Barbara Butler Barbara Butler	11.8 24.0 56.7 2:10.1 5:02.0 15.0 29.6 5'6½ 18'7 44'3 138'0	Eleanor Haslam Eleanor Haslam Eleanor Haslam Eleanor Haslam Sandra Stewart Diane Jones Brenda Zeman Diane Jones Brenda Zeman Diane Jones Pat Dooley	11.5 23.6 54.0 2:05.0 	Jenny Smart Jenny Smart Jenny Smart Joy Jordan Anne Forsythe Dorothy Shirley Shirley Cawley Mary Peters Susan Allday
100 11.5 Jutta Heine 200 23.8 Jutta Heine 400 52.4 Christel Frese 800 2:06.0 Christa Merten 1500 4:16.0 Christa Merten 100H 13.9 Heidi Schuller 200H	11.7 24.9 56.3 2:07.3 4:55.9 14.5 28.3 5'4% 19'3 40'4% 146'3 117'4	Nora Carter Lisa Chiavario Carol Hudson Carol Hudson Carol Hudson Sallie Caton Lisa Chiavario Sallie Caton Lisa Chiavario Barbara Butler Barbara Butler Barbara Butler	11.8 24.0 56.7 2:10.1 5:02.0 15.0 29.6 5'.6% 18'7 44'3 138'0 142'1	Eleanor Haslam Eleanor Haslam Eleanor Haslam Eleanor Haslam Sandra Stewart Diane Jones Brenda Zeman Diane Jones Brenda Zeman Diane Jones Pat Dooley Pat Dooley	11.5 23.6 54.0 2:05.0 	Jenny Smart Jenny Smart Jenny Smart Joy Jordan Anne Forsythe Dorothy Shirley Shirley Cawley Mary Peters Susan Allday Janet Van Linen
100 11.5 Jutta Heine 200 23.8 Jutta Heine 400 52.4 Christel Frese 800 2:06.0 Christa Merten 1500 4:16.0 Christa Merten 100H 13.9 Heidi Schuller 200H	11.7 24.9 56.3 2:07.3 4:55.9 14.5 28.3 5'4% 19'3 40'4% 146'3 xr 117'4 4467	Nora Carter Lisa Chiavario Carol Hudson Carol Hudson Carol Hudson Sallie Caton Lisa Chiavario Sallie Caton Lisa Chiavario Barbara Butler Barbara Butler Barbara Butler Sallie Caton	11.8 24.0 56.7 2:10.1 5:02.0 29.6 5'6% 18'7 44'3 138'0 142'1 4433	Eleanor Haslam Eleanor Haslam Eleanor Haslam Eleanor Haslam Sandra Stewart Diane Jones Brenda Zeman Diane Jones Brenda Zeman Diane Jones Pat Dooley Pat Dooley Diane Jones	11.5 23.6 2:05.0 2:05.0 15.8 28.6 5'8 19'5 53'6¼ 156'6 151'8 5148	Jenny Smart Jenny Smart Jenny Smart Joy Jordan Anne Forsythe Dorothy Shirley Shirley Cawley Mary Peters Susan Allday Janet Van Linen Mary Peters
100 11.5 Jutta Heine 200 23.8 Jutta Heine 400 52.4 Christel Frese 800 2:06.0 Christa Merten 1500 4:16.0 Christa Merten 100H 13.9 Heidi Schuller 200H	11.7 24.9 56.3 2:07.3 4:55.9 14.5 28.3 5'4% 19'3 40'4% 146'3 117'4 4467 33-Me	Nora Carter Lisa Chiavario Carol Hudson Carol Hudson Carol Hudson Sallie Caton Lisa Chiavario Sallie Caton Lisa Chiavario Barbara Butler Barbara Butler Barbara Butler Sallie Caton	11.8 24.0 26.7 2:10.1 5:02.0 15.0 29.6 5'6% 18'7 44'3 138'0 142'1 4433 34-Ma	Eleanor Haslam Eleanor Haslam Eleanor Haslam Eleanor Haslam Sandra Stewart Diane Jones Brenda Zeman Diane Jones Brenda Zeman Diane Jones Pat Dooley Pat Dooley Diane Jones aryhill (Scot)-12354	11.5 23.6 2:05.0 2:05.0 15.8 28.6 5'8 19'5 53'6¼ 156'6 151'8 5148	Jenny Smart Jenny Smart Jenny Smart Joy Jordan Anne Forsythe Dorothy Shirley Shirley Cawley Mary Peters Susan Allday Janet Van Linen Mary Peters braska TC - 12224
100 11.5 Jutta Heine 200 23.8 Jutta Heine 400 52.4 Christel Frese 800 2:06.0 Christa Merten 1500 4:16.0 Christa Merten 100H 13.9 Heidi Schuller 200H	11.7 24.9 56.3 2:07.3 4:55.9 14.5 28.3 5:4% 19:3 40:4% 146:3 117:4 4467 33-Me 11.5	Nora Carter Lisa Chiavario Carol Hudson Carol Hudson Carol Hudson Sallie Caton Lisa Chiavario Sallie Caton Lisa Chiavario Barbara Butler Barbara Butler Barbara Butler Sallie Caton	11.8 24.0 56.7 2:10.1 5:02.0 15.0 29.6 5'6% 18'7 14'3 138'0 142'1 4433 34-Ma 12.1	Eleanor Haslam Eleanor Haslam Eleanor Haslam Eleanor Haslam Sandra Stewart Diane Jones Brenda Zeman Diane Jones Brenda Zeman Diane Jones Pat Dooley Pat Dooley Diane Jones	11.5 23.6 2:05.0 2:05.0 15.8 28.6 5'8 19'5 5'64 156'6 151'8 5148	Jenny Smart Jenny Smart Jenny Smart Joy Jordan Anne Forsythe Dorothy Shirley Shirley Cawley Mary Peters Susan Allday Janet Van Linen Mary Peters
100 11.5 Jutta Heine 200 23.8 Jutta Heine 400 52.4 Christel Frese 800 2:06.0 Christa Merten 1500 4:16.0 Christa Merten 100H 13.9 Heidi Schuller 200H HJ 5'7 Marlene Schmitz LJ 20'3% Renate Potgieter SP 46'2% Maria Fossbender DT 169'0 Maria Fossbender JT 155'0 Anneliese Steinheuse Pent 4353 Heidi Schuller 32-Ohio TC - 12422 100 11.7 Laurie Barr 200 24.0 Laurei Barr 400 55.1 Beth Hutson	11.7 24.9 56.3 2:07.3 4:55.9 28.3 5:4% 19:3 40:4% 146:3 11.5 24.2 54.9	Nora Carter Lisa Chiavario Carol Hudson Carol Hudson Carol Hudson Sallie Caton Lisa Chiavario Sallie Caton Lisa Chiavario Barbara Butler Barbara Butler Barbara Butler Barbara Butler Sallie Caton Ayor Daley YF - 12361 Mamie Rallins Katheryne Jones Norma Harris	11.8 24.0 256.7 2:10.1 5:02.0 15.0 29.6 5:6½ 18:7 44:3 138:0 142:1 4433 34-Ma 124.1 24.4 57.0	Eleanor Haslam Eleanor Haslam Eleanor Haslam Eleanor Haslam Eleanor Haslam Sandra Stewart Diane Jones Brenda Zeman Diane Jones Brenda Zeman Diane Jones Pat Dooley Pat Dooley Diane Jones aryhill (Scot)-12354 Avril Beattie Avril Beattie Linda Caruther	11.5 23.6 54.0 2:05.0 15.8 28.6 19'5 53'6¼ 156'6 151'8 5148 35-Ne 11.7 25.1 58.0	Jenny Smart Jenny Smart Jenny Smart Joy Jordan Anne Forsythe Dorothy Shirley Shirley Cawley Mary Peters Susan Allday Janet Van Linen Mary Peters braska TC - 12224 Virginia Tonnigas Sandra Hays Sandra Hays
100 11.5 Jutta Heine 200 23.8 Jutta Heine 400 52.4 Christel Frese 800 2:06.0 Christa Merten 1500 4:16.0 Christa Merten 100H 13.9 Heidi Schuller 200H	11.7 24.9 56.3 2:07.3 4:55.9 28.3 5:4% 19:3 40:4% 146:3 117.4 4467 33-Me 11.5 24.2 54.9 2:11.4	Nora Carter Lisa Chiavario Carol Hudson Carol Hudson Carol Hudson Sallie Caton Lisa Chiavario Sallie Caton Lisa Chiavario Barbara Butler Barbara Butler Barbara Butler Sallie Caton Mamie Rallins Katheryne Jones Norma Harris Marilyn Bastian	11.8 24.0 25.0 2:10.1 5:02.0 15.0 29.6 5:6% 18.7 44.3 138.0 142.1 44.3 34-Ma 12.1 24.4 25.0 2:07.1	Eleanor Haslam Eleanor Haslam Eleanor Haslam Eleanor Haslam Seleanor Haslam Sandra Stewart Diane Jones Brenda Zeman Diane Jones Brenda Zeman Diane Jones Pat Dooley Pat Dooley Pat Dooley Diane Jones aryhill (Scot)-12354 Avril Beattie Avril Beattie Linda Caruther Mary Speedman	11.5 23.6 54.0 2:05.0 	Jenny Smart Jenny Smart Jenny Smart Joy Jordan Anne Forsythe Dorothy Shirley Shirley Cawley Mary Peters Susan Allday Janet Van Linen Mary Peters braska TC - 12224 Virginia Tonnigas Sandra Hays Sandra Hays Carol Alexander
100 11.5 Jutta Heine 200 23.8 Jutta Heine 400 52.4 Christel Frese 800 2:06.0 Christa Merten 1500 4:16.0 Christa Merten 100H 13.9 Heidi Schuller 200H	11.7 24.9 56.3 2:07.3 4:55.9 14.5 28.3 5'4½ 19'3 40'4¼ 146'3 11'4 4467 33-Me 11.5 24.2 2:11.4	Nora Carter Lisa Chiavario Carol Hudson Carol Hudson Carol Hudson Sallie Caton Lisa Chiavario Sallie Caton Lisa Chiavario Barbara Butler Barbara Butler Barbara Butler Sallie Caton Lyor Daley XF - 12361 Mamie Rallins Katheryne Jones Norma Harris Marilyn Bastian	11.8 24.0 26.7 2:10.1 5:02.0 15.0 29.6 5:6% 14.3 138.0 142.1 44.3 34-Me 12.1 24.4 57.0 2:07.1 4:27.7	Eleanor Haslam Eleanor Haslam Eleanor Haslam Eleanor Haslam Eleanor Haslam Sandra Stewart Diane Jones Brenda Zeman Diane Jones Brenda Zeman Diane Jones Pat Dooley Pat Dooley Pat Dooley Diane Jones aryhill (Scot)-12354 Avril Beattie Avril Beattie Linda Caruther Mary Speedman Mary Speedman	11.5 23.6 2:05.0 2:05.0 15.8 28.6 5'8 19'5 53'6¼ 156'6 151'8 5148 35-Ne 11.7 25.1 2:25.1 5:37.3	Jenny Smart Jenny Smart Jenny Smart Jenny Smart Joy Jordan Anne Forsythe Dorothy Shirley Shirley Cawley Mary Peters Susan Allday Janet Van Linen Mary Peters braska TC - 12224 Virginia Tonnigas Sandra Hays Sandra Hays Carol Alexander Barbara Stein
100 11.5 Jutta Heine 200 23.8 Jutta Heine 400 52.4 Christel Frese 800 2:06.0 Christa Merten 1500 4:16.0 Christa Merten 100H 13.9 Heidi Schuller 200H HJ 5'7 Marlene Schmitz LJ 20'3% Renate Potgieter SP 46'2% Maria Fossbender DT 169'0 Maria Fossbender JT 155'0 Anneliese Steinheuse Pent 4353 Heidi Schuller 32-Ohio TC - 12422 100 11.7 Laurie Barr 200 24.0 Laurei Barr 400 55.1 Beth Hutson 800 2:10.8 Beth Hutson 1500 5:06.0 Kim Koch 100H 14.2 Beth Hutson	11.7 24.9 56.3 2:07.3 4:55.9 28.3 5:4% 19:3 40:4% 146:3 117.4 4467 33-Me 11.5 24.2 54.9 2:11.4	Nora Carter Lisa Chiavario Carol Hudson Carol Hudson Carol Hudson Sallie Caton Lisa Chiavario Sallie Caton Lisa Chiavario Barbara Butler Barbara Butler Barbara Butler Barbara Butler Sallie Caton Lyor Daley YF - 12361 Mamie Rallins Katheryne Jones Norma Harris Marilyn Bastian ————————————————————————————————————	11.8 24.0 26.7 2:10.1 5:02.0 15.0 29.6 5'6% 18'7 44'3 138'0 142'1 4433 34-Ma 12.1 24.4 57.0 2:07.1 4:27.7	Eleanor Haslam Eleanor Haslam Eleanor Haslam Eleanor Haslam Seleanor Haslam Sandra Stewart Diane Jones Brenda Zeman Diane Jones Brenda Zeman Diane Jones Pat Dooley Pat Dooley Pat Dooley Diane Jones aryhill (Scot)-12354 Avril Beattie Avril Beattie Linda Caruther Mary Speedman	11.5 23.6 2:05.0 2:05.0 15.8 28.6 5'8 19'5 53'6¼ 156'6 151'8 5148 25-Ne 11.7 25.1 58.0 2:25.1 5:37.3 14.3	Jenny Smart Jenny Smart Jenny Smart Joy Jordan Anne Forsythe Dorothy Shirley Shirley Cawley Mary Peters Susan Allday Janet Van Linen Mary Peters braska TC - 12224 Virginia Tonnigas Sandra Hays Sandra Hays Carol Alexander
100 11.5 Jutta Heine 200 23.8 Jutta Heine 400 52.4 Christel Frese 800 2:06.0 Christa Merten 1500 4:16.0 Christa Merten 100H 13.9 Heidi Schuller 200H	11.7 24.9 56.3 2:07.3 4:55.9 28.3 5:4% 19:3 40:4% 146:3 11.7.4 4467 33-Me 11.5 24.2 54.9 2:11.4	Nora Carter Lisa Chiavario Carol Hudson Carol Hudson Carol Hudson Sallie Caton Lisa Chiavario Sallie Caton Lisa Chiavario Barbara Butler Barbara Butler Barbara Butler Sallie Caton Ayor Daley YF - 12361 Mamie Rallins Katheryne Jones Norma Harris Marilyn Bastian ————————————————————————————————————	11.8 24.0 2:10.1 5:02.0 15:02.0 15:02.0 15:02.0 15:02.0 14:3 138:0 142:1 44:3 34-Ma 12:1 457.0 2:07.1 4:27.7 14:27.7 14:27.7 14:27.7	Eleanor Haslam Eleanor Haslam Eleanor Haslam Eleanor Haslam Eleanor Haslam Sandra Stewart Diane Jones Brenda Zeman Diane Jones Brenda Zeman Diane Jones Pat Dooley Pat Dooley Diane Jones aryhill (Scot)-12354 Avril Beattie Avril Beattie Linda Caruther Mary Speedman Mary Speedman Moira Niccol Linda Caruther Betty Armstrong	11.5 23.6 2:05.0 2:05.0 15.8 28.6 19'5 53'6% 151'8 5148 35-Ne 11.7 2:25.1 5:37.3 24.3 25.16%	Jenny Smart Jenny Smart Jenny Smart Joy Jordan Joy Jordan Anne Forsythe Dorothy Shirley Shirley Cawley Mary Peters Susan Allday Janet Van Linen Mary Peters braska TC - 12224 Virginia Tonnigas Sandra Hays Sandra Hays Carol Alexander Barbara Stein Patty Barry Jeanine Warnock Toni Churchill
100 11.5 Jutta Heine 200 23.8 Jutta Heine 400 52.4 Christel Frese 800 2:06.0 Christa Merten 1500 4:16.0 Christa Merten 100H 13.9 Heidi Schuller 200H	11.7 24.9 26.3 2:07.3 4:55.9 14.5 28.3 5:44.9 19.3 40.44 146.3 11.5 24.9 2:11.4 27.6 21.2	Nora Carter Lisa Chiavario Carol Hudson Carol Hudson Carol Hudson Sallie Caton Lisa Chiavario Sallie Caton Lisa Chiavario Barbara Butler Barbara Butler Barbara Butler Sallie Caton Ayor Daley YF - 12361 Mamie Rallins Katheryne Jones Norma Harris Marilyn Bastian ————————— Mamie Rallins Mamie Rallins Mamie Rallins Mail Rallins Mamie Rallins Mamie Rallins Millins Jill Halgrimson Willye White	11.8 24.0 25.0 25.0 15.0 29.6 5.6% 18.7 44.3 138.0 142.1 44.33 34-Ma 12.1 24.4 2.07.1 4:27.7 14.7 2.07.1 4:7.9	Eleanor Haslam Eleanor Haslam Eleanor Haslam Eleanor Haslam Eleanor Haslam Sandra Stewart Diane Jones Brenda Zeman Diane Jones Brenda Zeman Diane Jones Pat Dooley Pat Dooley Pat Dooley Diane Jones aryhill (Scot)-12354 Avril Beattie Avril Beattie Linda Caruther Mary Speedman Mary Speedman Moira Niccol Linda Caruther Betty Armstrong	11.5 23.6 2:05.0 2:05.0 15.8 28.6 5!8 19:5 53:6% 15:148 35-Ne 11.7 25.1 58.0 2:25.1 5:37.3 14.3 28:6 4.18:0%	Jenny Smart Jenny Smart Jenny Smart Joy Jordan Joy Jordan Joy Jordan Joy Shirley Anne Forsythe Dorothy Shirley Shirley Cawley Mary Peters Susan Allday Janet Van Linen Mary Peters braska TC - 12224 Virginia Tonnigas Sandra Hays Sandra Hays Carol Alexander Barbara Stein Patty Barry Jeanine Warnock Toni Churchill Carolyn Call
100 11.5 Jutta Heine 200 23.8 Jutta Heine 400 52.4 Christel Frese 800 2:06.0 Christa Merten 1500 4:16.0 Christa Merten 100H 13.9 Heidi Schuller 200H	11.7 24.9 26.3 2:07.3 4:57.9 14.5 28.3 5'4½ 10'4¼ 146'3 11'5 24.2 2:11.4 27.6 21.2 49'2	Nora Carter Lisa Chiavario Carol Hudson Carol Hudson Carol Hudson Sallie Caton Lisa Chiavario Sallie Caton Lisa Chiavario Barbara Butler Barbara Butler Barbara Butler Barbara Butler Barbara Butler Sallie Caton Ayor Daley YF - 12361 Mamie Rallins Katheryne Jones Norma Harris Marilyn Bastian Mamie Rallins Mamie Rallins Jill Halgrimson Willye White	11.8 24.0 210.1 5:02.0 15.0 29.6 5:6% 744.3 138.0 142.1 44.3 34-Me 12.1 2.7.7 14.7 2.07.1 4.27.7 14.9 4.9 4.9 4.9	Eleanor Haslam Eleanor Haslam Eleanor Haslam Eleanor Haslam Eleanor Haslam Sandra Stewart Diane Jones Brenda Zeman Diane Jones Brenda Zeman Diane Jones Pat Dooley Pat Dooley Pat Dooley Diane Jones aryhill (Scot)-12354 Avril Beattie Avril Beattie Linda Caruther Mary Speedman Moira Niccol Linda Caruther Betty Armstrong Alea Jameson Moira Kerr	11.5 23.6 2:05.0 15.8 28.6 5'8 19:5 53:6% 156:6 151:8 51.48 35-Ne 11.7 25.1 5:37.3 14.3 28.7 5:6% 18:0% 46:7%	Jenny Smart Jenny Smart Jenny Smart Jenny Smart Joy Jordan Joy Jordan Anne Forsythe Dorothy Shirley Shirley Cawley Mary Peters Susan Allday Janet Van Linen Mary Peters braska TC - 12224 Virginia Tonnigas Sandra Hays Sandra Hays Carol Alexander Barbara Stein Patty Barry Jeanine Warnock Toni Churchill Carolyn Call
100 11.5 Jutta Heine 200 23.8 Jutta Heine 400 52.4 Christel Frese 800 2:06.0 Christa Merten 1500 4:16.0 Christa Merten 100H 13.9 Heidi Schuller 200H	11.7 24.9 2.07.3 2.07.3 14.5 28.3 5.4½ 19.3 40.4¼ 146.3 11.5 24.2 211.4 27.6 21.2 13.4 29.4 159.4	Nora Carter Lisa Chiavario Carol Hudson Carol Hudson Carol Hudson Sallie Caton Lisa Chiavario Sallie Caton Lisa Chiavario Barbara Butler Barbara Butler Barbara Butler Sallie Caton Ayor Daley YF - 12361 Mamie Rallins Katheryne Jones Norma Harris Marilyn Bastian ————————— Mamie Rallins Mamie Rallins Mamie Rallins Mail Rallins Mamie Rallins Mamie Rallins Millins Jill Halgrimson Willye White	11.8 24.0 24.0 2:10.1 5:02.0 15.0 29.6 5'6% 18.0 142.1 44.3 34-Me 12.1 24.4 4:27.7 14.7 29.2 5'4.4 19.4 44.9% 139.8	Eleanor Haslam Eleanor Haslam Eleanor Haslam Eleanor Haslam Eleanor Haslam Sandra Stewart Diane Jones Brenda Zeman Diane Jones Brenda Zeman Diane Jones Pat Dooley Pat Dooley Pat Dooley Diane Jones aryhill (Scot)-12354 Avril Beattie Avril Beattie Linda Caruther Mary Speedman Mary Speedman Moira Niccol Linda Caruther Betty Armstrong	11.5 23.6 2.05.0 2:05.0 15.8 28.6 19.5 53.64 156.6 151.8 51.48 35-Ne 11.7 25.1 58.0 2:25.1 5:37.3 28.7 5:64 18:0% 46:7% 178:0	Jenny Smart Jenny Smart Jenny Smart Joy Jordan Joy Jordan Anne Forsythe Dorothy Shirley Shirley Cawley Mary Peters Susan Allday Janet Van Linen Mary Peters braska TC - 12224 Virginia Tonnigas Sandra Hays Sandra Hays Carol Alexander Barbara Stein Patty Barry Jeanine Warnock Toni Churchill Carolyn Call Carol Frost Carol Frost Carol Frost Carol Frost
100 11.5 Jutta Heine 200 23.8 Jutta Heine 400 52.4 Christel Frese 800 2:06.0 Christa Merten 1500 4:16.0 Christa Merten 100H 13.9 Heidi Schuller 200H	11.7 24.9 56.3 2:07.3 4:55.9 28.3 5:4% 10:4% 146:3 117:4 4467 33-M 11.5 24.2 5:4.9 2:11.4 27.6 21:2 159:4 136:0	Nora Carter Lisa Chiavario Carol Hudson Carol Hudson Carol Hudson Sallie Caton Lisa Chiavario Sallie Caton Lisa Chiavario Barbara Butler Barbara Butler Barbara Butler Barbara Butler Sallie Caton Lyor Daley YF - 12361 Mamie Rallins Katheryne Jones Norma Harris Marilyn Bastian ————————————————————————————————————	11.8 24.0 24.0 25.0 29.6 5.6% 18.7 44.3 138.0 142.1 44.3 34-Me 12.1 24.4 4.27.7 29.4 19.4 4.9 139.8 117.2	Eleanor Haslam Eleanor Haslam Eleanor Haslam Eleanor Haslam Eleanor Haslam Sandra Stewart Diane Jones Brenda Zeman Diane Jones Brenda Zeman Diane Jones Pat Dooley Pat Dooley Pat Dooley Diane Jones aryhill (Scot)-12354 Avril Beattie Avril Beattie Linda Caruther Mary Speedman Mary Speedman Moira Niccol Linda Caruther Betty Armstrong Alea Jameson Moira Kerr Lillian Dykes	11.5 23.6 2.05.0 2:05.0 15.8 28.6 19.5 53.64 156.6 151.8 51.48 35-Ne 11.7 25.1 58.0 2:25.1 5:37.3 28.7 5:64 18:0% 46:7% 178:0	Jenny Smart Jenny Smart Jenny Smart Joy Jordan Anne Forsythe Dorothy Shirley Shirley Cawley Mary Peters Susan Allday Janet Van Linen Mary Peters braska TC - 12224 Virginia Tonnigas Sandra Hays Sandra Hays Carol Alexander Barbara Stein Patty Barry Jeanine Warnock Toni Churchill Carolyn Call Carol Frost Carol Frost
100 11.5 Jutta Heine 200 23.8 Jutta Heine 400 52.4 Christel Frese 800 2:06.0 Christa Merten 1500 4:16.0 Christa Merten 100H 13.9 Heidi Schuller 200H HJ 5'7 Marlene Schmitz LJ 20'3% Renate Potgieter SP 46'2% Maria Fossbender DT 169'0 Maria Fossbender JT 155'0 Anneliese Steinheuse Pent 4353 Heidi Schuller 32-Ohio TC - 12422 100 11.7 Laurie Barr 200 24.0 Laurei Barr 400 55.1 Beth Hutson 800 2:10.8 Beth Hutson 1500 5:06.0 Kim Koch 100H 14.2 Beth Hutson 20H 28.5 Beth Hutson	11.7 24.9 56.3 2:07.3 4:55.5 28.3 5'4% 10'4% 146'3 40'4% 146'3 11.5 24.2 2:11.4 27.6 2:11.4 27.6 2:11.4 27.6 2:11.4 27.6 21.2 33-Me 2:11.4 27.6 21.2 49.3 40.4 40.3 2:11.4 27.6 21.2 40.2 40.2 40.2 40.2 40.2 40.2 40.2 40	Nora Carter Lisa Chiavario Carol Hudson Carol Hudson Carol Hudson Sallie Caton Lisa Chiavario Sallie Caton Lisa Chiavario Barbara Butler Barbara Butler Barbara Butler Barbara Butler Barbara Butler Sallie Caton Ayor Daley YF - 12361 Mamie Rallins Katheryne Jones Norma Harris Marilyn Bastian ————————————————————————————————————	11.8 24.0 24.0 2:10.1 5:02.0 15.0 29.6 5:6% 18.7 44.3 138.0 142.1 44.3 34-Me 12.1 24.4 4.7.7 29.4 4:27.7 29.4 19.4 4.9 139.8 117.2 4074 38-Ri	Eleanor Haslam Eleanor Haslam Eleanor Haslam Eleanor Haslam Eleanor Haslam Sandra Stewart Diane Jones Brenda Zeman Diane Jones Brenda Zeman Diane Jones Pat Dooley Pat Dooley Pat Dooley Diane Jones aryhill (Scot)-12354 Avril Beattie Avril Beattie Avril Beattie Linda Caruther Mary Speedman Mary Speedman Moira Niccol Linda Caruther Betty Armstrong 2 Alea Jameson 4 Moira Kerr Lillian Dykes Lillian Dykes Moira Niccol Lich, Kayjaks (Can)-117	11.5 23.6 2:05.0 	Jenny Smart Jenny Smart Jenny Smart Joy Jordan Joy Jordan Joy Jordan Joy Shirley Anne Forsythe Dorothy Shirley Shirley Cawley Mary Peters Susan Allday Janet Van Linen Mary Peters braska TC - 12224 Virginia Tonnigas Sandra Hays Sandra Hays Carol Alexander Barbara Stein Patty Barry Jeanine Warnock Toni Churchill Carolyn Call Carolyn Call Carol Frost
100 11.5 Jutta Heine 200 23.8 Jutta Heine 400 52.4 Christel Frese 800 2:06.0 Christa Merten 1500 4:16.0 Christa Merten 100H 13.9 Heidi Schuller 200H	11.7 24.9 56.3 2:07.3 4:55.9 28.3 5:4% 19:3 40:4% 146:3 117:4 4467 33-M 110.5 24.9 2:11.4 27.6 21.2 49:2 136:0 4154 37-D 12.0	Nora Carter Lisa Chiavario Carol Hudson Carol Hudson Carol Hudson Sallie Caton Lisa Chiavario Sallie Caton Lisa Chiavario Barbara Butler Barbara Butler Barbara Butler Barbara Butler Barbara Butler Barbara Butler Sallie Caton Ayor Daley YF - 12361 Mamie Rallins Katheryne Jones Norma Harris Marilyn Bastian Mamie Rallins Mamie Rallins Jill Halgrimson Willye White Maren Seidler Josephine dela Vina Brenda Jo Glison Barbara Mueller Slaware TFC - 12129 Barbara Sowden	11.8 24.0 25.0.1 5:02.0 15:02.0 15:02.0 15:02.0 15:02.0 14:3 138:0 142:1 44:3 138:0 142:1 44:3 57:0 2:07:1 4:27:7 14:7 29:4 44:9 139:2 4074 38-Ri 11.8	Eleanor Haslam Eleanor Haslam Eleanor Haslam Eleanor Haslam Eleanor Haslam Sandra Stewart Diane Jones Brenda Zeman Diane Jones Brenda Zeman Diane Jones Pat Dooley Pat Dooley Pat Dooley Diane Jones aryhill (Scot)-12354 Avril Beattie Linda Caruther Mary Speedman Mary Speedman Moira Niccol Linda Caruther Betty Armstrong Alea Jameson Moira Kerr Lillian Dykes Lillian Dykes Moira Niccol Linck Kayjaks (Can)-117 Anne Covell	11.5 23.6 2:05.0 2:05.0 15.8 28.6 19.5 53.64 156.6 151.8 51.48 35-Ne 11.7 2:25.1 5:37.3 28.7 5:64 18.0% 46.7% 178.0 178.	Jenny Smart Jenny Smart Jenny Smart Joy Jordan Joy Shirley Shirley Cawley Mary Peters Susan Allday Janet Van Linen Mary Peters braska TC - 12224 Virginia Tonnigas Sandra Hays Sandra Hays Sandra Hays Sandra Hays Carol Alexander Barbara Stein Patty Barry Jeanine Warnock Toni Churchill Carolyn Call Carolyn Call Carol Frost
100 11.5 Jutta Heine 200 23.8 Jutta Heine 400 52.4 Christel Frese 800 2:06.0 Christa Merten 1500 4:16.0 Christa Merten 100H 13.9 Heidi Schuller 200H	11.7 24.9 24.9 2.07.9 14.5 28.3 5.94% 146.3 146.3 146.3 11.5 24.9 2:11.4 27.6 21.2 49.4 159.4 159.4 159.4 159.4 21.2 25.4	Nora Carter Lisa Chiavario Carol Hudson Carol Hudson Carol Hudson Sallie Caton Lisa Chiavario Sallie Caton Lisa Chiavario Barbara Butler Barbara Butler Barbara Butler Barbara Butler Sallie Caton Ayor Daley YF - 12361 Mamie Rallins Katheryne Jones Norma Harris Marilyn Bastian ————————————————————————————————————	11.8 24.0 24.0 2:10.1 5:02.0 15.0 29.6 5:6% 18.7 44.3 138.0 142.1 44.3 34-Ma 12.1 24.4 57.0 2:07.1 4:27.7 29.4 19.4 44.9 139.8 117.2 4074 38-Ri 11.8 24.0	Eleanor Haslam Eleanor Haslam Eleanor Haslam Eleanor Haslam Eleanor Haslam Sandra Stewart Diane Jones Brenda Zeman Diane Jones Brenda Zeman Diane Jones Pat Dooley Pat Dooley Pat Dooley Pat Dooley Diane Jones aryhill (Scot)-12354 Avril Beattie Linda Caruther Mary Speedman Mary Speedman Moira Niccol Linda Caruther Betty Armstrong Alea Jameson Moira Kerr Lillian Dykes Lillian Dykes Lillian Dykes Moira Niccol Lind. Kayjaks (Can)-117 Anne Covell	11.5 23.6 2:05.0 2:05.0 15.8 28.6 28.6 19.5 53.64 156.6 151.8 35-Ne 11.7 25.1 58.0 2:25.1 5:37.3 28.7 5:64 18:0% 46:7% 178:0 146:7 178:0 146:7 178:0 146:7 178:0 1	Jenny Smart Jenny Smart Jenny Smart Joy Jordan Joy Jordan Joy Jordan Joy Shirley Anne Forsythe Dorothy Shirley Shirley Cawley Mary Peters Susan Allday Janet Van Linen Mary Peters braska TC - 12224 Virginia Tonnigas Sandra Hays Sandra Hays Carol Alexander Barbara Stein Patty Barry Jeanine Warnock Toni Churchill Carolyn Call Carolyn Call Carol Frost
100 11.5 Jutta Heine 200 23.8 Jutta Heine 400 52.4 Christel Frese 800 2:06.0 Christa Merten 1500 4:16.0 Christa Merten 100H 13.9 Heidi Schuller 200H	11.7 24.9 24.9 2.07.9 14.5 28.3 5.94% 146.3 146.3 146.3 11.5 24.9 2:11.4 27.6 21.2 49.4 159.4 159.4 159.4 159.4 21.2 25.4	Nora Carter Lisa Chiavario Carol Hudson Carol Hudson Carol Hudson Sallie Caton Lisa Chiavario Sallie Caton Lisa Chiavario Sallie Caton Lisa Chiavario Barbara Butler Barbara Butler Barbara Butler Barbara Butler Sallie Caton And Carolie Mamie Rallins Katheryne Jones Norma Harris Marilyn Bastian ————————————————————————————————————	11.8 24.0 24.0 2:10.1 5:02.0 15.0 29.6 5:6% 18.0 142.1 44.3 34-Me 12.1 24.4 2:07.7 29.2 5:40.7 44.9% 139.8 11.7 24.9 2.07.4 38-R3 11.8 24.0 3:11.5	Eleanor Haslam Eleanor Haslam Eleanor Haslam Eleanor Haslam Eleanor Haslam Sandra Stewart Diane Jones Brenda Zeman Diane Jones Brenda Zeman Diane Jones Pat Dooley Pat Dooley Pat Dooley Diane Jones aryhill (Scot)-12354 Avril Beattie Avril Beattie Avril Beattie Linda Caruther Mary Speedman Moira Niccol Linda Caruther Betty Armstrong Alea Jameson Moira Kerr Lillian Dykes Lillian Dykes Moira Niccol ich. Kayjaks (Can)-11; Anne Covell Anne Covell Anne Covell Joan Dyke	11.5 23.6 2:05.0 15.8 28.6 5'8 15:5'6% 156'6 151'8 5148 35-Ne 11.7 258.0 2:25.1 5:37.3 28.7 516% 18:0% 46:7% 178:0 146.7 278:0 278:0	Jenny Smart Jenny Smart Jenny Smart Joy Jordan Anne Forsythe Dorothy Shirley Shirley Cawley Mary Peters Susan Allday Janet Van Linen Mary Peters braska TC - 12224 Virginia Tonnigas Sandra Hays Sandra Hays Carol Alexander Barbara Stein Patty Barry Jeanine Warnock Toni Churchill Carolyn Call Carol Frost Carol Frost Carol Frost Carol Frost Carol Frost Carol Frost Urel TC - 11779 Irene Obera Leslie Clark Gloria Griffin
100 11.5 Jutta Heine 200 23.8 Jutta Heine 400 52.4 Christel Frese 800 2:06.0 Christa Merten 1500 4:16.0 Christa Merten 100H 13.9 Heidi Schuller 200H HJ 5'7 Marlene Schmitz LJ 20'3% Renate Potgieter SP 46'2% Maria Fossbender DT 169'0 Maria Fossbender JT 155'0 Anneliese Steinheuse Pent 4353 Heidi Schuller 32-Ohio TC - 12422 100 11.7 Laurie Barr 200 24.0 Laurei Barr 400 55.1 Beth Hutson 800 2:10.8 Beth Hutson 1500 5:06.0 Kim Koch 100H 14.2 Beth Hutson 20H 28.5 Beth Hutson 20H 28.6 Estelle Baskerville LJ 19'2 Laura Luedemann SP 42'0 Linda Kate DT 106'6 Linda Kate JT 171'8 Jean Sweeney Pent 2880 Karen Davis 36-Opt. Striders (Can) - 12158 100 11.7 Valerie Farker 200 24-2 Valerie Farker 200 58.9 Amber Sutherland 800 2:15.1 Joan Corroran 1500 4:54.0 Janice Evans	11.7 24.9 56.3 2:07.9 154.5 28.3 5'4% 10'4% 146'3 446'3 446'3 11.5 24.9 2:11.4 27.6 21.2 159'4 136'0 4154 25.8 4:45.8	Nora Carter Lisa Chiavario Carol Hudson Carol Hudson Carol Hudson Sallie Caton Lisa Chiavario Sallie Caton Lisa Chiavario Barbara Butler Barbara Butler Barbara Butler Barbara Butler Barbara Butler Barbara Butler Sallie Caton Ayor Daley YF - 12361 Mamie Rallins Katheryne Jones Norma Harris Marilyn Bastian ————————————————————————————————————	11.8 24.0 24.0 2:10.1 5:02.0 15.0 29.6 5:6% 18.0 142.1 44.3 34-Me 12.1 24.4 27.7 29.4 19.4 19.8 11.7 24.9 38-Ri 11.8 24.0 3:17.9	Eleanor Haslam Eleanor Haslam Eleanor Haslam Eleanor Haslam Eleanor Haslam Sandra Stewart Diane Jones Brenda Zeman Diane Jones Brenda Zeman Diane Jones Pat Dooley Pat Dooley Pat Dooley Diane Jones Avril Beattie Avril Beattie Avril Beattie Linda Caruther Mary Speedman Mary Speedman Moira Niccol Linda Caruther Betty Armstrong Alea Jameson Moira Kerr Lillian Dykes Lillian Dykes Lillian Dykes Moira Niccol Line Covell Anne Covell Anne Covell Joan Dyke Cheryl Spowage	11.5 23.6 2:05.0 2:05.0 2:05.0 2:05.0 15.8 28.6 19'5 53'6% 156'6 151'8 51.7 25.1 5:37.3 28.7 5:6% 18'0% 46'7% 178'0 146'5 3472 781 21.8 24.0 560.6 2:20.6	Jenny Smart Jenny Smart Jenny Smart Joy Jordan Anne Forsythe Dorothy Shirley Shirley Cawley Mary Peters Susan Allday Janet Van Linen Mary Peters braska TC - 12224 Virginia Tonnigas Sandra Hays Carol Alexander Barbara Stein Patty Barry Jeanine Warnock Toni Churchill Carolyn Call Carol Frost Carol Frost Carol Frost Carol Frost Carol Frost Urel TC - 11779 Irene Obera Irene Obera Irene Obera Ieslie Clark Gloria Griffin
100 11.5 Jutta Heine 200 23.8 Jutta Heine 400 52.4 Christel Frese 800 2:06.0 Christa Merten 1500 4:16.0 Christa Merten 100H 13.9 Heidi Schuller 200H HJ 5'7 Marlene Schmitz LJ 20'3M Renate Potgieter SP 46'2M Maria Fossbender DT 169'0 Maria Fossbender JT 155'0 Anneliese Steinheuse Pent 4353 Heidi Schuller 32-Ohio TC - 12422 100 11.7 Laurie Barr 200 24.0 Laurei Barr 400 55.1 Beth Hutson 800 2:10.8 Beth Hutson 1500 5:06.0 Kim Koch 100H 14.2 Beth Hutson 200H 28.5 Beth Hutson HJ 5'7% Estelle Baskerville LJ 19'2 Laura Luedemann SP 42'0 Linda Kate JT 171'8 Jean Sweeney Pent 2880 Karen Davis 36-Opt. Striders (Can) - 12158 100 11.7 Valerie Parker 200 24.2 Valerie Parker 200 24:9 Valerie Parker 400 58.9 Amber Sutherland 800 2:15.1 Joan Corcoran 1500 4:54.0 Janice Evans 100H 14.4 Peggy Busch	11.7 24.9 56.3 2:07.3 4:55.9 28.3 5.4% 40.4% 146.3 40.4% 146.3 117.4 446.3 211.4 24.2 54.9 2:11.4 27.6 21.2 49.4 136.0 41.5 24.9 136.0 41.5 4.9 4.9 4.9 4.9 4.9 4.9 4.9 4.9 4.9 4.9	Nora Carter Lisa Chiavario Carol Hudson Carol Hudson Carol Hudson Sallie Caton Lisa Chiavario Sallie Caton Lisa Chiavario Barbara Butler Barbara Butler Barbara Butler Barbara Butler Sallie Caton Ayor Daley YF - 12361 Mamie Rallins Katheryne Jones Norma Harris Marilyn Bastian ————————————————————————————————————	11.8 24.0 210.1 210.0 29.6 210.0 29.6 210.0 29.6 210.0 29.6 210.0	Eleanor Haslam Eleanor Haslam Eleanor Haslam Eleanor Haslam Eleanor Haslam Sandra Stewart Diane Jones Brenda Zeman Diane Jones Brenda Zeman Diane Jones Pat Dooley Pat Dooley Pat Dooley Diane Jones aryhill (Scot)-12354 Avril Beattie Linda Caruther Mary Speedman Moira Niccol Linda Caruther Betty Armstrong Alea Jameson Moira Kerr Lillian Dykes Lillian Dykes Lillian Dykes Moira Niccol Linda Caruther Betty Armstrong Alea Jameson Moira Kerr Lillian Dykes Lillian Dykes Lillian Dykes Moira Niccol Linda Covell Anne Covell Anne Covell Joan Dyke Cheryl Spowage Cathy Landers	11.5 23.6 2:05.0 2:05.0 15.8 28.6 19.5 53.64 156.6 151.8 35-Ne 11.7 2:25.1 5:37.3 28.7 5:64 18.0% 46.7% 178.0 178.	Jenny Smart Jenny Smart Jenny Smart Joy Jordan Anne Forsythe Dorothy Shirley Shirley Cawley Mary Peters Susan Allday Janet Van Linen Mary Peters braska TC - 12224 Virginia Tonnigas Sandra Hays Carol Alexander Barbara Stein Patty Barry Jeanine Warnock Toni Churchill Carolyn Call Carol Frost Carol Frost Carol Frost Carol Frost Carol Frost Carol Frost Urel TC - 11779 Irene Obera Leslie Clark Gloria Griffin Deanne Kurth
100 11.5 Jutta Heine 200 23.8 Jutta Heine 400 52.4 Christel Frese 800 2:06.0 Christa Merten 1500 4:16.0 Christa Merten 100H 13.9 Heidi Schuller 200H	11.7 24.9 24.9 2.07.9 2.07.9 2.07.9 2.07.9 2.14.3 4.46.3 4.46.3 11.5 24.9 2.11.4 27.6 2.11.4 27.6 2.11.4 27.6 2.11.6 2.10.4 1.25.4 2.10	Nora Carter Lisa Chiavario Carol Hudson Carol Hudson Carol Hudson Sallie Caton Lisa Chiavario Sallie Caton Lisa Chiavario Barbara Butler Barbara Butler Barbara Butler Barbara Butler Barbara Butler Barbara Butler Sallie Caton Ayor Daley YF - 12361 Mamie Rallins Katheryne Jones Norma Harris Marilyn Bastian ————————————————————————————————————	11.8 24.0 24.0 2:0.1 5:02.0 29.6 5:6% 18.7 44.3 34-M 12.1 44.3 34-M 12.1 24.4 57.0 2:07.1 4:27.7 29.4 49.9 139.8 117.2 407.4 38-R 11.5 4:3 24.3 21.5 4:3 29.0	Eleanor Haslam Eleanor Haslam Eleanor Haslam Eleanor Haslam Eleanor Haslam Sandra Stewart Diane Jones Brenda Zeman Diane Jones Brenda Zeman Diane Jones Pat Dooley Pat Dooley Pat Dooley Diane Jones Avril Beattie Avril Beattie Avril Beattie Linda Caruther Mary Speedman Mary Speedman Moira Niccol Linda Caruther Betty Armstrong Alea Jameson Moira Kerr Lillian Dykes Lillian Dykes Lillian Dykes Moira Niccol Line Covell Anne Covell Anne Covell Joan Dyke Cheryl Spowage	11.5 23.6 2:05.0 2:05.0 15.8 28.8 19.5 53.6 15.1 15.1 15.1 15.1 15.1 15.1 15.1 15.1 17.0 2:25.1 17.0	Jenny Smart Jenny Smart Jenny Smart Joy Jordan Anne Forsythe Dorothy Shirley Shirley Cawley Mary Peters Susan Allday Janet Van Linen Mary Peters braska TC - 12224 Virginia Tonnigas Sandra Hays Carol Alexander Barbara Stein Patty Barry Jeanine Warnock Toni Churchill Carolyn Call Carol Frost Carol Frost Carol Frost Carol Frost Carol Frost Urel TC - 11779 Irene Obera Irene Obera Irene Obera Ieslie Clark Gloria Griffin
100 11.5 Jutta Heine 200 23.8 Jutta Heine 400 52.4 Christel Frese 800 2:06.0 Christa Merten 1500 4:16.0 Christa Merten 100H 13.9 Heidi Schuller 200H HJ 5'7 Marlene Schmitz LJ 20'3M Renate Potgieter SP 46'2M Maria Fossbender DT 169'0 Maria Fossbender JT 155'0 Anneliese Steinheuse Pent 4353 Heidi Schuller 32-Ohio TC - 12422 100 11.7 Laurie Barr 200 24.0 Laurei Barr 400 55.1 Beth Hutson 800 2:10.8 Beth Hutson 1500 5:06.0 Kim Koch 100H 14.2 Beth Hutson 200H 28.5 Beth Hutson HJ 5'7% Estelle Baskerville LJ 19'2 Laura Luedemann SP 42'0 Linda Kate JT 171'8 Jean Sweeney Pent 2880 Karen Davis 36-Opt. Striders (Can) - 12158 100 11.7 Valerie Parker 200 24.2 Valerie Parker 200 24:9 Valerie Parker 400 58.9 Amber Sutherland 800 2:15.1 Joan Corcoran 1500 4:54.0 Janice Evans 100H 14.4 Peggy Busch	11.7 24.9 26.3 2.07.9 5.07.9 2.07.9 14.3 19.44 19.44 146.3 11.5 24.9 2.11.4 27.6 21.2 159.4 41.5 21.2 159.4 41.5 21.2 159.4 41.5 21.2 159.4 41.5 21.6 21.6 21.6 21.6 21.6 21.6 21.6 21.6	Nora Carter Lisa Chiavario Carol Hudson Carol Hudson Carol Hudson Sallie Caton Lisa Chiavario Sallie Caton Lisa Chiavario Sallie Caton Lisa Chiavario Barbara Butler Barbara Butler Barbara Butler Barbara Butler Barbara Butler Sallie Caton Lisa Chiavario Barbara Butler Barbara Butler Barbara Butler Sallie Caton Lisa Chiavario Lisa Chiav	11.8 24.0 210.10 29.6 5.02.0 29.6 5.6 7 44.3 138.0 142.1 24.4 12.1 24.4 20.7 2.9 2.9 2.9 4.9 139.8 11.7 24.9 2.9 14.9 2.9 139.8 2.11.9 2.9 2.11.9 2.9 2.11.9 2.9 2.11.9 2.9 2.11.9 2.9 2.11.9 2.9 2.11.9 2.9 2.11.9 2.9 2.11.9 2.9 2.9 2.9 2.9 2.9 2.9 2.9 2.9 2.9 2	Eleanor Haslam Eleanor Haslam Eleanor Haslam Eleanor Haslam Eleanor Haslam Sandra Stewart Diane Jones Brenda Zeman Diane Jones Brenda Zeman Diane Jones Pat Dooley Pat Dooley Pat Dooley Pat Dooley Pat Dooley Avril Beattie Avril Beattie Avril Beattie Linda Caruther Mary Speedman Moira Niccol Linda Caruther Betty Armstrong Alea Jameson Moira Kerr Lillian Dykes Lillian Dykes Moira Niccol ich. Kayjaks (Can)-11; Anne Covell Anne Covell Anne Covell Joan Dyke Cheryl Spowage Cathy Landers Cathy Landers Cathy Landers Cheryl Spowage Donna Hemphill	11.5 23.6 23.6 2:05.0 15.8 28.6 5:8 19:5 3:64 156:6 151:8 35-Ne 11.7 258.0 2:25.1 5:37.3 28.7 5:64 18:0% 46:7% 178:0 146:5 347 2781 28.7 2781 28.7 2781 28.7 2781 28.7 2781 28.7 2781 28.7 2781 28.7 2781 28.7 2781 29.7 20:2	Jenny Smart Jenny Smart Jenny Smart Jenny Smart Joy Jordan
100 11.5 Jutta Heine 200 23.8 Jutta Heine 400 52.4 Christel Frese 800 2:06.0 Christa Merten 1500 4:16.0 Christa Merten 100H 13.9 Heidi Schuller 200H	11.7 24.9 56.3 2:07.9 5.07.9 5.07.9 1.07.9 1.09.4 1	Nora Carter Lisa Chiavario Carol Hudson Carol Hudson Carol Hudson Sallie Caton Lisa Chiavario Sallie Caton Lisa Chiavario Sallie Caton Lisa Chiavario Barbara Butler Barbara Butler Barbara Butler Barbara Butler Barbara Butler Sallie Caton Ayor Daley YF - 12361 Mamie Rallins Mamie Rallins Marilyn Bastian ————————————————————————————————————	11.8 24.0 210.1 210.1 210.0 29.6 5.6% 18.7 44.3 138.0 142.1 24.4 2.07.7 29.4 4.9% 139.8 24.0 2.07.4 38.R3 11.8 24.0 38.R3	Eleanor Haslam Eleanor Haslam Eleanor Haslam Eleanor Haslam Eleanor Haslam Sandra Stewart Diane Jones Brenda Zeman Diane Jones Brenda Zeman Diane Jones Pat Dooley Pat Dooley Pat Dooley Pat Dooley Pat Dooley Diane Jones aryhill (Scot)-12354 Avril Beattie Avril Beattie Avril Beattie Linda Caruther Mary Speedman Mary Speedman Moira Niccol Linda Caruther Betty Armstrong Alea Jameson Moira Kerr Lillian Dykes Lillian Dykes Lillian Dykes Moira Niccol ich. Kayjaks (Can)-11; Anne Covell Anne Covell Anne Covell Joan Dyke Cheryl Spowage Cathy Landers Cathy Landers Cheryl Spowage Donna Hemphill Norma Jordan	11.5 23.6 23.6 2:05.0 2:05.0 2:05.8 28.8 28.8 29.5 53.64 156.6 151.8 35-Ne 125.1 5:37.3 28.7 5:64 18:0% 46:7% 1786.5 3472 21.8 22.20.6 22.20.6 22.20.6	Jenny Smart Jenny Smart Jenny Smart Jenny Smart Joy Jordan
100 11.5 Jutta Heine 200 23.8 Jutta Heine 400 52.4 Christel Frese 800 2:06.0 Christa Merten 1500 4:16.0 Christa Merten 100H 13.9 Heidi Schuller 200H	11.7 24.9 56.3 2:07.9 5.07.9 14:55.9 19.44 19.44 146.3 146.3 146.3 146.3 146.3 146.3 147.5 24.9 2:11.4 27.5 21.2 2.1 1.3 2.0 2.1 2.1 2.1 2.1 2.1 2.1 2.1 2.1 2.1 2.1	Nora Carter Lisa Chiavario Carol Hudson Carol Hudson Carol Hudson Sallie Caton Lisa Chiavario Sallie Caton Lisa Chiavario Sallie Caton Lisa Chiavario Barbara Butler Barbara Butler Barbara Butler Barbara Butler Sallie Caton Ayor Daley YF - 12361 Mamie Rallins Katheryne Jones Norma Harris Marilyn Bastian ————————————————————————————————————	11.8 24.0 21.0 21.0 21.0 21.0 21.0 21.0 21.0 21	Eleanor Haslam Eleanor Haslam Eleanor Haslam Eleanor Haslam Eleanor Haslam Sandra Stewart Diane Jones Brenda Zeman Diane Jones Brenda Zeman Diane Jones Pat Dooley Pat Dooley Pat Dooley Diane Jones Avril Beattie Avril Beattie Linda Caruther Mary Speedman Moira Niccol Linda Caruther Betty Armstrong Alea Jameson Moira Kerr Lillian Dykes Lillian Dykes Lillian Dykes Moira Niccol Linda Cavuther Betty Armstrong Alea Jameson Moira Kerr Lillian Dykes Lillian Dykes Cheryl Spowage Cathy Landers Cathy Landers Cathy Landers Cathy Landers Cheryl Spowage Donna Hemphill Norma Jordan Shirley Dillingham	11.5 23.6 23.6 2:05.0 2:05.0 15.8 28.8 28.8 19.5 53.64 156.6 151.8 25.1 5:37.3 28.7 25.1 5:37.3 28.7 28.6 178.0 2:25.1 5:37.3 28.7 28.0 2:25.1 28.0 2:25.1 28.0 2:25.1 28.0 2:25.1 28.0 2:25.1 28.0 2.25.1 28.0 2.25.1 28.0 2.25.1 28.0 2.25.1 28.0 2.25.1 28.0 2.25.1 28.0 2.25.1 28.0 2.25.1 28.0 2.25.1 28.0 2.25.1 28.0 2.25.1 28.0 29.0 27.9 27.9 27.9 27.9 27.9 27.9 27.9 27.9	Jenny Smart Jenny Smart Jenny Smart Joy Jordan
100 11.5 Jutta Heine 200 23.8 Jutta Heine 400 52.4 Christel Frese 800 2:06.0 Christa Merten 1500 4:16.0 Christa Merten 100H 13.9 Heidi Schuller 200H	11.7 24.9 24.9 2.07.9 2.07.9 2.07.9 2.07.9 2.07.9 2.07.9 2.07.9 2.07.9 2.11.9 2	Nora Carter Lisa Chiavario Carol Hudson Carol Hudson Carol Hudson Sallie Caton Lisa Chiavario Sallie Caton Lisa Chiavario Sallie Caton Lisa Chiavario Barbara Butler Barbara Butler Barbara Butler Barbara Butler Barbara Butler Sallie Caton Ayor Daley YF - 12361 Mamie Rallins Mamie Rallins Marilyn Bastian ————————————————————————————————————	11.8 24.0 21.0 21.0 29.6 21.0 29.6 29.6 29.6 29.6 29.6 20.0 20.0 20.0 20.0 20.0 20.0 20.0 20	Eleanor Haslam Eleanor Haslam Eleanor Haslam Eleanor Haslam Eleanor Haslam Sandra Stewart Diane Jones Brenda Zeman Diane Jones Brenda Zeman Diane Jones Pat Dooley Pat Dooley Pat Dooley Pat Dooley Pat Dooley Diane Jones aryhill (Scot)-12354 Avril Beattie Avril Beattie Avril Beattie Linda Caruther Mary Speedman Mary Speedman Moira Niccol Linda Caruther Betty Armstrong Alea Jameson Moira Kerr Lillian Dykes Lillian Dykes Lillian Dykes Moira Niccol ich. Kayjaks (Can)-11; Anne Covell Anne Covell Anne Covell Joan Dyke Cheryl Spowage Cathy Landers Cathy Landers Cheryl Spowage Donna Hemphill Norma Jordan	11.5 23.6 2:05.0 2:05.8 28.8 28.8 153.6 151.8 25.1 156.6 151.8 25.1 25.1 25.1 25.1 25.1 25.1 25.1 27.2 25.1 28.0 2.2 2.2 2.2 2.2 2.2 2.2 2.2 2.2 2.2 2	Jenny Smart Jenny Smart Jenny Smart Jenny Smart Joy Jordan

	- La cola . (-c)	1	
40-Kalispell Timberettes - 1163		42-Ozark TC - 11485	43-Atoms TC - 11476
100 12.0 Dolly McFadyean	11.3 Karin Balzer	11.9 Judy Vernon	11.5 Pat Hawkins
200 25.9 Janelle Herbst	23.6 Karin Balzer	24.1 Judy Vernon	24.0 Adelain Clarke
400 59.0 Dolly McFadyean	56.3 Karin Balzer	60.5 Judy Vernon	54.1 Cheryl Toussaint
800 2:18.1 Dolly McFadyean	2:10.0 Ute Muller	2:30.2 Jody Conley	2:04.2 Cheryl Toussaint
1500 5:05.2 Gigi Braunberger	4:31.0 Mantina Muck 12.7 Karin Balzer	4:51.5 Gwen Eberly	4:44.0 Shelley Marshall
100H 14.7 Mary Lallum	12.7 Karin Balzer	14.0 Judy Vernon	14.2 Pat Hawkins
200H 30.2 Dolly McFadyean		28.0 Judy Vernon	26.7 Pat Hawkins
HJ 5'5 Sally Plihal	5'8% Rita Gildmeister	5'2 Judy Miller	5'4 Clover Arthur
LJ 17'10 Mary Lalum		19'6 Judy Vernon	18'3¼ Brenda Merritt
SP 40'5% Marridy Taylor	41'9% Chrisina Scholl	34'9 Carol Naughton	36'll Diane Francis
DT 122'7 Lori Lyford	156'3 Christine Scholl	99'3 Ann Eidson	107'l Roslyn Hurley
JT 160'9 Diane Franklin	198'9 Ruth Fuchs	93'6 Ann Eidson	85'l Roslyn Hurley
Pent 3899 Mary Lalum	4344 Steffi Bothur	4205 Judy Vernon	
44-Compton TC - 11315	45-Topeka Cosmo - 11288	46-Dave's Speedettes-1123	+ 47-Falcon TC - 11223
100 11.7 Pernetta Glenn	11.5 Paulette Smith	11.8 Sara Callaway	11.9 Janet Johnson
200 24.0 Shirley Wilson	25.2 Rebecca Davis	24.9 Sara Callaway	23.9 Janet Johnson
	50 2 Doonno Duffor		
400 55.5 Deborah Payne 800 2:17.0 Gloria Harper	2:17 7 Debhi Lewton	55.9 Sara Callaway 2:15.8 Sara Calloway	53.3 Janet Johnson
1500 5:22-9 Volanda McCarty	5:01 7 Kathy Rogers	5:21.4 Sara Calloway	2:02.2 Doris Brown 4:16.8 Doris Brown
1500 5:22.9 Yolanda McCarty 100H	J.OI. 7 Matriy Mogers	16.3 Chris Turner	
200H 29.3 Pat Harner	27 3 Diana Yann	ZZ 1 Chmin Thomas	
HJ 5'4 Elaine Coney	27.3 Diane Vann 5'8 Audrey Walker 18'9% Linda Adams 41'8% Delia Burchfield	33.1 Chris Turner	Elé Mondonio Colina
LJ 18'0½ Juanita Agee	1810% Tinde Adams	5'4% Margie Fox	5'6 Marjorie Saling
SP 50'8 Earlene Brown	10.9% Dalia Paradasi	19'1 Margie Fox	17'11 Janet Johnson
		5	44'0% Lynette Matthews
	130'2 Delia Burchfield	120'3 Margie Fox	159'6 Helen Thayer
JT 112'9 Pat Harper	129'9 Delia Burchfield	107'8 Margie Fox	163'0 Virginia Husted
Pent 3862 Deborah Payne	3930 Darlene Everhart	3805 Margie Fox	4064 Gail Davis
48-Phoenix TC - 11204	49-Canton TC - 11095	50-Oregon TC - 11083	51-Long Beach Comets - 10982
100 11.7 Nancy Benson	11.9 Nancy Shafer	12.1 Wanda Taylor	12.2 Daisy Booker
200 23.2 Mavis Laing	24.5 Nancy Shafer	25.4 Mary Berg	25.2 Martha Watson
400 52.6 Mavis Laing	54.3 Nancy Shafer	56.7 Mary Berg	56.3 Doreen Murrell
800 2:12.2 Lois Drinkwater	2:04.5 Nancy Shafer	2:15.8 Sherry Wells	
1500 4:47.6 Ruth Brand	Liko o Cinda Former		2:10.7 Patty Cape
	4:49.0 Cindy Farmer	4:58.4 Sherry Wells	4:54.9 Pam Jewell
100H 13.6 Jan Glotzer	14.9 Pat Skelley	14.7 Heidi Davidson	
200H	30.9 Pat Skelley	29.9 Heidi Davidson	29.2 Jane Phineas
HJ 5'6 Jan Glotzer	5'2 Helen Bench	5'3 Shirley Lagestee	5'0 Sandy Langevain
LJ 18'11%Jan Glotzer	16'11 Gloria Spehar	15'11 Bev Lewis	19'10'Martha Watson
SP 31'10 Nancy Benson	16'11 Gloria Spehar 36'9 Mary Boron 114'4 Mary Boron 145'2 Mary Boron	15'11 Bev Lewis 47'2½ Mary Jacobson 149'6 Beth Smith	36'10% Sherrill Cochran
DT 76'0 Lois Drinkwater	114'4 Mary Boron 145'2 Mary Boron	149'6 Beth Smith	101'8 Diana Mackley
JT 90'll Mavis Laing	145'2 Mary Boron	157'9 Mary Boron	177'4 Kathy Schmidt
Pent 4544 Jan Glotzer		n	3963 Jane Phineas
52-SEMO TC - 10916	53-Will's Spikettes - 10742	2 54-Flanagan Clan - 10643	55-Illini TC - 10610
			//
	11.8 Kathy Hammond	12.8 Lu Ann Simon	12.1 Mollie Bolden
100 12.7 Karla Haggard	11.8 Kathy Hammond	12.8 Lu Ann Simon	12.1 Mollie Bolden 25.1 Karen Wilhert
100 12.7 Karla Haggard 200 25.3 Ronda Wood	11.8 Kathy Hammond 23.8 Kathy Hammond	12.8 Lu Ann Simon 25.8 Lu Ann Simon	25.1 Karen Wilhert
100 12.7 Karla Haggard 200 25.3 Ronda Wood	11.8 Kathy Hammond 23.8 Kathy Hammond	12.8 Lu Ann Simon 25.8 Lu Ann Simon 58.7 Lu Ann Simon	25.1 Karen Wilhert 57.4 Karen Wilhert
100 12.7 Karla Haggard 200 25.3 Ronda Wood	11.8 Kathy Hammond 23.8 Kathy Hammond	12.8 Lu Ann Simon 25.8 Lu Ann Simon 58.7 Lu Ann Simon 2:33.1 Heather Sutherland	25.1 Karen Wilhert 57.4 Karen Wilhert 2:26.1 Lyndell Wilken
100 12.7 Karla Haggard 200 25.3 Ronda Wood 400 60.2 Pam Sproull 800 2:36.7 Martha Decker 1500 6:25.2 Alfreda White	11.8 Kathy Hammond 23.8 Kathy Hammond 52.6 Kathy Hammond 2:07.3 Marie Mulder 4:29.0 Natalie Rocha	12.8 Lu Ann Simon 25.8 Lu Ann Simon 58.7 Lu Ann Simon 2:33.1 Heather Sutherland 5:31.3 Heather Sutherland	25.1 Karen Wilhert 57.4 Karen Wilhert 2:26.1 Lyndell Wilken 5:11.0 Lyndell Wilken
100 12.7 Karla Haggard 200 25.3 Ronda Wood 400 60.2 Pam Sprull 800 2:36.7 Martha Decker 1500 6:25.2 Alfreda White 100H 15.5 Ronda Wood	11.8 Kathy Hammond 25.8 Kathy Hammond 52.6 Kathy Hammond 2:07.3 Marie Mulder 4:29.0 Natalie Rocha	12.8 Lu Ann Simon 25.8 Lu Ann Simon 58.7 Lu Ann Simon 2:33.1 Heather Sutherland 5:31.3 Heather Sutherland 15.0 Lu Ann Simon	25.1 Karen Wilhert 57.4 Karen Wilhert 2:26.1 Lyndell Wilken 5:11.0 Lyndell Wilken
100 12.7 Karla Haggard 200 25.3 Ronda Wood 400 60.2 Pam Sproull 800 2:36.7 Martha Decker 1500 6:25.2 Alfreda White 100H 15.5 Ronda Wood 200H 29.3 Ronda Wood	11.8 Kathy Hammond 23.8 Kathy Hammond 52.6 Kathy Hammond 2:07.3 Marie Mulder 4:29.0 Natalie Rocha	12.8 Lu Ann Simon 25.8 Lu Ann Simon 25.7 Lu Ann Simon 2:33.1 Heather Sutherland 5:31.3 Heather Sutherland 15.0 Lu Ann Simon 29.4 Lu Ann Simon	25.1 Karen Wilhert 57.4 Karen Wilhert 2:26.1 Lyndell Wilken 5:11.0 Lyndell Wilken
100 12.7 Karla Haggard 200 25.3 Ronda Wood 400 60.2 Pam Sproull 800 2:36.7 Martha Decker 1500 6:25.2 Alfreda White 100H 15.5 Ronda Wood 200H 29.3 Ronda Wood HJ 5'4% Nancy Martin	11.8 Kathy Hammond 23.8 Kathy Hammond 52.6 Kathy Hammond 2:07.3 Marie Mulder 4:29.0 Natalie Rocha	12.8 Lu Ann Simon 25.8 Lu Ann Simon 25.8 Lu Ann Simon 56.7 Lu Ann Simon 2:33.1 Heather Sutherland 5:31.3 Heather Sutherland 15.0 Lu Ann Simon 20.4 Lu Ann Simon 5:0 Lu Ann Simon	25.1 Karen Wilhert 57.4 Karen Wilhert 2:26.1 Lyndell Wilken 5:11.0 Lyndell Wilken
100 12.7 Karla Haggard 200 25.3 Ronda Wood 400 60.2 Pam Sproull 800 2:36.7 Martha Decker 1500 6:25.2 Alfreda White 100H 15.5 Ronda Wood 200H 29.3 Ronda Wood HJ 5'4½ Nancy Martin LJ 17'6 Ronda Wood	11.8 Kathy Hammond 23.8 Kathy Hammond 52.6 Kathy Hammond 2:07.3 Marie Mulder 4:29.0 Natalie Rocha	12.8 Lu Ann Simon 25.8 Lu Ann Simon 25.8 Lu Ann Simon 56.7 Lu Ann Simon 2:33.1 Heather Sutherland 15:30 Lu Ann Simon 20.4 Lu Ann Simon 5:0 Lu Ann Simon 16:8½ Laura Allen	25.1 Karen Wilhert 57.4 Karen Wilhert 2:26.1 Lyndell Wilken 5:11.0 Lyndell Wilken
100 12.7 Karla Haggard 200 25.3 Ronda Wood 400 60.2 Pam Sproull 800 2:36.7 Martha Decker 1500 6:25.2 Alfreda White 100H 15.5 Ronda Wood 200H 29.3 Ronda Wood HJ 5'4% Nancy Martin LJ 17'6 Ronda Wood SP 43'0% Connie Travagliante	11.8 Kathy Hammond 23.8 Kathy Hammond 52.6 Kathy Hammond 2:07.3 Marie Mulder 4:29.0 Natalie Rocha	12.8 Lu Ann Simon 25.8 Lu Ann Simon 25.8 Lu Ann Simon 56.7 Lu Ann Simon 2:33.1 Heather Sutherland 15:30 Lu Ann Simon 29.4 Lu Ann Simon 5:0 Lu Ann Simon 16:8% Laura Allen 32:10 Barby Brewster	25.1 Karen Wilhert 57.4 Karen Wilhert 2:26.1 Lyndell Wilken 5:11.0 Lyndell Wilken
100 12.7 Karla Haggard 200 25.3 Ronda Wood 400 60.2 Pam Sproull 800 2:36.7 Martha Decker 1500 6:25.2 Alfreda White 100H 15.5 Ronda Wood 200H 29.3 Ronda Wood HJ 5'4½ Nancy Martin LJ 17'6 Ronda Wood SP 43'0½ Connie Travagliante DT 117'10 Connie Travagliante	11.8 Kathy Hammond 23.8 Kathy Hammond 52.6 Kathy Hammond 2:07.3 Marie Mulder 4:29.0 Natalie Rocha 28.3 Chris McParland 5'2 Deanne Miller 17'9 Deanne Miller 40'4 Gretchen Wallin 129'0 Terri Brown	12.8 Lu Ann Simon 25.8 Lu Ann Simon 25.8 Lu Ann Simon 2.33.1 Heather Sutherland 5:31.3 Heather Sutherland 15.0 Lu Ann Simon 29.4 Lu Ann Simon 5:0 Lu Ann Simon 16:8% Laura Allen 32:10 Barby Brewster 120:4 Barby Brewster	25.1 Karen Wilhert 57.4 Karen Wilhert 2:26.1 Lyndell Wilken 5:11.0 Lyndell Wilken
100 12.7 Karla Haggard 200 25.3 Ronda Wood 400 60.2 Pam Sproull 800 2:36.7 Martha Decker 1500 6:25.2 Alfreda White 100H 15.5 Ronda Wood 200H 29.3 Ronda Wood HJ 5'4% Nancy Martin LJ 17'6 Ronda Wood SP 43'0% Connie Travagliante DT 117'10 Connie Travagliante JT 129'0 Connie Travagliante	11.8 Kathy Hammond 23.8 Kathy Hammond 52.6 Kathy Hammond 2:07.3 Marie Mulder 4:29.0 Natalie Rocha	12.8 Lu Ann Simon 25.8 Lu Ann Simon 25.8 Lu Ann Simon 23.1 Heather Sutherland 5:31.3 Heather Sutherland 15.0 Lu Ann Simon 29.4 Lu Ann Simon 5:0 Lu Ann Simon 16.8½ Laura Allen 32'10 Barby Brewster 120'4 Barby Brewster 117'2 Diane Wallila	25.1 Karen Wilhert 57.4 Karen Wilhert 2:26.1 Lyndell Wilken 5:11.0 Lyndell Wilken
100 12.7 Karla Haggard 200 25.3 Ronda Wood 400 60.2 Pam Sproull 800 2:36.7 Martha Decker 1500 6:25.2 Alfreda White 100H 15.5 Ronda Wood 200H 29.3 Ronda Wood HJ 5'4½ Nancy Martin LJ 17'6 Ronda Wood SP 43'0½ Connie Travagliante DT 117'10 Connie Travagliante	11.8 Kathy Hammond 23.8 Kathy Hammond 52.6 Kathy Hammond 2:07.3 Marie Mulder 4:29.0 Natalie Rocha 28.3 Chris McParland 5'2 Deanne Miller 17'9 Deanne Miller 40'4 Gretchen Wallin 129'0 Terri Brown	12.8 Lu Ann Simon 25.8 Lu Ann Simon 25.8 Lu Ann Simon 2.33.1 Heather Sutherland 5:31.3 Heather Sutherland 15.0 Lu Ann Simon 29.4 Lu Ann Simon 5:0 Lu Ann Simon 16:8% Laura Allen 32:10 Barby Brewster 120:4 Barby Brewster	25.1 Karen Wilhert 57.4 Karen Wilhert 2:26.1 Lyndell Wilken 5:11.0 Lyndell Wilken
100 12.7 Karla Haggard 200 25.3 Ronda Wood 400 60.2 Pam Sproull 800 2:36.7 Martha Decker 1500 6:25.2 Alfreda White 100H 15.5 Ronda Wood 200H 29.3 Ronda Wood HJ 5'4% Nancy Martin LJ 17'6 Ronda Wood SP 43'0% Connie Travagliante DT 117'10 Connie Travagliante JT 129'0 Connie Travagliante Pent 3898 Ronda Wood	11.8 Kathy Hammond 23.8 Kathy Hammond 52.6 Kathy Hammond 2:07.3 Marie Mulder 4:29.0 Natalie Rocha	12.8 Lu Ann Simon 25.8 Lu Ann Simon 25.8 Lu Ann Simon 233.1 Heather Sutherland 5:31.3 Heather Sutherland 15.0 Lu Ann Simon 29.4 Lu Ann Simon 5:0 Lu Ann Simon 16:8% Laura Allen 32:10 Barby Brewster 120:4 Barby Brewster 117:2 Diane Wallila 3653 Lu Ann Simon	25.1 Karen Wilhert 57.4 Karen Wilhert 2:26.1 Lyndell Wilken 5:11.0 Lyndell Wilken
100 12.7 Karla Haggard 200 25.3 Ronda Wood 400 60.2 Pam Sproull 800 2:36.7 Martha Decker 1500 6:25.2 Alfreda White 100H 15.5 Ronda Wood 200H 29.3 Ronda Wood HJ 5'4% Nancy Martin LJ 17'6 Ronda Wood SP 43'0% Connie Travagliante DT 117'10 Connie Travagliante JT 129'0 Connie Travagliante	11.8 Kathy Hammond 23.8 Kathy Hammond 52.6 Kathy Hammond 2:07.3 Marie Mulder 4:29.0 Natalie Rocha	12.8 Lu Ann Simon 25.8 Lu Ann Simon 25.8 Lu Ann Simon 23.1 Heather Sutherland 5:31.3 Heather Sutherland 15.0 Lu Ann Simon 29.4 Lu Ann Simon 5:0 Lu Ann Simon 16.8½ Laura Allen 32'10 Barby Brewster 120'4 Barby Brewster 117'2 Diane Wallila	25.1 Karen Wilhert 57.4 Karen Wilhert 2:26.1 Lyndell Wilken 5:11.0 Lyndell Wilken 5:15.0 Connie Peterson 5:5% Connie Peterson 16:5 Julie Bridges 36:11% Liz Sharp 133:0 Liz Sharp 135:0 Connie Peterson 3999 Connie Peterson
100 12.7 Karla Haggard 200 25.3 Ronda Wood 400 60.2 Pam Sproull 800 2:36.7 Martha Decker 1500 6:25.2 Alfreda White 100H 15.5 Ronda Wood 200H 29.3 Ronda Wood HJ 5'4% Nancy Martin LJ 17'6 Ronda Wood SP 43'0% Connie Travagliante DT 117'10 Connie Travagliante JT 129'0 Connie Travagliante Pent 3898 Ronda Wood 56-Seattle OC - 10518	11.8 Kathy Hammond 23.8 Kathy Hammond 52.6 Kathy Hammond 2:07.3 Marie Mulder 4:29.0 Natalie Rocha	12.8 Lu Ann Simon 25.8 Lu Ann Simon 25.8 Lu Ann Simon 23.1 Heather Sutherland 5:31.3 Heather Sutherland 15.0 Lu Ann Simon 29.4 Lu Ann Simon 5:0 Lu Ann Simon 16:8½ Laura Allen 32:10 Barby Brewster 120:4 Barby Brewster 120:4 Barby Brewster 117:2 Diane Wallila 3653 Lu Ann Simon 58-Motor City TC - 10404	25.1 Karen Wilhert 57.4 Karen Wilhert 2:26.1 Lyndell Wilken 5:11.0 Lyndell Wilken 5:15.0 Connie Peterson 5:55% Connie Peterson 16:5 Julie Bridges 36:11½ Liz Sharp 133:10 Liz Sharp 135:10 Connie Peterson 3999 Connie Peterson 59-Wolverines - 10246
100 12.7 Karla Haggard 200 25.3 Ronda Wood 400 60.2 Pam Sproull 800 2:36.7 Martha Decker 1500 6:25.2 Alfreda White 100H 15.5 Ronda Wood 200H 29.3 Ronda Wood HJ 5'4½ Nancy Martin LJ 17'6 Ronda Wood SP 43'0½ Connie Travagliante DT 117'10 Connie Travagliante JT 129'0 Connie Travagliante JT 129'0 Connie Travagliante Pent 3898 Ronda Wood 56-Seattle OC - 10518 100 12.2 Laura Stacey	11.8 Kathy Hammond 23.8 Kathy Hammond 52.6 Kathy Hammond 2:07.3 Marie Mulder 4:29.0 Natalie Rocha	12.8 Lu Ann Simon 25.8 Lu Ann Simon 25.8 Lu Ann Simon 25.8.7 Lu Ann Simon 2:33.1 Heather Sutherland 15.0 Lu Ann Simon 29.4 Lu Ann Simon 29.4 Lu Ann Simon 5:0 Lu Ann Simon 16.8% Laura Allen 32'10 Barby Brewster 120'4 Barby Brewster 120'2 Diane Wallila 3653 Lu Ann Simon 58-Motor City TC - 10404 11.6 Karen Buford	25.1 Karen Wilhert 57.4 Karen Wilhert 2:26.1 Lyndell Wilken 5:11.0 Lyndell Wilken 5:11.0 Connie Peterson 5'5% Connie Peterson 16'5 Julie Bridges 36'11% Liz Sharp 133'0 Liz Sharp 135'0 Connie Peterson 3999 Connie Peterson 59-Wolverines - 10246 12.2 Janet Rulison
100 12.7 Karla Haggard 200 25.3 Ronda Wood 400 60.2 Pam Sproull 800 2:36.7 Martha Decker 1500 6:25.2 Alfreda White 100H 15.5 Ronda Wood 200H 29.3 Ronda Wood HJ 5'4½ Nancy Martin LJ 17'6 Ronda Wood SP 43'0½ Connie Travagliante DT 117'10 Connie Travagliante DT 129'0 Connie Travagliante Pent 3898 Ronda Wood 56-Seattle OC - 10518 100 12.2 Laura Stacey 200 24.9 Linda Cooper 400 55.4 Delores Stoneback	11.8 Kathy Hammond 25.8 Kathy Hammond 25.8 Kathy Hammond 2.07.3 Marie Mulder 4:29.0 Natalie Rocha	12.8 Lu Ann Simon 25.8 Lu Ann Simon 25.8 Lu Ann Simon 25.8.7 Lu Ann Simon 2:33.1 Heather Sutherland 5:31.3 Heather Sutherland 15.0 Lu Ann Simon 29.4 Lu Ann Simon 5'0 Lu Ann Simon 16'8% Laura Allen 32'10 Barby Brewster 120'4 Barby Brewster 120'4 Barby Brewster 11''2 Diane Wallila 3653 Lu Ann Simon 58-Motor City TC - 10404 11.6 Karen Buford 24.6 Leona Mathis 54.7 Sandra Blount	25.1 Karen Wilhert 57.4 Karen Wilhert 2:26.1 Lyndell Wilken 5:11.0 Lyndell Wilken 5:15.4 Connie Peterson 5:5.4 Connie Peterson 16:5 Julie Bridges 36:11.2 Liz Sharp 133:0 Liz Sharp 135:0 Connie Peterson 3999 Connie Peterson 59-Wolverines - 10246 12.2 Janet Rulison 25.7 Debbie Lansky
100 12.7 Karla Haggard 200 25.3 Ronda Wood 400 60.2 Pam Sproull 800 2:36.7 Martha Decker 1500 6:25.2 Alfreda White 100H 15.5 Ronda Wood 200H 29.3 Ronda Wood HJ 5'4½ Nancy Martin LJ 17'6 Ronda Wood SP 43'0½ Connie Travagliante DT 117'10 Connie Travagliante DT 129'0 Connie Travagliante Pent 3898 Ronda Wood 56-Seattle OC - 10518 100 12.2 Laura Stacey 200 24.9 Linda Cooper	11.8 Kathy Hammond 23.8 Kathy Hammond 52.6 Kathy Hammond 2:07.3 Marie Mulder 4:29.0 Natalie Rocha	12.8 Lu Ann Simon 25.8 Lu Ann Simon 25.8 Lu Ann Simon 25.8.7 Lu Ann Simon 2:33.1 Heather Sutherland 5:31.3 Heather Sutherland 15.0 Lu Ann Simon 29.4 Lu Ann Simon 5'0 Lu Ann Simon 16'8½ Laura Allen 32'10 Barby Brewster 120'4 Barby Brewster 120'4 Barby Brewster 117'2 Diane Wallila 3653 Lu Ann Simon 58-Motor City TC - 10404 11.6 Karen Buford 24.6 Leona Mathis 54.7 Sandra Blount 2:18.5 Sandra Blount	25.1 Karen Wilhert 57.4 Karen Wilhert 2:26.1 Lyndell Wilken 5:11.0 Lyndell Wilken 5:15.0 Connie Peterson 16:5 Julie Bridges 36:11.1 Liz Sharp 135:0 Connie Peterson 3999 Connie Peterson 59-Wolverines - 10246 12.2 Janet Rulison 25.7 Debbie Lansky 58.5 Bagian & Rulison
100 12.7 Karla Haggard 200 25.3 Ronda Wood 400 60.2 Pam Sproull 800 2:36.7 Martha Decker 1500 6:25.2 Alfreda White 100H 15.5 Ronda Wood 200H 29.3 Ronda Wood HJ 5'4½ Nancy Martin LJ 17'6 Ronda Wood SP 43'0½ Connie Travagliante DT 117'10 Connie Travagliante JT 129'0 Connie Travagliante JT 129'0 Connie Travagliante Pent 3898 Ronda Wood 56-Seattle OC - 10518 100 12.2 Laura Stacey 200 24.9 Linda Cooper 400 55.4 Delores Stoneback 800 2:18.3 Vicki Foltz 1500 4:46.5 Joan Schwald	11.8 Kathy Hammond 23.8 Kathy Hammond 52.6 Kathy Hammond 2:07.3 Marie Mulder 4:29.0 Natalie Rocha	12.8 Lu Ann Simon 25.8 Lu Ann Simon 25.8 Lu Ann Simon 26.7 Lu Ann Simon 2:33.1 Heather Sutherland 5:31.3 Heather Sutherland 15.0 Lu Ann Simon 29.4 Lu Ann Simon 5:0 Lu Ann Simon 16:8½ Laura Allen 32:10 Barby Brewster 120:4 Barby Brewster 120:4 Barby Brewster 117:2 Diane Wallila 3653 Lu Ann Simon 58-Motor City TC - 10404 11.6 Karen Buford 24.6 Leona Mathis 54.7 Sandra Blount 2:18.5 Sandra Blount 4:56.0 Mickey Tupper	25.1 Karen Wilhert 57.4 Karen Wilhert 2:26.1 Lyndell Wilken 5:11.0 Lyndell Wilken 5:11.0 Connie Peterson 5:5% Connie Peterson 16:5 Julie Bridges 36:11% Liz Sharp 133:0 Liz Sharp 135:0 Connie Peterson 3999 Connie Peterson 3999 Connie Peterson 59-Wolverines - 10246 12.2 Janet Rulison 25.7 Debbie Lansky 58.5 Bagian & Rulison 2:11.1 Pam Bagian
100 12.7 Karla Haggard 200 25.3 Ronda Wood 400 60.2 Pam Sproull 800 2:36.7 Martha Decker 1500 6:25.2 Alfreda White 100H 15.5 Ronda Wood 200H 29.3 Ronda Wood HJ 5'4½ Nancy Martin LJ 17'6 Ronda Wood SP 43'0½ Connie Travagliante DT 117'10 Connie Travagliante JT 129'0 Connie Travagliante JT 129'0 Connie Travagliante Pent 3898 Ronda Wood 56-Seattle OC - 10518 100 12.2 Laura Stacey 200 24.9 Linda Cooper 400 55.4 Delores Stoneback 800 2:18.3 Vicki Foltz 1500 4:46.5 Joan Schwald 100H	11.8 Kathy Hammond 23.8 Kathy Hammond 52.6 Kathy Hammond 2:07.3 Marie Mulder 4:29.0 Natalie Rocha	12.8 Lu Ann Simon 25.8 Lu Ann Simon 25.8 Lu Ann Simon 26.7 Lu Ann Simon 2:33.1 Heather Sutherland 5:31.3 Heather Sutherland 15.0 Lu Ann Simon 29.4 Lu Ann Simon 16.8½ Laura Ailen 32'10 Barby Brewster 120'4 Barby Brewster 120'4 Barby Brewster 117'2 Diane Wallila 3653 Lu Ann Simon 58-Motor City TC - 10404 11.6 Karen Buford 24.6 Leona Mathis 54.7 Sandra Blount 2:18.5 Sandra Blount 4:56.0 Mickey Tupper 15.4 Shirlan Woodbury	25.1 Karen Wilhert 57.4 Karen Wilhert 2:26.1 Lyndell Wilken 5:11.0 Lyndell Wilken 5:11.0 Connie Peterson 5'5% Connie Peterson 16'5 Julie Bridges 36'11% Liz Sharp 133'0 Liz Sharp 135'0 Connie Peterson 3999 Connie Peterson 3999 Connie Peterson 59-Wolverines - 10246 12.2 Janet Rulison 25.7 Debbie Lansky 58.5 Bagian & Rulison 2:11.1 Pam Bagian 4:45.0 Pam Bagian
100 12.7 Karla Haggard 200 25.3 Ronda Wood 400 60.2 Pam Sproull 800 2:36.7 Martha Decker 1500 6:25.2 Alfreda White 100H 15.5 Ronda Wood 200H 29.3 Ronda Wood HJ 5'4½ Nancy Martin LJ 17'6 Ronda Wood SP 43'0½ Connie Travagliante DT 117'10 Connie Travagliante JT 129'0 Connie Travagliante JT 129'0 Connie Travagliante Pent 3898 Ronda Wood 56-Seattle OC - 10518 100 12.2 Laura Stacey 200 24.9 Linda Cooper 400 55.4 Delores Stoneback 800 2:18.3 Vicki Foltz 1500 4:46.5 Joan Schwald 100H 200H 32.0 Pat McBurney	11.8 Kathy Hammond 23.8 Kathy Hammond 52.6 Kathy Hammond 2:07.3 Marie Mulder 4:29.0 Natalie Rocha	12.8 Lu Ann Simon 25.8 Lu Ann Simon 25.8 Lu Ann Simon 25.8.7 Lu Ann Simon 2:33.1 Heather Sutherland 5:31.3 Heather Sutherland 15.0 Lu Ann Simon 29.4 Lu Ann Simon 5:0 Lu Ann Simon 5:0 Lu Ann Simon 16:8½ Laura Allen 32:10 Barby Brewster 120:4 Barby Brewster 120:4 Barby Brewster 117:2 Diane Wallila 3653 Lu Ann Simon 58-Motor City TC - 10404 11.6 Karen Buford 24.6 Leona Mathis 54.7 Sandra Blount 2:18.5 Sandra Blount 4:56.0 Mickey Tupper 15.4 Shirlan Woodbury 32.3 Shirlan Woodbury	25.1 Karen Wilhert 57.4 Karen Wilhert 2:26.1 Lyndell Wilken 5:11.0 Lyndell Wilken 5:11.0 Connie Peterson 5:5% Connie Peterson 16:5 Julie Bridges 36:11% Liz Sharp 133:0 Liz Sharp 135:0 Connie Peterson 3999 Connie Peterson 59-Wolverines - 10246 12.2 Janet Rulison 25.7 Debbie Lansky 58.5 Bagian & Rulison 2:11.1 Pam Bagian 4:45.0 Pam Bagian
100 12.7 Karla Haggard 200 25.3 Ronda Wood 400 60.2 Pam Sproull 800 2:36.7 Martha Decker 1500 6:25.2 Alfreda White 100H 15.5 Ronda Wood 200H 29.3 Ronda Wood HJ 5'4½ Nancy Martin LJ 17'6 Ronda Wood SP 43'0½ Connie Travagliante DT 117'10 Connie Travagliante DT 129'0 Connie Travagliante Pent 3898 Ronda Wood 56-Seattle OC - 10518 100 12.2 Laura Stacey 200 24.9 Linda Cooper 400 55.4 Delores Stoneback 800 2:18.3 Vicki Foltz 1500 4:46.5 Joan Schwald 100H 200H 32.0 Pat McBurney HJ 5'3¾ Delores Stoneback	11.8 Kathy Hammond 23.8 Kathy Hammond 25.6 Kathy Hammond 2:07.3 Marie Mulder 4:29.0 Natalie Rocha	12.8 Lu Ann Simon 25.8 Lu Ann Simon 25.8 Lu Ann Simon 25.8.7 Lu Ann Simon 2:33.1 Heather Sutherland 5:31.3 Heather Sutherland 15.0 Lu Ann Simon 29.4 Lu Ann Simon 5:0 Lu Ann Simon 6:8½ Laura Allen 32:10 Barby Brewster 120:4 Barby Brewster 120:4 Barby Brewster 117:2 Diane Wallila 3653 Lu Ann Simon 58-Motor City TC - 10404 11.6 Karen Buford 24.6 Leona Mathis 54.7 Sandra Blount 2:18.5 Sandra Blount 4:56.0 Mickey Tupper 15.4 Shirlan Woodbury 32.3 Shirlan Woodbury 5:6 Vann Abram	25.1 Karen Wilhert 57.4 Karen Wilhert 2:26.1 Lyndell Wilken 5:11.0 Lyndell Wilken 5:11.0 Lyndell Wilken
100 12.7 Karla Haggard 200 25.3 Ronda Wood 400 60.2 Pam Sproull 800 2:36.7 Martha Decker 1500 6:25.2 Alfreda White 100H 15.5 Ronda Wood 200H 29.3 Ronda Wood HJ 5'4½ Nancy Martin LJ 17'6 Ronda Wood SP 43'0½ Connie Travagliante DT 117'10 Connie Travagliante DT 129'0 Connie Travagliante Pent 3898 Ronda Wood 56-Seattle OC - 10518 100 12.2 Laura Stacey 200 24.9 Linda Cooper 400 55.4 Delores Stoneback 800 2:18.3 Vicki Foltz 1500 4:46.5 Joan Schwald 100H 200H 32.0 Pat McBurney HJ 5'3¾ Delores Stoneback	11.8 Kathy Hammond 23.8 Kathy Hammond 52.6 Kathy Hammond 2:07.3 Marie Mulder 4:29.0 Natalie Rocha	12.8 Lu Ann Simon 25.8 Lu Ann Simon 25.8 Lu Ann Simon 25.8.7 Lu Ann Simon 2:37.1 Heather Sutherland 5:31.3 Heather Sutherland 15.0 Lu Ann Simon 29.4 Lu Ann Simon 5'0 Lu Ann Simon 16'8½ Laura Allen 32'10 Barby Brewster 120'4 Barby Brewster 120'4 Barby Brewster 117'2 Diane Wallila 3653 Lu Ann Simon 58-Motor City TC - 10404 11.6 Karen Buford 24.6 Leona Mathis 54.7 Sandra Blount 2:18.5 Sandra Blount 4:56.0 Mickey Tupper 15.4 Shirlan Woodbury 32.3 Shirlan Woodbury 5'16 Vann Abram 17'2 Fay Johnson	25.1 Karen Wilhert 57.4 Karen Wilhert 2:26.1 Lyndell Wilken 5:11.0 Lyndell Wilken 5:11.0 Lyndell Wilken 5:11.0 Events Stare 29.1 Connie Peterson 16'5 Julie Bridges 36'11½ Liz Sharp 133'0 Liz Sharp 135'0 Connie Peterson 3999 Connie Peterson 3999 Connie Peterson 59-Wolverines - 10246 12.2 Janet Rulison 25.7 Debbie Lansky 58.5 Bagian & Rulison 2:11.1 Pam Bagian 4:45.0 Pam Bagian 4:45.0 Debbie Lansky 5'4 Sue Parks 18'34 Sue Owens
100 12.7 Karla Haggard 200 25.3 Ronda Wood 400 60.2 Pam Sproull 800 2:36.7 Martha Decker 1500 6:25.2 Alfreda White 100H 15.5 Ronda Wood 200H 29.3 Ronda Wood HJ 5'4½ Nancy Martin LJ 17'6 Ronda Wood SP 43'0½ Connie Travagliante DT 117'10 Connie Travagliante JT 129'0 Connie Travagliante JT 129'0 Connie Travagliante Pent 3898 Ronda Wood 56-Seattle OC - 10518 100 12.2 Laura Stacey 200 24.9 Linda Cooper 400 55.4 Delores Stoneback 800 2:18.3 Vicki Foltz 1500 4:46.5 Joan Schwald 100H	11.8 Kathy Hammond 23.8 Kathy Hammond 52.6 Kathy Hammond 2:07.3 Marie Mulder 4:29.0 Natalie Rocha	12.8 Lu Ann Simon 25.8 Lu Ann Simon 25.8 Lu Ann Simon 26.7 Lu Ann Simon 2:37.1 Heather Sutherland 5:31.3 Heather Sutherland 15.0 Lu Ann Simon 29.4 Lu Ann Simon 5:0 Lu Ann Simon 16:8½ Laura Allen 32:10 Barby Brewster 120:4 Barby Brewster 120:4 Barby Brewster 117:2 Diane Wallila 3653 Lu Ann Simon 58-Motor City TC - 10404 11.6 Karen Buford 24.6 Leona Mathis 54.7 Sandra Blount 2:18.5 Sandra Blount 4:56.0 Mickey Tupper 15.4 Shirlan Woodbury 32.3 Shirlan Woodbury 5:16 Vann Abram 17:2 Fay Johnson 36:2% Barbara McMorris	25.1 Karen Wilhert 57.4 Karen Wilhert 2:26.1 Lyndell Wilken 5:11.0 Lyndell Wilken 5:11.0 Lyndell Wilken
100 12.7 Karla Haggard 200 25.3 Ronda Wood 400 60.2 Pam Sproull 800 2:36.7 Martha Decker 1500 6:25.2 Alfreda White 100H 15.5 Ronda Wood 200H 29.3 Ronda Wood HJ 5'4% Nancy Martin LJ 17'6 Ronda Wood SP 45'0% Connie Travagliante DT 117'10 Connie Travagliante JT 129'0 Connie Travagliante JT 129'0 Connie Travagliante Pent 3898 Ronda Wood 56-Seattle OC - 10518 100 12.2 Laura Stacey 200 24.9 Linda Cooper 400 55.4 Delores Stoneback 800 2:18.3 Vicki Foltz 1500 4:46.5 Joan Schwald 100H 200H 32.0 Pat McBurney HJ 5'3% Delores Stoneback SP 36'1% Herta Petersons DT 121'0 Herta Petersons	11.8 Kathy Hammond 23.8 Kathy Hammond 52.6 Kathy Hammond 2:07.3 Marie Mulder 4:29.0 Natalie Rocha	12.8 Lu Ann Simon 25.8 Lu Ann Simon 25.8 Lu Ann Simon 26.7 Lu Ann Simon 2:33.1 Heather Sutherland 5:31.3 Heather Sutherland 15.0 Lu Ann Simon 29.4 Lu Ann Simon 29.4 Lu Ann Simon 16.8½ Laura Allen 32'10 Barby Brewster 120'4 Barby Brewster 120'4 Barby Brewster 117'2 Diane Wallila 3653 Lu Ann Simon 58-Motor City TC - 10404 11.6 Karen Buford 24.6 Leona Mathis 54.7 Sandra Blount 2:18.5 Sandra Blount 4:56.0 Mickey Tupper 15.4 Shirlan Woodbury 32.3 Shirlan Woodbury 516 Vann Abram 17'2 Fay Johnson 36'2% Barbara McMorris 92'4 Pat Trigg	25.1 Karen Wilhert 57.4 Karen Wilhert 2:26.1 Lyndell Wilken 5:11.0 Lyndell Wilken 5:11.0 Lyndell Wilken 5:11.0 Everyone Peterson 5:5% Connie Peterson 16:5 Julie Bridges 36:11½ Liz Sharp 135:0 Connie Peterson 3999 Connie Peterson 59-Wolverines - 10246 12.2 Janet Rulison 25.7 Debbie Lansky 58.5 Bagian & Rulison 2:11.1 Pam Bagian 4:45.0 Pam Bagian 4:45.0 Pem Bagian 4:45.0 Pem Bagian 50.0 Debbie Lansky 5:4 Sue Parks 18:3% Sue Owens 31:6 Connie Bilicki 91:5 K. Moore
100 12.7 Karla Haggard 200 25.3 Ronda Wood 400 60.2 Pam Sproull 800 2:36.7 Martha Decker 1500 6:25.2 Alfreda White 100H 15.5 Ronda Wood 200H 29.3 Ronda Wood HJ 5'4½ Nancy Martin LJ 17'6 Ronda Wood SP 43'0½ Connie Travagliante DT 117'10 Connie Travagliante JT 129'0 Connie Travagliante JT 129'0 Connie Travagliante Pent 3898 Ronda Wood 56-Seattle OC - 10518 100 12.2 Laura Stacey 200 24.9 Linda Cooper 400 55.4 Delores Stoneback 800 2:18.3 Vicki Foltz 1500 4:46.5 Joan Schwald 100H 200H 32.0 Pat McBurney HJ 5'3½ Delores Stoneback LJ 17'1½ Delores Stoneback SP 36'1½ Herta Petersons DT 121'0 Robyn Besk	11.8 Kathy Hammond 23.8 Kathy Hammond 52.6 Kathy Hammond 2:07.3 Marie Mulder 4:29.0 Natalie Rocha	12.8 Lu Ann Simon 25.8 Lu Ann Simon 25.8 Lu Ann Simon 26.7 Lu Ann Simon 2:33.1 Heather Sutherland 5:31.3 Heather Sutherland 15.0 Lu Ann Simon 29.4 Lu Ann Simon 16.0 Earby Brewster 120.4 Barby Brewster 120.4 Barby Brewster 117.2 Diane Wallila 3653 Lu Ann Simon 58-Motor City TC - 10404 11.6 Karen Buford 24.6 Leona Mathis 54.7 Sandra Blount 2:18.5 Sandra Blount 2:18.5 Sandra Blount 4:56.0 Mickey Tupper 15.4 Shirlan Woodbury 32.3 Shirlan Woodbury 5:6 Vann Abram 17:2 Fay Johnson 36.2% Barbara McMorris 92.4 Pat Trigg 110.10 Emma Willis	25.1 Karen Wilhert 57.4 Karen Wilhert 2:26.1 Lyndell Wilken 5:11.0 Lyndell Wilken 5:11.0 Lyndell Wilken 5:11.0 Everyone Stare 29.1 Connie Peterson 5'5% Connie Peterson 16'5 Julie Bridges 36'11% Liz Sharp 133'0 Liz Sharp 135'0 Connie Peterson 3999 Connie Peterson 59-Wolverines - 10246 12.2 Janet Rulison 25.7 Debbie Lansky 58.5 Bagian & Rulison 2:11.1 Pam Bagian 4:45.0 Pam Bagian 4:45.0 Debbie Lansky 5'4 Sue Parks 18'3% Sue Owens 31'6 Connie Bilicki 91'5 K. Moore 109'0 K. Zimmerman
100 12.7 Karla Haggard 200 25.3 Ronda Wood 400 60.2 Pam Sproull 800 2:36.7 Martha Decker 1500 6:25.2 Alfreda White 100H 15.5 Ronda Wood 200H 29.3 Ronda Wood HJ 5'4% Nancy Martin LJ 17'6 Ronda Wood SP 45'0% Connie Travagliante DT 117'10 Connie Travagliante JT 129'0 Connie Travagliante JT 129'0 Connie Travagliante Pent 3898 Ronda Wood 56-Seattle OC - 10518 100 12.2 Laura Stacey 200 24.9 Linda Cooper 400 55.4 Delores Stoneback 800 2:18.3 Vicki Foltz 1500 4:46.5 Joan Schwald 100H 200H 32.0 Pat McBurney HJ 5'3% Delores Stoneback SP 36'1% Herta Petersons DT 121'0 Robyn Besk Pent 3697 Delores Stoneback	11.8 Kathy Hammond 23.8 Kathy Hammond 52.6 Kathy Hammond 2:07.3 Marie Mulder 4:29.0 Natalie Rocha	12.8 Lu Ann Simon 25.8 Lu Ann Simon 25.8 Lu Ann Simon 26.7 Lu Ann Simon 2:33.1 Heather Sutherland 5:31.3 Heather Sutherland 15.0 Lu Ann Simon 29.4 Lu Ann Simon 16.8½ Laura Allen 32'10 Barby Brewster 120'4 Barby Brewster 120'4 Barby Brewster 117'2 Diane Wallila 3653 Lu Ann Simon 58-Motor City TC - 10404 11.6 Karen Buford 24.6 Leona Mathis 54.7 Sandra Blount 2:18.5 Sandra Blount 4:56.0 Mickey Tupper 15.4 Shirlan Woodbury 32.3 Shirlan Woodbury 5'6 Vann Abram 17'2 Fay Johnson 36'2% Barbara McMorris 92'4 Pat Trigg 110'10 Emma Willis	25.1 Karen Wilhert 57.4 Karen Wilhert 2:26.1 Lyndell Wilken 5:11.0 Lyndell Wilken 5:11.0 Lyndell Wilken 5:11.0 Everyone Start
100 12.7 Karla Haggard 200 25.3 Ronda Wood 400 60.2 Pam Sproull 800 2:36.7 Martha Decker 1500 6:25.2 Alfreda White 100H 15.5 Ronda Wood 200H 29.3 Ronda Wood HJ 5'4½ Nancy Martin LJ 17'6 Ronda Wood SP 43'0½ Connie Travagliante DT 117'10 Connie Travagliante JT 129'0 Connie Travagliante JT 129'0 Connie Travagliante Pent 3898 Ronda Wood 56-Seattle OC - 10518 100 12.2 Laura Stacey 200 24.9 Linda Cooper 400 55.4 Delores Stoneback 800 2:18.3 Vicki Foltz 1500 4:46.5 Joan Schwald 100H 200H 32.0 Pat McBurney HJ 5'3½ Delores Stoneback LJ 17'1½ Delores Stoneback SP 36'1½ Herta Petersons DT 121'0 Robyn Besk Pent 3697 Delores Stoneback 60-Iowa TC - 10220	11.8 Kathy Hammond 23.8 Kathy Hammond 52.6 Kathy Hammond 2:07.3 Marie Mulder 4:29.0 Natalie Rocha	12.8 Lu Ann Simon 25.8 Lu Ann Simon 25.8 Lu Ann Simon 26.7 Lu Ann Simon 2:33.1 Heather Sutherland 5:31.3 Heather Sutherland 15.0 Lu Ann Simon 29.4 Lu Ann Simon 16.0 Earby Brewster 120.4 Barby Brewster 120.4 Barby Brewster 120.4 Barby Brewster 117.2 Diane Wallila 3653 Lu Ann Simon 58-Motor City TC - 10404 11.6 Karen Buford 24.6 Leona Mathis 54.7 Sandra Blount 2:18.5 Sandra Blount 2:18.5 Sandra Blount 4:56.0 Mickey Tupper 15.4 Shirlan Woodbury 32.3 Shirlan Woodbury 5:6 Vann Abram 17:2 Fay Johnson 36:2% Barbara McMorris 92:4 Pat Trigg 110:10 Emma Willis	25.1 Karen Wilhert 57.4 Karen Wilhert 2:26.1 Lyndell Wilken 5:11.0 Lyndell Wilken 5:11.0 Lyndell Wilken 5:11.0 Evidell Wilken 29.1 Connie Peterson 5:5% Connie Peterson 16:5 Julie Bridges 36:11% Liz Sharp 133:0 Liz Sharp 133:0 Liz Sharp 135:0 Connie Peterson 3999 Connie Peterson 59-Wolverines - 10246 12.2 Janet Rulison 25.7 Debbie Lansky 58.5 Bagian & Rulison 2:11.1 Pam Bagian 4:45.0 Pam Bagian 4:45.0 Pam Bagian 4:45.0 Debbie Lansky 5:4 Sue Parks 18:3% Sue Owens 31:6 Connie Bilicki 91:5 K. Moore 109:0 K. Zimmerman 3985 Sherice DuChamp 63-Liberty AC - 10152
100 12.7 Karla Haggard 200 25.3 Ronda Wood 400 60.2 Pam Sproull 800 2:36.7 Martha Decker 1500 6:25.2 Alfreda White 100H 15.5 Ronda Wood 200H 29.3 Ronda Wood HJ 5'4% Nancy Martin LJ 17'6 Ronda Wood SP 45'0% Connie Travagliante DT 117'10 Connie Travagliante JT 129'0 Connie Travagliante JT 129'0 Connie Travagliante Pent 3898 Ronda Wood 56-Seattle OC - 10518 100 12.2 Laura Stacey 200 24.9 Linda Cooper 400 55.4 Delores Stoneback 800 2:18.3 Vicki Foltz 1500 4:46.5 Joan Schwald 100H 200H 32.0 Pat McBurney HJ 5'3% Delores Stoneback SP 36'1% Herta Petersons DT 121'0 Robyn Besk Pent 3697 Delores Stoneback	11.8 Kathy Hammond 23.8 Kathy Hammond 52.6 Kathy Hammond 2:07.3 Marie Mulder 4:29.0 Natalie Rocha	12.8 Lu Ann Simon 25.8 Lu Ann Simon 25.8 Lu Ann Simon 25.8 Lu Ann Simon 233.1 Heather Sutherland 5:31.3 Heather Sutherland 15.0 Lu Ann Simon 29.4 Lu Ann Simon 5'0 Lu Ann Simon 16'8½ Laura Allen 32'10 Barby Brewster 120'4 Barby Brewster 120'4 Barby Brewster 117'2 Diane Wallila 3653 Lu Ann Simon 58-Motor City TC - 10404 11.6 Karen Buford 24.6 Leona Mathis 54.7 Sandra Blount 2:18.5 Sandra Blount 4:56.0 Mickey Tupper 15.4 Shirlan Woodbury 32.3 Shirlan Woodbury 32.3 Shirlan Woodbury 5'6 Vann Abram 17'2 Fay Johnson 36'2½ Barbara McMorris 92'4 Pat Trigg 110'10 Emma Willis	25.1 Karen Wilhert 57.4 Karen Wilhert 2:26.1 Lyndell Wilken 5:11.0 Lyndell Wilken 5:11.0 Lyndell Wilken 5:11.0 Evidell Wilken 29.1 Connie Peterson 5:5% Connie Peterson 16:5 Julie Bridges 36:11% Liz Sharp 133:0 Liz Sharp 135:0 Connie Peterson 3999 Connie Peterson 59-Wolverines - 10246 12.2 Janet Rulison 25.7 Debbie Lansky 58.5 Bagian & Rulison 2:11.1 Pam Bagian 4:45.0 Pam Bagian 4:45.0 Pam Bagian 4:45.0 Connie Bilicki 91:5 K. Moore 109:0 K. Zimmerman 3985 Sherice DuChamp 63-Liberty AC - 10152 11.8 Kathy Guiney
100 12.7 Karla Haggard 200 25.3 Ronda Wood 400 60.2 Pam Sproull 800 2:36.7 Martha Decker 1500 6:25.2 Alfreda White 100H 15.5 Ronda Wood 200H 29.3 Ronda Wood HJ 5'4½ Nancy Martin LJ 17'6 Ronda Wood SP 43'0½ Connie Travagliante DT 117'10 Connie Travagliante JT 129'0 Connie Travagliante JT 129'0 Connie Travagliante Pent 3898 Ronda Wood 56-Seattle OC - 10518 100 12.2 Laura Stacey 200 24.9 Linda Cooper 400 55.4 Delores Stoneback 800 2:18.3 Vicki Foltz 1500 4:46.5 Joan Schwald 100H 200H 32.0 Pat McBurney HJ 5'3½ Delores Stoneback LJ 17'1½ Delores Stoneback SP 36'1½ Herta Petersons DT 121'0 Robyn Besk Pent 3697 Delores Stoneback 60-Iowa TC - 10220	11.8 Kathy Hammond 23.8 Kathy Hammond 52.6 Kathy Hammond 2:07.3 Marie Mulder 4:29.0 Natalie Rocha	12.8 Lu Ann Simon 25.8 Lu Ann Simon 25.8 Lu Ann Simon 26.7 Lu Ann Simon 2:33.1 Heather Sutherland 5:31.3 Heather Sutherland 15.0 Lu Ann Simon 29.4 Lu Ann Simon 16.0 Earby Brewster 120.4 Barby Brewster 120.4 Barby Brewster 120.4 Barby Brewster 117.2 Diane Wallila 3653 Lu Ann Simon 58-Motor City TC - 10404 11.6 Karen Buford 24.6 Leona Mathis 54.7 Sandra Blount 2:18.5 Sandra Blount 2:18.5 Sandra Blount 4:56.0 Mickey Tupper 15.4 Shirlan Woodbury 32.3 Shirlan Woodbury 5:6 Vann Abram 17:2 Fay Johnson 36:2% Barbara McMorris 92:4 Pat Trigg 110:10 Emma Willis	25.1 Karen Wilhert 57.4 Karen Wilhert 2:26.1 Lyndell Wilken 5:11.0 Lyndell Wilken 5:11.0 Lyndell Wilken 5:11.0 Evandell Wilken 29.1 Connie Peterson 5:5% Connie Peterson 16:5 Julie Bridges 36:11% Liz Sharp 133:0 Liz Sharp 135:0 Connie Peterson 3999 Connie Peterson 59-Wolverines - 10246 12.2 Janet Rulison 25.7 Debbie Lansky 58.5 Bagian & Rulison 2:11.1 Pam Bagian 4:45.0 Pam Bagian 4:45.0 Pam Bagian 4:45.0 Pam Bagian 50.0 Debbie Lansky 5'4 Sue Parks 18:3% Sue Owens 31'6 Connie Bilicki 91'5 K. Moore 109'0 K. Zimmerman 3985 Sherice DuChamp 63-Liberty AC - 10152 11.8 Kathy Guiney 24.4 Kathy Guiney
100 12.7 Karla Haggard 200 25.3 Ronda Wood 400 60.2 Pam Sproull 800 2:36.7 Martha Decker 1500 6:25.2 Alfreda White 100H 15.5 Ronda Wood 200H 29.3 Ronda Wood HJ 5'4½ Nancy Martin LJ 17'6 Ronda Wood SP 43'0½ Connie Travagliante DT 117'10 Connie Travagliante JT 129'0 Connie Travagliante JT 129'0 Connie Travagliante Pent 3898 Ronda Wood 56-Seattle OC - 10518 100 12.2 Laura Stacey 200 24.9 Linda Cooper 400 55.4 Delores Stoneback 800 2:18.3 Vicki Foltz 1500 4:46.5 Joan Schwald 100H 200H 32.0 Pat McBurney HJ 5'3½ Delores Stoneback LJ 17'1½ Delores Stoneback LJ 17'1½ Delores Stoneback SP 36'1½ Herta Petersons DT 121'0 Herta Petersons JT 121'10 Robyn Besk Pent 3697 Delores Stoneback 60-Iowa TC - 10220 100 11.8 Janet Brown	11.8 Kathy Hammond 23.8 Kathy Hammond 52.6 Kathy Hammond 2:07.3 Marie Mulder 4:29.0 Natalie Rocha	12.8 Lu Ann Simon 25.8 Lu Ann Simon 25.8 Lu Ann Simon 25.8 Lu Ann Simon 233.1 Heather Sutherland 5:31.3 Heather Sutherland 15.0 Lu Ann Simon 29.4 Lu Ann Simon 5'0 Lu Ann Simon 16'8½ Laura Allen 32'10 Barby Brewster 120'4 Barby Brewster 120'4 Barby Brewster 117'2 Diane Wallila 3653 Lu Ann Simon 58-Motor City TC - 10404 11.6 Karen Buford 24.6 Leona Mathis 54.7 Sandra Blount 2:18.5 Sandra Blount 4:56.0 Mickey Tupper 15.4 Shirlan Woodbury 32.3 Shirlan Woodbury 32.3 Shirlan Woodbury 5'6 Vann Abram 17'2 Fay Johnson 36'2½ Barbara McMorris 92'4 Pat Trigg 110'10 Emma Willis	25.1 Karen Wilhert 57.4 Karen Wilhert 2:26.1 Lyndell Wilken 5:11.0 Lyndell Wilken 5:11.0 Lyndell Wilken 5:11.0 Lyndell Wilken 29.1 Connie Peterson 5/5% Connie Peterson 16/5 Julie Bridges 36/11½ Liz Sharp 135'0 Connie Peterson 3999 Connie Peterson 3999 Connie Peterson 59-Wolverines - 10246 12.2 Janet Rulison 25.7 Debbie Lansky 58.5 Bagian & Rulison 2:11.1 Pam Bagian 4:45.0 Pam Bagian 50.0 Debbie Lansky 5'4 Sue Parks 18/13% Sue Owens 31'6 Connie Bilicki 91'5 K. Moore 109'0 K. Zimmerman 3985 Sherice DuChamp 6-Liberty AC - 10152 11.8 Kathy Guiney 24.4 Kathy Guiney 59.4 Kathy Guiney
100 12.7 Karla Haggard 200 25.3 Ronda Wood 400 60.2 Pam Sproull 800 2:36.7 Martha Decker 1500 6:25.2 Alfreda White 100H 15.5 Ronda Wood 200H 29.3 Ronda Wood 200H 29.3 Ronda Wood HJ 5'4½ Nancy Martin LJ 17'6 Ronda Wood SP 43'0½ Connie Travagliante DT 117'10 Connie Travagliante DT 129'0 Connie Travagliante JT 129'0 Connie Travagliante Pent 3898 Ronda Wood 56-Seattle OC - 10518 100 12.2 Laura Stacey 200 24.9 Linda Cooper 400 55.4 Delores Stoneback 800 2:18.3 Vicki Foltz 1500 4:46.5 Joan Schwald 100H	11.8 Kathy Hammond 23.8 Kathy Hammond 52.6 Kathy Hammond 2:07.3 Marie Mulder 4:29.0 Natalie Rocha	12.8 Lu Ann Simon 25.8 Lu Ann Simon 25.8 Lu Ann Simon 25.8 Lu Ann Simon 2.37.1 Heather Sutherland 5:31.3 Heather Sutherland 15.0 Lu Ann Simon 29.4 Lu Ann Simon 5'0 Lu Ann Simon 16'8½ Laura Allen 32'10 Barby Brewster 120'4 Barby Brewster 120'4 Barby Brewster 117'2 Diane Wallila 3653 Lu Ann Simon 58-Motor City TC - 10404 11.6 Karen Buford 24.6 Leona Mathis 54.7 Sandra Blount 2:18.5 Sandra Blount 4:56.0 Mickey Tupper 15.4 Shirlan Woodbury 32.3 Shirlan Woodbury 32.3 Shirlan Woodbury 5'16 Vann Abram 17'2 Fay Johnson 36'2½ Barbara McMorris 92'4 Pat Trigg 110'10 Emma Willis	25.1 Karen Wilhert 57.4 Karen Wilhert 2:26.1 Lyndell Wilken 5:11.0 Lyndell Wilken 5:11.0 Lyndell Wilken 5:11.0 Evandell Wilken 29.1 Connie Peterson 5:5% Connie Peterson 16:5 Julie Bridges 36:11% Liz Sharp 133:0 Liz Sharp 135:0 Connie Peterson 3999 Connie Peterson 59-Wolverines - 10246 12.2 Janet Rulison 25.7 Debbie Lansky 58.5 Bagian & Rulison 2:11.1 Pam Bagian 4:45.0 Pam Bagian 4:45.0 Pam Bagian 4:45.0 Pam Bagian 50.0 Debbie Lansky 5'4 Sue Parks 18:3% Sue Owens 31'6 Connie Bilicki 91'5 K. Moore 109'0 K. Zimmerman 3985 Sherice DuChamp 63-Liberty AC - 10152 11.8 Kathy Guiney 24.4 Kathy Guiney
100 12.7 Karla Haggard 200 25.3 Ronda Wood 400 60.2 Pam Sproull 800 2:36.7 Martha Decker 1500 6:25.2 Alfreda White 100H 15.5 Ronda Wood 200H 29.3 Ronda Wood 8D 43.0% Connie Travagliante DT 117'10 Connie Travagliante DT 129'0 Connie Travagliante Pent 3898 Ronda Wood 56-Seattle OC - 10518 100 12.2 Laura Stacey 200 24.9 Linda Cooper 400 55.4 Delores Stoneback 800 2:18.3 Vicki Foltz 1500 4:46.5 Joan Schwald 100H 200H 32.0 Pat McBurney HJ 5'3% Delores Stoneback SP 36'1½ Herta Petersons DT 121'0 Robyn Besk Pent 3697 Delores Stoneback 60-Iowa TC - 10220 100 11.8 Janet Brown 200 24.2 Connie Knott 400 55.5 Sara Beckord 800 2:11.3 Sara Beckord 1500	11.8 Kathy Hammond 23.8 Kathy Hammond 52.6 Kathy Hammond 2:07.3 Marie Mulder 4:29.0 Natalie Rocha	12.8 Lu Ann Simon 25.8 Lu Ann Simon 25.8 Lu Ann Simon 25.8 Lu Ann Simon 233.1 Heather Sutherland 5:31.3 Heather Sutherland 15.0 Lu Ann Simon 29.4 Lu Ann Simon 29.4 Lu Ann Simon 16'8½ Laura Allen 32'10 Barby Brewster 120'4 Barby Brewster 120'4 Barby Brewster 117'2 Diane Wallila 3653 Lu Ann Simon 58-Motor City TC - 10404 11.6 Karen Buford 24.6 Leona Mathis 54.7 Sandra Blount 2:18.5 Sandra Blount 4:56.0 Mickey Tupper 15.4 Shirlan Woodbury 32.3 Shirlan Woodbury 5'16 Vann Abram 17'2 Fay Johnson 36'2¾ Barbara McMorris 92'4 Pat Trigg 110'10 Emma Willis	25.1 Karen Wilhert 57.4 Karen Wilhert 2:26.1 Lyndell Wilken 5:11.0 Lyndell Wilken 5:11.0 Lyndell Wilken 5:11.0 Evindell Wilken 29.1 Connie Peterson 5'5% Connie Peterson 16'5 Julie Bridges 36'11% Liz Sharp 135'0 Connie Peterson 3999 Connie Peterson 59-Wolverines - 10246 12.2 Janet Rulison 25.7 Debbie Lansky 58.5 Bagian & Rulison 2:11.1 Pam Bagian 4:45.0 Pam Bagian 4:45.0 Pam Bagian 4:45.0 Venns 31'6 Connie Bilicki 91'5 K. Moore 109'0 K. Zimmerman 3985 Sherice DuChamp 63-Liberty AC - 10152 11.8 Kathy Guiney 24.4 Kathy Guiney 24.4 Kathy Guiney 25.4 Susan May 4:30.0 Francie Johnson
100 12.7 Karla Haggard 200 25.3 Ronda Wood 400 60.2 Pam Sproull 800 2:36.7 Martha Decker 1500 6:25.2 Alfreda White 100H 15.5 Ronda Wood 200H 29.3 Ronda Wood HJ 5'4% Nancy Martin LJ 17'6 Ronda Wood SP 45'0% Connie Travagliante DT 117'10 Connie Travagliante DT 129'0 Connie Travagliante JT 129'0 Connie Travagliante Pent 3898 Ronda Wood 56-Seattle OC - 10518 100 12.2 Laura Stacey 200 24.9 Linda Cooper 400 55.4 Delores Stoneback 800 2:18.3 Vicki Foltz 1500 4:46.5 Joan Schwald 100H 200H 32.0 Pat McBurney HJ 5'3% Delores Stoneback SP 36'1% Herta Petersons DT 121'0 Robyn Besk Pent 3697 Delores Stoneback 60-Iowa TC - 10220 100 11.8 Janet Brown 200 24.2 Connie Knott 400 55.5 Sara Beckord 800 2:11.3 Sara Beckord	11.8 Kathy Hammond 23.8 Kathy Hammond 52.6 Kathy Hammond 2:07.3 Marie Mulder 4:29.0 Natalie Rocha	12.8 Lu Ann Simon 25.8 Lu Ann Simon 25.8 Lu Ann Simon 25.8.7 Lu Ann Simon 2:33.1 Heather Sutherland 5:31.3 Heather Sutherland 15.0 Lu Ann Simon 29.4 Lu Ann Simon 5'0 Lu Ann Simon 16'8½ Laura Allen 32'10 Barby Brewster 120'4 Barby Brewster 120'4 Barby Brewster 117'2 Diane Wallila 3653 Lu Ann Simon 58-Motor City TC - 10404 11.6 Karen Buford 24.6 Leona Mathis 54.7 Sandra Blount 2:18.5 Sandra Blount 4:56.0 Mickey Tupper 15.4 Shirlan Woodbury 32.3 Shirlan Woodbury 32.3 Shirlan Woodbury 5'6 Vann Abram 17'2 Fay Johnson 36'2½ Barbara McMorris 92'4 Pat Trigg 110'10 Emma Willis	25.1 Karen Wilhert 57.4 Karen Wilhert 2:26.1 Lyndell Wilken 5:11.0 Lyndell Wilken 5:11.0 Lyndell Wilken 5:11.0 Evindell Wilken 29.1 Connie Peterson 5:5% Connie Peterson 16:5 Julie Bridges 36:11½ Liz Sharp 135:0 Connie Peterson 3999 Connie Peterson 59-Wolverines - 10246 12.2 Janet Rulison 25.7 Debbie Lansky 58.5 Bagian & Rulison 2:11.1 Pam Bagian 4:45.0 Pam Bagian 4:45.0 Pam Bagian 4:45.0 Pam Bagian 4:45.0 Farks 18:3% Sue Owens 31:6 Connie Bilicki 91:5 K. Moore 109:0 K. Zimmerman 3985 Sherice DuChamp 63-Liberty AC - 10152 11.8 Kathy Guiney 24.4 Kathy Guiney 24.4 Kathy Guiney 25.4 Kathy Guiney 25.4 Kathy Guiney 2:17.5 Susan May
100 12.7 Karla Haggard 200 25.3 Ronda Wood 400 60.2 Pam Sproull 800 2:36.7 Martha Decker 1500 6:25.2 Alfreda White 100H 15.5 Ronda Wood 200H 29.3 Ronda Wood 8D 43.0% Connie Travagliante DT 117'10 Connie Travagliante DT 129'0 Connie Travagliante Pent 3898 Ronda Wood 56-Seattle OC - 10518 100 12.2 Laura Stacey 200 24.9 Linda Cooper 400 55.4 Delores Stoneback 800 2:18.3 Vicki Foltz 1500 4:46.5 Joan Schwald 100H 200H 32.0 Pat McBurney HJ 5'3% Delores Stoneback SP 36'1½ Herta Petersons DT 121'0 Robyn Besk Pent 3697 Delores Stoneback 60-Iowa TC - 10220 100 11.8 Janet Brown 200 24.2 Connie Knott 400 55.5 Sara Beckord 800 2:11.3 Sara Beckord 1500	11.8 Kathy Hammond 23.8 Kathy Hammond 52.6 Kathy Hammond 2:07.3 Marie Mulder 4:29.0 Natalie Rocha	12.8 Lu Ann Simon 25.8 Lu Ann Simon 25.8 Lu Ann Simon 26.7 Lu Ann Simon 2:33.1 Heather Sutherland 5:31.3 Heather Sutherland 5:31.4 Heather Sutherland 15.0 Lu Ann Simon 29.4 Lu Ann Simon 16.8½ Laura Allen 32'10 Barby Brewster 120'4 Barby Brewster 120'4 Barby Brewster 120'4 Barby Brewster 117'2 Diane Wallila 3653 Lu Ann Simon 58-Motor City TC - 10404 11.6 Karen Buford 24.6 Leona Mathis 54.7 Sandra Blount 2:18.5 Sandra Blount 2:18.5 Sandra Blount 4:56.0 Mickey Tupper 15.4 Shirlan Woodbury 32.3 Shirlan Woodbury 32.3 Shirlan Woodbury 5'6 Vann Abram 17'2 Fay Johnson 36'2% Barbara McMorris 92'4 Pat Trigg 110'10 Emma Willis	25.1 Karen Wilhert 57.4 Karen Wilhert 2:26.1 Lyndell Wilken 5:11.0 Lyndell Wilken 5:11.0 Lyndell Wilken 5:15.4 Connie Peterson 5:5% Connie Peterson 16:5 Julie Bridges 36:11% Liz Sharp 133:0 Liz Sharp 135:0 Connie Peterson 3999 Connie Peterson 59-Wolverines - 10246 12.2 Janet Rulison 25.7 Debbie Lansky 58.5 Bagian & Rulison 2:11.1 Pam Bagian 4:45.0 Pam Bagian 4:45.0 Pam Bagian 4:45.0 Connie Bilicki 91:5 K. Moore 109:0 K. Zimmerman 3985 Sherice DuChamp 63-Liberty AC - 10152 11.8 Kathy Guiney 24.4 Kathy Guiney 59.4 Kathy Guiney 2:17.5 Susan May 4:30.0 Francie Johnson
100 12.7 Karla Haggard 200 25.3 Ronda Wood 400 60.2 Pam Sproull 800 2:36.7 Martha Decker 1500 6:25.2 Alfreda White 100H 15.5 Ronda Wood 200H 29.3 Ronda Wood 8D 43.0½ Connie Travagliante DT 117'10 Connie Travagliante DT 117'10 Connie Travagliante DT 129'0 Connie Travagliante Pent 3898 Ronda Wood 56-Seattle OC - 10518 100 12.2 Laura Stacey 200 24.9 Linda Cooper 400 55.4 Delores Stoneback 800 2:18.3 Vicki Foltz 1500 4:46.5 Joan Schwald 100H 200H 32.0 Pat McBurney HJ 5'3½ Delores Stoneback LJ 17'1½ Delores Stoneback SP 36'1½ Herta Petersons DT 121'0 Robyn Besk Pent 3697 Delores Stoneback 60-Iowa TC - 10220 100 11.8 Janet Brown 200 24.2 Connie Knott 400 55.5 Sara Beckord 800 2:11.3 Sara Beckord 1500	11.8 Kathy Hammond 23.8 Kathy Hammond 52.6 Kathy Hammond 2:07.3 Marie Mulder 4:29.0 Natalie Rocha	12.8 Lu Ann Simon 25.8 Lu Ann Simon 25.8 Lu Ann Simon 25.8.7 Lu Ann Simon 2:33.1 Heather Sutherland 5:31.3 Heather Sutherland 15.0 Lu Ann Simon 29.4 Lu Ann Simon 5'0 Lu Ann Simon 16'8½ Laura Allen 32'10 Barby Brewster 120'4 Barby Brewster 120'4 Barby Brewster 117'2 Diane Wallila 3653 Lu Ann Simon 58-Motor City TC - 10404 11.6 Karen Buford 24.6 Leona Mathis 54.7 Sandra Blount 2:18.5 Sandra Blount 4:56.0 Mickey Tupper 15.4 Shirlan Woodbury 32.3 Shirlan Woodbury 32.3 Shirlan Woodbury 5'6 Vann Abram 17'2 Fay Johnson 36'2½ Barbara McMorris 92'4 Pat Trigg 110'10 Emma Willis	25.1 Karen Wilhert 57.4 Karen Wilhert 2:26.1 Lyndell Wilken 5:11.0 Lyndell Wilken 5:11.0 Lyndell Wilken 5:15.0 Connie Peterson 5:5% Connie Peterson 16:5 Julie Bridges 36:11% Liz Sharp 133:0 Liz Sharp 135:0 Connie Peterson 3999 Connie Peterson 59-Wolverines - 10246 12.2 Janet Rulison 25.7 Debbie Lansky 58.5 Bagian & Rulison 2:11.1 Pam Bagian 4:45.0 Pam Bagian 4:45.0 Pam Bagian 5:4 Sue Parks 18:3% Sue Owens 31:6 Connie Bilicki 91:5 K. Moore 109:0 K. Zimmerman 3985 Sherice DuChamp 63-Liberty AC - 10152 11.8 Kathy Guiney 24.4 Kathy Guiney 24.4 Kathy Guiney 29.4 Kathy Guiney 59.4 Francie Johnson
100 12.7 Karla Haggard 200 25.3 Ronda Wood 400 60.2 Pam Sproull 800 2:36.7 Martha Decker 1500 6:25.2 Alfreda White 100H 15.5 Ronda Wood 200H 29.3 Ronda Wood 200H 29.3 Ronda Wood HJ 5'4½ Nancy Martin LJ 17'6 Ronda Wood SP 43'0½ Connie Travagliante DT 117'10 Connie Travagliante DT 117'10 Connie Travagliante Pent 3898 Ronda Wood 56-Seattle OC - 10518 100 12.2 Laura Stacey 200 24.9 Linda Cooper 400 55.4 Delores Stoneback 800 2:18.3 Vicki Foltz 1500 4:46.5 Joan Schwald 100H	11.8 Kathy Hammond 23.8 Kathy Hammond 52.6 Kathy Hammond 2:07.3 Marie Mulder 4:29.0 Natalie Rocha	12.8 Lu Ann Simon 25.8 Lu Ann Simon 25.8 Lu Ann Simon 25.8 Lu Ann Simon 233.1 Heather Sutherland 5:31.3 Heather Sutherland 15.0 Lu Ann Simon 29.4 Lu Ann Simon 29.4 Lu Ann Simon 16'8% Laura Allen 32'10 Barby Brewster 120'4 Barby Brewster 120'4 Barby Brewster 117'2 Diane Wallila 3653 Lu Ann Simon 58-Motor City TC - 10404 11.6 Karen Buford 24.6 Leona Mathis 54.7 Sandra Blount 2:18.5 Sandra Blount 4:56.0 Mickey Tupper 15.4 Shirlan Woodbury 32.3 Shirlan Woodbury 5'16 Vann Abram 17'2 Fay Johnson 36'2% Barbara McMorris 92'4 Pat Trigg 110'10 Emma Willis	25.1 Karen Wilhert 57.4 Karen Wilhert 2:26.1 Lyndell Wilken 5:11.0 Lyndell Wilken 5:11.0 Lyndell Wilken 5:15.4 Connie Peterson 5:5% Connie Peterson 16:5 Julie Bridges 36:11% Liz Sharp 133:0 Liz Sharp 135:0 Connie Peterson 3999 Connie Peterson 59-Wolverines - 10246 12.2 Janet Rulison 25.7 Debbie Lansky 58.5 Bagian & Rulison 2:11.1 Pam Bagian 4:45.0 Pam Bagian 4:45.0 Pam Bagian 4:45.0 Connie Bilicki 91:5 K. Moore 109:0 K. Zimmerman 3985 Sherice DuChamp 63-Liberty AC - 10152 11.8 Kathy Guiney 24.4 Kathy Guiney 59.4 Kathy Guiney 2:17.5 Susan May 4:30.0 Francie Johnson
100 12.7 Karla Haggard 200 25.3 Ronda Wood 400 60.2 Pam Sproull 800 2:36.7 Martha Decker 1500 6:25.2 Alfreda White 100H 15.5 Ronda Wood 200H 29.3 Ronda Wood HJ 5'4½ Nancy Martin LJ 17'6 Ronda Wood SP 43'0½ Connie Travagliante DT 117'10 Connie Travagliante JT 129'0 Connie Travagliante JT 129'0 Connie Travagliante Pent 3898 Ronda Wood 56-Seattle OC - 10518 100 12.2 Laura Stacey 200 24.9 Linda Cooper 400 55.4 Delores Stoneback 800 2:18.3 Vicki Foltz 1500 4:46.5 Joan Schwald 100H	11.8 Kathy Hammond 23.8 Kathy Hammond 52.6 Kathy Hammond 2:07.3 Marie Mulder 4:29.0 Natalie Rocha	12.8 Lu Ann Simon 25.8 Lu Ann Simon 25.8 Lu Ann Simon 25.8 Lu Ann Simon 233.1 Heather Sutherland 5:31.3 Heather Sutherland 15.0 Lu Ann Simon 29.4 Lu Ann Simon 29.4 Lu Ann Simon 16'8½ Laura Allen 32'10 Barby Brewster 120'4 Barby Brewster 120'4 Barby Brewster 117'2 Diane Wallila 3653 Lu Ann Simon 58-Motor City TC - 10404 11.6 Karen Buford 24.6 Leona Mathis 54.7 Sandra Blount 2:18.5 Sandra Blount 4:56.0 Mickey Tupper 15.4 Shirlan Woodbury 32.3 Shirlan Woodbury 5'16 Vann Abram 17'2 Fay Johnson 36'2¾ Barbara McMorris 92'4 Pat Trigg 110'10 Emma Willis	25.1 Karen Wilhert 57.4 Karen Wilhert 2:26.1 Lyndell Wilken 5:11.0 Lyndell Wilken 5:11.0 Lyndell Wilken 5:11.0 Lyndell Wilken 29.1 Connie Peterson 5:5% Connie Peterson 16:5 Julie Bridges 36:11½ Liz Sharp 135'0 Connie Peterson 3999 Connie Peterson 3999 Connie Peterson 59-Wolverines - 10246 12.2 Janet Rulison 25.7 Debbie Lansky 58.5 Bagian & Rulison 2:11.1 Pam Bagian 4:45.0 Pam Bagian 4:45.0 Pam Bagian 4:45.0 Pebbie Lansky 5'4 Sue Parks 18:7% Sue Owens 31'6 Connie Bilicki 91'5 K. Moore 109'0 K. Zimmerman 3985 Sherice DuChamp 63-Liberty AC - 10152 11.8 Kathy Guiney 24.4 Kathy Guiney 24.4 Kathy Guiney 59.4 Kathy Guiney 217.5 Susan May 4:30.0 Francie Johnson
100 12.7 Karla Haggard 200 25.3 Ronda Wood 400 60.2 Pam Sproull 800 2:36.7 Martha Decker 1500 6:25.2 Alfreda White 100H 15.5 Ronda Wood 200H 29.3 Ronda Wood HJ 5'4½ Nancy Martin LJ 17'6 Ronda Wood SP 45'0½ Connie Travagliante DT 117'10 Connie Travagliante JT 129'0 Connie Travagliante JT 129'0 Connie Travagliante Pent 3898 Ronda Wood 56-Seattle OC - 10518 100 12.2 Laura Stacey 200 24.9 Linda Cooper 400 55.4 Delores Stoneback 800 2:18.3 Vicki Foltz 1500 4:46.5 Joan Schwald 100H	11.8 Kathy Hammond 23.8 Kathy Hammond 52.6 Kathy Hammond 2:07.3 Marie Mulder 4:29.0 Natalie Rocha	12.8 Lu Ann Simon 25.8 Lu Ann Simon 25.8 Lu Ann Simon 26.7 Lu Ann Simon 2:33.1 Heather Sutherland 5:31.3 Heather Sutherland 15.0 Lu Ann Simon 29.4 Lu Ann Simon 29.4 Lu Ann Simon 16'8½ Laura Allen 32'10 Barby Brewster 120'4 Barby Brewster 120'4 Barby Brewster 117'2 Diane Wallila 3653 Lu Ann Simon 58-Motor City TC - 10404 11.6 Karen Buford 24.6 Leona Mathis 54.7 Sandra Blount 2:18.5 Sandra Blount 4:56.0 Mickey Tupper 15.4 Shirlan Woodbury 32.3 Shirlan Woodbury 5'6 Vann Abram 17'2 Fay Johnson 36'2¼ Barbara McMorris 92'4 Pat Trigg 110'10 Emma Willis	25.1 Karen Wilhert 57.4 Karen Wilhert 2:26.1 Lyndell Wilken 5:11.0 Lyndell Wilken 5:11.0 Lyndell Wilken 5:11.0 Everyone Peterson 5:5% Connie Peterson 16:5 Julie Bridges 36:11½ Liz Sharp 135:0 Connie Peterson 3999 Connie Peterson 59-Wolverines - 10246 12.2 Janet Rulison 25.7 Debbie Lansky 58.5 Bagian & Rulison 2:11.1 Pam Bagian 4:45.0 Pam Bagian 4:45.0 Pam Bagian 4:45.0 Pem Bagian 4:5% Sue Owens 31:6 Connie Bilicki 91:5 K. Moore 109:0 K. Zimmerman 3985 Sherice DuChamp 63-Liberty AC - 10152 11.8 Kathy Guiney 24.4 Kathy Guiney 24.4 Kathy Guiney 25.4 Kathy Guiney 2:17.5 Susan May 4:30.0 Francie Johnson
100 12.7 Karla Haggard 200 25.3 Ronda Wood 400 60.2 Pam Sproull 800 2:36.7 Martha Decker 1500 6:25.2 Alfreda White 100H 15.5 Ronda Wood 200H 29.3 Ronda Wood RJ 5'4½ Nancy Martin LJ 17'6 Ronda Wood SP 43'0½ Connie Travagliante DT 117'10 Connie Travagliante DT 129'0 Connie Travagliante DT 129'0 Connie Travagliante Pent 3898 Ronda Wood S6-Seattle OC - 10518 100 12.2 Laura Stacey 200 24.9 Linda Cooper 400 55.4 Delores Stoneback 800 2:18.3 Vicki Foltz 1500 4:46.5 Joan Schwald 100H 200H 32.0 Pat McBurney HJ 5'3½ Delores Stoneback SP 36'1½ Herta Petersons DT 121'10 Robyn Besk Pent 3697 Delores Stoneback 60-Iowa TC 10220 100 11.8 Janet Brown 200 24.2 Connie Knott 400 55.5 Sara Beckord 800 2:11.3 Sara Beckord 1500 100H 100H 100H 29.1 Kay Cox HJ 5'4¼ Linda Rowe LJ 18'6½ Kay Bruce SP 40'8¼ Carol Hannusch DT 126'8 Sue Gibson 100 126'8 Sue Gibson 126'8 Sue Gibson 100 126'8	11.8 Kathy Hammond 23.8 Kathy Hammond 52.6 Kathy Hammond 2:07.3 Marie Mulder 4:29.0 Natalie Rocha	12.8 Lu Ann Simon 25.8 Lu Ann Simon 25.8 Lu Ann Simon 25.8.7 Lu Ann Simon 2:33.1 Heather Sutherland 5:31.3 Heather Sutherland 15.0 Lu Ann Simon 29.4 Lu Ann Simon 5'0 Lu Ann Simon 16'8½ Laura Allen 32'10 Barby Brewster 120'4 Barby Brewster 120'4 Barby Brewster 117'2 Diane Wallila 3653 Lu Ann Simon 58-Motor City TC - 10404 11.6 Karen Buford 24.6 Leona Mathis 54.7 Sandra Blount 2:18.5 Sandra Blount 4:56.0 Mickey Tupper 15.4 Shirlan Woodbury 32.3 Shirlan Woodbury 32.3 Shirlan Woodbury 5'6 Vann Abram 17'2 Fay Johnson 36'2½ Barbara McMorris 92'4 Pat Trigg 110'10 Emma Willis	25.1 Karen Wilhert 57.4 Karen Wilhert 2:26.1 Lyndell Wilken 5:11.0 Lyndell Wilken 5:11.0 Lyndell Wilken 5:11.0 Lyndell Wilken
100 12.7 Karla Haggard 200 25.3 Ronda Wood 400 60.2 Pam Sproull 800 2:36.7 Martha Decker 1500 6:25.2 Alfreda White 100H 15.5 Ronda Wood 200H 29.3 Ronda Wood RJ 5'4½ Nancy Martin LJ 17'6 Ronda Wood SP 43'0½ Connie Travagliante DT 117'10 Connie Travagliante DT 129'0 Connie Travagliante DT 129'0 Connie Travagliante Pent 3898 Ronda Wood S6-Seattle OC - 10518 100 12.2 Laura Stacey 200 24.9 Linda Cooper 400 55.4 Delores Stoneback 800 2:18.3 Vicki Foltz 1500 4:46.5 Joan Schwald 100H 200H 32.0 Pat McBurney HJ 5'3½ Delores Stoneback SP 36'1½ Herta Petersons DT 121'10 Robyn Besk Pent 3697 Delores Stoneback 60-Iowa TC 10220 100 11.8 Janet Brown 200 24.2 Connie Knott 400 55.5 Sara Beckord 800 2:11.3 Sara Beckord 1500 100H 100H 100H 29.1 Kay Cox HJ 5'4¼ Linda Rowe LJ 18'6½ Kay Bruce SP 40'8¼ Carol Hannusch DT 126'8 Sue Gibson 100 126'8 Sue Gibson 126'8 Sue Gibson 100 126'8	11.8 Kathy Hammond 23.8 Kathy Hammond 52.6 Kathy Hammond 2:07.3 Marie Mulder 4:29.0 Natalie Rocha	12.8 Lu Ann Simon 25.8 Lu Ann Simon 25.8 Lu Ann Simon 26.7 Lu Ann Simon 2:33.1 Heather Sutherland 5:31.3 Heather Sutherland 15.0 Lu Ann Simon 29.4 Lu Ann Simon 29.4 Lu Ann Simon 16.8½ Laura Allen 32'10 Barby Brewster 120'4 Barby Brewster 120'4 Barby Brewster 117'2 Diane Wallila 3653 Lu Ann Simon 58-Motor City TC - 10404 11.6 Karen Buford 24.6 Leona Mathis 54.7 Sandra Blount 2:18.5 Sandra Blount 4:56.0 Mickey Tupper 15.4 Shirlan Woodbury 32.3 Shirlan Woodbury 5'6 Vann Abram 17'2 Fay Johnson 36'2% Barbara McMorris 92'4 Pat Trigg 110'10 Emma Willis	25.1 Karen Wilhert 57.4 Karen Wilhert 2:26.1 Lyndell Wilken 5:11.0 Lyndell Wilken 5:11.0 Lyndell Wilken 5:11.0 Lyndell Wilken 29.1 Connie Peterson 5:5% Connie Peterson 16:5 Julie Bridges 36:11% Liz Sharp 133:0 Liz Sharp 133:0 Liz Sharp 135:0 Connie Peterson 3999 Connie Peterson 59-Wolverines - 10246 12.2 Janet Rulison 25.7 Debbie Lansky 58.5 Bagian & Rulison 2:11.1 Pam Bagian 4:45.0 Pam Bagian 4:45.0 Pam Bagian 5:4 Sue Parks 18:3% Sue Owens 31:6 Connie Bilicki 91:5 K. Moore 109:0 K. Zimmerman 3985 Sherice DuChamp 63-Liberty AC - 10152 11.8 Kathy Guiney 24.4 Kathy Guiney 24.4 Kathy Guiney 24.4 Kathy Guiney 25:17.5 Susan May 4:30.0 Francie Johnson 5:5 Alice Pfaff 19:7% Bethe McBride 42:2 Sandy Draw 132:0 Betty McDonnell

General Interest

BACK TRACK, Maxwell Stiles. Collection of articles spanning 35 years of historic track & field, by a great trackwriter. 80,000 words. Fine reading. 64pp. \$1.00 BEST OF TRACK NEWSLETTER. The highlights from a whole year of TN (old style): features, articles, profiles, etc.—all of continuing interest. '62, '63, '64, or '65 \$1.00

BY-LINE 69: An Annual Selection of Track & Field Writings. A new collection of 40 track articles from the year 1969. 96pp. \$1.50

CHAMPIONSHIP PICTORIAL 69. Almost 100 photos of AAU, NCAA, USTFF, NCAA Col. Division, & NAIA Championships. Fine, exclusive collection. 8 X 10. 64pp. \$2.00

CHAMPIONSHIP PICTORIAL 70. 100 photos of 1970's U.S. championship meets. 8x10. 64pp. \$2.00

COURAGE TO CONQUER. Fellowship of Christian Athletes book contains inspirational chapters on belief and behavior by Bob Richards, Brian Sternberg, Bill Bradley, John Wooden, and other sports luminaries. 127pp. \$3.95

DECATHLON SCORING TABLES—MEN. Official IAAF tables for decathlon, pentathlon, 17 other events. \$2.50 DECATHLON SCORING TABLES—WOMEN. IAAF tables on nine women's events. \$1.50

ENCYCLOPEDIA OF (TRACK & FIELD) ATHLETICS, Melvyn Watman. Produced in England, but of much reference value and interest. Lists, progressions, biographies, history, rules, etc. 2nd revised ed. 1967. 228pp. Illus. \$3.95

FOUR MILLION FOOTSTEPS, Bruce Tulloh's account of his record-breaking run across the USA in 1964. \$3.95 GREAT MOMENTS in Track & Field. Highlights of the post-war resurgence in track, taken directly from the pages of T&FN: feats of Patton, Bannister, O'Brien, Kuts, Elliott, others. 45,000 words. 64pp. \$2.00

HEART OF A CHAMPION, Bob Richards. Perennially popular work by the ex-PV ace. How to live like a champion, tales of track stars, their victories, etc. 160pp. '59. \$4.95

HIGH SCHOOL TRACK-1971 (Formerly: High School T&F Annual). Reviews and lists for '70, '71 preview, feature stories, athlete of the yr., etc. The bible of prep track. \$1.00

HIGH SCHOOL RULES & RECORDS 1971. Official rules, stste meet results, records, etc. Avail. Feb. 1971. \$1.00

HOW TO BUILD A TRACK, Tom Jones. Construction, specifications, indoor & outdoor tracks, etc. Only all-inclusive book of its kind. 1955. 80pp. Illustrated. \$4.50

HOW TO BUILD YOUR OWN TRACK & FIELD EQUIP-MENT, Payton Jordan. How home-made materials can do the job. 1960. 16pp. \$.75

HOW TO JUDGE FIELD EVENTS, 3rd ed. of this valuable British AAA booklet, by Victor Sealy, revised by C.A. Sinfield. 40pp. Illustrated. \$1.50

INDOOR TRACK. All-time and 1970 world indoor list; world, US, and European indoor "records"; descriptions of about 200 US & foreign indoor track facilities. Profiles of Delany, Nurmi, McGrady, Seagren, Hayes Jones. Great reading and reference. 48pp. Illus. \$1.50

JOGGULARITY. Former javelin ace, Al Cantello, in collaboration with cartoonist Bill Smith, has produced a ribtickling cartoon book on the jogging fad. Buy several to hand out to your friends: good for lots of laffs. \$1.00 KINGS OF DISTANCE, Peter Livesey. Five distancemen from five different eras are compared: Deerfoot, Shrubb, George, Nurmi, Zatopek. Fascinating study. Informative and enjoyable. Illus. 197pp. 1968. \$4.95

LAP OF HONOUR, Norman Harris. Great moments of NZ track: Lovelock at Berlin in '36, Snell's spectacular victories, Murray Halberg's gold medal, etc. 1963. 160pp. \$2.95

THE MARATHON, John Hopkins. Excellent history of the marathon, covering all important runners and races thru the years. A mine of information on Olympic and other methods, rules, results, etc. 1966. 110pp. Illus. \$3.75

METRIC CONVERSION TABLES. 1970 reprinting adds entries up to 318 feet. Now saddle-stitched instead of plastic bound for greater durability. Official ATFS tables. No double readings or interpolations needed. \$2.95 THE MILER, Cordner Nelson. Exciting new novel about a college miler that every fan will enjoy. 158pp. \$4.95 MODERN COACHING PSYCHOLOGY, Curtiss Gaylord. A very useful guide on the psychology of coaching, applicable to coaches of all sports. How to get the most out of your athletes. 1967. 128pp. \$4.95

MY RUN ACROSS THE UNITED STATES is Don Shepherd's entertaining account of his 1964 73-day run from Los Angeles to New York. An extraordinary document of "true grit" that will have you cheering for him every step of the way. Illus., with sketches by the author. 224pp. \$3.50 NCAA TRACK & FIELD GUIDE 1971. Results, rules, records, photos, etc. See C.C. Available Feb. '71. \$2.00 OUT IN FRONT, George Gretton. The distance runner in history and what makes him tick. 157pp. \$4.95

PACEMAKERS IN TRACK & FIELD, Mac Davis. Interesting book for the fan and young reader, chronicling the moments of glory of 30 stars of yesterday & today: Jim Ryun, Wilma Rudolph, Owens, Warmerdam, Oerter, Matson, Rafer Johnson, etc. Illustrated. 128pp. 1968. \$3.95

THE PHYSIOLOGICAL BASIS OF ATHLETIC RECORDS, E. & P. Jokl. Monograph which delves into the limits of athletic performance and its physiological (and psychological) determinants. Much data from the world of track & field. 147pp. Illustrated. 20 tables. \$10.95

PROBLEM ATHLETES & How to Handle Them. Ogilivie & Tutko. Important study identifies common types of problem athletes and suggest ways of dealing with them. \$5.95 THE REVOLT OF THE BLACK ATHLETE. An inside account by Harry Edwards, founder and leader of the black Olympic boycott movement. Gives the background and causes of the black athletes' revolt in 1968, the Olympic Project for Human Rights, its development and future directions.

Illustrated. 1969. 203pp. \$5.95 STARTING AND TIMEKEEPING AND Appland & H. How

STARTING AND TIMEKEEPING, J.W. Aspland & H. Hathaway. New 1969, revised ed. of indispensable AAA book for officials, coaches, etc. Illustrated. 36pp. \$1.50

STAYING THE DISTANCE is the famous track novel by W.R. Loader. Published for limited sale in 1960, we are now able to offer this gem of track fiction for the first time. It's about the rise of a British distance runner, told in a manner unrivalled by any other writer for realism and appeal to the track fan. Order your copy now. Limited supply only. 222pp. \$3.50

SUCCESS IN SPORT AND LIFE, Percy Cerutty. Cerutty's latest work on the ingredients of success. Insight on life, work, training, bearing the general message: "all things are possible." Provocative, original. 1967. 168pp. \$4.95 TECHNIQUE OF JUDGING TRACK EVENTS, V.C. Sealy. AAA booklet. Rules, duties of officials, judging, etc. 1967. 36pp. Illustrated. \$1.50

TECHNIQUE OF JUDGING FIELD EVENTS. New edition (1970) of this British AAA publication \$1.50

THERE'S A HUMAN BEING IN THAT SWEAT SUIT. Marv Rothenstein, a 5000-mile-a-year "jogger," tells why and how he runs, with much practical information for the beginner. Good reading for everyone. 64pp. Paperb'd. \$2.00 THOUGHTS ON THE RUN. Joe Henderson has put together a beautiful 112-page volume of his thoughts on various subjects: failure, fear, hair, jogging, dogs, competition, quitting, losing, heroes, etc.—things that every runner thinks about. But Joe's felicity of expression and eminently quotable "stream of consciousness" make this a book that every athlete should read and treasure. '70. Illus. \$2.95 TODAY'S ATHLETE, ed. by Brian Mitchell. Interesting collection of 13 articles by contemporary observers of the track scene. Articles by Tom McNab, Bruce Tulloh, Tony Ward, etc. Good reading for every fan of the sport. 174 pp. Illustrated. 1970. \$4.95

20TH CENTURY TRACK, T. Bennett. Covers planning, construction, costs, maintenance, etc. of all-weather, resilient surfaces. 1963. 80pp. Illustrated. \$4.50

THE LONG JUMP, D. C. V. Watts. AAA instructional book by well-known British coach. Rules, technique, faults and their correction, training, coaching, etc. 1968. Illus. \$1.50

MECHANICS OF THE POLE VAULT, Richard V. Ganslen. New 7th edition of the finest work on a single event ever compiled. Updated in all respects with countless photos & sequence strips on Seagren, Pennel, Nordwig, etc. \$3.00 POLE VAULTING Jan Ward British AAA book Took

POLE VAULTING, Ian Ward. British AAA book. Technique, training, rules, etc. 1966. 43pp. Illustrated. \$1.50

SHOT PUTTING, Ron Pickering. 1968 ed. of AAA book, the best ever written on the shot. Technique, training, wt. training, rules, mechanical principles, conditioning, coaching principles, etc. Illustrated. 44pp. \$1.50

SO YOU WANT TO BE A HIGH JUMPER, Bud Winter. Text mainly for beginners, but useful to coaches and experienced jumpers. Illustrated. 1959. 71pp. \$2.50

TRIPLE JUMP, Tom McNab. Internationally-known coach presents a definitive treatment of this oft-neglected event. Foreword by Fred Alsop. Technique, training, rules, exercises, styles. Fully illustrated. 1968. 56pp. \$1.50

All Events

THE AMERICAN TRAINING PATTERN, Tom Rosandich,

Bob Lawson, Paul Ward. A new book on the development of speed and stamina, honing track skills, building strength by three noted experts. A training system designed particularly for the school competition program in the U.S.must reading for every coach. 1970. 70 pages. \$3.00 BEGINNING TRACK & FIELD, John Cooper. Good, new book for young t&f aspirants covering all events in readable form. Rules, training, eqpmt., etc. Illus. 1969. 60pp. \$1.75 CHAMPIONS IN THE MAKING, Payton Jordan & Bud Spencer. Quality training for beginner and veteran alike. All events, technique, conditioning, mechanics, etc. covered by **'68.** \$7.95 two of the sport's keenest minds. 280pp. CHAMPIONSHIP TECHNIQUES IN TRACK & FIELD, Leroy Walker, coach of Lee Calhoun, Ed Roberts, Norm Tate, etc. Methods for producing champions: training, technique, conditioning, etc. for all events. 1970. 206pp. Illus. \$11.95 COMPLETE GUIDE TO HIGH SCHOOL TRACK & FIELD COACHING, Ray Kring. An essential book for every prep coach. Chapters on selling your program, practice organization, staging a meet, coaching of all events, making equipment, much more. 1968. 235pp. Illustrated. INTERNATIONAL T&F COACHING ENCYCLOPEDIA, F. Wilt & T. Ecker. In-depth work with contributions by leading world experts. 22 chaps. on technique & training, all events. "Must" for the modern coach. 350pp. '70. \$12.75 MECHANICS OF ATHLETICS, Geoffrey Dyson. The most important book on the basics of motion in track. \$5.95 MODERN TRACK & FIELD, Ken Doherty. Probably the best all-around text in the field. Intensive study for expert & beginner. All revised 1963. Illustrated. 512pp. MOVIES ON PAPER. Ken Doherty's widely known work is a set of 3 books: Running & Hurdling, Throwing, and Jumping, each about 85pp. There are over 75 sequence drawings, 300 individual sketches, all taken from photos of stars in action. 1967 ed. \$3.00 per book. The set, \$7.75 TRACK TECHNIQUE: The Technical Quarterly of Track & Field. Edited by Fred Wilt, TT contains contributions on technique, training, theory, psychology, etc. \$3.00 a year TRACK & FIELD, K. Foreman & V. Husted. Handy booklet on the hows & whys of the sport for beginner and veteran performer. Technique, strategy, rules, etc. 72pp. \$1.50 TRACK & FIELD ATHLETICS, Cretzmeyer, Alley & Tipton. 7th, revised edition of Bresnehan & Tuttle's basic text on technique and fundamentals. Illus. 1969. 480pp.\$11.95 TRACK & FIELD FOR COACH & ATHLETE, John Cooper, Jim Lavery, Bill Perrin. 2nd, revised ed. Updated 1970. Noted text on training & skill development, now enlarged to cover x-country, hammer, steeplechase. All events in detail, with many sequence drawings. 270pp.

TRACK & FIELD GUIDE FOR GIRLS AND WOMEN. 1970-72 edition. Published by AAHPER, ed. by Phoebe Wienke. Official rules, records, standards for girls & women, plus several fine technical articles by Ken Foreman, Barbara Palm, Virginia Husted, Harmon Brown, et al. 151pp. \$2.00

TRACK & FIELD TECHNIQUES FOR GIRLS & WOMEN. Excellent technique work by Ken Foreman & Virginia Husted. Illustrated. 1965. 188pp. \$4.50

Physical Fitness

BE FIT OR BE DAMNED, Percy Cerutty's latest ode to fitness covers the needs, diet, philosophy, and specific programs for those with only 15 min. a day to spend. Also 30-min. programs. 172pp. Illustrated. 1967. \$4.50 CIRCUIT TRAINING, R. Sorani, Program aiming to in-

CIRCUIT TRAINING, R. Sorani. Program aiming to increase muscular strength & endurance through progressive overload exercises. Illustrated. 72pp. 1966. \$1.50

THE DISABILITIES AND INJURIES OF SPORT. A. Abrahams. Practical handbook which summarizes prevention & care of athletic injuries. Of particular value to trackmen as topics cover Stitch, Cramp, Stiffness, the Knee, Lungs in Exercise, much more. 93pp. 1961. \$2.25

EXERCISE WITHOUT MOVEMENT, Bob Hoffman. Physical fitness through isometrics by a world figure in physical training. For men, women, children. 1962. \$1.25

GUIDELINES FOR SUCCESSFUL JOGGING. Nat'l Jogging Assn. booklet presents the case for jogging, why and how. Ladies, quantity, pacing, testing, etc. 32pp. '70. \$1.00 MODERN PRINCIPLES OF ATHLETIC TRAINING, Klafs & Arnheim. 2nd, revised 1969 ed. of definitive text on athletic training. A must for coach and trainer. Covers mechanisms of athletic injuries, conditioning, injury prevention, specific treatments, etc. 568 illus. 448pp. \$10.95

MUSCLE TRAINING FOR ATHLETES, Samuel Homola. Resistance exercises, isometrics, resistive bodyweight exercises, endurance and power thru circuit training, weight training for running & jumping, exercise in the prevention and correction of injuries, etc. Valuable book, with many specific exercises and programs. 241pp. Illus. 1968. \$9.75

THE NEW AEROBICS, Dr. Kenneth Cooper. Cooper's updating of his aerobic exercise system, with age- and sexadjusted exercise schedules, point evaluations for new kinds of exercise (stair climbing, hill running, etc.), special chapter for women, etc. 1970. 191pp. \$5.95

PHYSICAL & PHYSIOLOGICAL CONDITIONING FOR MEN, Benj. Ricci. Exercise program for fitness: resistance exercises, weight training, circuit training, isometrics, heartlung endurance training, etc. Illus. 64pp. 1966. RUN FOR YOUR LIFE: Jogging with Arthur Lydiard. Lydiard's program of fitness thru jogging is of immediate interest and importance to all. Illus. 1965. Paperbound. \$2.50 STRENGTH TRAINING FOR TRACK & FIELD ATHLE-TICS, Ron Pickering. Best all-around book on the subject. Resistance exercises, weight training, various forms of strength tng., isometrics, etc. Illus. 72pp. 1968. SUPER FOOD FOR SUPER ATHLETES, A. Fleming. High protein, quick energy, bulk-up, etc. diets for athletes. \$2.95 TREATMENT AND PREVENTION OF ATHLETIC IN-JURIES, Dolan & Holladay. 3rd ed. of a long-time standard handbook. A must for coach, trainer, team physician, etc. 1968. Illustrated. 522pp. TIPS ON ATHLETIC TRAINING, A.M.A. 10 booklets on conditioning & health. Vital background for all. WEIGHT TRAINING, F. Ryan. How to become a better

weight Training, F. Ryan. How to become a better athlete thru systematic weight trg. Illus. 1969. \$4.95 WEIGHT TRAINING, P.J. Rasch. Easy-to-follow survey for the topic, covering weight trg. for athletes, programs for beginners, advanced methods, etc. 77pp. Illus. 1966. \$1.50

WEIGHT TRAINING IN ATHLETICS, Murray & Karpovich. Step-by-step program of strength development for all sports. 214pp. Illustrated. 1956. \$6.25

WTFW BOOKLIST - 1971

World's largest selection of track and field books

Running & Hurdling

ART OF PACE JUDGMENT, Guy Butler. Tables for all events, all speeds. Theory, etc. 24pp. \$1.00

THE CONDITIONING OF DISTANCE RUNNERS, Tom Osler. "Turtle" Osler's training ideas, based on years of his own successful running and observation. Common-sense discussion aimed at the 10,000m.-and-up level, but very useful to other runners as well. 1967. 29pp. \$1.25

CROSS-COUNTRY TECHNIQUES ILLUSTRATED, Don Canham. Good treatment for the x-country coach and athlete. 1953. 96pp. Illustrated. \$5.75

COMPUTERIZED RUNNING TRAINING PROGRAMS is a useful new work for runner & coach. Using a computer, Jim Gardner & Gerry Purdy have taken the guesswork out of interval training, devising sets of workouts geared to the specific ability of each runner, all distances. 100pp. of text, with 122pp. of tables. \$4.50

GERMAN PHOTO-SEQUENCE BOOKS. Superb photo-sequence studies by Toni & Elfriede Nett. German text, but unmatched photo-strips. BOOK I: RUNNING shows Jazy, Elliott, Rudolph, Snell, Hary, 24 others. BOOK II: SPRINT STARTS & RELAY PASSES shows Hary, Morrow, Hayes, Rudolph, 34 others. BOOK III: HURDLING has Davenport, Cawley, H.Jones, Attlesey, Davis, 35 more. \$2.50 per book

HIGH SCHOOL RUNNERS & Their Training Programs, Joe McNeff. "How They Train" for the h.s. runner & coach. Workout programs of over 100 recent prep aces, including Ryun, Morton, etc., 440-10 miles. 1968. Illustrated. Soft Cover \$3.00, Hard Cover \$4.50

HOW THEY TRAIN. Training programs of top stars, 880-10,000m. Articles on interval training, running form, etc. Now in 4th printing. By Fred Wilt. Paper \$2.00, Hard \$3.50

HURDLERS BIBLE, Wilbur Ross. Second all-revised edition of THE book for hurdlers and coaches, the most complete work on hurdling ever produced. By Wilbur Ross, coach of Elias Gilbert, Russ Rogers, Fran Washington, etc. Everything on technique & training, style comparisons, etc. Illustrated. 150pp. \$3.95

HURDLING, J. LeMasurier. Valuable British AAA booklet covers technique, training, exercises for all 3 hurdles, 1966. 40pp. Well illustrated. \$1.50

JET SPRINT RELAY PASS, Bud Winter, Track Coach, San Jose State, explains the jet sprint relay style, which incorporates Russian pickup, English getaway, American sprint form, German verbals. 1964. 38pp. Illustrated. \$2.50

LONG DISTANCE RUNNING, Martin Hyman & Bruce Tulloh, former distance greats. Excellent AAA instructional book. Training, theory, etc. from 2-mile to marathon. 1966. 31pp. Illustrated. \$1.50

THE LONGEST DASH, John Telford. Veteran quartermiler tells the story of his event: pace, workouts, training, competitive thrills, history, etc. 44pp. Illus. 1965. \$1.00

LONG SLOW DISTANCE: The Humane Way to Train. Joe Henderson's alternative to back-breaking interval training for distance runners. Fine reading for all. 1969. \$2.00 LYDIARD'S RUNNING TRAIN'G SCHEDULES. New (1970) 2nd edition, including updated tables and schedules devised by the famed New Zealand coach. 880-up. \$1.50 MIDDLE DISTANCE RUNNING, Percy Cerutty. One of Cerutty's finest technique works. Hill running, diet, programs for youngsters, schedules, etc. 1964. 195pp. \$4.50 MIDDLE DISTANCE RUNNING, A.P. Ward, British AAA booklet, Technique, tactics, training to six miles. 1967. 56 pp. Illustrated. \$1.50

MODERN TRAINING FOR RUNNING, Ken Doherty. Definitive text with chapters on motivation in endurance running, holism in endurance running, role of the coach, systems of training, style and pace, etc. 280pp. 1964. \$10.95

OLYMPIA CROSS COUNTRY CLINIC NOTES, ed. Tom Rosandich. Organization, admin. & promotion, fundamentals, training, tactics, much more. 26 contributors from h.s. & college x-country coaching ranks, 1968, 120pp. \$2.95 RACE WALKING. Technique & training by British champion Harold Whitlock. Illustrated, 62pp. 1957. ROAD RACERS AND THEIR TRAINING, Joe Henderson. The first comprehensive survey: workout programs, philosophies, personalities of 60 top road runners (Clayton, Ken Moore, Ron Hill, Burfoot, Corbitt, etc.). 96pp. 1970. \$2.50 ROCKET SPRINT START, Bud Winter, coach of sprint greats. Analysis of Armin Hary-style start. Stage by stage comparison of orthodox & rocket start. 24pp. Illus. \$2.50 RUN RUN, Fred Wilt. Most useful book ever on running training. All training methods, theory, tactics, warmup and pace, from sprinting thru marathon, etc. 30 chapters in 281 packed pgs. 3d printing. Paperb'd, \$3.50; hard, \$5.00. RUN TO THE TOP. Great technique work by Arthur Lydiard, one of the world's most influential distance coaches. 2nd ed., revised 1967. Adjusted schedules & training programs. A must for your library. 149pp. Illustrated. \$4.95 SO YOU WANT TO BE A SPRINTER, Bud Winter, Rudiments of sprinting by one of the globe's foremost sprint coaches. 48pp. Illustrated. 1956. SPORTS ILLUSTRATED BOOK OF TRACK & FIELD: RUNNING EVENTS, Jim Dunaway & editors of SI. Winning techniques for sprints, middle & long distances, hurdles—for beginner and competing runner. 85pp. '68. \$3.50 SPRINTING AND RELAY RACING, Bill Marlow, AAA booklet. Technique, starts, training, exercises, rules, training aids, etc. 1966. Illustrated. STAMPFL ON RUNNING. Theories and schedules of interval training by the acclaimed coach Franz Stampfl. Foreword by Roger Bannister, 1956. Illustrated, 159pp. \$3.95 TRACK ATHLETICS, Bill Marlow & Denis Watts, '68 British Olympic coaches. Superb new guide to the fundamentals of running events, including hurdling, relays, steeplechase, strength training, tactics, starting, etc. 1960. \$4.25 TULLOH ON RUNNING. Ex-distance ace Bruce Tulloh covers training, tactics, motivation, etc. 800m. up. Schedules for various levels, current theories, etc. 149pp. '69. \$3.95 WHAT RESEARCH TELLS THE COACH ABOUT DIS-TANCE RUNNING, D.L. Costill. AAHPER study gives latest

Field Events

research findings on topics related to distance running: physi-

ology, training methods, nutrition, etc. 49pp. '68. \$2.95

DISCUS THROWING, John LeMasurier. British AAA instructional booklet on rules, technique & training, fundamentals, etc. 1967. Illustrated. 40pp. \$1.50

GERMAN PHOTO-SEQUENCE BOOKS. T. & E. Nett. Excellent photo strips. BOOK IV: LONG JUMP shows Boston, Beamon, Ter-O, Mary Rand, 25 more. BOOK V: TRIPLE JUMP shows Schmidt, Saneyev, Prudencio, Dudkin, 18 others. German text, but fine sequence photos. \$2.50 per book

HAMMER THROWING, Howard Payne. New AAA book contains a full discussion of the event by a world class thrower: technique, training, rules, exercises, etc. The fullest treatment of the event ever written. 1969. HIGH JUMP, D. C. V. Watts. 6th, revised 1969 ed, of this informative AAA instructional book. Rules, technique, and training schedules, much more. Illustrated, 40pp. HIGH JUMP, Dr. Frank Ryan. A noted coach provides a solid presentation of high jump style, technique, conditioning and strength exercises, etc. Well illustrated. '69. \$4.95 HIGH JUMPING. Authoritative guide by V.M. Dyatchkov, USSR national HJ coach of Brumel, etc. All aspects of HJ analyzed, technique, training, exercises, preparation, etc. 34pp. In Track Technique No. 36. JAVELIN THROWING, Wilf Paish. Guide to technique, training, etc. AAA instructional book. Illus. 1967. \$1.50

CLUB RECORD CONTEST (Continued) 65-Lassen Cinderellas-9905 64-Tennessee State - 10027 66-Lipke TC - 8206 67-Siuslaw HS (Ore) - 7989 100 ll.O Wyomia Tyus 12.2 Molly Michels 12.8 Buss & Winther 12.4 Chris Lamb 12.2 Molly Michels 12.4 Chris Lamb
25.6 Molly Michels 27.0 Mary Heffner
59.4 Janet Alway 61.5 Sharon Groth
:26.9 Janet Alway 2:25.9 Sharon Groth
:40.5 Kathy Law 5:11.6 Ella Willis
16.1 Janet Alway ----200 22.9 Wilma Rudolph 27.2 Sherry Wells 58.0 Sherry Wells 58.0 Sherry Wells 2:13.4 Sherry Wells 5:09.0 Sherry Wells 400 54.0 Una Morris 800 2:00.9 Madeline Manning 2:26.9 Janet Alway 4:40.5 Kathy Law 1500 ----16.1 Janet Alway 30.0 Janet Alway --- ------100H ----200H ----5'll Eleanor Montgomery 5'2 Janet Alway 17'7 Molly Michels 5'0% Dawn Zatkoff 4'5 Rowan & Eckroth 15'7 Patty Buss 43'1 Mary Jacobson H.T LJ 21:0% Martha Watson 17:7 Molly Michels
SP 34:1% Patricia Monsanto
DT 121:9 Patricia Monsanto
JT 97:8 Patricia Monsanto
10:3 Dale Phillips
T 7287 Tanget Mary 17'4% Chris Lamb 29'6 Sheila Tighe 78'1 Sheila Tighe 97'3 Sheila Tighe 2480 Ella Willis 106'0 Elaine Vancurler 99'8 Susan Hunt 71-Shore AC - 6924 12.1 Mary Vliet 25.1 Mary Vliet 63.9 Mary Vliet 1500 4:55.0 Terry Hull 100H 5'O Geraldine Bateman 5'4 Susan Smith 17'10 Mildrette Netter 15'11 Becky Smith 35'7 Vera Magee 33'5 Roberta Cservel-----200H ----4'8 Carol Israel 5'l Barbara Friedrich H.T 19'21/2 Judy Penton 15'10 Alexis Crawford IJ 35'7 Vera Magee 33'5 Roberta Cservak 50'3% Maren Seidler 110'11 Gertude Jamison 116'4 Mary McIntyre 109'11 Barbara Friedrich 98'0 Mary 0'Connor 198'8 Barbara Friedrich ----חת 78'6 Judy Meade .TT | Too | 11.8 | Jane Burnett | 12.2 | Dawn McIntyre | 11.7 | Pam Greene | 20.0 | 24.0 | Jane Burnett | 25.6 | JoAnne Dean | 23.5 | Pam Greene | 23. 75-Miami Run For Fun - 5246 11.8 Joyce Tinker 24.3 Joyce Tinker 57.5 Debra Dukes ____ 5'2 Pia Dennis 16'2½ Pia Dennis 28'9 Debra Sims 4'9 Sheila Blount 19'0 Barbara Williams 4'10 Cheryl Jones 17'7% JoAnne Dean НJ 18'10 Jane Burnett LJ 33'4 Cindy Abela 30'10 Nadine Brownlee ____ ____ ייים ____ ____ Pent ----BONUS SUBSCRIPTION OFFER For New Subscribers Only.... Send in your subscription order at \$4 and receive FREE one of the following: ______`GOLDEN GIRL' by Betty Cuthbert _____ 1967 WTFW YEARBOOK _____ 1969 WTFW YEARBOOK _____ 6BACK ISSUES WTFW (June 1967 - August 1969) State months wanted

______ STATE ______ ZIP ____

Biographies

A CLEAN PAIR OF HEELS, Garth Gilmour. Murray Halberg's story presented in lively, entertaining form. Few books have shown so much of what makes a top runner tick, his races, rivals, opinions. 1964. 212pp. \$3.95

DEVIL AT MY HEELS. Life story of Louis Zamperini, former mile ace and war hero, including his fight against alcoholism. 1956. Illustrated. 215pp. \$4.75

FIRST FOUR MINUTES (formerly "Four Minute Mile"). Roger Bannister's stirring autobiography: the great account of the 4-min. breakthrough in the mile-perhaps the most famous occurence in track history. Should be read by all sports fans. 252pp. Illustrated. 1955. \$2.50

THE GREAT ONES is Cordner Nelson's latest work. It focuses on career high points of 13 of history's greatest trackmen, incl. Nurmi, Owens, Warmerdam, Zatopek, Oerter, Elliott, etc., with a supplement of 180 profiles on other major stars. 14 photos. 216 pp. \$5.75

HIGH ABOVE THE OLYMPIANS, Bud Spencer. Biography of controversial coaching great, Dink Templeton. All the ups and downs of a long, colorful career, with material on fundamentals of each event. 1967. Illus. 320pp. \$5.75 KIPCHOGE OF KENYA. Excellent new biography of Kip Keino tells much about Kip's early life, his spectacular ca-

THE LONELY BREED. Ron Clarke's second book looks deeply into the personalities of 21 distance running greats of yesterday and today. \$5.75

reer, training, etc. By Francis Noronha. 157pp. Illus. \$2.50

MARY MARY is the biography of Olympic women's long jump gold medalist Mary Rand, now Mrs. Bill Toomey. It's "don't miss" reading for every track fan. 1970. Illustrated. \$4.95

MR. CONTROVERSIAL. The story of Percy Cerutty, the controversial coach of Herb Elliott, John Landy, etc., as told to Graeme Kelly. His methods, philosophy, personality, etc. Illustrated. 1964. 168pp. \$3.95

NO BUGLES NO DRUMS is Peter Snell's crackling autobiography. Candid and revealing about himself, those he competed against, his coaches, etc. Snell pulls no punches in a book which every fan should read. 1965. Illustrated. \$4.95

THE JESSE OWENS STORY, Jesse Owens, with Paul Neimark. Aimed at the younger reader, but of interest to all fans, with good accounts of his poverty-stricken youth, his friendly rivalry with Luz Long, etc. '69. Hard cover. \$4.25

THE RINGS OF DESTINY. This acclaimed new book tells of the heralded romance between gold medalists Hal Connolly and Olga Fikotova, which stirred political repercussions and made headlines all over the world. Fascinatingly

written by Olga herself, with much on track & field and the exciting '56 Games. 1968. Illustrated. 311pp. \$6.50 RUNNING WILD. Gordon Pirie's life story. The former

British distance super-star and world record holder reveals all in readable style. 224pp. 1961. Illustrated. \$2.95 JIM RYUN STORY. Cordner Nelson's account of the life & career of America's No. 1 track hero, complemented by almost 200 photos by Rich Clarkson. 272pp. 1967. \$5.95

UNFORGIVING MINUTE is the superbly told autobiography of super-distanceman Ron Clarke. Illus. 1966. \$5.75

WINNER STAKES ALL is the new biography of gold medal winner Lynn Davies, whose long jump victory was one of the great surprises of the Tokyo Games. Peter Williams probes deeply into the qualities of character that make Davies a champion. Recommended. 156pp. '70. \$4.95

Olympic Games

THE GAMES. Hugh Atkinson's novel about a fictional high altitude Olympics makes exciting adult reading. Vivid characters & competition, politics, etc. 440pp. \$5.95

MEET THE OLYMPIANS, Dimiter Mishev. One of the most interesting books on the Olympics and the type of individual who makes an Olympian. Fascinating data on the 21,000 men & women Olympians up to 1964: longevity of competitors, social background, professions, etc. Countless stories & anecdotes about Olympic competition thru the years. Many rare photos. 416pp. 1964.

MEXICO 68: A Technical Report by the National Coaches on the 1968 Olympic Games, British national coaches analyze the '68 Games, event by event, with full summaries and reports on the competition 163pp. \$3.50

1968 ATFS OLYMPIC HANDBOOK, ed. Potts & Quercetani. Most complete record of OG men's track & field, in every event: 1896 thru 1964. Plus 60-deep all-time world list up to Jan. '68 in 31 events. \$2.50. 1964 edition is still available at \$1.00

THE OLYMPIAN, Brian Glanville. A new, highly readable novel about British miler Ike Low's quest for Olympic glory and the tightrope he must walk between the opposing wills of his new wife and his magnetic coach, 1969, \$6.50

THE OLYMPIC GAMES. Prepared by Sports Illustrated, a handsome illustrated magazine-style book with records, accounts, comparisons of modern OG. Emphasis on track. 128pp. of photos (24 in color). Was \$4.95, now only \$2.50

OLYMPIC ISSUES OF TRACK & FIELD NEWS. Best reports of OG men's track & field. Full page or more on each event. Dozens of action photos. 32-64pp. 1956, \$4.50; '60, \$6.00 (photocopied only); 1964, 1968, \$2.00 each.

BOOK ORDER FORM

Order from: WTFW, Box 371, Claremont, Calif. 91711
GUARANTEE: You must be completely satisfied or your money will be refunded.

ORDERING INSTRUCTIONS PLEASE READ

- 1. Minimum order, \$1.00
- 2. No C.O.D.s.
- Payment must accompany order, except from schools or institutions who may submit official purchase order to be invoiced (\$1.00 billing charge added to credit orders under \$10.00).
- We cannot bill to Canada or other foreign countries.
- California residents add 5% sales tax.
- Make sure to add postage, handling and insurance fee on cash orders. (See schedule at right).

\R	ANTEE: You must be completely satisfied or y	your money will be refunded. Items Ordered	Price
	Date	•	\$
l	Name		
ĺ	Address		
I	City		
۱	State		***************************************
١	Zip		
l	ADD POSTAGE, HANDLING & INSURA	NCE FEE TO TO TO THE STATE OF T	

ADD POSTAGE, HANDLING & INSURANCE FEE TO YOUR ORDER, AS FOLLOWS: A. ORDERS LESS THAN \$5.00, ADD 25¢; B. ORDERS OF \$5.00 TO \$9.99, ADD 50¢; C. ORDERS OF \$10.00 TO \$19.99, ADD 75¢; D. ORDERS OF \$20.00 OR MORE, ADD \$1.00.

Total ordered	
Calif. residents add 5% tax	
Postage, handling, insurance	ce
Total payment enclosed	¢

Biographies

A CLEAN PAIR OF HEELS, Garth Gilmour. Murray Halberg's story presented in lively, entertaining form. Few books have shown so much of what makes a top runner tick, his races, rivals, opinions. 1964. 212pp.

DEVIL AT MY HEELS. Life story of Louis Zamperini, former mile ace and war hero, including his fight against alcoholism. 1956. Illustrated. 215pp. \$4.75

FIRST FOUR MINUTES (formerly "Four Minute Mile"). Roger Bannister's stirring autobiography: the great account of the 4-min. breakthrough in the mile-perhaps the most famous occurence in track history. Should be read by all sports fans. 252pp. Illustrated. 1955.

THE GREAT ONES is Cordner Nelson's latest work. It focuses on career high points of 13 of history's greatest trackmen, incl. Nurmi, Owens, Warmerdam, Zatopek, Oerter, Elliott, etc., with a supplement of 180 profiles on other major stars. 14 photos. 216 pp.

HIGH ABOVE THE OLYMPIANS, Bud Spencer, Biography of controversial coaching great, Dink Templeton. All the ups and downs of a long, colorful career, with material on fundamentals of each event. 1967. Illus. 320pp.

KIPCHOGE OF KENYA. Excellent new biography of Kip Keino tells much about Kip's early life, his spectacular career, training, etc. By Francis Noronha. 157pp. Illus. \$2.50

THE LONELY BREED. Ron Clarke's second book looks deeply into the personalities of 21 distance running greats of yesterday and today.

MARY MARY is the biography of Olympic women's long jump gold medalist Mary Rand, now Mrs. Bill Toomey. It's "don't miss" reading for every track fan. 1970. Illustrated. \$4.95

MR. CONTROVERSIAL. The story of Percy Cerutty, the controversial coach of Herb Elliott, John Landy, etc., as told to Graeme Kelly. His methods, philosophy, personality, etc. Illustrated. 1964. 168pp. \$3.95

NO BUGLES NO DRUMS is Peter Snell's crackling autobiography. Candid and revealing about himself, those he competed against, his coaches, etc. Snell pulls no punches in a book which every fan should read. 1965. Illustrated. \$4.95

THE JESSE OWENS STORY, Jesse Owens, with Paul Neimark. Aimed at the younger reader, but of interest to all fans, with good accounts of his poverty-stricken youth, his friendly rivalry with Luz Long, etc. '69. Hard cover. \$4.25

THE RINGS OF DESTINY. This acclaimed new book tells of the heralded romance between gold medalists Hal Connolly and Olga Fikotova, which stirred political repercussions and made headlines all over the world. Fascinatingly

written by Olga herself, with much on track & field and the exciting '56 Games. 1968. Illustrated. 311pp. RUNNING WILD, Gordon Pirie's life story. The former British distance super-star and world record holder reveals all in readable style. 224pp. 1961. Illustrated.

JIM RYUN STORY. Cordner Nelson's account of the life & career of America's No. 1 track hero, complemented by almost 200 photos by Rich Clarkson, 272pp. 1967, \$5.95

UNFORGIVING MINUTE is the superbly told autobiography of super-distanceman Ron Clarke. Illus. 1966, \$5.75

WINNER STAKES ALL is the new biography of gold medal winner Lynn Davies, whose long jump victory was one of the great surprises of the Tokyo Games. Peter Williams probes deeply into the qualities of character that make Davies a champion. Recommended. 156pp. '70. \$4.95

Dlympic Games

THE GAMES. Hugh Atkinson's novel about a fictional high altitude Olympics makes exciting adult reading. Vivid characters & competition, politics, etc. 440pp.

MEET THE OLYMPIANS, Dimiter Mishev. One of the most interesting books on the Olympics and the type of individual who makes an Olympian. Fascinating data on the 21,000 men & women Olympians up to 1964: longevity of competitors, social background, professions, etc. Countless stories & anecdotes about Olympic competition thru the years. Many rare photos. 416pp. 1964.

MEXICO 68: A Technical Report by the National Coaches on the 1968 Olympic Games. British national coaches analyze the '68 Games, event by event, with full summaries and reports on the competition 163pp. \$3.50

1968 ATFS OLYMPIC HANDBOOK, ed. Potts & Quercetani. Most complete record of OG men's track & field, in every event: 1896 thru 1964. Plus 60-deep all-time world list up to Jan. '68 in 31 events. \$2.50. 1964 edition is still available at \$1.00

THE OLYMPIAN, Brian Glanville. A new, highly readable novel about British miler Ike Low's quest for Olympic glory and the tightrope he must walk between the opposing wills of his new wife and his magnetic coach. 1969. \$6.50

THE OLYMPIC GAMES. Prepared by Sports Illustrated, a handsome illustrated magazine-style book with records, accounts, comparisons of modern OG. Emphasis on track. 128pp. of photos (24 in color). Was \$4.95, now only \$2.50

OLYMPIC ISSUES OF TRACK & FIELD NEWS. Best reports of OG men's track & field. Full page or more on each event. Dozens of action photos. 32-64pp. 1956, \$4.50; '60, \$6.00 (photocopied only); 1964, 1968, \$2.00 each.

BOOK ORDER FORM Order from: WTFW, Box 371, Claremont, Calif. 91711


ORDERING INSTRUCTIONS PLEASE READ

- 1. Minimum order, \$1.00
- 2. No C.O.D.s.
- 3. Payment must accompany order, except from schools or institutions who may submit official purchase order to be invoiced (\$1.00 billing charge added to credit orders under \$10.00).
- 4. We cannot bill to Canada or other foreign countries.
- California residents add 5% sales
- 6. Make sure to add postage, handling and insurance fee on cash orders. (See schedule at right).

Items Ordered	Price
	\$
	Items Ordered

ADD POSTAGE, HANDLING & INSURANCE FEE TO YOUR ORDER, AS FOLLOWS: A. ORDERS LESS THAN \$5.00, ADD 25¢; B. ORDERS OF \$5.00 TO \$9.99, ADD 50¢; C. ORDERS OF \$10.00 TO \$19.99, ADD 75¢; D. OR-DERS OF \$20.00 OR MORE, ADD \$1.00.

Total ordered	
Calif. residents add 5% tax	
Postage, handling, insurance	e
Total payment analoged	\$



"MARVELOUS" MAVIS LAING begins her 1971 season with an easy 6.9 victory at the Albuquerque Indoor Invitational winning over teammate Judy Rejebian of the Phoenix TC who was clocked in 7.0 and Cynthia Wales, Albuquerque OC, third in 7.1s. The margin looks to be greater than 0.1 however. Photo by Raymond Kroker.

BRILL 6'03/4 AT ALBUQUERQUE

Albuquerque, New Mexico, January 23:-Canada's Debbie Brill set a new American All-Comers record in the high jump with a personal best leap of 1.845/6'04 to highlight the Annual Albuquerque Indoor Invitational. Carol Hudson of the Albuquerque Olympette Club came close to the world mark for 600 yards as she posted a 1:22.5 victory over Kathy Gibbons, just missing Cheryl Toussaint's 1:22.2 record set last year in Toronto. Mavis Laing had an easy win in the 60 although timers credited her with just a 0.1 margin of victory - actually Mavis was a full two yards ahead of runner-up Judy Rejebian. Jan Glotzer whipped a good field in the 60y hurdles with an 8.0 victory time as she downed Sallie Caton, Pat Donnelly and Bobette Krug among others. The Phoenix Track Club scored a close 0.2 win over the newly formed San Diego Metro TC to win the four lap relay.

RESULTS: 60y, 1-Mavis Laing (Phoenix TC) 6.9, 2-Judy Rejebian (PTC) 7.0, 3-Cynthia Wales (AOC) 7.1; 60yH, 1-Jan Glotzer (PTC) 8.0, 2-Sallie Caton (AOC) 8.1, 3-Pat Donnelly (SDM) 8.2...7-Bobette Krug (SDM) no time; 220y, 1-Nancy Benson (SDM) 25.0, 2-Lisa Chiavario (AOC) 26.0 (25.9h), 3-Pat Benson (Denver AS) 26.3; 600y, 1-Carol Hudson (AOC) 1:22.5 (500y time 1:08.5), 2-Kathy Gibbons (Un, Arizona) 1:23.1, 3-Wendy Koenig (Colorado Gold) 1:24.7; HJ, 1-Debbie Brill (Canada) 6'0%, 2-Toni Churchill (Nebraska TC) 5'3%, 3-Cheryl Friesen (Topeka Cosmos) 5'3%; 4 Lap Relay, 1-Phoenix TC (Glotzer-Laing-Anne Gallaher-Rejebian), 2-San Diego Metro TC (Krug-Donnelly-Kim Thiel-Benson) 1:19.8, 3-AOC (Chiavario-Caton-Carol Slocum-Hudson) 1:20.7.

SASKATCHEWAN INDOOR

Saskatoon, Saskatchewan, Canada, January 30:-Debbie Brill was the standout performer at the Third Annual Saskatchewan Indoor T&F Meet as she hopped over 5'11/1.80 in her first outing of the year. Veteran Irene Piotrowski had a good 57.4 for a win in the 400 and Diane Jones downed her younger sister Joanne to win the pentathlon with 4349 to 4114. Other results included:

800m, 1-Penny Werthner (McMasters U) 2:18.6, 2-Thelma Fynn (UBC) 2:18.8, 3-Shauna Miller (Edmonton OC) 2:19.6; 400m, 1-Irene Piotrowski (Vancouver) 58.6, 2-Penny Werthner 58.3, 3-Brenda Walsh (UA) 59.1, 4-Donna Skogstad (Brandon Sundowner) 60.5 (58.3h); HJ, 1-Debbie Brill 5'll, 2-Brenda Steffason (16) Nanaimo, 5'8; Pentathlon, 1-Diane Jones (US) 4349 (44'0%-5'3-6.0 (40yH)-17'4%-27.3), 2-Joanne Jones (Saskatchewan TC) 4114, 3-Liz Damman 3843. Senior Women's Events: HJ, Elizabeth Vanderstam 5'3%; 200m, Vanderstam 26.3; 1500m, Shauna Miller 4:42.0s.

CENTRAL AAU CHAMPIONSHIPS

January 15:-Old veterans returned to the 1970 track wars tonight with some scintilating performances. Iris Davis, Mamie Rallins, Dianne Kummer, Gwen Norman and Beth Bonner were all winners in the Central AAU Championships.

RESULTS: 880, 1-Sue Parks (Wolverines) 2:18.6; HJ, 1-Connie Peterson (Illini TC) 5'3, 2-Sue Parks 5'3, 3-Diane Waters (Tenn State) 5'2; SP, Josephine Dela Vina (MDYF) 41'0; LJ, 1-Diane Kummer (MDYF) 19'0%, 2-Debra Wedgeworth (TSU) 17'13%, 5-Deborah Smith (TSU) 17'10%, 4-Jaynice Mims (PAL) 17'3%, 5-Carol Thomson (Sports International) 17'3%; 440y, 1-Gwen Norman (SITC) 55.1, 2-Jane Burnett (SITC) 56.7, 3-Maeoper West (MDYF) 57.1; 60y, 1-Iris Davis (TSU) 6.9, 2-Katheryne Jones (MDYF) 7.0, 3-Pat Henderson (MDYF) 7.0; 220y, 1-Kummer 25.2, 2-Jill Thomas (Kirkwood TC) 25.2; 60yH, 1-Mamie Rallins (MDYF) 7.9, 2-Thomson 8.0; Mile, 1-Beth Bonner (Delaware TFC) 4:59.3; 4x440 relay, 1-Sports International 3:50.4.

REGION 6 CHAMPIONSHIPS

Urbana, Illinois, January 16:-Good performances were the rule as Region 6, (Central Indiana, Kentucky, Ohio, Lake Erie, Michigan and West Virginia), staged their championships at the University of Illinois field house.

RESULTS: 60yH, 1-Mamie Rallins (MDYF) 7.8, 2-Debbie Lansky (Wolverines) 8.0; 60y, 1-Katherine Jones (MDYF) 7.0, 2-Laurie Barr (Ohio TC) 7.0, 3-Pat Henderson (MDYF) 7.1 ...5-Rallins; 220, 1-Laurie Barr 24.8, 2-Diane Kummer (MDYF) 25.4, 3-Henderson 25.5, 4-Jones 26.1; 440y, 1-Beth (Hutson) Warner (Ohio TC) 57.4, 2-Maeoper West (MDYF) 59.2; 880, 1-Pam Bagian (Wolverines) 2:15.7, 2-Paula Strack (Kettering) 2:18.2; Mile, 1-Monique Opiola (Terre Haute) 5:17.0; LJ, 1-Willye White (MDYF) 19'5¼, 2-Kummer 18'2¼; HJ, 1-Sue Parks (Wolverines) 5'4, 2-Connie Peterson (Illini TC) 5'3, 3-Cynthia Clemmons (Col. Comm) 5'3; SP, Josephine Dela Vina (MDYF) 39'0½; 4x440 relay, 1-MDYF 4:02.6, 2-Ohio TC 4:04.8, 3-Toledo RR 4:05.3.

POPULAR TRACK SHOE PINS



We have sold hundreds of these distinctive, colorful track shoe pins (in the style of the adidas track shoe) to coaches, trackmen and fans all over the country. These were designed exclusively for Track & Field News. Handcrafted enamel. 1¼" long.

PINS: Wear as a tie tack, lapel pin, on your shirt or sweater, sweat suit, jacket, etc. The girls love them too. Special "push-on" back lets it be worn anywhere. Price: \$1.50 each: 3 for \$3.75. Great for team pins, awards—write for quantity prices.

CHOICE OF THREE COLOR COMBINATIONS:
1) White with red and blue trim; 2) White with red trim? and 3) Gold with red trim. Specify which colors you want.

TIE BARS: The identical track shoe pin, mounted on a tie bar (clip). \$1.50 each.

ORDER FROM WTFW, PO BOX 371, CLAREMONT, CALIFORNIA, 91711

ASIAN GAMES

Bangkok, Thailand, December 10-15:-The Asians staged their colorful Games amid the December "winter" of Bangkok and while there were rains, the heat was not as oppressive as in 1966 when these Games were also held in the seat of old Siam.

Records fell by the score and good performances were achieved in nearly every event. The Asian countries are fast improving in track and field and once they begin to send full compliments of athletes to their regional competitions, they will begin to make an imprint on world rankings and lists.

Israel's Hanna Sheziffi turned in two world class marks when she walked away with both the 800 and 1500 meter runs in 2:06.5 and 4:25.1s. She had absolutely no competition in either race. Her teammate Ester Shakhamurov was a big scorer with wins in the 100m hurdles (14.0), pentathlon (4530) and a second in the long jump (19'6) a mark which led the competition until the 5th round.

Chi Cheng, voted by the sportswriters as "Asian Athlete of the Year", entered the competition with muscle pulls in both legs and managed to get through five races by running at 3/4 effort. Unfortunately only one of the five was a final and she wound up with the gold in the 100 winning in 11.6s. She finally pulled up completely in the 400m final with only 60 yards to go and with a huge lead - but fell to the track in her sixth race of the competition.

Asians desperately need a "governing body" which understands how to stage such a competition as this which involved 13 nations. For example, in both sprints the first heat was in effect a final as ALL the good runners from ALL of the countries were put together - thereby eliminating some national champions. In the 100m dash final, the first four places were all from the same heat. In the 200 it was the same situation as the first three finishers were all from heat one - and Chi did not run the 200 final but was also in heat one.

RESULTS: 100m, Heat 1, 1-Chi Cheng (ROC) 11.6, 2-Yamada Keiko (Japan) 12.1, 3-Amelita Alanes (Philippines) 12.5, 4-Rieupassa (Indonesia) 12.5; heat 2, 1-K. G. Badra (Ceylon) 12.3, 2-Emiko Konishi (Jap) 12.4, 3-Gloria Barnabas (Singapore) 12.7, 4-Angamah Vengadasalam (Malaysia) 12.8; Heat 3, 1-Kheng Meas (Cambodia) 12.3, 2-Shushila Wadhumal (Sgp) 12.6, 3-Salvacion Ordoyo (Ph) 12.7, 4-Mei-Yu Hung (ROC) 12.7; Semi-final 1, 1-Chi 11.6, 2-Alanes 12.3, 3-Konishi 12.4, 4-Barnabas 12.7; Semi-final 2, 1-Yamada 12.0, 2-Reiupassa 12.2, 3-Magnum (Burma) 12.5, 4-Badra 12.3; FINAL, 1-Chi 11.6, 2-Yamada 12.1, 3-Rieuwpassa 12.4, 4-Alanes 12.4, 5-Badra 12.5, 6-Konishi 12.6, 7-Magnum 12.6, 8-Barnabas 12.6. 200m, Heat 1, 1-Chi Cheng (ROC) 23.7, 2-Yamada 24.7, 3-Rieuwpassa 25.2, 4-Alanes 25.2, 5-Badra 25.6, 6-Magnum 25.7; Heat 2, 1-Liang Su-Chao (ROC) 25.7, 2-Meas Kheng (Cam) 25.9, 3-Ritsuko Sato (Jap) 25.9, 4-Salvacion Ordoyo (Phi) 26.1; FINAL, 1-Yamada 25.0, 2-Alanes 25.2, 3-Rieuwpassa 25.4, 4-Liang 25.5, 5-Sato 25.8, 6-Kheng 25.9, 7-Ordoyo 26.1, Chi did not run. 400m, Heat 1, 1-Avlin Balas (Israel) 57.1, 2-Chi Cheng (ROC) 57.5, 3-Rosalinda Yumol (Phi) 59.6, 4-Chee Swee Lee (Sgp) 61.0; Heat 2, 1-Kamajit Sandhu (India) 57.2, 2-Nobuho Kawano (Jpn) 57.3, 3-Maimoon Abu Bakar (Sgp) 58.1, 4-Liang, Su-Chao (ROC) 58.2; FINAL, 1-Sandhu 57.3, 2-Balass 57.3, 3-Kawano 57.4, 4-Liang 58.6, 5-Abu Bakar 59.3, 6-Chee 59.8, 7-Yumol 60.0, Chi did not finish. 800m, Heat 1, 1-Hanna Shezifi (Isr) 2:17.9, 2-Mikayo Inoue (Jpn) 2:18.3, 3-Isabel Cruz (Phi) 2:19.3, 4-Nu Nu Yee (Burma) 2:20.2, 5-Lee Boy-Yee (ROC) 2:24.3; Heat 2, 1-Aylin Balas 2:19.7, 2-Nobuko Kawano (Jpn) 2:19.8, 3-Lee Chow-Hsi (ROC) 2:19.9, 4-Rosalinda Yomol (Phi) 2:21.0; FINAL, 1-Shezifi 2:06.5, 2-Kawano 2:11.7, 3-Cruz 2:13.5 4-Inoue 2:13.5, 5-Lee 2:18.9, 6-Yomol 2:21.1, 7-Nu 2:24.3, Balass did not run, (Balass started in lane 8, took a few steps, thought there had been a recall, stopped, looked and by then it was too late - everyone was gone around the turn). 1500m, 1-Shezifi 4:25.1, 2-Inoue 4:40.2, 3-Lee, Chow-Hsa (ROC) 4:41.4, 4-Kimie Aoyama (Jpn) 4:44.7, 5-Cruz 4:46.8, 6-Choi-Young Shin (Korea) 4:47.0, 7-Ampron Tongsane (Thailand) 4:56.2, 8-Nu Nu Yee 4:58.9, 9-Lee Boy-Yee (ROC) 5:01.4, 10-Sanit Patumanont (Tha) 5:09.3. 100mH, 1-Ester Shachmorov (Israel) 14.0, 2-Ayako Natsume (Jpn) 14.0, 3-Lin Yuen Shiang (ROC) 14.6, 4-Manjit Walia (Ind) 14.6, 5-Gan Bee Wah (SGP) 15.2, 6-Taculod (Phi) 16.0; 4x100m relay, 1-Japan (Yamada-Sato-Konishi-Tsuchda) 47.2, 2-Singapore 48.0, 3-Republic of China 48.1, 4Indonesia 48.2, 5-Philippines 48.3; High Jump, 1-Michiyo Inaoka (Jpn) 1.70/5'7, 2-Kumie Suzuki (Jpn) 1.66/5'5½, 3-Lolita Lagrossas (Phi) 1.56/5'1½, 4-Barbara Kyaw Bwa (Burma) 1.53/5'0¼, 5-Chai Ng Mei (Mal) 1.50/4'11¼, 6-Lin Chun-Yu (ROC) 1.44/4'8¼, 7-Suppatra Bosuwan (Tha) 1.44/4'8¾; Long Jump, 1-Hiroko Yamashita (Jpn) 6.02/19'9, 2-Ester Shachmorov (Isr) 5.94/19'6, 3-Keito Tsuchida (Jpn) 5.75/18'10½, 4-Lin Yuch Shiang (ROC) 5.58/18'3¾, 5-Lolita Lagrossas (Phi) 5.42/17'9½, 6-Chau Pim-Chi (Hong Kong) 5.39/17'8¼, 7-Kim Mom (Cambodia) 5.23/17'2, 8-Suntri Srichaigam (Tha) 4.70/15'5, 9-Shahla Lafavi (Iran) 4.52/14'10. Shot Put, 1-0k Ja Paik (South Korea) 14.57/47'9¾, 2-Satoe Matsusaki (Jpn) 14.07/46'2, 3-Yoko Saito (Jpn) 13.86/45'5¾, 4-Jinnifer Tin Lay (Burma) 13.85/45'5¼, 5-Chen Fu-Mei (ROC) 12.77/41'10¾, 6-Shui Chu-Ling (ROC) 10.14/33'3¾. Discus Throw, 1-Teruko Yagashita (Jpn) 47.70/156'6, 2-Yoko Saito (Jpn) 44.42/145'8, 3-Baik Ok-Ja (SK) 44.02/144'5, 4-Shi Chui-Ing (ROC) 42.40/139'1, 5-Pranee Kittipongpithaya (Tha) 38.56/126'6, 6-Uch Eay (Camb) 37.08/121'8, 7-Chen Fumei (ROC) 36.02/118'2. Javelin Throw, 1-Nobuko Morita (Jpn) 49.84/163'6, 2-Sakiko Hara (Jpn) 48.12/157'10, 3-Lee Bok Soon (Kor) 43.70/143'4, 4-Phen Proch (Camb) 41.44/135'11, 5-Sin Eang (Camb) 40.72/133'7. Pentathlon, 1-Ester Shachmorov (Isr) 4550 (14.1 - 10.54/34'7 - 1.50/4'11 - 5.83/19'1½ - 24.7), 2-Lin Chun-Yu (ROC) 4382 (14.7 - 10.64/34'11 - 1.54/5'0¾ - 5.70/18'8½ - 25.7), 3-Lolita Lagrossas (Phil) 4020, 4-Kyoko Shimizu (Jpn) 3528, injured in LJ, did not run 200; 5-Kim Mom (Cambodia) 3304, 6-Supatra Bosuwan (Thailand) 2967.

22 WORLD RECORDS IN 1970 from 'Leichtathlet'

60m	7.1	Lynette Tillett (Australia)	Sydney
100y	10.3	Chi Cheng (Rep of China)	Claremont
100y	10.0	Chi Cheng (Rep of China)	Portland
100m	11.0	Chi Cheng (Rep of China)	Vienna
100m	11.0	Renate Meissner (East Germany)	Berlin
200m	22.4	Chi Cheng (Rep of China)	Munich
220y	22.7	Chi Cheng (Rep of China)	Portland
220y	22.6	Chi Cheng (Rep of China)	Los Angeles
400m	51.0	Marilyn Neufville (Jamaica)	Edinburgh
100mH	12.8	Teresa Sukniewicz (Poland)	Warsaw
100mH	12.8	Chi Cheng (Rep of China)	Munich
100mH	12.7	Karin Balzer (East Germany)	Berlin
100mH	12.7	Teresa Sukniewicz (Poland)	Erfurt
200mH	25.8	Annelie Jahns (East Germany)	Erfurt
200mH	25.8	Teresa Sukniewicz (Poland)	Warsaw
4x440y	3:46.2	Atoms TC, USA	New York
	(McMi	llan-Marshall-Fitzgerald-Toussaint	:)
4x440y	3:41.3	Atoms TC, USA	Los Angeles
	(McM	illan-Marshall-Fitzgerald-Toussair	it)
4x880y	8:27.0	England	Edinburgh
	(Sti	rling-Carey-Lowe-Board)	
4x800m	8:25.0	England	London
	(Sti	rling-Craig-Lowe-Carey)	
LJ	22'5%	Heide Rosendahl (West Germany)	Turin
Pent	5406	Burglinde Pollak (East Germany)	Erfurt

LETTER FROM DIANE DIXEY

"I was wondering if you know of anyone who would like to correspond with me. I get your magazine and it was interesting to find out what times the younger girls are running the 800 and 1500 meters. I take an interest in track racing. I run cross country and road. I like the longer races. I am 24 years old. Hope you know of someone who would like to write."

Diane Dixey 68 Brittannia Street North New Brighton Christchurch 7 New Zealand

ROSENDAHL INDOOR 60mH RECORD

West Berlin, Germany, December 4:-Heide Rosendahl, West Germany, set a new world mark for the 60 meter hurdles here tonight running the distance in 8.0s. The old record was 8.2 set by Karis Balzer, East Germany, and Lia Khitrina, Soviet Union, in 1970. Second was Mieke Sterk of Holland who equaled the old record with 8.2s.

DORIS BROWN, WOLVERINES DEFEND NATIONAL XC TITLES

St. Louis, Missouri, November 28:-The two defending champions, Doris Brown and the Wolverine Track Club, successfully repeated their 1969 triumphs as they won the National AAU Cross Country titles here today. Brown's margin of victory was convincing with a five second margin over runner-up Beth Bonner, but the Wolverines had to sweat out the adding machine to learn they nipped the Falcon TC by one point, 39-40. The entire Wolverine Club performed up to expectations to give the team a real "team" triumph.

The first six finishers will comprise the USA team for the International Championships next March and the makeup of the team, for the most part, was a surprise. Only Brown and Pam Bagian repeated from the 1969 selection with newcomers Beth Bonner, Ellyn Cornish, Trina Hosmer and Janet Bristol winning spots. Cheryl Bridges and Francie Larrieu, team members last year, won places as alternates for the 1971 competition. Of the other veterans, Shirley Springer finished 21, Vicki Foltz 23 and Maria Stearns 56.

Carol Frederick won the 14/17 Division by four seconds over Eileen Claugus as the Will's Spikettes swamped the rest of the field to win the team title 34 to 69 for the Wolverines.

Debbie Johnson, Rialto Road Runners, scored a close win over Sally Balderston, Duke City Dashers, in the 12/13 Division to lead her team to an easy win. The California club tallied 33 points to runner-up Long Beach Comets' 68.

Sports International's Robin Campbell was the winner of the 10/11 Division in a close race which saw 10th place finish only ten seconds behind the winner. The team scoring was also close here as the San Jose Cindergals won with 52 points to 54 for the Duke City Dashers and 56 for United San Juan.

Pint-sized Renee Quigley, La Mirada Meteors, scored a solo victory in the 9/under Division but the Duke City Dashers won the team title with ease - 23 points to second place Colorado Pacers' 67.

Nearly 600 entries were received (582) by the meet director and 532 runners actually finished making this the biggest ever cross country championship. Only 63 finished in the first Nationals in 1964.

RESULTS: Women's Division (2.0m), 1-Doris Brown (Falcon TC) 10:39, 2-Beth Bonner (Delaware TFC) 10:44, 3-Ellen Cornish (Frederick TFC) 10:45, 4-Trina Hosmer (FTC) 10:46, 5-Janet Bristol (Green Mountain AA) 10:47, 6-Pam Bagian (Wolverines) 10:49, 7-Cheryl Bridges (W) 10:51, 8-Francie Larrieu (San Jose Cindergals) 10:55, 9-Nancy Main (FTC) 10:56, 10-Theresa Ralison (W) 11:02, 11-Denise Green (W) 11:06, 12-Carolyn Walker (Huneysuckle TC) 11:07, 13-Linda McCain (Millbrae Lions) 11:12, 14-Judy Smith (FTC) 11:13, 15-Debbie Hancock (ML) 11:14, 16-Jackie Ford (W) 11:16, 17-Debbie Heald (La Mirada Meteors) 11:18, 18-Barbara Lawson (Colorado Gold) 11:20, 19-Michelle Tupper (Motor City) 11:21, 20-Linda Green (LB Comets) 11:22, 21-Shirley Springer (SJC) 11:23, 22-Kathy McIntyre (Surfolk AC) 11:24, 23-Vicki Foltz (FTC) 11:27, 24-Cis Schafer (ML) 11:31, 25-Elizabeth Marquez (Rialto RR) 11:32....27-Donna Ten Eyck (CG) 11:34.....30-Patty Cape (LBC) 11:37....32-Jackie Dixon (SJC) 11:40....40-Sara Berman (Cambridge Sports Union) 11:52....56-Maria Stearns (Santa Monica AA) 12:13....71-Kathy Gibbons (Un) 12:56....80-Lori Schutt (Un) 13:44. Number of finishers - 90. Team scores, 1-Wolverines 39, 2-Falcon TC 40, 3-Millbrae Lions TC 85, 4-San Jose Cindergals 109, 5-Suffolk AC 142, 6-Colorado Gold 145, 7-Long Beach Comets 146, 8-Frederick TFC 156, 9-Oregon TC 182, 10-Parkside Pacerettes 223. 14/17 Division (1.5m), 1-Carol Frederick (Michigammes) 8:05, 2-Eileen Cornish (Will's Spikettes) 8:09, 3-Brenda Webb (Kettering) 8:16, 4-Robin Evans (Un, Iowa) 8:17, 5-Sandy Langam (WS) 8:17, 6-Tina Anex (WS) 8:18, 7-Debbie Beck (Ambler OC) 8:18, 8-Vicki Slater (W) 8:19, 9-Vicki Clark (Houston Astrobelles) 8:20, 10-Ronlee Slosson (WS)....15-Nancy Paul (Ventura) 8:38...17-Diane Byington (RRR) 8:39....22-Gwen Eberle (Ozark TC) 8:44...35-Rose Gilbert (WS) nt...36-Paula Strack (Kettering) nt. Number of finishers - 101. Team scores, 1-Will's Spikettes 34, 2-Wolverines 69, 3-Kettering Striders 83, 4-Kirkwood TC 94, 5-Phoenix TC 103, 6-Michigammes 111, 7-Toledo RR 180, 8-Kettering Striders "B" 208, 9-Twin City TC 210, 10-Wolverines "B" 219, 11-Kirkwood "B" 229. 12/13 Division (1.5m), 1-Debbie Johnson (RRR) 8:09, 2-Sally Balderston (Duke City Dashers) 8:10, 3-Robin Perry (Ambler OC) 8:18, 4-Lynn Lovat (W) 8:20, 5-Ruth Kleinsasser (RRR) 8:21, 6-Lisa Vernon (AOC)

8:24, 7-Teri Seippel (K) 8:25, 8-Pam Allen (Lassen Cinderellas) 8:27, 9-Estella Guina (SJC) 8:31, 10-Effie Jordan (RRR) 8:32...70Sharon Groth (Lipke TC) 9:29. Number of finishers - 117. Team scores, 1-Rialto Road Runners 33, 2-Long Beach Comets 68, 3-Duke City Dashers 78, 4-Kettering Striders 94, 5=Wolverines 117, 6-Sports International 135, 7-Mt. Lebanon TC 183, 8-Colorado Pacers 206, 9-Lipke TC 209, 10-Suffolk AC 218, 11-Poison Spider TC 233, 12-Ketter-"B" 268, 13-Wolverines "B" 305. 10/11 Division (1.0m), 1-Robin Campbell (SITC) 5:34, 2-Janet Burns (SJC) 5:36, 3-Julie Shea (North Carolina State) 5:37, 4-Ronell Powell (SJC) 5:39, 5-Renne Nelson (USJ) 5:40, 6-Margit Sturhann (LMM) 5:40, 7-Shaun Seibel (USJ) 5:41, 8-Cheryl Sanchez (DCD) 5:41, 9-Linda McQuarrie (LBC) 5:43, 10-Jill Caldbell (LBC) 5:44. Number of finishers - 128. Team scores, 1-San Jose Cindergals 52, 2-Duke City Dashers 54, 3-United San Juan 56, 4-Long Beach Comets 84, 5-Rialto Road Runners 116, 6-Kettering Striders 150, 7-Colorado Pacers 177, 8-Poinson Spiders TC 202, 9-Colorado Gold 209, 10-Fleet Feet TC 237, 11-Wolverines 275, 12-Kettering "B" 299, 13-Mt. Lebanon TC 308, 14-Toledo Road Runners 323, 15-Colorado Pacers "B' 333, 16-Wolverines "B" 365. 9/Under Division (1.0m), 1-Renee Quigley (LMM) 6:01, 2-Lisa Gilliland (DCD) 6:06, 3-Suzanne Keith (Fontana Cinderbelles) 6:07, 4-Tracy Miller (SJC) 6:08, 5-Kathy Gill (DCD) 6:09, 6-Kathy Weiss (CP) 6:16, 7-Maggie Knickrehm (Cabrillo TC) 6:19, 8-Donna Campbell (SITC) 6:20, 9-Tana Meadows (DCD) 6:21, 10-Laura Katzer (LBC) 6:23. Number of finishers - 78. Team scores, 1-Duke City Dashers 23, 2-Colorado Pacers 67, 3-Long Beach Comets 86, 4-Kirkwood TC 115, 5-Kettering Striders 126, 6-Roseville TC 137, 7-Sports International TC 147, 8-Wolverines 184, 9-Colorado Pacers "B" 188, 10-Poison Spiders TC 225, 11-Suffolk AC 240.



CAROL FREDERICK wins Girl's Division National Cross Country title. (Photo by Francie Johnson)



For performance, appearance and official sanction in track and field

ALWAYS GO GILL

designed and constructed by craftsmen who care!

Coaches and athletes who care about achievement in track and field events realize the importance of training and competing with superior equipment that meets official standards.

That's why the world famous Gill products, including a full line of women's track and field equipment, are preferred by those who care.

Write for new illustrated catalog. Single copies free to administrators, coaches, and team representatives.



THE HARRY GILL COMPANY
DEPT. LA 10, BOX 428
URBANA. ILLINOIS. 61802



Magnificent photosequence books from Germany

By Elfriede and Toni Nett, Official IAAF Photographers

Absolutely the best, sharpest photosequence strips we've seen. Excellent volumes for study of technique and form. 6-34 x 9½" handy booklets, printed on glossy paper to better show off the photo strips. Brief accompanying text in German, but the photos are the main thing in these books—valuable aids for coaches and athletes.

Now available in plentiful supply from WOMEN'S TRACK & FIELD WORLD

P.O. Box 371, Claremont, California, 91711
Please add 25¢ per book for postage and handling.

LETTER FROM ROY SWETT, Coach La Mirada Meteors

"The 1970 cross country nationals showed inadequate planning and a disregard for the welfare of the individual athlete on the part of those who conducted the meet.

The meet ran 20 to 30 minutes behind schedule. At least ten minutes of this delay occurred when the starter decided he didn't know where the starting line was and ran off to find the meet director who had to show the girls the proper starting point.

The positions for starting were not drawn, but were given out in the order in which the entries were received. Thus those teams who had disadvantageous starting positions in one race had them in every race.

There was only one restroom available for over 500 girls! The lines were six and seven deep. One of my girls was forced to adopt a "grin and bear it" philosophy before the race.

The biggest snafus occurred in the 10/11 and 9/under one mile races. These races both started with a straightaway of about 120 yards, then a 90 degree turn to the left. Of course the inevitable happened. A Rialto girl was cut off in the turn, fell, and the pack of 128 trampled her. Four of her own teammates fell over her as well. To the best of my knowledge, no doctor was in attendance for no one treated her. She went to the hospital instead.

A peculiar thing happened on the way to the starting line of the mile races. There was no starting line. The first runner was told where to stand and everyone else lined up numerically to her right. Then the starter, with an unering eye, curved them so they all ran the same distance to the first turn. While marveling at his accuracy, I wondered why a simple white line had not been drawn.

The foul-ups continued even after the races. Unbelievably, no one had foreseen the need for a public address system. The names, times and scores were yelled out to 600 people. Auggie Argabright of the San Jose Cindergals saved the day by loaning the announcer a small bullhorn. Even then it was most difficult to hear.

Every team score was read and then the top 25 finishers in each division were given their awards. At one point we all stood and waited for the results to be totaled. In all, the awards presentation took one hour and forty minutes. A temperature of 40° did not serve to make this wait more enjoyable.

If the meet was a success in no other way, it must have been one financially. Money was saved by cutting back on such frills as fourth and fifth place trophies, trophies for the individual champions and a post meet meal, all furnished the previous year in Los Angeles.

Additional funds were raised by selling extra copies of the results for 50 cents. Unfortunately, few people were around to take advantage of this bargain since the results were not ready until 8:00PM, nearly six and a half hours after the final race.

Let's hope that all that were there learned a lesson from this experience. In the future, let's give the nationals to those associations who have proved they can handle a meet of this stature. If we don't, our girls will pay the price as they did in St. Louis."

Yeah, and don't forget those extra bathrooms!

Metric Conversion Tables NOW TO 318 FEET!

NEW PRINTING OF THE OFFICIAL ATFS CONVERSION TABLES INCORPORATES CONVERSIONS UP TO AND INCLUDING 318 FEET. SADDLE STITCHED FOR GREATER DURABILITY — NO PLASTIC BINDING TO CRACK OR BREAK...............\$2.95

Order from WTFW, PO Box 371, Claremont, California, 91711



Doris Brown takes the lead at the 400y mark followed closely by new rising star Janet Bristol. Beth Bonner and Francie Larrieu can also be seen in close pursuit.



At the half-way mile mark, Brown still leads followed by Bonner, ${\tt Bristol}_{\mbox{\scriptsize \bf j}}{\tt Hosmer}$ and ${\tt Gibbons}$.

NATIONAL CROSS COUNTRY CHAMPIONSHIPS



Turning for home with just 50y to go, Brown has a commanding lead followed by Bonner and Ellen Cornish, the third placer.



Pint-sized RENEE QUIGLEY, La Mirada Meteors, races home the winner in the 9/Under Division leaving the rest of the field far behind.

IN PICTURES BY JOHNSON & JOHNSON



Winner DEBBIE JOHNSON, Rialto Road Runners, had a fight on her hands to hold off a determined Sally Balderstom in the 12/13 Division. Photo shows the two in action with just 50 yards to go.



Closest race of the day came in the 10/11 Division. With just 150 yards to go ROBIN CAMPBELL (72) has her title threatened by JANET BURNS (128) and RONELL POWELL (126). Campbell went on to win over Burns with Powell finishing fourth.

AGE GROUP TRACK by Calvin Brown

Here we are again for another annual review of the past season, this time for 1970. Usually in the past I've had Glenn Shaws' great compilation of marks to work from. This time I don't, so I'll have to draw on what I've seen personally or from the results good people have sent to me during the year. Let me say thanks to those who have and to those who will in the future. I'd like to receive personally all age group results of all competitions under any circumstances. My address is: 10221 8th Avenue, Inglewood, California, 90303. My phone number is (213) 779-1713. Thanks for your help during the coming year. This article was written December 27, 28 and 29 of 1970.

9 AND UNDER DIVISION

I think the big news here during the season was nine year old Jackie DeVose. Jackie turned 10 on June, 18, 1970. Before her 10th birthday Jackie did some heretofore unheard of things for a nine year old girl. She set a new USA record in three events: first the 100y at 12.4 (old record 12.6) and had a wind-aided 12.3; second the 220y at 29.3 (old record 29.5); and third the 440 in 67.0 (old record 67.2). Jackie also ran the 660 in 1:52.8 which isn't bad either. She had an excellent season running the 100 under 13 seconds many

We had another sprinter in the same class with Jackie and that was Kayvon Hughes. Kayvon had best marks of 13.3, 30.8 72.8 and 13'14 in the long jump. She ran a great race at UCLA on July 2, but unfortunately it was wind-aided. Her winning 220 time was 29.0w. Kayvon was 10 on July 28.

The best all around runner in this division was Renee Quigley. She was the champ at UCLA in the 660 with 1:49.6 and had a season best of 1:48.9 which should be the National record. Renee ran everything from the 100 yards in competition to the mile in practice. Her best times during the year were: 13.7, 30.0, 67.8, 1:48.9. In practice after the regular season she ran 66.9, 2:28.3 for the 880 and the mile in 5:32.2. Renee was the winner of the 1970 National Cross Country title in the 9/under division and had the largest margin of victory over the second place finisher of all five divisions. Renee will be able to compete quite easily in the 10/11 division in 1971 and it wouldn't surprise me if she ran under 2:25 during 1971. Renee was 10 on December 28. Happy birthday, Renee.

Another of the big four in 1970 was Cynthia Tyler. Cynthia had a fine season and she was best in the long sprints. She was second at UCLA in the 220 with a 29.0w and had a season best legal mark of 29.9. In the 440 she ran under 70 twice with a best of 69.4. Cynthia long jumped on one occasion and won with a leap of 12'101. I look for Cynthia to have a good

season in 1971. She was 10 on July 16.

Other good sprinters and their marks:

Jamie Broussard - 13.3, 72.2

Maret Burks - 13.2

Athena Burla - 13.2, 147'6 (BBT), 1240 (Triathlon)

Donna Corley - 7.0, 13.3, 30.8, (30.6w) Alice Howell - 13.2, 3'10, 127'9, 1260 Tanna Meadows - 7.0, 30.8, (29.8w), 71.3

Thea Parrish - 6.8, 30.9, (30.2w), 72.4

Marla Roberts - 6.7, 13.3

Patricia Smith - 6.9, 13.2

Medium sprinters and long distance and field event marks:

Jill Boyd - 69.9, 1:54.2 Anita Green - 3'10½ Sonya Jackosn - 30.5w, 71.0 Dale Keough - 1:50.9 Michelle Klein - 70.0, 1:55.6 Vicki Murray - 31.1, 69.7, 1:57.5, 3'11% Eleanor Painter - 152'6 Shawn Seibel - 1:53.8 Chris Tomasic - 30.5w, 3'10, 13'1½

Paula Wyand - 1:51.7

10/11 DIVISION

There are several outstanding girls in this group and they include: Tanya Bryant, Sherry Hughes, Effie Jordan and Clen-

Tanya Bryant was just sensational at UCLA. The NR for the 440 was 63.4 and had been bettered by Joyce Lee during the season with 62.0 flat. Tanya ran fast enough to place in the top six of the 12/13 division at the National Invitational meet at UCLA, running a great 59.7! Her teammate, Susan White, was second in a very respectable 62.2. Just imagine

how far she beat the field. Both girls are coached by Brooks Johnson. Tanya was 12 on October 1, 1970. Continued success

to you, Tanya.

Sherry Hughes was a steady runner all year, but at UCLA she was really outstanding. Before UCLA she had best times of 12.0/12.1 and 28.1 for the 100 and 220. Clenitha Ray came into the UCLA meet with the fastest times in the nation at 11.6 and 27.2. Sherry won her heat in 11.9 for a p.b. (personal best) and Clenitha won her's in 11.8, (which tied the official NR), to set the stage for the final. The final, held later in the day, was a great race and the two went across the finish line together with the tough competitor Sherry Hughes finishing first in 12.0. Sherry, by the way, is Kayvon's sister - or should it be the other way around? Oh, well. Sherry won the 220 also at UCLA in 26.8w. The NR is 26.7. She has also run the 50 in 6.4. Sherry Hughes was 12 on August 25.

Effie Jordan had a rather so-so season until UCLA. She had run the 660 in 1:46.0 and had competed in the triathlon and scored 1546 points. Effie had run 2:35.7 to be the ninth qualifier in the 880 - the best time in her flight was 2:27.4 by Pam Young. Pam improved on her season best in the final with 2:25.4, but Effie was far in front with a great run in 2:23.1 for a new NR.. The old record was 2:26.9, set during the 1970 season. Effie was 12 on August 15.

Others who had a good season include the following:

Doreen Assumma - 2:31.1 (turned 12 during the season and then ran mile in 5:25.3) Sally Balderston - 63.8, 2:30.3 (turned 12 ran 2:22.4) Shelley Earl - 27.1, 63.4 Sonia Fountain - 6.5, 12.0, 15'24, 1863 (tri) 26'64SP Terri Frye - 12.0, 27.8w Sharon Groth - 2:34.4, 4'7 Pamela Hammond - 6.5, 27.8, 63.4 Dianne Holder - 64.5, 1:44.3, 2:26.9, 4'4 Anna Ingersol1 - 63.4, 2:32.5 Regina Johnson - 6.4, 12.0 Heidi Kauti - 33'3表 (6#SP) Joyce Lee - 6.4, 12.1, 28.0, 62.0 Renee Nelson - 64.3, 1:43.8 Ginger Nielson - 15'9½ Cheryl Norwood - 16'0 Carrie Price - 34'9 (6#SP) Anita Shoemaker - 1:49.5, 2:32.6

Susan White - 62.2, 2:29.8 Pam Young - 63.8, 2:25.4, 30'11, 211'5

Margit Sturhann - 2:32.5, 5:27.1

Marilyn Watson - 11.9, 27.5, 65.0

Jill Weeland - 6.5, 12.1, 27.6

Lorraine Valdez - 6.5, 12.1

12/13 DIVISION

As you can imagine, the 12/13 division girls did quite a job in 1970. There are so many good ones that I'm going to write individually about only 13 of them. I'll be glad when the javelin throw replaces the baseball throw in this age group. I like to try and encourage the field event girls as much as possible. This is where the United States is weakest and I believe that in 1970 there was considerable improvement in the age group field event program. Now bring on the javelin throw!

I'll start with the sprints and work down through the field events while listing who I consider to be the top 13 girls in this division. In the sprints, I will list them as

I would rank them:

Pat Benson. Probably is the most impressive sprinter in this age group that I have seen recently. Pat is tall, competitive and a smooth runner. She won the 100 at UCLA in 11.1 and won her 220 heat over Cordella Ingram in 25.0w. In the final of the 220 she hurt her leg and finished a gallant third to Cordella - whom I rate #1 as a medium sprinter. The best sprinters were all at UCLA and Pat Benson came out number one. Donna Washington, Pat's teammate, was also impressive and a smooth strider. Pat had best marks of 6.0 (ties NR), 11.1, 25.0w, 25.3 during the year.

Ranked number two, but with the potential to be number one was Karen McDaniel. Karen was hurt at UCLA and ran only on the relay team. I was very disappointed she couldn't run in the short sprints because at age 12 in 1969 she had run 11.2 and was having a good 1970 season. After UCLA and with her leg feeling better, Karen ran an all time best of 10.7 which is better than such greats as Margaret Johnson's 10.8 and Renaye Bowen's 10.9. Karen also ran 6.1 for 50y.

AGE GROUP TRACK (Continued)

Number three was Juanita Kelley and she might have been ranked higher if she hadn't turned 14 before UCLA and had competed against her main competition face to face. Juanita had a great year and was beaten only once and that was by Pat Benson in a 6.0 50 to Juanita's 6.1. Juanita beat Carol Burkland a couple of times during the season, once in San Diego in a wind-aided 10.9 for both girls. Juanita's best in this age group were: 6.1, 11.4, 10.9w, and 25.9w.

The best all around sprinter was Carol Burkland, ranked number four in the short sprinters. Carol had a tremendous year and led her team to the 12/13 title at UCLA. She won the hurdles in 7.1 over a 6.8 hurdler, Susan Kelly. She finished second in the 100 and 220. Carol's versatility ranged from sprinting to hurdling and the pentathlon. Carol ran the quarter mile only once during the season and managed a solid 59.5. Her best marks were: 11.1, 10.9w, 24.9, 59.5, 7.1 (50 yH), 16'7 and 3721 (pentathlon).

Cordella Ingram fits in a special category, that of a medium sprinter. In this category she is head and shoulders above everyone else. Going into the UCLA meet, Cordella's best in the quarter was 60.4, which like Effie Jordan just did qualify her for the fastest flight. At UCLA she was a shock to everyone - except maybe her coach - when she ran an exciting 56.7! The previous NR was 58.1. Cordella won the 220 in 25.0w, a time she also did while placing second in her heat behind Benson. Cordella had best marks of: 56.7, 25.3, 25.0w.

Anita Lee, without a doubt, is a great age group jumper. After having seen her compete, I'm not sure which is her best event. At the moment, I lean toward the long jump. I used to believe without hesitation that her best event was the high jump. Anita was 13 on October 11, but while still 12 she won the HJ and LJ at UCLA with marks of 17'7 and 5'1 and she did this with an injured leg! She went home, the leg became sound, and she leaped 18'64, just three inches shy of Judy Rejebian's NR of 18'9%, and high jumped over 5'3, just 12" shy of Jan Dill's NR of 5'42. With regular or even modest improvement in 1971, Anita will own all the age division high jump national records and two divisions of the nation long jump records. If you have read my articles in the past, you should know a lot about Anita Lee. Continue to read this column and you will continue to learn about her. She missed a late season pentathlon (5 events) unfortunately, but earlier in the year scored 3572. I believe Anita and Cynthia McKenzie will approach 4000 points in 1971. Anita ran 27.2 in the 220 in northern California before the UCLA meet and did this also with an injured leg. Anita stands 5'2 and weighs 110 pounds.

Nancy Paul had an impressive season being virtually undefeated in the half mile and setting a new NR of 2:15.9. The official NR is 2:17.6 by Debbie Norris and Debbie Roth. Nancy was under the official mark again at UCLA where she had a big scare from Tena Anex. Tena ran 2:16.9 and Nancy 2:16.8. Both of these girls bear watching in 1971.

Debbie Johnson in the mile run was even more impressive than Nancy was in the half. Debbie was undefeated at her favorite distance - the mile. She won at UCLA in 5;04.8 which will be the NR since it is the first year as an AAU approved event. She won the National Cross Country champion-ship at $1\frac{1}{2}$ miles at St. Louis, also. The only target Debbie didn! thit during the season was to run under five minutes. Debbie had a best of 2:27.5 in the half mile but ran even faster during the first half of one of her mile runs. Debbie should do real well against the "big girls" in 1971.

Bobbette Krug was a pleasant discovery during the year 1970. She runs the hurdles and runs them well. Good enough to run a legal 6.9 and a wind-aided 6.8 and almost fast enough to win the girl's championship at UCLA - she was edged out by US internationalist Jan Glotzer. Bobette ran 10.3 on two different occasions in the girl's hurdles and should be real tough in 1971. She ran the 100 on a heavy (slow) track in 12.0, finishing second to Juanita Kelly. Bobbette also long jumped nearly 16 feet during the season.

Terri Sabol came from a so-so season in 1969 to a great season in 1970. During the year on several occasions, Terri surpassed a NR in the discus of 113'1 set by Diane Matkovich. Diane Matkovitch, by the way, was one of the two athletes I wrote about in my first article $3\frac{1}{2}$ years ago. Terri had a 1969 best of 93 feet and in 1970 threw over 124'6. She capped a beautiful season with a good win at UCLA over the best crop of discus throwers in age group history with a throw of 113'1 - which was very appropriate. Terri learned to hurdle

during the season and developed into a good one by running a fast7.1. She tried other events also and did well in the shot at $36'2\frac{1}{2}$, the baseball throw at 229'6, (over 253 feet in practice), and the pentathlon with a score of 3570.

Debbie Rivera has improved more after the season than she did during the season. Debbie, who is 13, won't change age group until March 30, 1971, so will get a few more meets in before age 14 when she will change to the 8# shot. During the regular season, Debbie's marks in the field events were: $42'8\frac{1}{2}$ (6#SP), 104'10 in the discus and around 250' in the baseball throw. Debbie has been put on a weight training routine and now has improved to 121'8 in the discus in a sanctioned meet and has a practice mark pb of 126'7 set in November. She has improved her 6# shot mark to 43'3 in competition and has a practice mark of 45'll set in December. In November Debbie put the 4 kilo shot 34'1 and in December put the 8% shot $41^{\circ}0$. She is $5^{\circ}4\frac{1}{2}$ and 155 pounds. Her last competition in the 12/13 division will come at Phoenix where she will meet Vickie Chiarello, whom I'll write about in the next paragraph. Debbie threw the javelin during the year and won the competition at 95'5.

Vickie Chiarello is a tall and strong looking athlete. She came a long way in 1970 and should continue to improve greatly in 1971. Vickie will have the whole 1971 season in which to improve her 1970 marks because she won't be 14 until Oct. 17, 1971. Vickie threw the discus 111'4 during the season and finished second at UCLA to Terri Sabol in a hotly contested competition. In an "Early Bird" meet in December, she threw 99'1. Before UCLA in 1970 she had a practice mark of 121'8. In the 6# shot and in the javelin, Vickie has put $36'8\frac{1}{2}$ and thrown $71'3\frac{1}{2}$. Watch for Vickie Chiarello-Debbie Rivera competition at Phoenix in March, 1971.

Last, but not least, is Mitzi McMillan who turned 14 early in the season. She jumped 5'4 at Phoenix in March to break Sandy Goldsberry's NR of 5'3½. In one of her pentathlons, Mitzi recorded the second 4000 plus performance with 4010 points. During that competition, she ran 7.2 in the 50y hurdles. I imagine the pentathlon will be Mitzi's best event, but I'm not sure.

There are many other outstanding athletes in this division and listed below are some of them. These marks will speak for them:

```
Diane Neal - 5.9
Ditra Henry - 5.9i, 6.0, 11.4, 26.2, 25.7w
Creola Miller - 6.1, 11.2, 25.8, 25.4w
Marsha Talley - 6.1, 11.3, 25.6
Sharon Lauderdale - 6.0, 11.3
Denise Julian - 6.2, 11.2, 26.0w
Donna Washington - 11.3
Betsy Hager - 26.2, 59.6 (12yr)
Patty Cape - 58.3, 2:20.7 (2:11.6 @ 14 yrs)
Denise Johnson - 26.2, 59.5
Susan Smith - 59.7
Joyce Wolak - 60.0, 2:24.6, 5:25.6
Sarah English - 59.8
Linda Stecker - 59.7, 2:21.7
Shawna Baxter - 2:21.4, 5:40.6
Nadine Bowers - 2:21.7, 5:27.0, 237'10
Linda Green - 2:21.4
Ruth Kleinsasser - 5:08.5
Elizabeth MacDonald - 5:21.1
Susan Kelly - 6.8 (50yH), 5'1\frac{1}{2} (12y)
Vicki Ward - 7.0 (50yH)
Jan Dill - 5'4% NR, 17'8, 3767, 7.3 (50yH)
Cynthia McKenzie - 5'0, 3563, 7.3 (50yH)
Cindy Gilbert - 5'2% (12y)
Angie Whitt - 17'4%
Ina Wisdom - 17'6
Sheila Yurkshat - 46'0 (6#)
Kimberly Pyles - 43'0
Brenda Bradley - 104'0, 38'6
Monica Marschall - 41'10
Yvette Brownlee - 40'9, 99'6
Judith Lane - 106'7, 38'2%
Karen Dunn - 258'6, 91'10
Ann Seelye - 107'4
Diane Cronk - 99'10 (JT), 227'10
Tracy Felix - 3717, 90'1 (JT), 7.4 (50yH), 36'6 (6#SP)
```

END OF 1970 SEASON. BEGINNING OF 1971 SEASON.

.A relaxed muscle can be made to move many times faster than a tensed one...The more tired the athlete, the more important relaxation becomes.... Relaxation is primarily a state of mind.

1970 USA LIST

As in 1969, the Official AAU statistician for the United States has discovered the keeping of correct statistics is not an easy, part-time job. The list submitted was full of errors, duplications, ommissions, did not list date, site or wind of performances. Therefore, we are printing here the unofficial list kept by the WYFW staff during 1969. Please advise of errors or ommissions.

CITOLS OF OMMEDBEOID.		
100 Yards	220 Yards (*=200m + 0.1)	440 Yards (*=400m + 0.3)
10.0 Chi Cheng (LATC)	22.6 Chi Cheng (LATC) 22.4w	52.5 Chi Cheng (LATC)
10.4 Iris Davis (Tenn St)		
	23.3* Mavis Laing (Phoenix TC)	52.7* Kathy Hammond (Un, Calif)
10.4 Barbara Ferrell (LAM)	23.5 Barbara Ferrell (LAM)	52.9 Mavis Laing (Phoenix TC)
10.5 Pat Hawkins (Atoms) 10.4w	23.6* Pam Greene (Denver AS)	53.4 Jarvis Scott (LAM)
10.6 Matteline Render (Tenn St)		
	23.8 Williamae Fergerson (WCJ) 23.6w	53.5 Gwen Norman (SITC)
10.6 Williamae Fergerson (WC Jets)	23.9* Kathy Hammond (Un, Cal)	54.4 Cheryl Toussaint (Atoms TC)
10.6 Rhonda Fleming (Texas TC)	24.0 Una Morris (LATC)	54.5 Gail Fitzgerald (Atoms TC)
10.6 Pam Greene (Denver AS)		
	24.0 Adlin Clarke (Atoms TC)	54.7 Una Morris (LATC)
10.7 Kathy Smallwood (Un, Calif)	24.1 Esther Stroy (SITC)	54.7 Joan Pirie (Angels TC)
10.7 Laurie Barr (Ohio TC)	24.2 Nancy Benson (Phoenix F1)	54.8 Mable Fergerson (WC Jets)
10.7 Una Morris (LATC)	24.2 Diane Kummer (MDYF)	54.9 Nancy Benson (Phoenix Flyers)
10.7 Robyn Russell (Clev Rec)	24.2 Michelle McMillan (Atoms TC)	55.3 Jennifer Hughes (Aurora TC)
10.7 Judy Murphy (Tex Wom U) 10.4w	24.2 Kathy Lawson (Un, NH)	55.6 Beth Hutson (Ohio TC)
10.7 Orien Brown (Tex Sth)	24.2 Ann Coleman (Phil Hawks)	55.7 Esther Stroy (SITC)
10.7 Nora Carter (Alb OC)	24.2 Robyn Russell (Clev Rec)	55.8 Maeoper West (MDYF)
10.8 Donna Beckstrom (SCM)	24.3 Pat Johnson (Angels TC)	56.2 Diane Knight (Texas TC)
10.8 Mavis Laing (Phoenix TC)	24.3 Laurie Barr (Ohio TC)	56.2 Nancy Shafer (Wooster College)
10.8 Karen Buford (Motor City TC)	24.3* Kathy Smallwood (Un, Cal)	56.3 Nancy Mullen (Millbrae Lions)
10.8 Diane Knight (Texas TC) 10.7w	24.4 Jackie Thompson (MMissiles)	56.4 Jane Burnett (SITC)
10.8 Jill Thomas (Un, Missouri)	24.4 Pat Hawkins (Atoms TC)	56.4 Debbie Newing (Angels TC)
10.8 Katheryne Jones (MDYF) 10.5w	24.4 Judy Murphy (Texas TC)	56.5 LaBome (??)
10.9 Diane Hughes (Clev Rec)	24.4 Rhonda Fleming (Tex TC)	56.6 Francie Johnson (Michigammes)
10.9 Jackie Thompson (M.Missiles)	24.5 Donna Beckstrom (SCM)	56.6 Carol Hudson (Albuquerque OC)
• ,	24.5 Marilyn Rougely (Palm Sp)	56.7 Cardella Ingram (LaMott TC) 13y
10.9 Molly Hence (Alcorn A&M)	24.5 Linda Reynolds (Atoms TC)	56.7 Kim Koch (Ohio TC)
10.9 Debra Edwards (Worthing)	24.5 Kathy Guiney (Un. Mass)	56.8 Kathy Leineke (Ventura TC)
10.9 Debra Wedgeworth (Denver AS)	24.6 Mable Fergerson (WC Jets)	56.8 Ann Coleman (Phil Hawks)
10.9 Cathy Carroll (Un, Iowa)	24.7 Ann Christoff (Millbrae)	56.8 Laurie Barr (Ohio TC)
10.9 Alfreda Daniels (Det.Str) 10.7w	24.7 Lacey O'Neal (SITC)	56.8 Gail Jefferson (Ambler OC)
10.9 Pat Johnson (Angels TC)	24.7 Johanna Danos (SITC)	56.9 Jan Glotzer (Phoenix TC)
10.9 Charlene Branch (Texas Sth)	24.7 Linda Cordy (Atoms TC)	57.0 Darlene Green (Phoenix TC)
10.9 Linda Cordy (Atoms TC)	24.7 Orien Brown (Texas Sth)	57.0 Vikki Lind (Col. Pacers)
10.9 Nancy Benson (Phoenix Flyers)	24.7 Diane Hughes (Clev Rec)	57.0 Patty Cape (LB Comets)
10.9 Deani Goodman (Aurora TC)	24.7 Rhonda McManus (Tenn St)	57.0 Terry Hull (Knoxville TC)
10.9 Sharlene Johnson (Un, NJ)		57.0 Linda Wooten (SJ Cindergals)
		57.0 Johanna Danos (SITC)
), • • • • • • • • • • • • • • • • • • •
880 Yards (*=800m + 0.9)	1500 Meters	One Mile
	1 JOO NECEL B	
2:05.1 Cheryl Toussaint (Atoms TC)	4:17.3 Francie Larrieu (SJ Cindergals)	4:45.2 Doris Brown (Falcon TC)
	4:17.3 Francie Larrieu (SJ Cindergals) 4:17.3 Francie Johnson (Michigammes)	
2:05.3 Francie Johnson (Michigammes)	4:17.3 Francie Johnson (Michigammes)	4:47.5 Debbie Heald (La Mirada) 14y
2:05.3 Francie Johnson (Michigammes) 2:05.5 Terry Hull (Knoxville TC)	4:17.3 Francie Johnson (Michigammes) 4:24.3 Doris Brown (Falcon TC)	4:47.5 Debbie Heald (La Mirada) 14y 4:50.8 Francie Larrieu (SJ Cindergals)
2:05.3 Francie Johnson (Michigammes)	4:17.3 Francie Johnson (Michigammes)	4:47.5 Debbie Heald (La Mirada) 14y 4:50.8 Francie Larrieu (SJ Cindergals) 4:52.2 Maria Stearns (SMAA)
2:05.3 Francie Johnson (Michigammes) 2:05.5 Terry Hull (Knoxville TC) 2:06.5 Doris Brown (Falcon TC)	4:17.3 Francie Johnson (Michigammes) 4:24.3 Doris Brown (Falcon TC) 4:29.2 Trina Hosmer (Falcon TC)	4:47.5 Debbie Heald (La Mirada) 14y 4:50.8 Francie Larrieu (SJ Cindergals) 4:52.2 Maria Stearns (SMAA)
2:05.3 Francie Johnson (Michigammes) 2:05.5 Terry Hull (Knoxville TC) 2:06.5 Doris Brown (Falcon TC) 2:07.1* Francie Larrieu (SJ Cindergals	4:17.3 Francie Johnson (Michigammes) 4:24.3 Doris Brown (Falcon TC) 4:29.2 Trina Hosmer (Falcon TC) 4:30.0 Maria Stearns (SMAA)	4:47.5 Debbie Heald (La Mirada) 14y 4:50.8 Francie Larrieu (SJ Cindergals) 4:52.2 Maria Stearns (SMAA) 4:52.3 Vicki Foltz (Falcon TC)
2:05.3 Francie Johnson (Michigammes) 2:05.5 Terry Hull (Knoxville TC) 2:06.5 Doris Brown (Falcon TC) 2:07.1* Francie Larrieu (SJ Cindergals 2:08.2 Carol Hudson (Albuquerque OC)	4:17.3 Francie Johnson (Michigammes) 4:24.3 Doris Brown (Falcon TC) 4:29.2 Trina Hosmer (Falcon TC) 4:30.0 Maria Stearns (SMAA) 4:31.5 Kathy Gibbons (Un, Ariz)	4:47.5 Debbie Heald (La Mirada) 14y 4:50.8 Francie Larrieu (SJ Cindergals) 4:52.2 Maria Stearns (SMAA) 4:52.3 Vicki Foltz (Falcon TC) 4:54.0 Trina Hosmer (Falcon TC)
2:05.3 Francie Johnson (Michigammes) 2:05.5 Terry Hull (Knoxville TC) 2:06.5 Doris Brown (Falcon TC) 2:07.1* Francie Larrieu (SJ Cindergals 2:08.2 Carol Hudson (Albuquerque OC) 2:08.3 Cis Schafer (Millbrae Lions)	4:17.3 Francie Johnson (Michigammes) 4:24.3 Doris Brown (Falcon TC) 4:29.2 Trina Hosmer (Falcon TC) 4:30.0 Maria Stearns (SMAA)	4:47.5 Debbie Heald (La Mirada) 14y 4:50.8 Francie Larrieu (SJ Cindergals) 4:52.2 Maria Stearns (SMAA) 4:52.3 Vicki Foltz (Falcon TC) 4:54.0 Trina Hosmer (Falcon TC) 4:57.9 Nanette Torrey (SD Lancerettes)
2:05.3 Francie Johnson (Michigammes) 2:05.5 Terry Hull (Knoxville TC) 2:06.5 Doris Brown (Falcon TC) 2:07.1* Francie Larrieu (SJ Cindergals 2:08.2 Carol Hudson (Albuquerque OC) 2:08.3 Cis Schafer (Millbrae Lions)	4:17.3 Francie Johnson (Michigammes) 4:24.3 Doris Brown (Falcon TC) 4:29.2 Trina Hosmer (Falcon TC) 4:30.0 Maria Stearns (SMAA) 4:31.5 Kathy Gibbons (Un, Ariz) 4:32.4 Debbie Heald (La Mirada) 14y	4:47.5 Debbie Heald (La Mirada) 14y 4:50.8 Francie Larrieu (SJ Cindergals) 4:52.2 Maria Stearns (SMAA) 4:52.3 Vicki Foltz (Falcon TC) 4:54.0 Trina Hosmer (Falcon TC)
2:05.3 Francie Johnson (Michigammes) 2:05.5 Terry Hull (Knoxville TC) 2:06.5 Doris Brown (Falcon TC) 2:07.1* Francie Larrieu (SJ Cindergals 2:08.2 Carol Hudson (Albuquerque OC) 2:08.3 Cis Schafer (Millbrae Lions) 2:11.4 Nancy Shafer (Wooster College)	4:17.3 Francie Johnson (Michigammes) 4:24.3 Doris Brown (Falcon TC) 4:29.2 Trina Hosmer (Falcon TC) 4:30.0 Maria Stearns (SMAA) 4:31.5 Kathy Gibbons (Un, Ariz) 4:32.4 Debbie Heald (La Mirada) 14y 4:32.5 Cheryl Bridges (Wolverines)	4:47.5 Debbie Heald (La Mirada) 14y 4:50.8 Francie Larrieu (SJ Cindergals) 4:52.2 Maria Stearns (SMAA) 4:52.3 Vicki Foltz (Falcon TC) 4:54.0 Trina Hosmer (Falcon TC) 4:57.9 Nanette Torrey (SD Lancerettes) 4:58.1 Vicki Clark (Houston Astrobelles)
2:05.3 Francie Johnson (Michigammes) 2:05.5 Terry Hull (Knoxville TC) 2:06.5 Doris Brown (Falcon TC) 2:07.1* Francie Larrieu (SJ Cindergals 2:08.2 Carol Hudson (Albuquerque OC) 2:08.3 Cis Schafer (Millbrae Lions) 2:11.4 Nancy Shafer (Wooster College) 2:11.6 Patty Cape (LB Comets) 14y	4:17.3 Francie Johnson (Michigammes) 4:24.3 Doris Brown (Falcon TC) 4:29.2 Trina Hosmer (Falcon TC) 4:30.0 Maria Stearns (SMAA) 4:31.5 Kathy Gibbons (Un, Ariz) 4:32.4 Debbie Heald (La Mirada) 14y 4:32.5 Cheryl Bridges (Wolverines) 4:38.3 Vicki Foltz (Falcon TC)	4:47.5 Debbie Heald (La Mirada) 14y 4:50.8 Francie Larrieu (SJ Cindergals) 4:52.2 Maria Stearns (SMAA) 4:52.3 Vicki Foltz (Falcon TC) 4:54.0 Trina Hosmer (Falcon TC) 4:57.9 Nanette Torrey (SD Lancerettes) 4:58.1 Vicki Clark (Houston Astrobelles) 4:59.6 Robin Evans (Manilla TC, Iowa)
2:05.3 Francie Johnson (Michigammes) 2:05.5 Terry Hull (Knoxville TC) 2:06.5 Doris Brown (Falcon TC) 2:07.1* Francie Larrieu (SJ Cindergals 2:08.2 Carol Hudson (Albuquerque OC) 2:08.3 Cis Schafer (Millbrae Lions) 2:11.4 Nancy Shafer (Wooster College) 2:11.6 Patty Cape (LB Comets) 14y 2:11.9 Shelly Marshall (Atoms TC)	4:17.3 Francie Johnson (Michigammes) 4:24.3 Doris Brown (Falcon TC) 4:29.2 Trina Hosmer (Falcon TC) 4:30.0 Maria Stearns (SMAA) 4:31.5 Kathy Gibbons (Un, Ariz) 4:32.4 Debbie Heald (La Mirada) 14y 4:32.5 Cheryl Bridges (Wolverines) 4:38.3 Vicki Foltz (Falcon TC) 4:39.1 Robin Evans (Manilla TC)	4:47.5 Debbie Heald (La Mirada) 14y 4:50.8 Francie Larrieu (SJ Cindergals) 4:52.2 Maria Stearns (SMAA) 4:52.3 Vicki Foltz (Falcon TC) 4:54.0 Trina Hosmer (Falcon TC) 4:57.9 Nanette Torrey (SD Lancerettes) 4:58.1 Vicki Clark (Houston Astrobelles) 4:59.6 Robin Evans (Manilla TC, Iowa) 5:00.8 Vickie Eberly (Millbrae Lions)
2:05.3 Francie Johnson (Michigammes) 2:05.5 Terry Hull (Knoxville TC) 2:06.5 Doris Brown (Falcon TC) 2:07.1* Francie Larrieu (SJ Cindergals 2:08.2 Carol Hudson (Albuquerque OC) 2:08.3 Cis Schafer (Millbrae Lions) 2:11.4 Nancy Shafer (Wooster College) 2:11.6 Patty Cape (LB Comets) 14y	4:17.3 Francie Johnson (Michigammes) 4:24.3 Doris Brown (Falcon TC) 4:29.2 Trina Hosmer (Falcon TC) 4:30.0 Maria Stearns (SMAA) 4:31.5 Kathy Gibbons (Un, Ariz) 4:32.4 Debbie Heald (La Mirada) 14y 4:32.5 Cheryl Bridges (Wolverines) 4:38.3 Vicki Foltz (Falcon TC)	4:47.5 Debbie Heald (La Mirada) 14y 4:50.8 Francie Larrieu (SJ Cindergals) 4:52.2 Maria Stearns (SMAA) 4:52.3 Vicki Foltz (Falcon TC) 4:54.0 Trina Hosmer (Falcon TC) 4:57.9 Nanette Torrey (SD Lancerettes) 4:58.1 Vicki Clark (Houston Astrobelles) 4:59.6 Robin Evans (Manilla TC, Iowa) 5:00.8 Vickie Eberly (Millbrae Lions) 5:02.3 Ellen Cornish (Frederick TFC)
2:05.3 Francie Johnson (Michigammes) 2:05.5 Terry Hull (Knoxville TC) 2:06.5 Doris Brown (Falcon TC) 2:07.1* Francie Larrieu (SJ Cindergals 2:08.2 Carol Hudson (Albuquerque OC) 2:08.3 Cis Schafer (Millbrae Lions) 2:11.4 Nancy Shafer (Wooster College) 2:11.6 Patty Cape (LB Comets) 14y 2:11.9 Shelly Marshall (Atoms TC) 2:12.0 Barbara Lawson (Col. Pacers)	4:17.3 Francie Johnson (Michigammes) 4:24.3 Doris Brown (Falcon TC) 4:29.2 Trina Hosmer (Falcon TC) 4:30.0 Maria Stearns (SMAA) 4:31.5 Kathy Gibbons (Un, Ariz) 4:32.4 Debbie Heald (La Mirada) 14y 4:32.5 Cheryl Bridges (Wolverines) 4:38.3 Vicki Foltz (Falcon TC) 4:39.1 Robin Evans (Manilla TC) 4:40.0 Eileen Claugus (Wills Sp)	4:47.5 Debbie Heald (La Mirada) 14y 4:50.8 Francie Larrieu (SJ Cindergals) 4:52.2 Maria Stearns (SMAA) 4:52.3 Vicki Foltz (Falcon TC) 4:54.0 Trina Hosmer (Falcon TC) 4:57.9 Nanette Torrey (SD Lancerettes) 4:58.1 Vicki Clark (Houston Astrobelles) 4:59.6 Robin Evans (Manilla TC, Iowa) 5:00.8 Vickie Eberly (Millbrae Lions) 5:02.3 Ellen Cornish (Frederick TFC)
2:05.3 Francie Johnson (Michigammes) 2:05.5 Terry Hull (Knoxville TC) 2:06.5 Doris Brown (Falcon TC) 2:07.1* Francie Larrieu (SJ Cindergals 2:08.2 Carol Hudson (Albuquerque OC) 2:08.3 Cis Schafer (Millbrae Lions) 2:11.4 Nancy Shafer (Wooster College) 2:11.6 Patty Cape (LB Comets) 14y 2:11.9 Shelly Marshall (Atoms TC) 2:12.0 Barbara Lawson (Col. Pacers) 2:12.0 Anne Gallaher (Phoenix TC)	4:17.3 Francie Johnson (Michigammes) 4:24.3 Doris Brown (Falcon TC) 4:29.2 Trina Hosmer (Falcon TC) 4:30.0 Maria Stearns (SMAA) 4:31.5 Kathy Gibbons (Un, Ariz) 4:32.4 Debbie Heald (La Mirada) 14y 4:32.5 Cheryl Bridges (Wolverines) 4:38.3 Vicki Foltz (Falcon TC) 4:39.1 Robin Evans (Manilla TC) 4:40.0 Eileen Claugus (Wills Sp) 4:41.3 Linda McCain (Millbrae Lions)	4:47.5 Debbie Heald (La Mirada) 14y 4:50.8 Francie Larrieu (SJ Cindergals) 4:52.2 Maria Stearns (SMAA) 4:52.3 Vicki Foltz (Falcon TC) 4:54.0 Trina Hosmer (Falcon TC) 4:57.9 Nanette Torrey (SD Lancerettes) 4:58.1 Vicki Clark (Houston Astrobelles) 8:00.8 Vickie Eberly (Millbrae Lions) 5:02.3 Ellen Cornish (Frederick TFC) 5:02.7 Barbara Lawson (Col. Pacers)
2:05.3 Francie Johnson (Michigammes) 2:05.5 Terry Hull (Knoxville TC) 2:06.5 Doris Brown (Falcon TC) 2:07.1* Francie Larrieu (SJ Cindergals 2:08.2 Carol Hudson (Albuquerque OC) 2:08.3 Cis Schafer (Millbrae Lions) 2:11.4 Nancy Shafer (Wooster College) 2:11.6 Patty Cape (LB Comets) 14y 2:11.9 Shelly Marshall (Atoms TC) 2:12.0 Barbara Lawson (Col. Pacers) 2:12.0 Donna Ten Eyck (Col. Pacers)	4:17.3 Francie Johnson (Michigammes) 4:24.3 Doris Brown (Falcon TC) 4:29.2 Trina Hosmer (Falcon TC) 4:30.0 Maria Stearns (SMAA) 4:31.5 Kathy Gibbons (Un, Ariz) 4:32.4 Debbie Heald (La Mirada) 14y 4:32.5 Cheryl Bridges (Wolverines) 4:38.3 Vicki Foltz (Falcon TC) 4:39.1 Robin Evans (Manilla TC) 4:40.0 Eileen Claugus (Wills Sp) 4:41.3 Linda McCain (Millbrae Lions) 4:42.3 Carol Frederick (Michigammes)	4:47.5 Debbie Heald (La Mirada) 14y 4:50.8 Francie Larrieu (SJ Cindergals) 4:52.2 Maria Stearns (SMAA) 4:52.3 Vicki Foltz (Falcon TC) 4:54.0 Trina Hosmer (Falcon TC) 4:57.9 Nanette Torrey (SD Lancerettes) 4:58.1 Vicki Clark (Houston Astrobelles) 4:59.6 Robin Evans (Manilla TC, Iowa) 5:00.8 Vickie Eberly (Millbrae Lions) 5:02.3 Ellen Cornish (Frederick TFC) 5:02.7 Barbara Lawson (Col. Pacers) 5:03.6 Cheryl Bridges (Wolverines)
2:05.3 Francie Johnson (Michigammes) 2:05.5 Terry Hull (Knoxville TC) 2:06.5 Doris Brown (Falcon TC) 2:07.1* Francie Larrieu (SJ Cindergals 2:08.2 Carol Hudson (Albuquerque OC) 2:08.3 Cis Schafer (Millbrae Lions) 2:11.4 Nancy Shafer (Wooster College) 2:11.6 Patty Cape (LB Comets) 14y 2:11.9 Shelly Marshall (Atoms TC) 2:12.0 Barbara Lawson (Col. Pacers) 2:12.0 Anne Gallaher (Phoenix TC) 2:12.0 Donna Ten Eyck (Col. Pacers) 2:12.3 Kathy Gibbons (Phoenix Fly)	4:17.3 Francie Johnson (Michigammes) 4:24.3 Doris Brown (Falcon TC) 4:29.2 Trina Hosmer (Falcon TC) 4:30.0 Maria Stearns (SMAA) 4:31.5 Kathy Gibbons (Un, Ariz) 4:32.4 Debbie Heald (La Mirada) 14y 4:32.5 Cheryl Bridges (Wolverines) 4:38.3 Vicki Foltz (Falcon TC) 4:39.1 Robin Evans (Manilla TC) 4:40.0 Eileen Claugus (Wills Sp) 4:41.3 Linda McCain (Millbrae Lions) 4:42.3 Nancy Main (Falcon TC)	4:47.5 Debbie Heald (La Mirada) 14y 4:50.8 Francie Larrieu (SJ Cindergals) 4:52.2 Maria Stearns (SMAA) 4:52.3 Vicki Foltz (Falcon TC) 4:54.0 Trina Hosmer (Falcon TC) 4:57.9 Nanette Torrey (SD Lancerettes) 4:58.1 Vicki Clark (Houston Astrobelles) 4:59.6 Robin Evans (Manilla TC, Iowa) 5:00.8 Vickie Eberly (Millbrae Lions) 5:02.3 Ellen Cornish (Frederick TFC) 5:02.7 Barbara Lawson (Col. Pacers) 5:03.6 Cheryl Bridges (Wolverines) 5:03.9 Kathy Gibbons (Phoenix Flyers)
2:05.3 Francie Johnson (Michigammes) 2:05.5 Terry Hull (Knoxville TC) 2:06.5 Doris Brown (Falcon TC) 2:07.1* Francie Larrieu (SJ Cindergals 2:08.2 Carol Hudson (Albuquerque OC) 2:08.3 Cis Schafer (Millbrae Lions) 2:11.4 Nancy Shafer (Wooster College) 2:11.6 Patty Cape (LB Comets) 14y 2:11.9 Shelly Marshall (Atoms TC) 2:12.0 Barbara Lawson (Col. Pacers) 2:12.0 Donna Ten Eyck (Col. Pacers)	4:17.3 Francie Johnson (Michigammes) 4:24.3 Doris Brown (Falcon TC) 4:29.2 Trina Hosmer (Falcon TC) 4:30.0 Maria Stearns (SMAA) 4:31.5 Kathy Gibbons (Un, Ariz) 4:32.5 Debbie Heald (La Mirada) 14y 4:32.5 Cheryl Bridges (Wolverines) 4:38.3 Vicki Foltz (Falcon TC) 4:39.1 Robin Evans (Manilla TC) 4:40.0 Eileen Claugus (Wills Sp) 4:41.3 Linda McCain (Milbrae Lions) 4:42.3 Carol Frederick (Michigammes) 4:42.3 Nancy Main (Falcon TC) 4:44.0 Shelley Marshall (Atoms TC)	4:47.5 Debbie Heald (La Mirada) 14y 4:50.8 Francie Larrieu (SJ Cindergals) 4:52.2 Maria Stearns (SMAA) 4:52.3 Vicki Foltz (Falcon TC) 4:54.0 Trina Hosmer (Falcon TC) 4:57.9 Nanette Torrey (SD Lancerettes) 4:58.1 Vicki Clark (Houston Astrobelles) 4:59.6 Robin Evans (Manilla TC, Iowa) 5:00.8 Vickie Eberly (Millbrae Lions) 5:02.3 Ellen Cornish (Frederick TFC) 5:02.7 Barbara Lawson (Col. Pacers) 5:03.6 Cheryl Bridges (Wolverines) 5:05.9 Kathy Gibbons (Phoenix Flyers) 5:04.8 Debbie Johnson (Rialto RR) 13y
2:05.3 Francie Johnson (Michigammes) 2:05.5 Terry Hull (Knoxville TC) 2:06.5 Doris Brown (Falcon TC) 2:07.1* Francie Larrieu (SJ Cindergals 2:08.2 Carol Hudson (Albuquerque OC) 2:08.3 Cis Schafer (Millbrae Lions) 2:11.4 Nancy Shafer (Wooster College) 2:11.6 Patty Cape (LB Comets) 14y 2:11.9 Shelly Marshall (Atoms TC) 2:12.0 Barbara Lawson (Col. Pacers) 2:12.0 Donna Ten Eyck (Col. Pacers) 2:12.3 Kathy Gibbons (Phoenix Fly) 2:12.3 Marilyn Bastian (PAL)	4:17.3 Francie Johnson (Michigammes) 4:24.3 Doris Brown (Falcon TC) 4:29.2 Trina Hosmer (Falcon TC) 4:30.0 Maria Stearns (SMAA) 4:31.5 Kathy Gibbons (Un, Ariz) 4:32.5 Debbie Heald (La Mirada) 14y 4:32.5 Cheryl Bridges (Wolverines) 4:38.3 Vicki Foltz (Falcon TC) 4:39.1 Robin Evans (Manilla TC) 4:40.0 Eileen Claugus (Wills Sp) 4:41.3 Linda McCain (Milbrae Lions) 4:42.3 Carol Frederick (Michigammes) 4:42.3 Nancy Main (Falcon TC) 4:44.0 Shelley Marshall (Atoms TC)	4:47.5 Debbie Heald (La Mirada) 14y 4:50.8 Francie Larrieu (SJ Cindergals) 4:52.2 Maria Stearns (SMAA) 4:52.3 Vicki Foltz (Falcon TC) 4:54.0 Trina Hosmer (Falcon TC) 4:57.9 Nanette Torrey (SD Lancerettes) 4:58.1 Vicki Clark (Houston Astrobelles) 4:59.6 Robin Evans (Manilla TC, Iowa) 5:00.8 Vickie Eberly (Millbrae Lions) 5:02.3 Ellen Cornish (Frederick TFC) 5:02.7 Barbara Lawson (Col. Pacers) 5:03.6 Cheryl Bridges (Wolverines) 5:05.9 Kathy Gibbons (Phoenix Flyers) 5:04.8 Debbie Johnson (Rialto RR) 13y
2:05.3 Francie Johnson (Michigammes) 2:05.5 Terry Hull (Knoxville TC) 2:06.5 Doris Brown (Falcon TC) 2:07.1* Francie Larrieu (SJ Cindergals 2:08.2 Carol Hudson (Albuquerque OC) 2:08.3 Cis Schafer (Millbrae Lions) 2:11.4 Nancy Shafer (Wooster College) 2:11.6 Patty Cape (LB Comets) 14y 2:11.9 Shelly Marshall (Atoms TC) 2:12.0 Barbara Lawson (Col. Pacers) 2:12.0 Anne Gallaher (Phoenix TC) 2:12.0 Donna Ten Eyck (Col. Pacers) 2:12.3 Kathy Gibbons (Phoenix Fly) 2:12.4 Theresa Rulison (Wolverines)	4:17.3 Francie Johnson (Michigammes) 4:24.3 Doris Brown (Falcon TC) 4:29.2 Trina Hosmer (Falcon TC) 4:30.0 Maria Stearns (SMAA) 4:31.5 Kathy Gibbons (Un, Ariz) 4:32.4 Debbie Heald (La Mirada) 14y 4:32.5 Cheryl Bridges (Wolverines) 4:38.3 Vicki Foltz (Falcon TC) 4:39.1 Robin Evans (Manilla TC) 4:40.0 Eileen Claugus (Wills Sp) 4:41.3 Linda McCain (Millbrae Lions) 4:42.3 Carol Frederick (Michigammes) 4:42.3 Nancy Main (Falcon TC) 4:44.0 Shelley Marshall (Atoms TC) 4:44.2 Sandy Langan (Wills Spikettes)	4:47.5 Debbie Heald (La Mirada) 14y 4:50.8 Francie Larrieu (SJ Cindergals) 4:52.2 Maria Stearns (SMAA) 4:52.3 Vicki Foltz (Falcon TC) 4:54.0 Trina Hosmer (Falcon TC) 4:57.9 Nanette Torrey (SD Lancerettes) 4:58.1 Vicki Clark (Houston Astrobelles) 4:59.6 Robin Evans (Manilla TC, Iowa) 5:00.8 Vickie Eberly (Millbrae Lions) 5:02.3 Ellen Cornish (Frederick TFC) 5:02.7 Barbara Lawson (Col. Pacers) 5:03.6 Cheryl Bridges (Wolverines) 5:03.9 Kathy Gibbons (Phoenix Flyers) 5:04.8 Debbie Johnson (Rialto RR) 13y 5:06.0 Eileen Claugus (Wills Spikettes)
2:05.3 Francie Johnson (Michigammes) 2:05.5 Terry Hull (Knoxville TC) 2:06.5 Doris Brown (Falcon TC) 2:07.1* Francie Larrieu (SJ Cindergals 2:08.2 Carol Hudson (Albuquerque OC) 2:08.3 Cis Schafer (Millbrae Lions) 2:11.4 Nancy Shafer (Wooster College) 2:11.6 Patty Cape (LB Comets) 14y 2:11.9 Shelly Marshall (Atoms TC) 2:12.0 Barbara Lawson (Col. Pacers) 2:12.0 Anne Gallaher (Phoenix TC) 2:12.0 Donna Ten Eyck (Col. Pacers) 2:12.3 Kathy Gibbons (Phoenix Fly) 2:12.4 Theresa Rulison (Wolverines) 2:12.6 Linda McCain (Millbrae Lions)	4:17.3 Francie Johnson (Michigammes) 4:24.3 Doris Brown (Falcon TC) 4:29.2 Trina Hosmer (Falcon TC) 4:30.0 Maria Stearns (SMAA) 4:31.5 Kathy Gibbons (Un, Ariz) 4:32.4 Debbie Heald (La Mirada) 14y 4:32.5 Cheryl Bridges (Wolverines) 4:38.3 Vicki Foltz (Falcon TC) 4:39.1 Robin Evans (Manilla TC) 4:40.0 Eileen Claugus (Wills Sp) 4:41.3 Linda McCain (Millbrae Lions) 4:42.3 Carol Frederick (Michigammes) 4:42.3 Nancy Main (Falcon TC) 4:44.0 Shelley Marshall (Atoms TC) 4:44.2 Sandy Langan (Wills Spikettes) 4:44.8 Teri Anderson (Topeka CC)	4:47.5 Debbie Heald (La Mirada) 14y 4:50.8 Francie Larrieu (SJ Cindergals) 4:52.2 Maria Stearns (SMAA) 4:52.3 Vicki Foltz (Falcon TC) 4:54.0 Trina Hosmer (Falcon TC) 4:57.9 Nanette Torrey (SD Lancerettes) 4:58.1 Vicki Clark (Houston Astrobelles) 4:59.6 Robin Evans (Manilla TC, Iowa) 5:00.8 Vickie Eberly (Millbrae Lions) 5:02.7 Barbara Lawson (Col. Pacers) 5:02.7 Barbara Lawson (Col. Pacers) 5:03.6 Cheryl Bridges (Wolverines) 5:05.9 Kathy Gibbons (Phoenix Flyers) 5:04.8 Debbie Johnson (Rialto RR) 13y 5:06.0 Eileen Claugus (Wills Spikettes) 5:06.4 Pam Jewell (LB Comets)
2:05.3 Francie Johnson (Michigammes) 2:05.5 Terry Hull (Knoxville TC) 2:06.5 Doris Brown (Falcon TC) 2:07.1* Francie Larrieu (SJ Cindergals 2:08.2 Carol Hudson (Albuquerque OC) 2:08.3 Cis Schafer (Millbrae Lions) 2:11.4 Nancy Shafer (Wooster College) 2:11.6 Patty Cape (LB Comets) 14y 2:11.9 Shelly Marshall (Atoms TC) 2:12.0 Barbara Lawson (Col. Pacers) 2:12.0 Anne Gallaher (Phoenix TC) 2:12.0 Donna Ten Eyck (Col. Pacers) 2:12.3 Kathy Gibbons (Phoenix Fly) 2:12.4 Theresa Rulison (Wolverines)	4:17.3 Francie Johnson (Michigammes) 4:24.3 Doris Brown (Falcon TC) 4:29.2 Trina Hosmer (Falcon TC) 4:30.0 Maria Stearns (SMAA) 4:31.5 Kathy Gibbons (Un, Ariz) 4:32.4 Debbie Heald (La Mirada) 14y 4:32.5 Cheryl Bridges (Wolverines) 4:38.3 Vicki Foltz (Falcon TC) 4:39.1 Robin Evans (Manilla TC) 4:40.0 Eileen Claugus (Wills Sp) 4:41.3 Linda McCain (Millbrae Lions) 4:42.3 Nancy Main (Falcon TC) 4:44.0 Shelley Marshall (Atoms TC) 4:44.0 Sandy Langan (Wills Spikettes) 4:44.8 Teri Anderson (Topeka CC) 4:45.0 Sue Parks (Wolverines)	4:47.5 Debbie Heald (La Mirada) 14y 4:50.8 Francie Larrieu (SJ Cindergals) 4:52.2 Maria Stearns (SMAA) 4:52.3 Vicki Foltz (Falcon TC) 4:54.0 Trina Hosmer (Falcon TC) 4:57.9 Nanette Torrey (SD Lancerettes) 4:58.1 Vicki Clark (Houston Astrobelles) 8:00.8 Vickie Eberly (Millbrae Lions) 5:00.8 Vickie Eberly (Millbrae Lions) 5:02.7 Barbara Lawson (Col. Pacers) 5:03.6 Cheryl Bridges (Wolverines) 5:03.9 Kathy Gibbons (Phoenix Flyers) 5:04.8 Debbie Johnson (Rialto RR) 13y 5:06.0 Eileen Claugus (Wills Spikettes) 5:06.4 Pam Jewell (LB Comets) 5:06.6 Jackie Dixon (SJ Cindergals)
2:05.3 Francie Johnson (Michigammes) 2:05.5 Terry Hull (Knoxville TC) 2:06.5 Doris Brown (Falcon TC) 2:07.1* Francie Larrieu (SJ Cindergals 2:08.2 Carol Hudson (Albuquerque OC) 2:08.3 Cis Schafer (Millbrae Lions) 2:11.4 Nancy Shafer (Wooster College) 2:11.6 Patty Cape (IB Comets) 14y 2:11.9 Shelly Marshall (Atoms TC) 2:12.0 Barbara Lawson (Col. Pacers) 2:12.0 Anne Gallaher (Phoenix TC) 2:12.0 Donna Ten Eyck (Col. Pacers) 2:12.3 Kathy Gibbons (Phoenix Fly) 2:12.4 Theresa Rulison (Wolverines) 2:12.6 Linda McCain (Millbrae Lions) 2:13.0 Liane Swegle (Seattle Dynam)	4:17.3 Francie Johnson (Michigammes) 4:24.3 Doris Brown (Falcon TC) 4:29.2 Trina Hosmer (Falcon TC) 4:30.0 Maria Stearns (SMAA) 4:31.5 Kathy Gibbons (Un, Ariz) 4:32.4 Debbie Heald (La Mirada) 14y 4:32.5 Cheryl Bridges (Wolverines) 4:38.3 Vicki Foltz (Falcon TC) 4:39.1 Robin Evans (Manilla TC) 4:40.0 Eileen Claugus (Wills Sp) 4:41.3 Linda McCain (Millbrae Lions) 4:42.3 Carol Frederick (Michigammes) 4:42.3 Nancy Main (Falcon TC) 4:44.0 Shelley Marshall (Atoms TC) 4:44.2 Sandy Langan (Wills Spikettes) 4:44.8 Teri Anderson (Topeka CC)	4:47.5 Debbie Heald (La Mirada) 14y 4:50.8 Francie Larrieu (SJ Cindergals) 4:52.2 Maria Stearns (SMAA) 4:52.3 Vicki Foltz (Falcon TC) 4:54.0 Trina Hosmer (Falcon TC) 4:57.9 Nanette Torrey (SD Lancerettes) 4:58.1 Vicki Clark (Houston Astrobelles) 4:59.6 Robin Evans (Manilla TC, Iowa) 5:00.8 Vickie Eberly (Millbrae Lions) 5:02.7 Barbara Lawson (Col. Pacers) 5:02.7 Barbara Lawson (Col. Pacers) 5:03.6 Cheryl Bridges (Wolverines) 5:05.9 Kathy Gibbons (Phoenix Flyers) 5:04.8 Debbie Johnson (Rialto RR) 13y 5:06.0 Eileen Claugus (Wills Spikettes) 5:06.4 Pam Jewell (LB Comets)
2:05.3 Francie Johnson (Michigammes) 2:05.5 Terry Hull (Knoxville TC) 2:06.5 Doris Brown (Falcon TC) 2:07.1* Francie Larrieu (SJ Cindergals 2:08.2 Carol Hudson (Albuquerque OC) 2:08.3 Cis Schafer (Millbrae Lions) 2:11.4 Nancy Shafer (Wooster College) 2:11.6 Patty Cape (LB Comets) 14y 2:11.9 Shelly Marshall (Atoms TC) 2:12.0 Barbara Lawson (Col. Pacers) 2:12.0 Anne Gallaher (Phoenix TC) 2:12.0 Donna Ten Eyck (Col. Pacers) 2:12.3 Kathy Gibbons (Phoenix Fly) 2:12.4 Theresa Rulison (Wolverines) 2:12.4 Theresa Rulison (Wolverines) 2:13.0 Liane Swegle (Seattle Dynam) 2:13.2 Kim Miller (San Leandro TC)	4:17.3 Francie Johnson (Michigammes) 4:24.3 Doris Brown (Falcon TC) 4:29.2 Trina Hosmer (Falcon TC) 4:30.0 Maria Stearns (SMAA) 4:31.5 Kathy Gibbons (Un, Ariz) 4:32.4 Debbie Heald (La Mirada) 14y 4:32.5 Cheryl Bridges (Wolverines) 4:38.3 Vicki Foltz (Falcon TC) 4:39.1 Robin Evans (Manilla TC) 4:40.0 Eileen Claugus (Wills Sp) 4:41.3 Linda McCain (Millbrae Lions) 4:42.3 Carol Frederick (Michigammes) 4:42.3 Nancy Main (Falcon TC) 4:44.0 Shelley Marshall (Atoms TC) 4:44.2 Sandy Langan (Wills Spikettes) 4:44.8 Teri Anderson (Topeka CC) 4:45.0 Sue Parks (Wolverines) 4:45.3 Beth Bonner (Un)	4:47.5 Debbie Heald (La Mirada) 14y 4:50.8 Francie Larrieu (SJ Cindergals) 4:52.2 Maria Stearns (SMAA) 4:52.3 Vicki Foltz (Falcon TC) 4:54.0 Trina Hosmer (Falcon TC) 4:57.9 Nanette Torrey (SD Lancerettes) 4:58.1 Vicki Clark (Houston Astrobelles) 4:59.6 Robin Evans (Manilla TC, Iowa) 5:00.8 Vickie Eberly (Millbrae Lions) 5:02.3 Ellen Cornish (Frederick TFC) 5:02.7 Barbara Lawson (Col. Pacers) 5:03.6 Cheryl Bridges (Wolverines) 5:03.9 Kathy Gibbons (Phoenix Flyers) 5:04.8 Debbie Johnson (Rialto RR) 13y 5:06.0 Eileen Claugus (Wills Spikettes) 5:06.4 Pam Jewell (LB Comets) 5:06.6 Jackie Dixon (SJ Cindergals) 5:07.2 Linda McCain (Millbrae Lions)
2:05.3 Francie Johnson (Michigammes) 2:05.5 Terry Hull (Knoxville TC) 2:06.5 Doris Brown (Falcon TC) 2:07.1* Francie Larrieu (SJ Cindergals 2:08.2 Carol Hudson (Albuquerque OC) 2:08.3 Cis Schafer (Millbrae Lions) 2:11.4 Nancy Shafer (Wooster College) 2:11.6 Patty Cape (IB Comets) 14y 2:11.9 Shelly Marshall (Atoms TC) 2:12.0 Barbara Lawson (Col. Pacers) 2:12.0 Anne Gallaher (Phoenix TC) 2:12.0 Donna Ten Eyck (Col. Pacers) 2:12.3 Kathy Gibbons (Phoenix Fly) 2:12.4 Theresa Rulison (Wolverines) 2:12.4 Theresa Rulison (Wolverines) 2:13.0 Liane Swegle (Seattle Dynam) 2:13.2 Kim Miller (San Leandro TC) 2:13.4 Nancy Mullen (Millbrae Lions)	4:17.3 Francie Johnson (Michigammes) 4:24.3 Doris Brown (Falcon TC) 4:29.2 Trina Hosmer (Falcon TC) 4:30.0 Maria Stearns (SMAA) 4:31.5 Kathy Gibbons (Un, Ariz) 4:32.4 Debbie Heald (La Mirada) 14y 4:32.5 Cheryl Bridges (Wolverines) 4:38.3 Vicki Foltz (Falcon TC) 4:39.1 Robin Evans (Manilla TC) 4:40.0 Eileen Claugus (Wills Sp) 4:41.3 Linda McCain (Millbrae Lions) 4:42.3 Carol Frederick (Michigammes) 4:42.3 Nancy Main (Falcon TC) 4:44.0 Shelley Marshall (Atoms TC) 4:44.0 Shelley Marshall (Atoms TC) 4:44.5 Teri Anderson (Topeka CC) 4:45.0 Sue Parks (Wolverines) 4:45.3 Beth Bonner (Un) 4:45.4 Barbara Lawson (Col. Pacers)	4:47.5 Debbie Heald (La Mirada) 14y 4:50.8 Francie Larrieu (SJ Cindergals) 4:52.2 Maria Stearns (SMAA) 4:52.3 Vicki Foltz (Falcon TC) 4:54.0 Trina Hosmer (Falcon TC) 4:57.9 Nanette Torrey (SD Lancerettes) 4:58.1 Vicki Clark (Houston Astrobelles) 4:59.6 Robin Evans (Manilla TC, Iowa) 5:00.8 Vickie Eberly (Millbrae Lions) 5:02.3 Ellen Cornish (Frederick TFC) 5:02.7 Barbara Lawson (Col. Pacers) 5:03.6 Cheryl Bridges (Wolverines) 5:03.9 Kathy Gibbons (Phoenix Flyers) 5:04.8 Debbie Johnson (Rialto RR) 13y 5:06.0 Eileen Claugus (Wills Spikettes) 5:06.4 Pam Jewell (LB Comets) 5:06.5 Jackie Dixon (SJ Cindergals) 5:07.2 Linda McCain (Millbrae Lions) 5:07.2 Judy Graham (LATC)
2:05.3 Francie Johnson (Michigammes) 2:05.5 Terry Hull (Knoxville TC) 2:06.5 Doris Brown (Falcon TC) 2:07.1* Francie Larrieu (SJ Cindergals 2:08.2 Carol Hudson (Albuquerque OC) 2:08.3 Cis Schafer (Millbrae Lions) 2:11.4 Nancy Shafer (Wooster College) 2:11.6 Patty Cape (LB Comets) 14y 2:11.9 Shelly Marshall (Atoms TC) 2:12.0 Barbara Lawson (Col. Pacers) 2:12.0 Anne Gallaher (Phoenix TC) 2:12.0 Donna Ten Eyck (Col. Pacers) 2:12.3 Kathy Gibbons (Phoenix Fly) 2:12.4 Theresa Rulison (Wolverines) 2:12.4 Theresa Rulison (Wolverines) 2:13.0 Liane Swegle (Seattle Dynam) 2:13.1 Kim Miller (San Leandro TC) 2:13.4 Nancy Mullen (Millbrae Lions) 2:14.0 Jane Mauch (Wills Spikettes)	4:17.3 Francie Johnson (Michigammes) 4:24.3 Doris Brown (Falcon TC) 4:29.2 Trina Hosmer (Falcon TC) 4:30.0 Maria Stearns (SMAA) 4:31.5 Kathy Gibbons (Un, Ariz) 4:32.4 Debbie Heald (La Mirada) 14y 4:32.5 Cheryl Bridges (Wolverines) 4:38.3 Vicki Foltz (Falcon TC) 4:39.1 Robin Evans (Manilla TC) 4:40.0 Eileen Claugus (Wills Sp) 4:41.3 Linda McCain (Millbrae Lions) 4:42.3 Carol Frederick (Michigammes) 4:42.3 Nancy Main (Falcon TC) 4:44.0 Shelley Marshall (Atoms TC) 4:44.0 Sandy Langan (Wills Spikettes) 4:44.8 Teri Anderson (Topeka CC) 4:45.0 Sue Parks (Wolverines) 4:45.3 Beth Bonner (Un) 4:45.4 Barbara Lawson (Col. Pacers) 4:47.3 Anita Scandura (Suffolk AC)	4:47.5 Debbie Heald (La Mirada) 14y 4:50.8 Francie Larrieu (SJ Cindergals) 4:52.2 Maria Stearns (SMAA) 4:52.3 Vicki Foltz (Falcon TC) 4:54.0 Trina Hosmer (Falcon TC) 4:57.9 Nanette Torrey (SD Lancerettes) 4:58.1 Vicki Clark (Houston Astrobelles) 4:59.6 Robin Evans (Manilla TC, Iowa) 5:00.8 Vickie Eberly (Millbrae Lions) 5:02.3 Ellen Cornish (Frederick TFC) 5:02.7 Barbara Lawson (Col. Pacers) 5:03.6 Cheryl Bridges (Wolverines) 5:03.9 Kathy Gibbons (Phoenix Flyers) 5:04.8 Debbie Johnson (Rialto RR) 13y 5:06.0 Eileen Claugus (Wills Spikettes) 5:06.4 Pam Jewell (LB Comets) 5:06.5 Jackie Dixon (SJ Cindergals) 5:07.2 Judy Graham (LATC) 5:07.9 Sandy Langan (Wills Spikettes)
2:05.3 Francie Johnson (Michigammes) 2:05.5 Terry Hull (Knoxville TC) 2:06.5 Doris Brown (Falcon TC) 2:07.1* Francie Larrieu (SJ Cindergals 2:08.2 Carol Hudson (Albuquerque OC) 2:08.3 Cis Schafer (Millbrae Lions) 2:11.4 Nancy Shafer (Wooster College) 2:11.6 Patty Cape (LB Comets) 14y 2:11.9 Shelly Marshall (Atoms TC) 2:12.0 Barbara Lawson (Col. Pacers) 2:12.0 Anne Gallaher (Phoenix TC) 2:12.0 Donna Ten Eyck (Col. Pacers) 2:12.3 Kathy Gibbons (Phoenix Fly) 2:12.4 Theresa Rulison (Wolverines) 2:12.4 Theresa Rulison (Wolverines) 2:13.0 Liane Swegle (Seattle Dynam) 2:13.1 Kim Miller (San Leandro TC) 2:13.4 Nancy Mullen (Millbrae Lions) 2:14.0 Jane Mauch (Wills Spikettes)	4:17.3 Francie Johnson (Michigammes) 4:24.3 Doris Brown (Falcon TC) 4:29.2 Trina Hosmer (Falcon TC) 4:30.0 Maria Stearns (SMAA) 4:31.5 Kathy Gibbons (Un, Ariz) 4:32.4 Debbie Heald (La Mirada) 14y 4:32.5 Cheryl Bridges (Wolverines) 4:38.3 Vicki Foltz (Falcon TC) 4:39.1 Robin Evans (Manilla TC) 4:40.0 Eileen Claugus (Wills Sp) 4:41.3 Linda McCain (Millbrae Lions) 4:42.3 Carol Frederick (Michigammes) 4:42.3 Nancy Main (Falcon TC) 4:44.0 Shelley Marshall (Atoms TC) 4:44.0 Shelley Marshall (Atoms TC) 4:44.5 Teri Anderson (Topeka CC) 4:45.0 Sue Parks (Wolverines) 4:45.3 Beth Bonner (Un) 4:45.4 Barbara Lawson (Col. Pacers)	4:47.5 Debbie Heald (La Mirada) 14y 4:50.8 Francie Larrieu (SJ Cindergals) 4:52.2 Maria Stearns (SMAA) 4:52.3 Vicki Foltz (Falcon TC) 4:54.0 Trina Hosmer (Falcon TC) 4:57.9 Nanette Torrey (SD Lancerettes) 4:58.1 Vicki Clark (Houston Astrobelles) 4:59.6 Robin Evans (Manilla TC, Iowa) 5:00.8 Vickie Eberly (Millbrae Lions) 5:02.3 Ellen Cornish (Frederick TFC) 5:02.7 Barbara Lawson (Col. Pacers) 5:03.6 Cheryl Bridges (Wolverines) 5:03.9 Kathy Gibbons (Phoenix Flyers) 5:04.8 Debbie Johnson (Rialto RR) 13y 5:06.0 Eileen Claugus (Wills Spikettes) 5:06.4 Pam Jewell (LB Comets) 5:06.5 Jackie Dixon (SJ Cindergals) 5:07.2 Linda McCain (Millbrae Lions) 5:07.2 Judy Graham (LATC)
2:05.3 Francie Johnson (Michigammes) 2:05.5 Terry Hull (Knoxville TC) 2:06.5 Doris Brown (Falcon TC) 2:07.1* Francie Larrieu (SJ Cindergals 2:08.2 Carol Hudson (Albuquerque OC) 2:08.3 Cis Schafer (Millbrae Lions) 2:11.4 Nancy Shafer (Wooster College) 2:11.6 Patty Cape (LB Comets) 14y 2:11.9 Shelly Marshall (Atoms TC) 2:12.0 Barbara Lawson (Col. Pacers) 2:12.0 Anne Gallaher (Phoenix TC) 2:12.0 Donna Ten Eyck (Col. Pacers) 2:12.3 Kathy Gibbons (Phoenix Fly) 2:12.3 Marilyn Bastian (PAL) 2:12.4 Theresa Rulison (Wolverines) 2:12.6 Linda McCain (Millbrae Lions) 2:13.0 Liane Swegle (Seattle Dynam) 2:13.2 Kim Miller (San Leandro TC) 2:13.4 Nancy Mullen (Millbrae Lions) 2:14.0 Jane Mauch (Wills Spikettes) 2:14.5 Kathy Hammond (Un, Calif)	4:17.3 Francie Johnson (Michigammes) 4:24.3 Doris Brown (Falcon TC) 4:29.2 Trina Hosmer (Falcon TC) 4:30.0 Maria Stearns (SMAA) 4:31.5 Kathy Gibbons (Un, Ariz) 4:32.4 Debbie Heald (La Mirada) 14y 4:32.5 Cheryl Bridges (Wolverines) 4:38.3 Vicki Foltz (Falcon TC) 4:39.1 Robin Evans (Manilla TC) 4:40.0 Eileen Claugus (Wills Sp) 4:41.3 Linda McCain (Millbrae Lions) 4:42.3 Carol Frederick (Michigammes) 4:42.3 Nancy Main (Falcon TC) 4:44.0 Shelley Marshall (Atoms TC) 4:44.0 Sandy Langan (Wills Spikettes) 4:44.0 Sue Parks (Wolverines) 4:44.3 Beth Bonner (Un) 4:45.4 Barbara Lawson (Col. Pacers) 4:47.3 Anita Scandura (Suffolk AC) 4:50.4 Nancy Ihrman (Phoenix TC)	4:47.5 Debbie Heald (La Mirada) 14y 4:50.8 Francie Larrieu (SJ Cindergals) 4:52.2 Maria Stearns (SMAA) 4:52.3 Vicki Foltz (Falcon TC) 4:54.0 Trina Hosmer (Falcon TC) 4:57.9 Nanette Torrey (SD Lancerettes) 4:58.1 Vicki Clark (Houston Astrobelles) 6:50.8 Vickie Eberly (Millbrae Lions) 5:02.3 Ellen Cornish (Frederick TFC) 5:02.7 Barbara Lawson (Col. Pacers) 6:03.9 Kathy Gibbons (Phoenix Flyers) 6:04.8 Debbie Johnson (Rialto RR) 13y 6:06.4 Pam Jewell (LB Comets) 6:06.4 Pam Jewell (LB Comets) 6:07.2 Linda McCain (Millbrae Lions) 6:07.2 Judy Graham (LATC) 6:07.9 Sandy Langan (Wills Spikettes) 6:08.5 Ruth Kleinsasser (Rialto RR) 13y
2:05.3 Francie Johnson (Michigammes) 2:05.5 Terry Hull (Knoxville TC) 2:06.5 Doris Brown (Falcon TC) 2:07.1* Francie Larrieu (SJ Cindergals 2:08.2 Carol Hudson (Albuquerque OC) 2:08.3 Cis Schafer (Millbrae Lions) 2:11.4 Nancy Shafer (Wooster College) 2:11.6 Patty Cape (LB Comets) 14y 2:11.9 Shelly Marshall (Atoms TC) 2:12.0 Barbara Lawson (Col. Pacers) 2:12.0 Anne Gallaher (Phoenix TC) 2:12.0 Donna Ten Eyck (Col. Pacers) 2:12.3 Kathy Gibbons (Phoenix Fly) 2:12.3 Marilyn Bastian (PAL) 2:12.4 Theresa Rulison (Wolverines) 2:12.6 Linda McCain (Millbrae Lions) 2:13.0 Liane Swegle (Seattle Dynam) 2:13.2 Kim Miller (San Leandro TC) 2:13.4 Nancy Mullen (Millbrae Lions) 2:14.0 Jane Mauch (Wills Spikettes) 2:14.5 Kathy Hammond (Un, Calif) 2:14.8 Maria Stearns (Santa Monica)	4:17.3 Francie Johnson (Michigammes) 4:24.3 Doris Brown (Falcon TC) 4:29.2 Trina Hosmer (Falcon TC) 4:30.0 Maria Stearns (SMAA) 4:31.5 Kathy Gibbons (Un, Ariz) 4:32.4 Debbie Heald (La Mirada) 14y 4:32.5 Cheryl Bridges (Wolverines) 4:38.3 Vicki Foltz (Falcon TC) 4:39.1 Robin Evans (Manilla TC) 4:40.0 Eileen Claugus (Wills Sp) 4:41.3 Linda McCain (Millbrae Lions) 4:42.3 Carol Frederick (Michigammes) 4:42.3 Nancy Main (Falcon TC) 4:44.0 Shelley Marshall (Atoms TC) 4:44.0 Sandy Langan (Wills Spikettes) 4:44.8 Teri Anderson (Topeka CC) 4:45.0 Sue Parks (Wolverines) 4:45.4 Barbara Lawson (Col. Pacers) 4:47.3 Anita Scandura (Suffolk AC) 4:50.4 Nancy Thrman (Phoenix TC) 4:51.5 Gwen Eberle (Ozark TC)	4:47.5 Debbie Heald (La Mirada) 14y 4:50.8 Francie Larrieu (SJ Cindergals) 4:52.2 Maria Stearns (SMAA) 4:52.3 Vicki Foltz (Falcon TC) 4:54.0 Trina Hosmer (Falcon TC) 4:57.9 Nanette Torrey (SD Lancerettes) 4:58.1 Vicki Clark (Houston Astrobelles) 8:500.8 Vickie Eberly (Millbrae Lions) 5:00.8 Vickie Eberly (Millbrae Lions) 5:02.7 Barbara Lawson (Col. Pacers) 5:03.6 Cheryl Bridges (Wolverines) 5:03.9 Kathy Gibbons (Phoenix Flyers) 5:04.8 Debbie Johnson (Rialto RR) 13y 5:06.0 Fileen Claugus (Wills Spikettes) 5:06.4 Pam Jewell (LB Comets) 5:07.2 Linda McCain (Millbrae Lions) 5:07.2 Judy Graham (LATC) 5:07.9 Sandy Langan (Wills Spikettes) 5:08.5 Ruth Kleinsasser (Rialto RR) 13y 5:09.1 Shelley Marshall (Atoms TC)
2:05.3 Francie Johnson (Michigammes) 2:05.5 Terry Hull (Knoxville TC) 2:06.5 Doris Brown (Falcon TC) 2:07.1* Francie Larrieu (SJ Cindergals 2:08.2 Carol Hudson (Albuquerque OC) 2:08.3 Cis Schafer (Millbrae Lions) 2:11.4 Nancy Shafer (Wooster College) 2:11.6 Patty Cape (LB Comets) 14y 2:11.9 Shelly Marshall (Atoms TC) 2:12.0 Barbara Lawson (Col. Pacers) 2:12.0 Anne Gallaher (Phoenix TC) 2:12.0 Donna Ten Eyck (Col. Pacers) 2:12.3 Kathy Gibbons (Phoenix Fly) 2:12.4 Theresa Rulison (Wolverines) 2:12.5 Linda McCain (Millbrae Lions) 2:13.0 Liane Swegle (Seattle Dynam) 2:13.2 Kim Miller (San Leandro TC) 2:13.4 Nancy Mullen (Millbrae Lions) 2:14.0 Jane Mauch (Wills Spikettes) 2:14.5 Kathy Hammond (Un, Calif) 2:14.8 Maria Stearns (Santa Monica) 2:15.0 Kim Koch (Ohio TC)	4:17.3 Francie Johnson (Michigammes) 4:24.3 Doris Brown (Falcon TC) 4:29.2 Trina Hosmer (Falcon TC) 4:30.0 Maria Stearns (SMAA) 4:31.5 Kathy Gibbons (Un, Ariz) 4:32.4 Debbie Heald (La Mirada) 14y 4:32.5 Cheryl Bridges (Wolverines) 4:38.3 Vicki Foltz (Falcon TC) 4:39.1 Robin Evans (Manilla TC) 4:40.0 Eileen Claugus (Wills Sp) 4:41.3 Linda McCain (Millbrae Lions) 4:42.3 Carol Frederick (Michigammes) 4:42.3 Nancy Main (Falcon TC) 4:44.0 Shelley Marshall (Atoms TC) 4:44.2 Sandy Langan (Wills Spikettes) 4:44.2 Sue Parks (Wolverines) 4:45.0 Sue Parks (Wolverines) 4:45.1 Barbara Lawson (Col. Pacers) 4:47.3 Anita Scandura (Suffolk AC) 4:50.4 Nancy Thrman (Phoenix TC) 4:51.5 Gwen Eberle (Ozark TC) 4:52.4 Dino Lowrey (Wills Spikettes)	4:47.5 Debbie Heald (La Mirada) 14y 4:50.8 Francie Larrieu (SJ Cindergals) 4:52.2 Maria Stearns (SMAA) 4:52.3 Vicki Foltz (Falcon TC) 4:54.0 Trina Hosmer (Falcon TC) 4:57.9 Nanette Torrey (SD Lancerettes) 4:58.1 Vicki Clark (Houston Astrobelles) 4:59.6 Robin Evans (Manilla TC, Iowa) 5:00.8 Vickie Eberly (Millbrae Lions) 5:02.7 Barbara Lawson (Col. Pacers) 5:02.7 Barbara Lawson (Col. Pacers) 5:03.6 Cheryl Bridges (Wolverines) 5:03.9 Kathy Gibbons (Phoenix Flyers) 5:04.8 Debbie Johnson (Rialto RR) 13y 5:06.0 Eileen Claugus (Wills Spikettes) 5:06.4 Pam Jewell (LB Comets) 5:07.2 Linda McCain (Millbrae Lions) 5:07.2 Judy Graham (LATC) 5:07.9 Sandy Langan (Wills Spikettes) 5:08.5 Ruth Kleinsasser (Rialto RR) 13y 5:09.1 Shelley Marshall (Atoms TC) 5:09.6 Nancy Main (Falcon TC)
2:05.3 Francie Johnson (Michigammes) 2:05.5 Terry Hull (Knoxville TC) 2:06.5 Doris Brown (Falcon TC) 2:07.1* Francie Larrieu (SJ Cindergals 2:08.2 Carol Hudson (Albuquerque OC) 2:08.3 Cis Schafer (Millbrae Lions) 2:11.4 Nancy Shafer (Wooster College) 2:11.6 Patty Cape (LB Comets) 14y 2:11.9 Shelly Marshall (Atoms TC) 2:12.0 Barbara Lawson (Col. Pacers) 2:12.0 Anne Gallaher (Phoenix TC) 2:12.0 Donna Ten Eyck (Col. Pacers) 2:12.3 Kathy Gibbons (Phoenix Fly) 2:12.3 Marilyn Bastian (PAL) 2:12.4 Theresa Rulison (Wolverines) 2:12.6 Linda McCain (Millbrae Lions) 2:13.0 Liane Swegle (Seattle Dynam) 2:13.2 Kim Miller (San Leandro TC) 2:13.4 Nancy Mullen (Millbrae Lions) 2:14.0 Jane Mauch (Wills Spikettes) 2:14.5 Kathy Hammond (Un, Calif) 2:14.8 Maria Stearns (Santa Monica)	4:17.3 Francie Johnson (Michigammes) 4:24.3 Doris Brown (Falcon TC) 4:29.2 Trina Hosmer (Falcon TC) 4:30.0 Maria Stearns (SMAA) 4:31.5 Kathy Gibbons (Un, Ariz) 4:32.4 Debbie Heald (La Mirada) 14y 4:32.5 Cheryl Bridges (Wolverines) 4:38.3 Vicki Foltz (Falcon TC) 4:39.1 Robin Evans (Manilla TC) 4:40.0 Eileen Claugus (Wills Sp) 4:41.3 Linda McCain (Millbrae Lions) 4:42.3 Carol Frederick (Michigammes) 4:42.3 Nancy Main (Falcon TC) 4:44.0 Shelley Marshall (Atoms TC) 4:44.0 Sandy Langan (Wills Spikettes) 4:44.8 Teri Anderson (Topeka CC) 4:45.0 Sue Parks (Wolverines) 4:45.4 Barbara Lawson (Col. Pacers) 4:47.3 Anita Scandura (Suffolk AC) 4:50.4 Nancy Thrman (Phoenix TC) 4:51.5 Gwen Eberle (Ozark TC)	4:47.5 Debbie Heald (La Mirada) 14y 4:50.8 Francie Larrieu (SJ Cindergals) 4:52.2 Maria Stearns (SMAA) 4:52.3 Vicki Foltz (Falcon TC) 4:54.0 Trina Hosmer (Falcon TC) 4:57.9 Nanette Torrey (SD Lancerettes) 4:58.1 Vicki Clark (Houston Astrobelles) 8:500.8 Vickie Eberly (Millbrae Lions) 5:00.8 Vickie Eberly (Millbrae Lions) 5:02.7 Barbara Lawson (Col. Pacers) 5:03.6 Cheryl Bridges (Wolverines) 5:03.9 Kathy Gibbons (Phoenix Flyers) 5:04.8 Debbie Johnson (Rialto RR) 13y 5:06.0 Fileen Claugus (Wills Spikettes) 5:06.4 Pam Jewell (LB Comets) 5:07.2 Linda McCain (Millbrae Lions) 5:07.2 Judy Graham (LATC) 5:07.9 Sandy Langan (Wills Spikettes) 5:08.5 Ruth Kleinsasser (Rialto RR) 13y 5:09.1 Shelley Marshall (Atoms TC)
2:05.3 Francie Johnson (Michigammes) 2:05.5 Terry Hull (Knoxville TC) 2:06.5 Doris Brown (Falcon TC) 2:07.1* Francie Larrieu (SJ Cindergals 2:08.2 Carol Hudson (Albuquerque OC) 2:08.3 Cis Schafer (Millbrae Lions) 2:11.4 Nancy Shafer (Wooster College) 2:11.6 Patty Cape (IB Comets) 14y 2:11.9 Shelly Marshall (Atoms TC) 2:12.0 Barbara Lawson (Col. Pacers) 2:12.0 Anne Gallaher (Phoenix TC) 2:12.0 Donna Ten Eyck (Col. Pacers) 2:12.3 Kathy Gibbons (Phoenix Fly) 2:12.3 Marilyn Bastian (PAL) 2:12.4 Theresa Rulison (Wolverines) 2:12.6 Linda McCain (Millbrae Lions) 2:13.0 Liane Swegle (Seattle Dynam) 2:13.2 Kim Miller (San Leandro TC) 2:13.4 Nancy Mullen (Millbrae Lions) 2:14.0 Jane Mauch (Wills Spikettes) 2:14.5 Kathy Hammond (Un, Calif) 2:14.8 Maria Stearns (Santa Monica) 2:15.0 Kim Koch (Ohio TC)	4:17.3 Francie Johnson (Michigammes) 4:24.3 Doris Brown (Falcon TC) 4:29.2 Trina Hosmer (Falcon TC) 4:30.0 Maria Stearns (SMAA) 4:31.5 Kathy Gibbons (Un, Ariz) 4:32.4 Debbie Heald (La Mirada) 14y 4:32.5 Cheryl Bridges (Wolverines) 4:38.3 Vicki Foltz (Falcon TC) 4:39.1 Robin Evans (Manilla TC) 4:40.0 Eileen Claugus (Wills Sp) 4:41.3 Linda McCain (Millbrae Lions) 4:42.3 Carol Frederick (Michigammes) 4:42.3 Nancy Main (Falcon TC) 4:44.0 Shelley Marshall (Atoms TC) 4:44.0 Shelley Marshall (Atoms TC) 4:44.5 Barbara Lawson (Topeka CC) 4:45.0 Sue Parks (Wolverines) 4:45.8 Beth Bonner (Un) 4:45.4 Barbara Lawson (Col. Pacers) 4:47.3 Anita Scandura (Suffolk AC) 4:50.4 Nancy Ihrman (Phoenix TC) 4:51.5 Gwen Eberle (Ozark TC) 4:52.4 Dino Lowrey (Wills Spikettes) 4:53.0 Nannette Torrey (SD Lancer)	4:47.5 Debbie Heald (La Mirada) 14y 4:50.8 Francie Larrieu (SJ Cindergals) 4:52.2 Maria Stearns (SMAA) 4:52.3 Vicki Foltz (Falcon TC) 4:54.0 Trina Hosmer (Falcon TC) 4:57.9 Nanette Torrey (SD Lancerettes) 4:58.1 Vicki Clark (Houston Astrobelles) 4:59.6 Robin Evans (Manilla TC, Iowa) 5:00.8 Vickie Eberly (Millbrae Lions) 5:02.3 Ellen Cornish (Frederick TFC) 5:02.7 Barbara Lawson (Col. Pacers) 5:03.6 Cheryl Bridges (Wolverines) 5:04.8 Debbie Johnson (Rialto RR) 13y 5:06.0 Eileen Claugus (Wills Spikettes) 5:06.4 Pam Jewell (LB Comets) 5:07.2 Linda McCain (Millbrae Lions) 5:07.2 Judy Graham (LATC) 5:07.9 Sandy Langan (Wills Spikettes) 5:08.5 Ruth Kleinsasser (Rialto RR) 13y 5:09.1 Shelley Marshall (Atoms TC) 5:09.6 Kathleen Pratt (Un of Minn)
2:05.3 Francie Johnson (Michigammes) 2:05.5 Terry Hull (Knoxville TC) 2:06.5 Doris Brown (Falcon TC) 2:07.1* Francie Larrieu (SJ Cindergals) 2:08.2 Carol Hudson (Albuquerque OC) 2:08.3 Cis Schafer (Millbrae Lions) 2:11.4 Nancy Shafer (Wooster College) 2:11.6 Patty Cape (LB Comets) 14y 2:11.9 Shelly Marshall (Atoms TC) 2:12.0 Barbara Lawson (Col. Pacers) 2:12.0 Anne Gallaher (Phoenix TC) 2:12.0 Donna Ten Eyck (Col. Pacers) 2:12.3 Kathy Gibbons (Phoenix Fly) 2:12.3 Marilyn Bastian (PAL) 2:12.4 Theresa Rulison (Wolverines) 2:12.6 Linda McCain (Millbrae Lions) 2:13.0 Liane Swegle (Seattle Dynam) 2:13.2 Kim Miller (San Leandro TC) 2:13.4 Nancy Mullen (Millbrae Lions) 2:14.5 Kathy Hammond (Un, Calif) 2:14.8 Maria Stearns (Santa Monica) 2:15.0 Kim Koch (Ohio TC) 2:15.1 Beth Hutson (Ohio TC) 2:15.8 Karen Hurlocker (La Mirada)	4:17.3 Francie Johnson (Michigammes) 4:24.3 Doris Brown (Falcon TC) 4:29.2 Trina Hosmer (Falcon TC) 4:30.0 Maria Stearns (SMAA) 4:31.5 Kathy Gibbons (Un, Ariz) 4:32.4 Debbie Heald (La Mirada) 14y 4:32.5 Cheryl Bridges (Wolverines) 4:38.3 Vicki Foltz (Falcon TC) 4:39.1 Robin Evans (Manilla TC) 4:40.0 Eileen Claugus (Wills Sp) 4:41.3 Linda McCain (Millbrae Lions) 4:42.3 Carol Frederick (Michigammes) 4:42.3 Nancy Main (Falcon TC) 4:44.0 Shelley Marshall (Atoms TC) 4:44.2 Sandy Langan (Wills Spikettes) 4:44.2 Sue Parks (Wolverines) 4:45.0 Sue Parks (Wolverines) 4:45.1 Barbara Lawson (Col. Pacers) 4:47.3 Anita Scandura (Suffolk AC) 4:50.4 Nancy Thrman (Phoenix TC) 4:51.5 Gwen Eberle (Ozark TC) 4:52.4 Dino Lowrey (Wills Spikettes)	4:47.5 Debbie Heald (La Mirada) 14y 4:50.8 Francie Larrieu (SJ Cindergals) 4:52.2 Maria Stearns (SMAA) 4:52.3 Vicki Foltz (Falcon TC) 4:54.0 Trina Hosmer (Falcon TC) 4:57.9 Nanette Torrey (SD Lancerettes) 4:58.1 Vicki Clark (Houston Astrobelles) 4:59.6 Robin Evans (Manilla TC, Iowa) 5:00.8 Vickie Eberly (Millbrae Lions) 5:02.3 Ellen Cornish (Frederick TFC) 5:02.7 Barbara Lawson (Col. Pacers) 5:03.6 Cheryl Bridges (Wolverines) 5:03.9 Kathy Gibbons (Phoenix Flyers) 5:04.8 Debbie Johnson (Rialto RR) 13y 5:06.0 Eileen Claugus (Wills Spikettes) 5:06.4 Pam Jewell (LB Comets) 5:06.5 Jackie Dixon (SJ Cindergals) 5:07.2 Judy Graham (LATC) 5:07.9 Sandy Langan (Wills Spikettes) 5:08.5 Ruth Kleinsasser (Rialto RR) 13y 5:09.1 Shelley Marshall (Atoms TC) 5:09.6 Kathleen Pratt (Un of Minn) 5:10.5 Ronalee Slauson (Wills Spikettes)
2:05.3 Francie Johnson (Michigammes) 2:05.5 Terry Hull (Knoxville TC) 2:06.5 Doris Brown (Falcon TC) 2:07.1* Francie Larrieu (SJ Cindergals 2:08.2 Carol Hudson (Albuquerque OC) 2:08.3 Cis Schafer (Millbrae Lions) 2:11.4 Nancy Shafer (Wooster College) 2:11.6 Patty Cape (LB Comets) 14y 2:11.9 Shelly Marshall (Atoms TC) 2:12.0 Barbara Lawson (Col. Pacers) 2:12.0 Anne Gallaher (Phoenix TC) 2:12.0 Donna Ten Eyck (Col. Pacers) 2:12.3 Kathy Gibbons (Phoenix Fly) 2:12.4 Theresa Rulison (Wolverines) 2:12.6 Linda McCain (Millbrae Lions) 2:13.0 Liane Swegle (Seattle Dynam) 2:13.1 Kim Miller (San Leandro TC) 2:13.4 Nancy Mullen (Millbrae Lions) 2:14.0 Jane Mauch (Wills Spikettes) 2:14.5 Kathy Hammond (Un, Calif) 2:14.8 Maria Stearns (Santa Monica) 2:15.0 Kim Koch (Ohio TC) 2:15.1 Beth Hutson (Ohio TC) 2:15.8 Karen Hurlocker (La Mirada) 2:15.8 Eileen Claugus (Wills Spik)	4:17.3 Francie Johnson (Michigammes) 4:24.3 Doris Brown (Falcon TC) 4:29.2 Trina Hosmer (Falcon TC) 4:30.0 Maria Stearns (SMAA) 4:31.5 Kathy Gibbons (Un, Ariz) 4:32.4 Debbie Heald (La Mirada) 14y 4:32.5 Cheryl Bridges (Wolverines) 4:38.3 Vicki Foltz (Falcon TC) 4:39.1 Robin Evans (Manilla TC) 4:40.0 Eileen Claugus (Wills Sp) 4:41.3 Linda McCain (Millbrae Lions) 4:42.3 Nancy Main (Falcon TC) 4:44.0 Shelley Marshall (Atoms TC) 4:44.0 Shelley Marshall (Atoms TC) 4:44.0 Sandy Langan (Wills Spikettes) 4:44.8 Teri Anderson (Topeka CC) 4:45.0 Sue Parks (Wolverines) 4:45.3 Beth Bonner (Un) 4:45.4 Barbara Lawson (Col. Pacers) 4:47.3 Anita Scandura (Suffolk AC) 4:50.4 Nancy Thrman (Phoenix TC) 4:51.5 Gwen Eberle (Ozark TC) 4:52.4 Dino Lowrey (Wills Spikettes) Nannette Torrey (SD Lancer) 3000 Meters	4:47.5 Debbie Heald (La Mirada) 14y 4:50.8 Francie Larrieu (SJ Cindergals) 4:52.2 Maria Stearns (SMAA) 4:52.3 Vicki Foltz (Falcon TC) 4:54.0 Trina Hosmer (Falcon TC) 4:57.9 Nanette Torrey (SD Lancerettes) 4:58.1 Vicki Clark (Houston Astrobelles) 4:59.6 Robin Evans (Manilla TC, Iowa) 5:00.8 Vickie Eberly (Millbrae Lions) 5:02.3 Ellen Cornish (Frederick TFC) 5:02.7 Barbara Lawson (Col. Pacers) 5:03.9 Kathy Gibbons (Phoenix Flyers) 5:04.8 Debbie Johnson (Rialto RR) 13y 5:06.0 Eileen Claugus (Wills Spikettes) 5:06.4 Pam Jewell (LB Comets) 5:07.2 Linda McCain (Millbrae Lions) 5:07.2 Judy Graham (LATC) 5:07.9 Sandy Langan (Wills Spikettes) 5:08.5 Ruth Kleinsasser (Rialto RR) 13y 5:09.1 Shelley Marshall (Atoms TC) Nancy Main (Falcon TC) 5:09.6 Kathleen Pratt (Un of Minn) 5:10.5 Ronalee Slauson (Wills Spikettes) 5:13.6 Sandy Dean (LB Comets)
2:05.3 Francie Johnson (Michigammes) 2:05.5 Terry Hull (Knoxville TC) 2:06.5 Doris Brown (Falcon TC) 2:07.1* Francie Larrieu (SJ Cindergals) 2:08.2 Carol Hudson (Albuquerque OC) 2:08.3 Cis Schafer (Millbrae Lions) 2:11.4 Nancy Shafer (Wooster College) 2:11.6 Patty Cape (LB Comets) 14y 2:11.9 Shelly Marshall (Atoms TC) 2:12.0 Barbara Lawson (Col. Pacers) 2:12.0 Anne Gallaher (Phoenix TC) 2:12.0 Donna Ten Eyck (Col. Pacers) 2:12.3 Kathy Gibbons (Phoenix Fly) 2:12.3 Marilyn Bastian (PAL) 2:12.4 Theresa Rulison (Wolverines) 2:12.6 Linda McCain (Millbrae Lions) 2:13.0 Liane Swegle (Seattle Dynam) 2:13.2 Kim Miller (San Leandro TC) 2:13.4 Nancy Mullen (Millbrae Lions) 2:14.5 Kathy Hammond (Un, Calif) 2:14.8 Maria Stearns (Santa Monica) 2:15.0 Kim Koch (Ohio TC) 2:15.1 Beth Hutson (Ohio TC) 2:15.8 Karen Hurlocker (La Mirada)	4:17.3 Francie Johnson (Michigammes) 4:24.3 Doris Brown (Falcon TC) 4:29.2 Trina Hosmer (Falcon TC) 4:30.0 Maria Stearns (SMAA) 4:31.5 Kathy Gibbons (Un, Ariz) 4:32.4 Debbie Heald (La Mirada) 14y 4:32.5 Cheryl Bridges (Wolverines) 4:38.3 Vicki Foltz (Falcon TC) 4:39.1 Robin Evans (Manilla TC) 4:40.0 Eileen Claugus (Wills Sp) 4:41.3 Linda McCain (Millbrae Lions) 4:42.3 Carol Frederick (Michigammes) 4:42.3 Nancy Main (Falcon TC) 4:44.0 Shelley Marshall (Atoms TC) 4:44.2 Sandy Langan (Wills Spikettes) 4:44.2 Sandy Langan (Wills Spikettes) 4:45.0 Sue Parks (Wolverines) 4:45.1 Barbara Lawson (Col. Pacers) 4:47.3 Anita Scandura (Suffolk AC) 4:50.4 Nancy Thrman (Phoenix TC) 4:51.5 Gwen Eberle (Ozark TC) 4:52.4 Dino Lowrey (Wills Spikettes) 4:53.0 Nannette Torrey (SD Lancer) 3000 Meters 9:44.6 Doris Brown (Falcon TC)	4:47.5 Debbie Heald (La Mirada) 14y 4:50.8 Francie Larrieu (SJ Cindergals) 4:52.2 Maria Stearns (SMAA) 4:52.3 Vicki Foltz (Falcon TC) 4:54.0 Trina Hosmer (Falcon TC) 4:57.9 Nanette Torrey (SD Lancerettes) 4:58.1 Vicki Clark (Houston Astrobelles) 4:59.6 Robin Evans (Manilla TC, Iowa) 5:00.8 Vickie Eberly (Millbrae Lions) 5:02.3 Ellen Cornish (Frederick TFC) 5:02.7 Barbara Lawson (Col. Pacers) 5:03.6 Cheryl Bridges (Wolverines) 5:03.9 Kathy Gibbons (Phoenix Flyers) 5:04.8 Debbie Johnson (Rialto RR) 13y 5:06.0 Eileen Claugus (Wills Spikettes) 5:06.4 Pam Jewell (LB Comets) 5:06.5 Jackie Dixon (SJ Cindergals) 5:07.2 Judy Graham (LATC) 5:07.9 Sandy Langan (Wills Spikettes) 5:08.5 Ruth Kleinsasser (Rialto RR) 13y 5:09.1 Shelley Marshall (Atoms TC) 5:09.6 Kathleen Pratt (Un of Minn) 5:10.5 Ronalee Slauson (Wills Spikettes)
2:05.3 Francie Johnson (Michigammes) 2:05.5 Terry Hull (Knoxville TC) 2:06.5 Doris Brown (Falcon TC) 2:07.1* Francie Larrieu (SJ Cindergals 2:08.2 Carol Hudson (Albuquerque OC) 2:08.3 Cis Schafer (Millbrae Lions) 2:11.4 Nancy Shafer (Wooster College) 2:11.6 Patty Cape (LB Comets) 14y 2:11.9 Shelly Marshall (Atoms TC) 2:12.0 Barbara Lawson (Col. Pacers) 2:12.0 Anne Gallaher (Phoenix TC) 2:12.0 Donna Ten Eyck (Col. Pacers) 2:12.3 Kathy Gibbons (Phoenix Fly) 2:12.3 Marilyn Bastian (FAL) 2:12.4 Theresa Rulison (Wolverines) 2:12.6 Linda McCain (Millbrae Lions) 2:13.0 Liane Swegle (Seattle Dynam) 2:13.2 Kim Miller (San Leandro TC) 2:13.4 Nancy Mullen (Millbrae Lions) 2:14.0 Jane Mauch (Wills Spikettes) 2:14.5 Kathy Hammond (Un, Calif) 2:14.8 Maria Stearns (Santa Monica) 2:15.0 Kim Koch (Ohio TC) 2:15.1 Beth Hutson (Ohio TC) 2:15.8 Karen Hurlocker (La Mirada) 2:15.8 Eileen Claugus (Wills Spik) 2:15.9 Nancy Paul (Ventura TC) 13y	4:17.3 Francie Johnson (Michigammes) 4:24.3 Doris Brown (Falcon TC) 4:29.2 Trina Hosmer (Falcon TC) 4:30.0 Maria Stearns (SMAA) 4:31.5 Kathy Gibbons (Un, Ariz) 4:32.4 Debbie Heald (La Mirada) 14y 4:32.5 Cheryl Bridges (Wolverines) 4:38.3 Vicki Foltz (Falcon TC) 4:39.1 Robin Evans (Manilla TC) 4:40.0 Eileen Claugus (Wills Sp) 4:41.3 Linda McCain (Millbrae Lions) 4:42.3 Carol Frederick (Michigammes) 4:42.3 Nancy Main (Falcon TC) 4:44.0 Shelley Marshall (Atoms TC) 4:44.0 Shelley Marshall (Atoms TC) 4:44.5 Sue Parks (Wolverines) 4:45.0 Sue Parks (Wolverines) 4:45.3 Beth Bonner (Un) 4:45.4 Barbara Lawson (Col. Pacers) 4:47.3 Anita Scandura (Suffolk AC) 4:50.4 Nancy Thrman (Phoenix TC) 4:50.5 Gwen Eberle (Ozark TC) 4:52.4 Dino Lowrey (Wills Spikettes) 4:53.0 Nannette Torrey (SD Lancer) 3000 Meters 9:44.6 Doris Brown (Falcon TC) 9:48.1 Beth Bonner (Un)	4:47.5 Debbie Heald (La Mirada) 14y 4:50.8 Francie Larrieu (SJ Cindergals) 4:52.2 Maria Stearns (SMAA) 4:52.3 Vicki Foltz (Falcon TC) 4:54.0 Trina Hosmer (Falcon TC) 4:57.9 Nanette Torrey (SD Lancerettes) 4:58.1 Vicki Clark (Houston Astrobelles) 6:50.8 Vickie Eberly (Millbrae Lions) 5:02.3 Ellen Cornish (Frederick TFC) 5:02.7 Barbara Lawson (Col. Pacers) 5:03.6 Cheryl Bridges (Wolverines) 5:03.9 Kathy Gibbons (Phoenix Flyers) 5:04.8 Debbie Johnson (Rialto RR) 13y 5:06.0 Eileen Claugus (Wills Spikettes) 5:06.4 Pam Jewell (LB Comets) 5:07.2 Linda McCain (Millbrae Lions) 5:07.2 Judy Graham (LATC) 5:07.9 Sandy Langan (Wills Spikettes) 5:08.5 Ruth Kleinsasser (Rialto RR) 13y 5:09.1 Shelley Marshall (Atoms TC) 5:09.6 Mancy Main (Falcon TC) 5:09.6 Kathleen Pratt (Un of Minn) 5:10.5 Ronalee Slauson (Wills Spikettes) 5:13.9 Carol Frederick (Michigammes)
2:05.3 Francie Johnson (Michigammes) 2:05.5 Terry Hull (Knoxville TC) 2:06.5 Doris Brown (Falcon TC) 2:07.1* Francie Larrieu (SJ Cindergals 2:08.2 Carol Hudson (Albuquerque OC) 2:08.3 Cis Schafer (Millbrae Lions) 2:11.4 Nancy Shafer (Wooster College) 2:11.6 Patty Cape (LB Comets) 14y 2:11.9 Shelly Marshall (Atoms TC) 2:12.0 Barbara Lawson (Col. Pacers) 2:12.0 Anne Gallaher (Phoenix TC) 2:12.3 Kathy Gibbons (Phoenix Fly) 2:12.3 Marilyn Bastian (PAL) 2:12.4 Theresa Rulison (Wolverines) 2:12.6 Linda McCain (Millbrae Lions) 2:13.0 Liane Swegle (Seattle Dynam) 2:13.2 Kim Miller (San Leandro TC) 2:13.4 Nancy Mullen (Millbrae Lions) 2:14.0 Jane Mauch (Wills Spikettes) 2:14.5 Kathy Hammond (Un, Calif) 2:14.8 Maria Stearns (Santa Monica) 2:15.0 Kim Koch (Ohio TC) 2:15.1 Beth Hutson (Ohio TC) 2:15.8 Karen Hurlocker (La Mirada) 2:15.9 Nancy Paul (Ventura TC) 13y 2:16.0 Ellen Cornish (Frederick TFC)	4:17.3 Francie Johnson (Michigammes) 4:24.3 Doris Brown (Falcon TC) 4:29.2 Trina Hosmer (Falcon TC) 4:30.0 Maria Stearns (SMAA) 4:31.5 Kathy Gibbons (Un, Ariz) 4:32.4 Debbie Heald (La Mirada) 14y 4:32.5 Cheryl Bridges (Wolverines) 4:38.3 Vicki Foltz (Falcon TC) 4:39.1 Robin Evans (Manilla TC) 4:40.0 Eileen Claugus (Wills Sp) 4:41.3 Linda McCain (Millbrae Lions) 4:42.3 Carol Frederick (Michigammes) 4:42.3 Nancy Main (Falcon TC) 4:44.0 Shelley Marshall (Atoms TC) 4:44.0 Shelley Marshall (Atoms TC) 4:44.5 Sue Parks (Wolverines) 4:45.3 Beth Bonner (Un) 4:45.4 Barbara Lawson (Col. Pacers) 4:47.3 Anita Scandura (Suffolk AC) 4:50.4 Nancy Thrman (Phoenix TC) 4:51.5 Gwen Eberle (Ozark TC) 4:52.4 Dino Lowrey (Wills Spikettes) 4:53.0 Mannette Torrey (SD Lancer) 3000 Meters 9:44.6 Doris Brown (Falcon TC) 9:48.1 Beth Bonner (Un) 9:56.2 Caroline Walker (Un)	4:47.5 Debbie Heald (La Mirada) 14y 4:50.8 Francie Larrieu (SJ Cindergals) 4:52.2 Maria Stearns (SMAA) 4:52.3 Vicki Foltz (Falcon TC) 4:54.0 Trina Hosmer (Falcon TC) 4:57.9 Nanette Torrey (SD Lancerettes) 4:58.1 Vicki Clark (Houston Astrobelles) Robin Evans (Manilla TC, Iowa) 5:00.8 Vickie Eberly (Millbrae Lions) 5:02.7 Barbara Lawson (Col. Pacers) 5:02.7 Barbara Lawson (Col. Pacers) 5:03.6 Cheryl Bridges (Wolverines) 5:03.9 Kathy Gibbons (Phoenix Flyers) 5:04.8 Debbie Johnson (Rialto RR) 13y 5:06.0 Eileen Claugus (Wills Spikettes) 5:06.4 Pam Jewell (LB Comets) 5:07.2 Linda McCain (Millbrae Lions) 5:07.2 Judy Graham (LATC) 5:07.9 Sandy Langan (Wills Spikettes) 5:08.5 Ruth Kleinsasser (Rialto RR) 13y 5:09.1 Shelley Marshall (Atoms TC) 5:09.6 Kathleen Pratt (Un of Minn) 5:10.5 Ronalee Slauson (Wills Spikettes) 5:13.6 Sandy Dean (LB Comets) 5:13.6 Sandy Dean (LB Comets) 5:13.9 Carol Frederick (Michigammes) 5:14.0 Sue Parks (Wolverines)
2:05.3 Francie Johnson (Michigammes) 2:05.5 Terry Hull (Knoxville TC) 2:06.5 Doris Brown (Falcon TC) 2:07.1* Francie Larrieu (SJ Cindergals 2:08.2 Carol Hudson (Albuquerque OC) 2:08.3 Cis Schafer (Millbrae Lions) 2:11.4 Nancy Shafer (Wooster College) 2:11.6 Patty Cape (LB Comets) 14y 2:11.9 Shelly Marshall (Atoms TC) 2:12.0 Barbara Lawson (Col. Pacers) 2:12.0 Anne Gallaher (Phoenix TC) 2:12.0 Donna Ten Eyck (Col. Pacers) 2:12.3 Kathy Gibbons (Phoenix Fly) 2:12.4 Theresa Rulison (Wolverines) 2:12.5 Linda McCain (Millbrae Lions) 2:13.0 Liane Swegle (Seattle Dynam) 2:13.0 Liane Swegle (Seattle Dynam) 2:13.1 Nancy Mullen (Millbrae Lions) 2:14.0 Jane Mauch (Wills Spikettes) 2:14.5 Kathy Hammond (Un, Calif) 2:14.8 Maria Stearns (Santa Monica) 2:15.0 Kim Koch (Ohio TC) 2:15.1 Beth Hutson (Ohio TC) 2:15.8 Karen Hurlocker (La Mirada) 2:15.9 Nancy Paul (Ventura TC) 13y 2:16.0 Ellen Cornish (Frederick TFC) 2:16.4 Debbie Heald (La Mirada)	4:17.3 Francie Johnson (Michigammes) 4:24.3 Doris Brown (Falcon TC) 4:29.2 Trina Hosmer (Falcon TC) 4:30.0 Maria Stearns (SMAA) 4:31.5 Kathy Gibbons (Un, Ariz) 4:32.4 Debbie Heald (La Mirada) 14y 4:32.5 Cheryl Bridges (Wolverines) 4:38.3 Vicki Foltz (Falcon TC) 4:39.1 Robin Evans (Manilla TC) 4:40.0 Eileen Claugus (Wills Sp) 4:41.3 Linda McCain (Millbrae Lions) 4:42.3 Carol Frederick (Michigammes) 4:42.3 Nancy Main (Falcon TC) 4:44.0 Shelley Marshall (Atoms TC) 4:44.0 Shelley Marshall (Atoms TC) 4:44.5 Sue Parks (Wolverines) 4:45.3 Beth Bonner (Un) 4:45.4 Barbara Lawson (Col. Pacers) 4:47.3 Anita Scandura (Suffolk AC) 4:50.4 Nancy Thrman (Phoenix TC) 4:51.5 Gwen Eberle (Ozark TC) 4:52.4 Dino Lowrey (Wills Spikettes) 4:53.0 Mannette Torrey (SD Lancer) 3000 Meters 9:44.6 Doris Brown (Falcon TC) 9:48.1 Beth Bonner (Un) 9:56.2 Caroline Walker (Un)	4:47.5 Debbie Heald (La Mirada) 14y 4:50.8 Francie Larrieu (SJ Cindergals) 4:52.2 Maria Stearns (SMAA) 4:52.3 Vicki Foltz (Falcon TC) 4:54.0 Trina Hosmer (Falcon TC) 4:57.9 Nanette Torrey (SD Lancerettes) 4:58.1 Vicki Clark (Houston Astrobelles) 4:59.6 Robin Evans (Manilla TC, Iowa) 5:00.8 Vickie Eberly (Millbrae Lions) 5:02.7 Barbara Lawson (Col. Pacers) 5:03.6 Cheryl Bridges (Wolverines) 5:03.9 Kathy Gibbons (Phoenix Flyers) 5:04.8 Debbie Johnson (Rialto RR) 13y 5:06.0 Eileen Claugus (Wills Spikettes) 5:06.4 Pam Jewell (LB Comets) 5:07.2 Judy Graham (LATC) 5:07.9 Sandy Langan (Wills Spikettes) 5:08.5 Ruth Kleinsasser (Rialto RR) 13y 5:09.6 Nancy Main (Falcon TC) 5:09.6 Kathleen Pratt (Un of Minn) 5:10.5 Ronalee Slauson (Wills Spikettes) 5:13.6 Sandy Dean (LB Comets) 5:13.9 Carol Frederick (Michigammes) 5:14.0 Sue Parks (Wolverines) 5:14.2 Kathy Dosch (SMAA)
2:05.3 Francie Johnson (Michigammes) 2:05.5 Terry Hull (Knoxville TC) 2:06.5 Doris Brown (Falcon TC) 2:07.1* Francie Larrieu (SJ Cindergals 2:08.2 Carol Hudson (Albuquerque OC) 2:08.3 Cis Schafer (Millbrae Lions) 2:11.4 Nancy Shafer (Wooster College) 2:11.6 Patty Cape (LB Comets) 14y 2:11.9 Shelly Marshall (Atoms TC) 2:12.0 Barbara Lawson (Col. Pacers) 2:12.0 Anne Gallaher (Phoenix TC) 2:12.3 Kathy Gibbons (Phoenix Fly) 2:12.3 Marilyn Bastian (PAL) 2:12.4 Theresa Rulison (Wolverines) 2:12.6 Linda McCain (Millbrae Lions) 2:13.0 Liane Swegle (Seattle Dynam) 2:13.2 Kim Miller (San Leandro TC) 2:13.4 Nancy Mullen (Millbrae Lions) 2:14.0 Jane Mauch (Wills Spikettes) 2:14.5 Kathy Hammond (Un, Calif) 2:14.8 Maria Stearns (Santa Monica) 2:15.0 Kim Koch (Ohio TC) 2:15.1 Beth Hutson (Ohio TC) 2:15.8 Karen Hurlocker (La Mirada) 2:15.9 Nancy Paul (Ventura TC) 13y 2:16.0 Ellen Cornish (Frederick TFC)	4:17.3 Francie Johnson (Michigammes) 4:24.3 Doris Brown (Falcon TC) 4:29.2 Trina Hosmer (Falcon TC) 4:30.0 Maria Stearns (SMAA) 4:31.5 Kathy Gibbons (Un, Ariz) 4:32.4 Debbie Heald (La Mirada) 14y 4:32.5 Cheryl Bridges (Wolverines) 4:38.3 Vicki Foltz (Falcon TC) 4:39.1 Robin Evans (Manilla TC) 4:40.0 Eileen Claugus (Wills Sp) 4:41.3 Linda McCain (Millbrae Lions) 4:42.3 Carol Frederick (Michigammes) 4:42.3 Nancy Main (Falcon TC) 4:44.0 Shelley Marshall (Atoms TC) 4:44.0 Shelley Marshall (Atoms TC) 4:44.5 Barbara Lawson (Topeka CC) 4:45.0 Sue Parks (Wolverines) 4:45.3 Beth Bonner (Un) 4:45.4 Barbara Lawson (Col. Pacers) 4:47.3 Anita Scandura (Suffolk AC) 4:50.4 Nancy Ihrman (Phoenix TC) 4:51.5 Gwen Eberle (Ozark TC) 4:52.4 Dino Lowrey (Wills Spikettes) 4:53.0 Nannette Torrey (SD Lancer) 3000 Meters 9:44.6 Doris Brown (Falcon TC) 9:48.1 Beth Bonner (Un) 9:56.2 Caroline Walker (Un) 9:58.0 Cheryl Bridges (Wolverines)	4:47.5 Debbie Heald (La Mirada) 14y 4:50.8 Francie Larrieu (SJ Cindergals) 4:52.2 Maria Stearns (SMAA) 4:52.3 Vicki Foltz (Falcon TC) 4:54.0 Trina Hosmer (Falcon TC) 4:57.9 Nanette Torrey (SD Lancerettes) 4:58.1 Vicki Clark (Houston Astrobelles) 4:59.6 Robin Evans (Manilla TC, Iowa) 5:00.8 Vickie Eberly (Millbrae Lions) 5:02.3 Ellen Cornish (Frederick TFC) 5:02.7 Barbara Lawson (Col. Pacers) 6:03.6 Cheryl Bridges (Wolverines) 6:04.8 Debbie Johnson (Rialto RR) 13y 6:06.0 Eileen Claugus (Wills Spikettes) 6:06.4 Pam Jewell (LB Comets) 6:06.4 Pam Jewell (LB Comets) 6:07.2 Linda McCain (Millbrae Lions) 6:07.2 Judy Graham (LATC) 6:07.9 Sandy Langan (Wills Spikettes) 6:08.5 Ruth Kleinsasser (Rialto RR) 13y 6:09.1 Shelley Marshall (Atoms TC) 6:09.6 Kathleen Pratt (Un of Minn) 6:10.5 Ronalee Slauson (Wills Spikettes) 6:13.6 Sandy Dean (LB Comets) 6:13.9 Carol Frederick (Michigammes) 6:14.0 Sue Parks (Wolverines) 6:14.2 Kathy Dosch (SMAA) 6:15.5 Dino Lowrey (Wills Spikettes)
2:05.3 Francie Johnson (Michigammes) 2:05.5 Terry Hull (Knoxville TC) 2:06.5 Doris Brown (Falcon TC) 2:07.1* Francie Larrieu (SJ Cindergals) 2:08.2 Carol Hudson (Albuquerque OC) 2:08.3 Cis Schafer (Millbrae Lions) 2:11.4 Nancy Shafer (Wooster College) 2:11.6 Patty Cape (IB Comets) 14y 2:11.9 Shelly Marshall (Atoms TC) 2:12.0 Barbara Lawson (Col. Pacers) 2:12.0 Anne Gallaher (Phoenix TC) 2:12.0 Donna Ten Eyck (Col. Pacers) 2:12.3 Kathy Gibbons (Phoenix Fly) 2:12.4 Theresa Rulison (Wolverines) 2:12.5 Linda McCain (Millbrae Lions) 2:13.0 Liane Swegle (Seattle Dynam) 2:13.1 Nancy Mullen (Millbrae Lions) 2:14.0 Jane Mauch (Wills Spikettes) 2:14.5 Kathy Hammond (Un, Calif) 2:14.8 Maria Stearns (Santa Monica) 2:15.0 Kim Koch (Ohio TC) 2:15.1 Beth Hutson (Ohio TC) 2:15.8 Karen Hurlocker (La Mirada) 2:15.9 Nancy Paul (Ventura TC) 13y 2:16.0 Ellen Cornish (Frederick TFC) 2:16.4 Debbie Heald (La Mirada) 2:16.5 Vicki Foltz (Falcon TC)	4:17.3 Francie Johnson (Michigammes) 4:24.3 Doris Brown (Falcon TC) 4:29.2 Trina Hosmer (Falcon TC) 4:30.0 Maria Stearns (SMAA) 4:31.5 Kathy Gibbons (Un, Ariz) 4:32.4 Debbie Heald (La Mirada) 14y 4:32.5 Cheryl Bridges (Wolverines) 4:38.3 Vicki Foltz (Falcon TC) 4:39.1 Robin Evans (Manilla TC) 4:40.0 Eileen Claugus (Wills Sp) 4:41.3 Linda McCain (Millbrae Lions) 4:42.3 Carol Frederick (Michigammes) 4:42.3 Nancy Main (Falcon TC) 4:44.0 Shelley Marshall (Atoms TC) 4:44.0 Shelley Marshall (Atoms TC) 4:44.5 Bardy Langan (Wills Spikettes) 4:45.0 Sue Parks (Wolverines) 4:45.1 Beth Bonner (Un) 4:45.4 Barbara Lawson (Col. Pacers) 4:47.3 Anita Scandura (Suffolk AC) 4:50.4 Nancy Thrman (Phoenix TC) 4:51.5 Gwen Eberle (Ozark TC) 4:52.4 Dino Lowrey (Wills Spikettes) 4:53.0 Nannette Torrey (SD Lancer) 3000 Meters 9:48.1 Beth Bonner (Un) 9:56.2 Caroline Walker (Un) 9:58.0 Cheryl Bridges (Wolverines) 10:03.8 Debbie Heald (La Mirada)	4:47.5 Debbie Heald (La Mirada) 14y 4:50.8 Francie Larrieu (SJ Cindergals) 4:52.2 Maria Stearns (SMAA) 4:52.3 Vicki Foltz (Falcon TC) 4:54.0 Trina Hosmer (Falcon TC) 4:57.9 Nanette Torrey (SD Lancerettes) 4:58.1 Vicki Clark (Houston Astrobelles) 4:59.6 Robin Evans (Manilla TC, Iowa) 5:00.8 Vickie Eberly (Millbrae Lions) 5:02.3 Ellen Cornish (Frederick TFC) 5:02.7 Barbara Lawson (Col. Pacers) 6:03.6 Cheryl Bridges (Wolverines) 6:04.8 Debbie Johnson (Rialto RR) 13y 6:06.0 Eileen Claugus (Wills Spikettes) 6:06.4 Pam Jewell (LB Comets) 6:06.4 Pam Jewell (LB Comets) 6:07.2 Linda McCain (Millbrae Lions) 6:07.2 Judy Graham (LATC) 6:07.9 Sandy Langan (Wills Spikettes) 6:08.5 Ruth Kleinsasser (Rialto RR) 13y 6:09.1 Shelley Marshall (Atoms TC) 6:09.6 Kathleen Pratt (Un of Minn) 6:10.5 Ronalee Slauson (Wills Spikettes) 6:13.6 Sandy Dean (LB Comets) 6:13.9 Carol Frederick (Michigammes) 6:14.0 Sue Parks (Wolverines) 6:14.2 Kathy Dosch (SMAA) 6:15.5 Dino Lowrey (Wills Spikettes)
2:05.3 Francie Johnson (Michigammes) 2:05.5 Terry Hull (Knoxville TC) 2:06.5 Doris Brown (Falcon TC) 2:07.1* Francie Larrieu (SJ Cindergals 2:08.2 Carol Hudson (Albuquerque OC) 2:08.3 Cis Schafer (Millbrae Lions) 2:11.4 Nancy Shafer (Wooster College) 2:11.6 Patty Cape (LB Comets) 14y 2:11.9 Shelly Marshall (Atoms TC) 2:12.0 Borbara Lawson (Col. Pacers) 2:12.0 Anne Gallaher (Phoenix TC) 2:12.0 Donna Ten Eyck (Col. Pacers) 2:12.3 Kathy Gibbons (Phoenix Fly) 2:12.4 Theresa Rulison (Wolverines) 2:12.4 Theresa Rulison (Wolverines) 2:12.6 Linda McCain (Millbrae Lions) 2:13.0 Liane Swegle (Seattle Dynam) 2:13.1 Kim Miller (San Leandro TC) 2:13.4 Nancy Mullen (Millbrae Lions) 2:14.0 Jane Mauch (Wills Spikettes) 2:14.5 Kathy Hammond (Un, Calif) 2:14.8 Maria Stearns (Santa Monica) 2:15.0 Kim Koch (Ohio TC) 2:15.1 Beth Hutson (Ohio TC) 2:15.8 Karen Hurlocker (La Mirada) 2:15.9 Nancy Paul (Ventura TC) 13y 2:16.0 Ellen Cornish (Frederick TFC) 2:16.4 Debbie Heald (La Mirada) 2:16.5 James (Cleveland Rec)	4:17.3 Francie Johnson (Michigammes) 4:24.3 Doris Brown (Falcon TC) 4:29.2 Trina Hosmer (Falcon TC) 4:30.0 Maria Stearns (SMAA) 4:31.5 Kathy Gibbons (Un, Ariz) 4:32.4 Debbie Heald (La Mirada) 14y 4:32.5 Cheryl Bridges (Wolverines) 4:38.3 Vicki Foltz (Falcon TC) 4:39.1 Robin Evans (Manilla TC) 4:40.0 Eileen Claugus (Wills Sp) 4:41.3 Linda McCain (Millbrae Lions) 4:42.3 Carol Frederick (Michigammes) 4:42.3 Nancy Main (Falcon TC) 4:44.0 Shelley Marshall (Atoms TC) 4:44.0 Shelley Marshall (Atoms TC) 4:44.5 Barbara Lawson (Topeka CC) 4:45.0 Sue Parks (Wolverines) 4:45.3 Beth Bonner (Un) 4:45.4 Barbara Lawson (Col. Pacers) 4:47.3 Anita Scandura (Suffolk AC) 4:50.4 Nancy Ihrman (Phoenix TC) 4:51.5 Gwen Eberle (Ozark TC) 4:52.4 Dino Lowrey (Wills Spikettes) 4:53.0 Nannette Torrey (SD Lancer) 3000 Meters 9:44.6 Doris Brown (Falcon TC) 9:48.1 Beth Bonner (Un) 9:56.2 Caroline Walker (Un) 9:58.0 Cheryl Bridges (Wolverines)	4:47.5 Debbie Heald (La Mirada) 14y 4:50.8 Francie Larrieu (SJ Cindergals) 4:52.2 Maria Stearns (SMAA) 4:52.3 Vicki Foltz (Falcon TC) 4:54.0 Trina Hosmer (Falcon TC) 4:57.9 Nanette Torrey (SD Lancerettes) 4:58.1 Vicki Clark (Houston Astrobelles) 4:59.6 Robin Evans (Manilla TC, Iowa) 5:00.8 Vickie Eberly (Millbrae Lions) 5:02.3 Ellen Cornish (Frederick TFC) 5:02.7 Barbara Lawson (Col. Pacers) 5:03.6 Cheryl Bridges (Wolverines) 5:03.9 Kathy Gibbons (Phoenix Flyers) 5:04.8 Debbie Johnson (Rialto RR) 13y 5:06.0 Eileen Claugus (Wills Spikettes) 5:06.4 Pam Jewell (LB Comets) 5:07.2 Linda McCain (Millbrae Lions) 5:07.2 Judy Graham (LATC) 5:07.9 Sandy Langan (Wills Spikettes) 5:08.5 Ruth Kleinsasser (Rialto RR) 13y 5:09.1 Shelley Marshall (Atoms TC) 5:09.6 Kathleen Pratt (Un of Minn) 5:10.5 Ronalee Slauson (Wills Spikettes) 5:13.9 Carol Frederick (Michigammes) 5:14.0 Sue Parks (Wolverines) 5:14.2 Kathy Dosch (SMAA) 5:15.5 Shirley Springer (SJ Cindergals)
2:05.3 Francie Johnson (Michigammes) 2:05.5 Terry Hull (Knoxville TC) 2:06.5 Doris Brown (Falcon TC) 2:07.1* Francie Larrieu (SJ Cindergals) 2:08.2 Carol Hudson (Albuquerque OC) 2:08.3 Cis Schafer (Millbrae Lions) 2:11.4 Nancy Shafer (Wooster College) 2:11.6 Patty Cape (LB Comets) 14y 2:11.9 Shelly Marshall (Atoms TC) 2:12.0 Barbara Lawson (Col. Pacers) 2:12.0 Anne Gallaher (Phoenix TC) 2:12.0 Donna Ten Eyck (Col. Pacers) 2:12.3 Kathy Gibbons (Phoenix Fly) 2:12.3 Marilyn Bastian (FAL) 2:12.4 Theresa Rulison (Wolverines) 2:12.6 Linda McCain (Millbrae Lions) 2:13.0 Liane Swegle (Seattle Dynam) 2:13.2 Kim Miller (San Leandro TC) 2:13.4 Nancy Mullen (Millbrae Lions) 2:14.5 Kathy Hammond (Un, Calif) 2:14.8 Maria Stearns (Santa Monica) 2:15.0 Kim Koch (Ohio TC) 2:15.1 Beth Hutson (Ohio TC) 2:15.8 Karen Hurlocker (La Mirada) 2:15.9 Nancy Paul (Ventura TC) 13y 2:16.0 Elleen Connish (Frederick TFC) 2:16.4 Debbie Heald (La Mirada) 2:16.5 Vicki Foltz (Falcon TC) 2:16.6 James (Cleveland Rec) 2:16.7 Sherry Wells (Oregon TC)	4:17.3 Francie Johnson (Michigammes) 4:24.3 Doris Brown (Falcon TC) 4:29.2 Trina Hosmer (Falcon TC) 4:30.0 Maria Stearns (SMAA) 4:31.5 Kathy Gibbons (Un, Ariz) 4:32.4 Debbie Heald (La Mirada) 14y 4:32.5 Cheryl Bridges (Wolverines) 4:38.3 Vicki Foltz (Falcon TC) 4:39.1 Robin Evans (Manilla TC) 4:40.0 Eileen Claugus (Wills Sp) 4:41.3 Linda McCain (Millbrae Lions) 4:42.3 Carol Frederick (Michigammes) 4:42.3 Nancy Main (Falcon TC) 4:44.0 Shelley Marshall (Atoms TC) 4:44.0 Shelley Marshall (Atoms TC) 4:44.5 Sue Parks (Wolverines) 4:45.3 Beth Bonner (Un) 4:45.4 Barbara Lawson (Col. Pacers) 4:47.3 Anita Scandura (Suffolk AC) 4:50.4 Nancy Thrman (Phoenix TC) 4:51.5 Gwen Eberle (Ozark TC) 4:52.4 Dino Lowrey (Wills Spikettes) 4:53.0 Nannette Torrey (SD Lancer) 3000 Meters 9:44.6 Doris Brown (Falcon TC) 9:48.1 Beth Bonner (Un) 9:58.0 Cheryl Bridges (Wolverines) 10:03.8 Debbie Heald (La Mirada) 10:19.5 Jackie Dixon (SJ Cindergals) 10:22.0 Sandy Dean (IB Comets)	4:47.5 Debbie Heald (La Mirada) 14y 4:50.8 Francie Larrieu (SJ Cindergals) 4:52.2 Maria Stearns (SMAA) 4:52.3 Vicki Foltz (Falcon TC) 4:54.0 Trina Hosmer (Falcon TC) 4:57.9 Nanette Torrey (SD Lancerettes) 4:58.1 Vicki Clark (Houston Astrobelles) 6:50.8 Vickie Eberly (Millbrae Lions) 5:02.3 Ellen Cornish (Frederick TFC) 5:02.7 Barbara Lawson (Col. Pacers) 5:03.9 Kathy Gibbons (Phoenix Flyers) 5:04.8 Debbie Johnson (Rialto RR) 13y 5:06.0 Eileen Claugus (Wills Spikettes) 5:06.4 Pam Jewell (LB Comets) 5:07.2 Linda McCain (Millbrae Lions) 5:07.2 Judy Graham (LATC) 5:09.6 Nancy Main (Falcon TC) 5:09.6 Nancy Main (Falcon TC) 5:09.6 Kathleen Pratt (Un of Minn) 5:10.5 Sandy Dean (LB Comets) 5:13.9 Carol Frederick (Michigammes) 5:14.0 Sue Parks (Wolverines) 5:14.2 Kathy Dosch (SMAA) 5:15.5 Dino Lowrey (Wills Spikettes) 5:16.5 M. Tupper (PAL)
2:05.3 Francie Johnson (Michigammes) 2:05.5 Terry Hull (Knoxville TC) 2:06.5 Doris Brown (Falcon TC) 2:07.1* Francie Larrieu (SJ Cindergals 2:08.2 Carol Hudson (Albuquerque OC) 2:08.3 Cis Schafer (Millbrae Lions) 2:11.4 Nancy Shafer (Wooster College) 2:11.6 Patty Cape (LB Comets) 14y 2:11.9 Shelly Marshall (Atoms TC) 2:12.0 Borbara Lawson (Col. Pacers) 2:12.0 Anne Gallaher (Phoenix TC) 2:12.0 Donna Ten Eyck (Col. Pacers) 2:12.3 Kathy Gibbons (Phoenix Fly) 2:12.4 Theresa Rulison (Wolverines) 2:12.4 Theresa Rulison (Wolverines) 2:12.6 Linda McCain (Millbrae Lions) 2:13.0 Liane Swegle (Seattle Dynam) 2:13.1 Kim Miller (San Leandro TC) 2:13.4 Nancy Mullen (Millbrae Lions) 2:14.0 Jane Mauch (Wills Spikettes) 2:14.5 Kathy Hammond (Un, Calif) 2:14.8 Maria Stearns (Santa Monica) 2:15.0 Kim Koch (Ohio TC) 2:15.1 Beth Hutson (Ohio TC) 2:15.8 Karen Hurlocker (La Mirada) 2:15.9 Nancy Paul (Ventura TC) 13y 2:16.0 Ellen Cornish (Frederick TFC) 2:16.4 Debbie Heald (La Mirada) 2:16.5 James (Cleveland Rec)	4:17.3 Francie Johnson (Michigammes) 4:24.3 Doris Brown (Falcon TC) 4:29.2 Trina Hosmer (Falcon TC) 4:30.0 Maria Stearns (SMAA) 4:31.5 Kathy Gibbons (Un, Ariz) 4:32.4 Debbie Heald (La Mirada) 14y 4:32.5 Cheryl Bridges (Wolverines) 4:38.3 Vicki Foltz (Falcon TC) 4:39.1 Robin Evans (Manilla TC) 4:40.0 Eileen Claugus (Wills Sp) 4:41.3 Linda McCain (Millbrae Lions) 4:42.3 Carol Frederick (Michigammes) 4:42.3 Nancy Main (Falcon TC) 4:44.0 Shelley Marshall (Atoms TC) 4:44.0 Shelley Marshall (Atoms TC) 4:44.5 Sue Parks (Wolverines) 4:45.0 Sue Parks (Wolverines) 4:45.3 Beth Bonner (Un) 4:45.4 Barbara Lawson (Col. Pacers) 4:47.3 Anita Scandura (Suffolk AC) 4:50.4 Nancy Thrman (Phoenix TC) 4:51.5 Gwen Eberle (Ozark TC) 4:52.4 Dino Lowrey (Wills Spikettes) 4:53.0 Nannette Torrey (SD Lancer) 3000 Meters 9:44.6 Doris Brown (Falcon TC) 9:48.1 Beth Bonner (Un) 9:56.2 Caroline Walker (Un) 9:58.0 Cheryl Bridges (Wolverines) 10:03.8 Debbie Heald (La Mirada) 10:19.5 Jackie Dixon (SJ Cindergals) 10:22.0 Sandy Dean (LB Comets)	4:47.5 Debbie Heald (La Mirada) 14y 4:50.8 Francie Larrieu (SJ Cindergals) 4:52.2 Maria Stearns (SMAA) 4:52.3 Vicki Foltz (Falcon TC) 4:54.0 Trina Hosmer (Falcon TC) 4:57.9 Nanette Torrey (SD Lancerettes) 4:58.1 Vicki Clark (Houston Astrobelles) 8:500.8 Vickie Eberly (Millbrae Lions) 5:02.3 Ellen Cornish (Frederick TFC) 5:02.7 Barbara Lawson (Col. Pacers) 5:03.6 Cheryl Bridges (Wolverines) 5:03.9 Kathy Gibbons (Phoenix Flyers) 5:04.8 Debbie Johnson (Rialto RR) 13y 5:06.0 Bileen Claugus (Wills Spikettes) 5:06.4 Pam Jewell (LB Comets) 5:07.2 Linda McCain (Millbrae Lions) 5:07.2 Judy Graham (LATC) 5:07.9 Sandy Langan (Wills Spikettes) 5:08.5 Ruth Kleinsasser (Rialto RR) 13y 5:09.1 Shelley Marshall (Atoms TC) 5:09.6 Nancy Main (Falcon TC) 5:09.6 Kathleen Pratt (Un of Minn) 5:10.5 Ronalee Slauson (Wills Spikettes) 5:13.9 Carol Frederick (Michigammes) 5:14.0 Sue Parks (Wolverines) 5:14.2 Kathy Dosch (SMAA) 5:15.5 Dino Lowrey (Wills Spikettes) 5:16.5 M. Tupper (PAL) 5:18.0 Renee Westcott (La Mirada)
2:05.3 Francie Johnson (Michigammes) 2:05.5 Terry Hull (Knoxville TC) 2:06.5 Doris Brown (Falcon TC) 2:07.1* Francie Larrieu (SJ Cindergals) 2:08.2 Carol Hudson (Albuquerque OC) 2:08.3 Cis Schafer (Millbrae Lions) 2:11.4 Nancy Shafer (Wooster College) 2:11.6 Patty Cape (LB Comets) 14y 2:11.9 Shelly Marshall (Atoms TC) 2:12.0 Barbara Lawson (Col. Pacers) 2:12.0 Anne Gallaher (Phoenix TC) 2:12.0 Donna Ten Eyck (Col. Pacers) 2:12.3 Kathy Gibbons (Phoenix Fly) 2:12.3 Marilyn Bastian (PAL) 2:12.4 Theresa Rulison (Wolverines) 2:12.6 Linda McCain (Millbrae Lions) 2:13.0 Liane Swegle (Seattle Dynam) 2:13.0 Liane Swegle (Seattle Dynam) 2:13.4 Nancy Mullen (Millbrae Lions) 2:14.5 Kathy Hammond (Un, Calif) 2:14.8 Maria Stearns (Santa Monica) 2:14.9 Kathy Hammond (Un, Calif) 2:14.8 Maria Stearns (Santa Monica) 2:15.0 Kim Koch (Ohio TC) 2:15.1 Beth Hutson (Ohio TC) 2:15.8 Karen Hurlocker (La Mirada) 2:15.9 Nancy Paul (Ventura TC) 13y 2:16.0 Ellen Cornish (Frederick TFC) 2:16.4 Debbie Heald (La Mirada) 2:16.5 Vicki Foltz (Falcon TC) 2:16.6 James (Cleveland Rec) 2:16.9 Tena Anex (Wills Spikettes)	4:17.3 Francie Johnson (Michigammes) 4:24.3 Doris Brown (Falcon TC) 4:29.2 Trina Hosmer (Falcon TC) 4:30.0 Maria Stearns (SMAA) 4:31.5 Kathy Gibbons (Un, Ariz) 4:32.4 Debbie Heald (La Mirada) 14y 4:32.5 Cheryl Bridges (Wolverines) 4:38.3 Vicki Foltz (Falcon TC) 4:39.1 Robin Evans (Manilla TC) 4:40.0 Eileen Claugus (Wills Sp) 4:41.3 Linda McCain (Millbrae Lions) 4:42.3 Carol Frederick (Michigammes) 4:42.3 Nancy Main (Falcon TC) 4:44.0 Shelley Marshall (Atoms TC) 4:44.0 Shelley Marshall (Atoms TC) 4:44.5 Sandy Langan (Wills Spikettes) 4:45.0 Sue Parks (Wolverines) 4:45.3 Beth Bonner (Un) 4:45.4 Barbara Lawson (Col. Pacers) 4:47.3 Anita Scandura (Suffolk AC) 4:50.4 Nancy Thrman (Phoenix TC) 4:51.5 Gwen Eberle (Ozark TC) 4:52.4 Dino Lowrey (Wills Spikettes) 4:53.0 Nannette Torrey (SD Lancer) 3000 Meters 9:44.6 Doris Brown (Falcon TC) 9:48.1 Beth Bonner (Un) 9:58.0 Cheryl Bridges (Wolverines) 10:03.8 Debbie Heald (La Mirada) 10:19.5 Jackie Dixon (SJ Cindergals) 10:23.4 Sue Parks (Wolverines)	4:47.5 Debbie Heald (La Mirada) 14y 4:50.8 Francie Larrieu (SJ Cindergals) 4:52.2 Maria Stearns (SMAA) 4:52.3 Vicki Foltz (Falcon TC) 4:54.0 Trina Hosmer (Falcon TC) 4:57.9 Nanette Torrey (SD Lancerettes) 4:58.1 Vicki Clark (Houston Astrobelles) 4:59.6 Robin Evans (Manilla TC, Iowa) 5:00.8 Vickie Eberly (Millbrae Lions) 5:02.3 Ellen Cornish (Frederick TFC) 5:02.7 Barbara Lawson (Col. Pacers) 5:03.6 Cheryl Bridges (Wolverines) 5:04.8 Debbie Johnson (Rialto RR) 13y 5:06.0 Eileen Claugus (Wills Spikettes) 5:06.4 Pam Jewell (LB Comets) 5:07.2 Linda McCain (Millbrae Lions) 5:07.2 Judy Graham (LATC) 5:07.9 Sandy Langan (Wills Spikettes) 5:08.5 Ruth Kleinsasser (Rialto RR) 13y 5:09.1 Shelley Marshall (Atoms TC) 5:09.6 Mancy Main (Falcon TC) 5:09.6 Kathleen Pratt (Un of Minn) 5:10.5 Ronalee Slauson (Wills Spikettes) 5:13.9 Carol Frederick (Michigammes) 5:14.0 Sue Parks (Wolverines) 5:15.5 Shirley Springer (SJ Cindergals) 5:16.5 M. Tupper (PAL) 5:18.0 Renee Westcott (La Mirada) 5:18.0 Packi Ford (Wolverines)
2:05.3 Francie Johnson (Michigammes) 2:05.5 Terry Hull (Knoxville TC) 2:06.5 Doris Brown (Falcon TC) 2:07.1* Francie Larrieu (SJ Cindergals) 2:08.2 Carol Hudson (Albuquerque OC) 2:08.3 Cis Schafer (Millbrae Lions) 2:11.4 Nancy Shafer (Wooster College) 2:11.6 Patty Cape (LB Comets) 14y 2:11.9 Shelly Marshall (Atoms TC) 2:12.0 Barbara Lawson (Col. Pacers) 2:12.0 Anne Gallaher (Phoenix TC) 2:12.0 Donna Ten Eyck (Col. Pacers) 2:12.3 Kathy Gibbons (Phoenix Fly) 2:12.3 Marilyn Bastian (PAL) 2:12.4 Theresa Rulison (Wolverines) 2:12.6 Linda McCain (Millbrae Lions) 2:13.0 Liane Swegle (Seattle Dynam) 2:13.2 Kim Miller (San Leandro TC) 2:13.4 Nancy Mullen (Millbrae Lions) 2:14.5 Kathy Hammond (Un, Calif) 2:14.8 Maria Stearns (Santa Monica) 2:15.0 Kim Koch (Ohio TC) 2:15.1 Beth Hutson (Ohio TC) 2:15.8 Karen Hurlocker (La Mirada) 2:15.9 Nancy Paul (Ventura TC) 13y 2:16.0 Ellen Cornish (Frederick TFC) 2:16.4 Debbie Heald (La Mirada) 2:16.5 Vicki Foltz (Falcon TC) 2:16.6 James (Cleveland Rec) 2:16.9 Tena Anex (Wills Spikettes) 13 2:17.0 Thompson (Phoenix TC)	4:17.3 Francie Johnson (Michigammes) 4:24.3 Doris Brown (Falcon TC) 4:29.2 Trina Hosmer (Falcon TC) 4:30.0 Maria Stearns (SMAA) 4:31.5 Kathy Gibbons (Un, Ariz) 4:32.4 Debbie Heald (La Mirada) 14y 4:32.5 Cheryl Bridges (Wolverines) 4:38.3 Vicki Foltz (Falcon TC) 4:39.1 Robin Evans (Manilla TC) 4:40.0 Eileen Claugus (Wills Sp) 4:41.3 Linda McCain (Millbrae Lions) 4:42.3 Carol Frederick (Michigammes) 4:42.3 Nancy Main (Falcon TC) 4:44.0 Shelley Marshall (Atoms TC) 4:44.0 Shelley Marshall (Atoms TC) 4:44.5 Barbara Lawson (Topeka CC) 4:45.0 Sue Parks (Wolverines) 4:45.3 Beth Bonner (Un) 4:45.4 Barbara Lawson (Col. Pacers) 4:47.3 Anita Scandura (Suffolk AC) 4:50.4 Nancy Thrman (Phoenix TC) 4:51.5 Gwen Eberle (Ozark TC) 4:52.4 Dino Lowrey (Wills Spikettes) 4:53.0 Mannette Torrey (SD Lancer) 3000 Meters 9:44.6 Doris Brown (Falcon TC) 9:48.1 Beth Bonner (Un) 9:58.0 Cheryl Bridges (Wolverines) 10:03.8 Debbie Heald (La Mirada) 10:19.5 Jackie Dixon (SJ Cindergals) 10:23.4 Sue Parks (Wolverines) 10:23.4 Sue Parks (Wolverines)	4:47.5 Debbie Heald (La Mirada) 14y 4:50.8 Francie Larrieu (SJ Cindergals) 4:52.2 Maria Stearns (SMAA) 4:52.3 Vicki Foltz (Falcon TC) 4:54.0 Trina Hosmer (Falcon TC) 4:57.9 Nanette Torrey (SD Lancerettes) 4:58.1 Vicki Clark (Houston Astrobelles) 8:50.8 Vickie Eberly (Millbrac Lions) 5:02.3 Ellen Cornish (Frederick TFC) 5:02.7 Barbara Lawson (Col. Pacers) 5:03.6 Cheryl Bridges (Wolverines) 5:05.9 Kathy Gibbons (Phoenix Flyers) 5:04.8 Debbie Johnson (Rialto RR) 13y 5:06.0 Eileen Claugus (Wills Spikettes) 5:06.4 Pam Jewell (LB Comets) 5:07.2 Linda McCain (Millbrac Lions) 5:07.2 Linda McCain (Millbrac Lions) 5:07.9 Sandy Langan (Wills Spikettes) 5:08.5 Ruth Kleinsasser (Rialto RR) 13y 5:09.1 Shelley Marshall (Atoms TC) 5:09.6 Kathleen Pratt (Un of Minn) 5:10.5 Sondy Dean (LB Comets) 5:13.6 Sandy Dean (LB Comets) 5:13.9 Carol Frederick (Michigammes) 5:14.0 Sue Parks (Wolverines) 5:15.5 Dino Lowrey (Wills Spikettes) 5:16.5 Renee Westcott (La Mirada) 5:18.0 Jacki Ford (Wolverines)
2:05.3 Francie Johnson (Michigammes) 2:05.5 Terry Hull (Knoxville TC) 2:06.5 Doris Brown (Falcon TC) 2:07.1* Francie Larrieu (SJ Cindergals) 2:08.2 Carol Hudson (Albuquerque OC) 2:08.3 Cis Schafer (Millbrae Lions) 2:11.4 Nancy Shafer (Wooster College) 2:11.6 Patty Cape (IB Comets) 14y 2:11.9 Shelly Marshall (Atoms TC) 2:12.0 Barbara Lawson (Col. Pacers) 2:12.0 Anne Gallaher (Phoenix TC) 2:12.0 Donna Ten Eyck (Col. Pacers) 2:12.3 Kathy Gibbons (Phoenix Fly) 2:12.3 Marilyn Bastian (PAL) 2:12.4 Theresa Rulison (Wolverines) 2:12.6 Linda McCain (Millbrae Lions) 2:13.0 Liane Swegle (Seattle Dynam) 2:13.2 Kim Miller (San Leandro TC) 2:13.4 Nancy Mullen (Millbrae Lions) 2:14.5 Kathy Hammond (Un, Calif) 2:14.8 Maria Stearns (Santa Monica) 2:15.0 Kim Koch (Ohio TC) 2:15.1 Beth Hutson (Ohio TC) 2:15.8 Karen Hurlocker (La Mirada) 2:15.9 Nancy Paul (Ventura TC) 13y 2:16.0 Ellen Cornish (Frederick TFC) 2:16.4 Debbie Heald (La Mirada) 2:16.5 Vicki Foltz (Falcon TC) 2:16.9 Tena Anex (Wills Spikettes) 13 2:17.0 Thompson (Phoenix TC) 2:17.1 Sue Dudley (Michigammes)	4:17.3 Francie Johnson (Michigammes) 4:24.3 Doris Brown (Falcon TC) 4:29.2 Trina Hosmer (Falcon TC) 4:30.0 Maria Stearns (SMAA) 4:31.5 Kathy Gibbons (Un, Ariz) 4:32.4 Debbie Heald (La Mirada) 14y 4:32.5 Cheryl Bridges (Wolverines) 4:38.3 Vicki Foltz (Falcon TC) 4:39.1 Robin Evans (Manilla TC) 4:40.0 Eileen Claugus (Wills Sp) 4:41.3 Linda McCain (Millbrae Lions) 4:42.3 Carol Frederick (Michigammes) 4:42.3 Nancy Main (Falcon TC) 4:44.0 Shelley Marshall (Atoms TC) 4:44.0 Shelley Marshall (Atoms TC) 4:44.5 Barbara Lawson (Topeka CC) 4:45.0 Sue Parks (Wolverines) 4:45.3 Beth Bonner (Un) 4:45.4 Barbara Lawson (Col. Pacers) 4:47.3 Anita Scandura (Suffolk AC) 4:50.4 Nancy Thrman (Phoenix TC) 4:51.5 Gwen Eberle (Ozark TC) 4:52.4 Dino Lowrey (Wills Spikettes) 4:53.0 Mannette Torrey (SD Lancer) 3000 Meters 9:44.6 Doris Brown (Falcon TC) 9:48.1 Beth Bonner (Un) 9:58.0 Cheryl Bridges (Wolverines) 10:03.8 Debbie Heald (La Mirada) 10:19.5 Jackie Dixon (SJ Cindergals) 10:23.4 Sue Parks (Wolverines) 10:23.4 Sue Parks (Wolverines)	4:47.5 Debbie Heald (La Mirada) 14y 4:50.8 Francie Larrieu (SJ Cindergals) 4:52.2 Maria Stearns (SMAA) 4:52.3 Vicki Foltz (Falcon TC) 4:54.0 Trina Hosmer (Falcon TC) 4:57.9 Nanette Torrey (SD Lancerettes) 4:58.1 Vicki Clark (Houston Astrobelles) 4:59.6 Robin Evans (Manilla TC, Iowa) 5:00.8 Vickie Eberly (Millbrae Lions) 5:02.3 Ellen Cornish (Frederick TFC) 5:02.7 Barbara Lawson (Col. Pacers) 5:03.6 Cheryl Bridges (Wolverines) 5:04.8 Debbie Johnson (Rialto RR) 13y 5:06.0 Eileen Claugus (Wills Spikettes) 5:06.4 Pam Jewell (LB Comets) 5:07.2 Judy Graham (LATC) 5:07.9 Sandy Langan (Wills Spikettes) 5:08.5 Ruth Kleinsasser (Rialto RR) 13y 5:09.1 Shelley Marshall (Atoms TC) 5:09.6 Kathleen Pratt (Un of Minn) 5:10.5 Ronalee Slauson (Wills Spikettes) 5:13.6 Sandy Dean (LB Comets) 5:13.9 Carol Frederick (Michigammes) 5:14.0 Sue Parks (Wolverines) 5:15.5 Shirley Springer (SJ Cindergals) 5:16.5 M. Tupper (PAL) 5:18.1 Lucille Jones (Albuquerque OC)
2:05.3 Francie Johnson (Michigammes) 2:05.5 Terry Hull (Knoxville TC) 2:06.5 Doris Brown (Falcon TC) 2:07.1* Francie Larrieu (SJ Cindergals) 2:08.2 Carol Hudson (Albuquerque OC) 2:08.3 Cis Schafer (Millbrae Lions) 2:11.4 Nancy Shafer (Wooster College) 2:11.6 Patty Cape (LB Comets) 14y 2:11.9 Shelly Marshall (Atoms TC) 2:12.0 Barbara Lawson (Col. Pacers) 2:12.0 Anne Gallaher (Phoenix TC) 2:12.0 Donna Ten Eyck (Col. Pacers) 2:12.3 Kathy Gibbons (Phoenix Fly) 2:12.3 Marilyn Bastian (FAL) 2:12.4 Theresa Rulison (Wolverines) 2:12.6 Linda McCain (Millbrae Lions) 2:13.0 Liane Swegle (Seattle Dynam) 2:13.0 Liane Swegle (Seattle Dynam) 2:13.2 Kim Miller (San Leandro TC) 2:13.4 Nancy Mullen (Millbrae Lions) 2:14.5 Nancy Mullen (Millbrae Lions) 2:14.6 Jane Mauch (Wills Spikettes) 2:14.5 Kathy Hammond (Un, Calif) 2:14.8 Maria Stearns (Santa Monica) 2:15.0 Kim Koch (Ohio TC) 2:15.1 Beth Hutson (Ohio TC) 2:15.8 Karen Hurlocker (La Mirada) 2:15.8 Eileen Claugus (Wills Spik) 2:15.9 Nancy Paul (Ventura TC) 13y 2:16.0 Ellen Cornish (Frederick TFC) 2:16.4 Debbie Heald (La Mirada) 2:16.5 Vicki Foltz (Falcon TC) 2:16.6 James (Cleveland Rec) 2:16.7 Sherry Wells (Oregon TC) 2:16.9 Tena Anex (Wills Spikettes) 13 2:17.0 Thompson (Phoenix TC) 2:17.1 Sue Dudley (Michigammes) 2:17.2 Judy Graham (LATC)	4:17.3 Francie Johnson (Michigammes) 4:24.3 Doris Brown (Falcon TC) 4:29.2 Trina Hosmer (Falcon TC) 4:30.0 Maria Stearns (SMAA) 4:31.5 Kathy Gibbons (Un, Ariz) 4:32.4 Debbie Heald (La Mirada) 14y 4:32.5 Cheryl Bridges (Wolverines) 4:38.3 Vicki Foltz (Falcon TC) 4:39.1 Robin Evans (Manilla TC) 4:40.0 Eileen Claugus (Wills Sp) 4:41.3 Linda McCain (Millbrae Lions) 4:42.3 Carol Frederick (Michigammes) 4:42.3 Nancy Main (Falcon TC) 4:44.0 Shelley Marshall (Atoms TC) 4:44.0 Sandy Langan (Wills Spikettes) 4:44.5 Sandy Langan (Wills Spikettes) 4:45.0 Sue Parks (Wolverines) 4:45.3 Beth Bonner (Un) 4:45.4 Barbara Lawson (Col. Pacers) 4:47.3 Anita Scandura (Suffolk AC) 4:50.4 Nancy Thrman (Phoenix TC) 4:51.5 Gwen Eberle (Ozark TC) 4:52.4 Dino Lowrey (Wills Spikettes) 4:53.0 Nannette Torrey (SD Lancer) 3000 Meters 9:44.6 Doris Brown (Falcon TC) 9:48.1 Beth Bonner (Un) 9:58.0 Cheryl Bridges (Wolverines) 10:03.8 Debbie Heald (La Mirada) 10:19.5 Jackie Dixon (SJ Cindergals) 10:22.0 Sandy Dean (IB Comets) 10:27.2 Lucille Jones (Albuquerque OC) 10:27.5 Pam Jewell (IB Comets)	4:47.5 Debbie Heald (La Mirada) 14y 4:50.8 Francie Larrieu (SJ Cindergals) 4:52.2 Maria Stearns (SMAA) 4:52.3 Vicki Foltz (Falcon TC) 4:54.0 Trina Hosmer (Falcon TC) 4:57.9 Nanette Torrey (SD Lancerettes) 4:58.1 Vicki Clark (Houston Astrobelles) 4:59.6 Robin Evans (Manilla TC, Iowa) 5:00.8 Vickie Eberly (Millbrae Lions) 5:02.3 Ellen Cornish (Frederick TFC) 5:02.7 Barbara Lawson (Col. Pacers) 5:03.6 Cheryl Bridges (Wolverines) 5:04.8 Debbie Johnson (Rialto RR) 13y 5:06.0 Eileen Claugus (Wills Spikettes) 5:06.4 Pam Jewell (LB Comets) 5:07.2 Linda McCain (Millbrae Lions) 5:07.2 Judy Graham (LATC) 5:07.9 Sandy Langan (Wills Spikettes) 5:08.5 Ruth Kleinsasser (Rialto RR) 13y 5:09.1 Shelley Marshall (Atoms TC) 5:09.6 Kathleen Pratt (Un of Minn) 5:10.5 Ronalee Slauson (Wills Spikettes) 5:13.9 Carol Frederick (Michigammes) 5:14.0 Sue Parks (Wolverines) 5:14.2 Kathy Dosch (SMAA) 5:15.5 Dino Lowrey (Wills Spikettes) 5:15.5 Shirley Springer (SJ Cindergals) 5:18.0 Jacki Ford (Wolverines) 5:18.1 Lucille Jones (Albuquerque OC) 5:18.8 Ann Forshee (??) 13y
2:05.3 Francie Johnson (Michigammes) 2:05.5 Terry Hull (Knoxville TC) 2:06.5 Doris Brown (Falcon TC) 2:07.1* Francie Larrieu (SJ Cindergals) 2:08.2 Carol Hudson (Albuquerque OC) 2:08.3 Cis Schafer (Millbrae Lions) 2:11.4 Nancy Shafer (Wooster College) 2:11.6 Patty Cape (LB Comets) 14y 2:11.9 Shelly Marshall (Atoms TC) 2:12.0 Barbara Lawson (Col. Pacers) 2:12.0 Anne Gallaher (Phoenix TC) 2:12.0 Donna Ten Eyck (Col. Pacers) 2:12.3 Kathy Gibbons (Phoenix Fly) 2:12.3 Marilyn Bastian (FAL) 2:12.4 Theresa Rulison (Wolverines) 2:12.6 Linda McCain (Millbrae Lions) 2:13.0 Liane Swegle (Seattle Dynam) 2:13.0 Liane Swegle (Seattle Dynam) 2:13.2 Kim Miller (San Leandro TC) 2:13.4 Nancy Mullen (Millbrae Lions) 2:14.5 Nancy Mullen (Millbrae Lions) 2:14.6 Jane Mauch (Wills Spikettes) 2:14.5 Kathy Hammond (Un, Calif) 2:14.8 Maria Stearns (Santa Monica) 2:15.0 Kim Koch (Ohio TC) 2:15.1 Beth Hutson (Ohio TC) 2:15.8 Karen Hurlocker (La Mirada) 2:15.8 Eileen Claugus (Wills Spik) 2:15.9 Nancy Paul (Ventura TC) 13y 2:16.0 Ellen Cornish (Frederick TFC) 2:16.4 Debbie Heald (La Mirada) 2:16.5 Vicki Foltz (Falcon TC) 2:16.6 James (Cleveland Rec) 2:16.7 Sherry Wells (Oregon TC) 2:16.9 Tena Anex (Wills Spikettes) 13 2:17.0 Thompson (Phoenix TC) 2:17.1 Sue Dudley (Michigammes) 2:17.2 Judy Graham (LATC)	4:17.3 Francie Johnson (Michigammes) 4:24.3 Doris Brown (Falcon TC) 4:29.2 Trina Hosmer (Falcon TC) 4:30.0 Maria Stearns (SMAA) 4:31.5 Kathy Gibbons (Un, Ariz) 4:32.4 Debbie Heald (La Mirada) 14y 4:32.5 Cheryl Bridges (Wolverines) 4:38.3 Vicki Foltz (Falcon TC) 4:39.1 Robin Evans (Manilla TC) 4:40.0 Eileen Claugus (Wills Sp) 4:41.3 Linda McCain (Millbrae Lions) 4:42.3 Carol Frederick (Michigammes) 4:42.3 Nancy Main (Falcon TC) 4:44.0 Shelley Marshall (Atoms TC) 4:44.0 Sandy Langan (Wills Spikettes) 4:44.5 Sandy Langan (Wills Spikettes) 4:45.0 Sue Parks (Wolverines) 4:45.3 Beth Bonner (Un) 4:45.4 Barbara Lawson (Col. Pacers) 4:47.3 Anita Scandura (Suffolk AC) 4:50.4 Nancy Thrman (Phoenix TC) 4:51.5 Gwen Eberle (Ozark TC) 4:52.4 Dino Lowrey (Wills Spikettes) 4:53.0 Nannette Torrey (SD Lancer) 3000 Meters 9:44.6 Doris Brown (Falcon TC) 9:48.1 Beth Bonner (Un) 9:58.0 Cheryl Bridges (Wolverines) 10:03.8 Debbie Heald (La Mirada) 10:19.5 Jackie Dixon (SJ Cindergals) 10:22.0 Sandy Dean (IB Comets) 10:27.2 Lucille Jones (Albuquerque OC) 10:27.5 Pam Jewell (IB Comets)	4:47.5 Debbie Heald (La Mirada) 14y 4:50.8 Francie Larrieu (SJ Cindergals) 4:52.2 Maria Stearns (SMAA) 4:52.3 Vicki Foltz (Falcon TC) 4:54.0 Trina Hosmer (Falcon TC) 4:57.9 Nanette Torrey (SD Lancerettes) 4:58.1 Vicki Clark (Houston Astrobelles) 6:50.8 Vickie Eberly (Millbrae Lions) 5:02.3 Ellen Cornish (Frederick TFC) 5:02.7 Barbara Lawson (Col. Pacers) 5:03.6 Cheryl Bridges (Wolverines) 5:03.9 Kathy Gibbons (Phoenix Flyers) 5:04.8 Debbie Johnson (Rialto RR) 13y 5:06.0 Eileen Claugus (Wills Spikettes) 5:06.4 Pam Jewell (LB Comets) 5:07.2 Linda McCain (Millbrae Lions) 5:07.2 Judy Graham (LATC) 5:07.9 Sandy Langan (Wills Spikettes) 6:08.5 Ruth Kleinsasser (Rialto RR) 13y 6:09.6 Nancy Main (Falcon TC) 6:09.6 Kathleen Pratt (Un of Minn) 6:10.5 Ronalee Slauson (Wills Spikettes) 6:13.9 Carol Frederick (Michigammes) 6:14.0 Sue Parks (Wolverines) 6:14.0 Sue Parks (Wolverines) 6:14.2 Kathy Dosch (SMAA) 6:15.5 Dino Lowrey (Wills Spikettes) 6:16.5 M. Tupper (PAL) 6:18.0 Jacki Ford (Wolverines) 6:18.1 Lucille Jones (Albuquerque OC) 6:18.8 Ann Forshee (2?) 13v
2:05.3 Francie Johnson (Michigammes) 2:05.5 Terry Hull (Knoxville TC) 2:06.5 Doris Brown (Falcon TC) 2:07.1* Francie Larrieu (SJ Cindergals) 2:08.2 Carol Hudson (Albuquerque OC) 2:08.3 Cis Schafer (Millbrae Lions) 2:11.4 Nancy Shafer (Wooster College) 2:11.6 Patty Cape (LB Comets) 14y 2:11.9 Shelly Marshall (Atoms TC) 2:12.0 Barbara Lawson (Col. Pacers) 2:12.0 Anne Gallaher (Phoenix TC) 2:12.0 Donna Ten Eyck (Col. Pacers) 2:12.3 Kathy Gibbons (Phoenix Fly) 2:12.4 Theresa Rulison (Wolverines) 2:12.5 Linda McCain (Millbrae Lions) 2:13.0 Liane Swegle (Seattle Dynam) 2:13.2 Kim Miller (San Leandro TC) 2:13.4 Nancy Mullen (Millbrae Lions) 2:14.5 Kathy Hammond (Un, Calif) 2:14.8 Maria Stearns (Santa Monica) 2:15.0 Kim Koch (Ohio TC) 2:15.1 Beth Hutson (Ohio TC) 2:15.8 Karen Hurlocker (La Mirada) 2:15.8 Eileen Claugus (Wills Spik) 2:15.9 Nancy Paul (Ventura TC) 13y 2:16.0 Ellen Cornish (Frederick TFC) 2:16.4 Debbie Heald (La Mirada) 2:16.5 Vicki Foltz (Falcon TC) 2:16.9 Tena Anex (Wills Spikettes) 2:14.0 Sherry Wells (Oregon TC) 2:16.9 Tena Anex (Wills Spikettes) 13:17.0 Thompson (Phoenix TC) 2:17.1 Sue Dudley (Michigammes) 2:17.2 Judy Graham (LATC) 2:17.5 Shirley Springer (SJ Cindergal	4:17.3 Francie Johnson (Michigammes) 4:24.3 Doris Brown (Falcon TC) 4:29.2 Trina Hosmer (Falcon TC) 4:30.0 Maria Stearns (SMAA) 4:31.5 Kathy Gibbons (Un, Ariz) 4:32.4 Debbie Heald (La Mirada) 14y 4:32.5 Cheryl Bridges (Wolverines) 4:38.3 Vicki Foltz (Falcon TC) 4:39.1 Robin Evans (Manilla TC) 4:40.0 Eileen Claugus (Wills Sp) 4:41.3 Linda McCain (Millbrae Lions) 4:42.3 Carol Frederick (Michigammes) 4:42.3 Nancy Main (Falcon TC) 4:44.0 Shelley Marshall (Atoms TC) 4:44.0 Shelley Marshall (Atoms TC) 4:44.5 Sue Parks (Wolverines) 4:45.3 Beth Bonner (Un) 4:45.4 Barbara Lawson (Col. Pacers) 4:47.3 Anita Scandura (Suffolk AC) 4:50.4 Nancy Thrman (Phoenix TC) 4:51.5 Gwen Eberle (Ozark TC) 4:52.4 Dino Lowrey (Wills Spikettes) 4:53.0 Nannette Torrey (SD Lancer) 3000 Meters 9:44.6 Doris Brown (Falcon TC) 9:48.1 Beth Bonner (Un) 9:56.2 Caroline Walker (Un) 9:56.2 Caroline Walker (Un) 9:58.0 Cheryl Bridges (Wolverines) 10:03.8 Debbie Heald (La Mirada) 10:19.5 Jackie Dixon (SJ Cindergals) 10:27.2 Lucille Jones (Albuquerque OC) 10:27.5 Pam Jewell (LB Comets) 10:37.0 Pam Bagian (Wolverines)	4:47.5 Debbie Heald (La Mirada) 14y 4:50.8 Francie Larrieu (SJ Cindergals) 4:52.2 Maria Stearns (SMAA) 4:52.3 Vicki Foltz (Falcon TC) 4:54.0 Trina Hosmer (Falcon TC) 4:57.9 Nanette Torrey (SD Lancerettes) 4:58.1 Vicki Clark (Houston Astrobelles) 6:50.8 Vickie Eberly (Millbrae Lions) 5:02.3 Ellen Cornish (Frederick TFC) 5:02.7 Barbara Lawson (Col. Pacers) 5:03.9 Kathy Gibbons (Phoenix Flyers) 5:04.8 Debbie Johnson (Rialto RR) 13y 5:06.0 Eileen Claugus (Wills Spikettes) 5:06.4 Pam Jewell (LB Comets) 5:07.2 Linda McCain (Millbrae Lions) 5:07.2 Linda McCain (Millbrae Lions) 5:07.2 Judy Graham (LATC) 5:07.9 Sandy Langan (Wills Spikettes) 5:08.5 Ruth Kleinsasser (Rialto RR) 13y 5:09.1 Shelley Marshall (Atoms TC) 5:09.6 Nancy Main (Falcon TC) 5:09.6 Kathleen Pratt (Un of Minn) 5:10.5 Ronalee Slauson (Wills Spikettes) 5:13.9 Carol Frederick (Michigammes) 5:14.0 Sue Parks (Wolverines) 5:14.2 Kathy Dosch (SMAA) 5:15.5 Dino Lowrey (Wills Spikettes) 5:18.0 Shirley Springer (SJ Cindergals) 5:18.0 Jacki Ford (Wolverines) 5:18.1 Lucille Jones (Albuquerque OC) 5:18.8 Ann Forshee (??) 13y 5:19.5 Paula Strack (Kettering)
2:05.3 Francie Johnson (Michigammes) 2:05.5 Terry Hull (Knoxville TC) 2:06.5 Doris Brown (Falcon TC) 2:07.1* Francie Larrieu (SJ Cindergals) 2:08.2 Carol Hudson (Albuquerque OC) 2:08.3 Cis Schafer (Millbrae Lions) 2:11.4 Nancy Shafer (Wooster College) 2:11.6 Patty Cape (LB Comets) 14y 2:11.9 Shelly Marshall (Atoms TC) 2:12.0 Barbara Lawson (Col. Pacers) 2:12.0 Anne Gallaher (Phoenix TC) 2:12.0 Donna Ten Eyck (Col. Pacers) 2:12.3 Kathy Gibbons (Phoenix Fly) 2:12.3 Marilyn Bastian (PAL) 2:12.4 Theresa Rulison (Wolverines) 2:12.6 Linda McCain (Millbrae Lions) 2:13.0 Liane Swegle (Seattle Dynam) 2:13.0 Liane Swegle (Seattle Dynam) 2:13.4 Nancy Mullen (Millbrae Lions) 2:14.5 Kathy Hammond (Un, Calif) 2:14.8 Maria Stearns (Santa Monica) 2:15.0 Kim Koch (Ohio TC) 2:15.1 Beth Hutson (Ohio TC) 2:15.1 Beth Hutson (Ohio TC) 2:15.8 Karen Hurlocker (La Mirada) 2:15.9 Nancy Paul (Ventura TC) 13y 2:16.0 Ellen Cornish (Frederick TFC) 2:16.4 Debbie Heald (La Mirada) 2:16.5 Vicki Foltz (Falcon TC) 2:16.9 James (Cleveland Rec) 2:16.7 Sherry Wells (Oregon TC) 2:16.9 Tena Anex (Wills Spikettes) 2:17.1 Thompson (Phoenix TC) 2:17.2 Sue Dudley (Michigammes) 2:17.2 Shirley Springer (SJ Cindergal) 2:17.5 Shirley Springer (SJ Cindergal) 2:17.5 Jane Galie (SITC)	4:17.3 Francie Johnson (Michigammes) 4:24.3 Doris Brown (Falcon TC) 4:29.2 Trina Hosmer (Falcon TC) 4:30.0 Maria Stearns (SMAA) 4:31.5 Kathy Gibbons (Un, Ariz) 4:32.4 Debbie Heald (La Mirada) 14y 4:32.5 Cheryl Bridges (Wolverines) 4:38.3 Vicki Foltz (Falcon TC) 4:39.1 Robin Evans (Manilla TC) 4:40.0 Eileen Claugus (Wills Sp) 4:41.3 Linda McCain (Millbrae Lions) 4:42.3 Carol Frederick (Michigammes) 4:42.3 Nancy Main (Falcon TC) 4:44.0 Shelley Marshall (Atoms TC) 4:44.0 Sandy Langan (Wills Spikettes) 4:44.5 Sandy Langan (Wills Spikettes) 4:45.0 Sue Parks (Wolverines) 4:45.3 Beth Bonner (Un) 4:45.4 Barbara Lawson (Col. Pacers) 4:47.3 Anita Scandura (Suffolk AC) 4:50.4 Nancy Thrman (Phoenix TC) 4:51.5 Gwen Eberle (Ozark TC) 4:52.4 Dino Lowrey (Wills Spikettes) 4:53.0 Nannette Torrey (SD Lancer) 3000 Meters 9:44.6 Doris Brown (Falcon TC) 9:48.1 Beth Bonner (Un) 9:58.0 Cheryl Bridges (Wolverines) 10:03.8 Debbie Heald (La Mirada) 10:19.5 Jackie Dixon (SJ Cindergals) 10:22.0 Sandy Dean (IB Comets) 10:27.2 Lucille Jones (Albuquerque OC) 10:27.5 Pam Jewell (IB Comets)	4:47.5 Debbie Heald (La Mirada) 14y 4:50.8 Francie Larrieu (SJ Cindergals) 4:52.2 Maria Stearns (SMAA) 4:52.3 Vicki Foltz (Falcon TC) 4:54.0 Trina Hosmer (Falcon TC) 4:57.9 Nanette Torrey (SD Lancerettes) 4:58.1 Vicki Clark (Houston Astrobelles) 4:59.6 Robin Evans (Manilla TC, Iowa) 5:00.8 Vickie Eberly (Millbrae Lions) 5:02.3 Ellen Cornish (Frederick TFC) 5:02.7 Barbara Lawson (Col. Pacers) 5:03.6 Cheryl Bridges (Wolverines) 5:04.8 Debbie Johnson (Rialto RR) 13y 5:06.0 Eileen Claugus (Wills Spikettes) 5:06.4 Pam Jewell (LB Comets) 5:07.2 Linda McCain (Millbrae Lions) 5:07.2 Judy Graham (LATC) 5:07.9 Sandy Langan (Wills Spikettes) 5:08.5 Ruth Kleinsasser (Rialto RR) 13y 5:09.1 Shelley Marshall (Atoms TC) 5:09.6 Kathleen Pratt (Un of Minn) 5:10.5 Ronalee Slauson (Wills Spikettes) 5:13.9 Carol Frederick (Michigammes) 5:14.0 Sue Parks (Wolverines) 5:14.2 Kathy Dosch (SMAA) 5:15.5 Dino Lowrey (Wills Spikettes) 5:15.5 Shirley Springer (SJ Cindergals) 5:18.0 Jacki Ford (Wolverines) 5:18.1 Lucille Jones (Albuquerque OC) 5:18.8 Ann Forshee (??) 13y
2:05.3 Francie Johnson (Michigammes) 2:05.5 Terry Hull (Knoxville TC) 2:06.5 Doris Brown (Falcon TC) 2:07.1* Francie Larrieu (SJ Cindergals) 2:08.2 Carol Hudson (Albuquerque OC) 2:08.3 Cis Schafer (Millbrae Lions) 2:11.4 Nancy Shafer (Wooster College) 2:11.6 Patty Cape (LB Comets) 14y 2:11.9 Shelly Marshall (Atoms TC) 2:12.0 Barbara Lawson (Col. Pacers) 2:12.0 Anne Gallaher (Phoenix TC) 2:12.0 Donna Ten Eyck (Col. Pacers) 2:12.3 Kathy Gibbons (Phoenix Fly) 2:12.4 Theresa Rulison (Wolverines) 2:12.5 Linda McCain (Millbrae Lions) 2:13.0 Liane Swegle (Seattle Dynam) 2:13.2 Kim Miller (San Leandro TC) 2:13.4 Nancy Mullen (Millbrae Lions) 2:14.5 Kathy Hammond (Un, Calif) 2:14.8 Maria Stearns (Santa Monica) 2:15.0 Kim Koch (Ohio TC) 2:15.1 Beth Hutson (Ohio TC) 2:15.8 Karen Hurlocker (La Mirada) 2:15.8 Eileen Claugus (Wills Spik) 2:15.9 Nancy Paul (Ventura TC) 13y 2:16.0 Ellen Cornish (Frederick TFC) 2:16.4 Debbie Heald (La Mirada) 2:16.5 Vicki Foltz (Falcon TC) 2:16.9 Tena Anex (Wills Spikettes) 2:14.0 Sherry Wells (Oregon TC) 2:16.9 Tena Anex (Wills Spikettes) 13:17.0 Thompson (Phoenix TC) 2:17.1 Sue Dudley (Michigammes) 2:17.2 Judy Graham (LATC) 2:17.5 Shirley Springer (SJ Cindergal	4:17.3 Francie Johnson (Michigammes) 4:24.3 Doris Brown (Falcon TC) 4:29.2 Trina Hosmer (Falcon TC) 4:30.0 Maria Stearns (SMAA) 4:31.5 Kathy Gibbons (Un, Ariz) 4:32.4 Debbie Heald (La Mirada) 14y 4:32.5 Cheryl Bridges (Wolverines) 4:38.3 Vicki Foltz (Falcon TC) 4:39.1 Robin Evans (Manilla TC) 4:40.0 Eileen Claugus (Wills Sp) 4:41.3 Linda McCain (Millbrae Lions) 4:42.3 Carol Frederick (Michigammes) 4:42.3 Nancy Main (Falcon TC) 4:44.0 Shelley Marshall (Atoms TC) 4:44.0 Shelley Marshall (Atoms TC) 4:44.5 Sue Parks (Wolverines) 4:45.3 Beth Bonner (Un) 4:45.4 Barbara Lawson (Col. Pacers) 4:47.3 Anita Scandura (Suffolk AC) 4:50.4 Nancy Thrman (Phoenix TC) 4:51.5 Gwen Eberle (Ozark TC) 4:52.4 Dino Lowrey (Wills Spikettes) 4:53.0 Nannette Torrey (SD Lancer) 3000 Meters 9:44.6 Doris Brown (Falcon TC) 9:48.1 Beth Bonner (Un) 9:56.2 Caroline Walker (Un) 9:56.2 Caroline Walker (Un) 9:58.0 Cheryl Bridges (Wolverines) 10:03.8 Debbie Heald (La Mirada) 10:19.5 Jackie Dixon (SJ Cindergals) 10:27.2 Lucille Jones (Albuquerque OC) 10:27.5 Pam Jewell (LB Comets) 10:37.0 Pam Bagian (Wolverines)	4:47.5 Debbie Heald (La Mirada) 14y 4:50.8 Francie Larrieu (SJ Cindergals) 4:52.2 Maria Stearns (SMAA) 4:52.3 Vicki Foltz (Falcon TC) 4:54.0 Trina Hosmer (Falcon TC) 4:57.9 Nanette Torrey (SD Lancerettes) 4:58.1 Vicki Clark (Houston Astrobelles) 6:50.8 Vickie Eberly (Millbrae Lions) 5:02.3 Ellen Cornish (Frederick TFC) 5:02.7 Barbara Lawson (Col. Pacers) 5:03.9 Kathy Gibbons (Phoenix Flyers) 5:04.8 Debbie Johnson (Rialto RR) 13y 5:06.0 Eileen Claugus (Wills Spikettes) 5:06.4 Pam Jewell (LB Comets) 5:07.2 Linda McCain (Millbrae Lions) 5:07.2 Linda McCain (Millbrae Lions) 5:07.2 Judy Graham (LATC) 5:07.9 Sandy Langan (Wills Spikettes) 5:08.5 Ruth Kleinsasser (Rialto RR) 13y 5:09.1 Shelley Marshall (Atoms TC) 5:09.6 Nancy Main (Falcon TC) 5:09.6 Kathleen Pratt (Un of Minn) 5:10.5 Ronalee Slauson (Wills Spikettes) 5:13.9 Carol Frederick (Michigammes) 5:14.0 Sue Parks (Wolverines) 5:14.2 Kathy Dosch (SMAA) 5:15.5 Dino Lowrey (Wills Spikettes) 5:18.0 Shirley Springer (SJ Cindergals) 5:18.0 Jacki Ford (Wolverines) 5:18.1 Lucille Jones (Albuquerque OC) 5:18.8 Ann Forshee (??) 13y 5:19.5 Paula Strack (Kettering)

1970 USA LIST (Continued)

	22.5 CHI Cheen (Linco) 7.5 And Johnson (Linco) 7.5 And		() ()	~ <i>,</i>
Description Charge (LATC) 20176 Chic Chang (LATC) 20178 Martha Watson (Team State) 20178 Martha Watson (Te	Display Charles Display Ch	12.8 Chi Cheng (LATC) 13.3 Pat Johnson (Angels TC) 13.4 Mamie Rallins (MDYF) 13.6 Jan Glotzer (Phoenix TC) 13.6 Pat Donnelly (MMissiles) 13.5w 13.8 Lacey O'Neal (SITC) 13.8 Cheryl Rogers (Illini TC) 13.6w 13.9 Deanne Carlsen (Laurel TC) 14.0 Joanne Dean (Ambler OC) 14.0 Judy Vernon (Ozark TC) 14.1 Marilyn King (Millbrae) 14.2 Pat Hawkins (Atoms TC) 14.3 Carmen Smith (Atoms TC) 14.3 Dianne Spangler (CCS) 14.4 Pat Bank (LATC) 14.4 Alberta Martin (LATC) 14.2w 14.4 Carol Thomson (Delaware TFC) 14.5 Mavis Laing (Phoenix TC) 14.5 Sallie Caton (Albuquerque OC) 14.6 Jayne Frederick (Col. Pacers) 14.6 Barb Vanersvelie (Iowa TC) 14.7 Mary Lallum (Kalispell) 14.7 Pat Skelley (Wooster College) 14.7 Gwen Noekstra (Iowa TC) 14.8 Janel Dehart (Towa TC) 14.8 Janel Dehart (Towa TC) 14.8 Barbara Pickel (Millbrae) 14.8 Barbara Pickel (Millbrae) 14.9 Annie Cullum (Clev. Rec)	26.6 Chi Cheng (LATC) 26.7 Pat Hawkins (Atoms TC) 26.1w 26.9 Pat Donnelly (MMissiles) 27.2 Pat Johnson (Angels) 26.7w 27.3 Deanne Dean (Ambler) 27.6w 27.8 Deanne Carlsen (Laurel TC) 27.8 Alberta Martin (LATC) 27.8 Deborah Payne (LATC) 28.1 Judy Vernon (Ozark) 27.6w 28.4 Carla Coffey (Murray State) 28.4 LaVonne Neal (Phil Hawks) 28.3w 28.5 Mamie Rallins (MDYF) 27.5w 28.5 Donna Schulenberg (MDYF) 28.5 Marilyn King (Millbrae Lions) 28.7 Dianne Spangler (CCS) 28.6w 28.8 Carol Thomson (Delaware TFC) 28.8 Carmen Smith (Atoms TC) 28.8 Susan Anthony (Angels TC) 28.9 Vikki Lind (Col. Pacers) 28.9 Yvonne Richardson (Un, Oregon) 29.0 Heidi Davidson (Oregon TC) 29.0 Peggy Price (Un, Oregon) 29.1 Cindy Cowan (Frederick TFC) 29.1 Janene Jaton (Angels) 28.0w 29.4 Connie Peterson (III TC) 29.2w	5'8 Audrey Walker (Topeka Cosmo Club) 5'8 Sally Plihal (Tyndall AC) 5'8 Brenda Simpson (MMissiles) 5'6% Toni Churchill (Nebraska TC) 5'6% Jill Halgrimson (MDYF) 5'5 Kim Favorite (Un, Oregon) 5'5 Susie Snider (Un, Texas) 5'4% Dora Roberts (SJVAC) 5'4% Pat Bank (LATC) 5'4% Jan Dill (Lakewood) 13y 5'4 Linda Bingeli (Topeka CC) 5'4 Mitzi McMillan (?) 13y 5'4 Pat Shipley (Indiana State) 5'4 Connie Peterson (Illini TC) 5'4 Shirley Lagestee (Un, Oregon) 5'4 Margie Fox (Dave's Speedettes) 5'4 Vann Abrams (Detroit Striders) 5'4 Sandy Goldsberry (Lakewood) 5'4 Cam Conly (Un, Calif) 5'3% Marilyn King (Millbrae) 5'3% Ronda Madreicall (Calan AA) 5'3% Jan Glotzer (Phoenix TC) 5'3 Sue Parks (Wolverines) 5'3 Barbara Bates (Kirkwood TC) 5'3 Linda Rowe (Un, Iowa) 5'3 Jan Conner (Wabash Valley TC) 5'3 Stephanie Mitchell (Un, Montana) 5'3 Patricia Chatman (Texas Sth) 5'3 Stanelia Mallard (Col. Pacers) 5'3 Clarinda Chesser (Un, Oklahoma)
10 1 bandra barber (on, read)	10 1 banda barber (on, resal)	Long Jump 20'10 Chi Cheng (LATC) 20' 7% Willye White (MDYF) 21'lw 20' 0% Martha Watson (Tenn State) 19'11 Dianne Kummer (MDYF) 19'11 Marilyn King (Millbrae) 19' 9% Debbie Smith (Tenn State) 19' 9% Vicki Betts (Lakewood) 20'3w 19' 6 Moronda Lacy (Wichita TC) 19' 5% Dora Roberts (SJVAC) 19' 4% Judy Vernon (Ozark TC) 19' 3% Myra Albrecht (Un, Calif) 19' 3 Lisa Chiavario (Albuquerque) 19' 2 Kay Bruce (Iowa TC) 19' 0% Marge Fox (Dave's Speedettes) 19' 0 Judith Salley (Tenn State) 18'10 Sandy Langevan (Lakewood) 18'10 Sandy Langevan (Lakewood) 18'10 Judy Rejebian (Phoenix TC) 18' 9% Judy Potter (Spokane Pacemkrs) 18' 7% Fran Auer (Un, Oregon) 18' 7% Fat Shipley (Indiana State) 18' 7 Becky Dearing (Santa Ynez TC) 18' 6% Coleen Wigle (Un, Oregon) 18' 6% Coleen Wigle (Un, Oregon) 18' 6% Anita Lee (Detroit Stri) 13y 18' 6 Rhonda Albers (SITC) 19'0%w 18' 6 Pat Chatman (Texas Sth) 18' 6 Pat Chatman (Texas Sth) 18' 6 Pat Chatman (Angels TC) 18' 5% Debra Wedgeworth (Denver AS) 18' 5% Sallie Caton (Albuquerque OC) 18' 5 Karen Aufderhaar (SW Texas St) 18' 4 Renee Lewis (Kettering Strid) 18' 3 Pam Bagian (Wolverines) 18' 2% Kathy Pirrie (Un, Oregon) 18' 2% Laing (Phoenix TC) 18' 19 Rosalyn Bryant (Chicago Zeph) 18' 1 Sheila Owens (Wolverines) 18' 1 Jeri Mored (Un, Oregon)	50' 8 Lynn Graham (Millbrae Lions) 49' 2% Maren Seidler (MDYF) 48'10% Lynette Matthews (Falcon TC) 47' 2% Mary Jacobson (Oregon TC) 45' 6% Pat Bank (LATC) 44'11 Beth Smith (Oregon TC) 44'12 Beth Smith (Oregon TC) 44'13 Dorothy Barnes (SE Oregon TC) 43'10% Dorothy Barnes (SE Oregon TC) 43'10% Pauline Thomas (Angels TC) 42'11 Josephine Dela Vina (MDYF) 42' 9 Linda Langford (Millbrae) 42' 0% Carol Sims (MDYF) 41'11% Lillie Morgan (Texas Sth) 41'11% Monette Driscoll (LBTC) 41' 0% Ranee Kletchka (Nebraska TC) 40'11 Debbie Rodriguez (Col. Pacers) 40' 5% Susie Snider (Un, Texas) 40' 5% Merridy Taylor (Flathead Clg) 40' 4% Barbara Butler (Albuquerque) 40' 2% Iva Wright (Fresno Elans) 39' 9% Vivian Turner (Lakewood) 39' 4 Kathy Trout (Nebraska TC) 38'11% Diane Guttires (Texas TC) 38'11 Connie Travagliante (SEMO TC) 38' 8 Rose Arter (Iowa TC) 38' 8 Rose Arter (Iowa TC) 38' 6 Kathy Bobbett (LBTC) 38' 4 Jan Connor (Wabash Valley) 38' 24 Diane Gillette (Un, Iowa) 4x880 Relay 9:06.0 Millbrae Lions 9:24.8 Falcon Track Club 9:33.4 Long Beach Comets 10:15.5 Phoenix Track Club	172' 3 Carol Frost (Nebraska TC) 159' 9 Ranee Kletchka (Nebraska TC) 159' 4 Josephine Dela Vina (MDYF) 158' 6 Linda Langford (Millbrae Lions) 156' 2 Nancy Norberg (Un, Calif) 154' 1 Monette Driscoll (LBTC) 152'10 Helen Thayer (Angels TC) 150' 9 Lynn Graham (Millbrae Lions) 149' 6 Beth Smith (Oregon TC) 146' 1 Barbara Butler (Albuquerque OC) 145' 6 Vivian Turner (Lakewood) 143' 6 Denise Wood (Montclair State) 142' 7 Carol Knight (Millbrae Lions) 140' 6 Mary Jacobson (Oregon TC) 136'10 Liz Sharp (Parkland College) 135' 0 Kathy Schmidt (LBTC) 132' 7 Iva Wright (Fresno Elans) 129' 7 Tracy Peterson (Green River College) 129' 6 Dorothy Barnes (SE Oregon TC) 129' 4 Rene Kesler (Un, Montana) 129' 3 Lynette Matthews (Oregon TC) 128' 8 Tracy Lucas (Millbrae Lions) 125' 5 Peg Ensign (Un, Montana) 124' 6 Terri Sabol (La Mirada) 13y 124' 4 Joan Stratton (Un, Colorado) 124' 1 Linda Rowe (Un, Iowa) 123' 9 Pauline Thomas (Angels TC) Distance Medley Relay (440-880-1320-Mile) 12:38.6 Colorado Pacers 12:39.6 Millbrae Lions 13:00.2 Long Beach Comets

1970 USA LIST (Continued)

	•	(Continued)		
JAVELIN THROW	4x110	y RELAY	4x440y I	RELAY
191' 6 Kathy Schmidt (LBTC)	45.2	Tennessee State University	3:31.3	Atoms Track Club
184' 9 Sherry Calvert (SC Missiles)	45.9	Atoms Track Club	3:44.5	Sports International TC
177' 2 Barbara Friedrich (Newark St)	46.0	Mayor Daley YF	3:44.7	Angels Track Club
161' 9 Roberta Brown (SD Lanceretts)	46.1	Texas Track Club	3:47.6	Los Angeles Track Club
160' 9 Diane Franklin (Flathead Clg)	46.8	Phoenix Track Club	3:48.1	Ohio Track Club
160' 2 Pam Livingston (SD Lancretts)	46.9	Texas Southern	3:48.4	Cleveland Recreation TC
160' l Linda Langford (Millbrae)	47.2	Philadelphia Hawks	3:52.2	Long Beach Comets
157' 9 Mary Boron (Oregon TC)	47.5	Alcorn A&M	3:52.3	Millbrae Lions TC
157' 7 Barbara Pickel (Millbrae)	47.5	Ohio Track Club	3:53.3	Will's Spikettes
156' 5 Emily Stone (Laurel TC)	47.6	Angels Track Club	3:53.3	Mayor Daley YF
152' 5 Monette Driscoll (LBTC)	47.8	Oregon Track Club	3:53.5	San Jose Cindergals
146' 5 Thelma Fabian (Lakewood)	47.8	Mickey's Missiles	3:54.8	Oregon Track Club
145' 2 Donna Dietrich (SD Lancerettes)	48.0	Laurel Track Club	3:57.4	Lakewood Spartans
144' 2 Lynn Cannon (Un, Calif)	48.1	Iowa Track Club	3:59.5	La Mirada Meteors
140'll Jean Sweeney (Ohio TC)	48.2	Los Angeles Track Club	4:00.1	Wolverines Track Club
138' 8 Arlene Platt (Un, Oregon)	48.2	Ambler Olympic Club	4:00.8	Ozark Track Club
137' 3 Luana Thompson (Un, Oregon)	48.2			Greater Iowa HS
136' 5 Mary Hyde (Oklahoma State)	48.3		4:02.3	
135' 7 Denise Wood (Montclair St)	48.4			Kettering Striders
134' 6 Marcia Walter (Un, Washington)	48.8	Long Beach Comets		Mickey's Missiles
134' 5 Wendy Sorrick (Paul Harris AC)	48.8			Albuquerque Olympette Club
133' 8 Susan Armstrong (Houston Astr)	48.9		4:07.9	Surrey Track Club
133' 1 RaNae Seaman (LATC)	49.0		4:09.4	Urbandale HS, Iowa
132'll Joyce Hombel (Angels TC)	49.0	Peoria Track Club	4:09.7	Texas Track Club
130' 9 Barbara Ludberg (U. Nor.Colo)		Cleveland Recreation TC		
130' 6 Mary Carey (SFVS College)		Millbrae Lions		RELAY (*=800m + 0.9)
129' 4 Vicki Hallman (SD Lancettes)		New York PAL	1:40.1	Ohio Track Club
128' 5 Ranee Kletchka (Nebraska TC)	49.3		1:40.5	Atoms Track Club
128' 3 Mary Jacobson (Oregon TC)	49.4		1:40.6	Texas Southern
128' O Beth Hollis (LATC)	49.5	Pays Track Club	1:40.7	Tennessee State University
127' 8 Dale Phillips (Lassen Cnd)	49.5	Wolverines Track Club	1:41.0	Mickey's Missiles
126'10 Karin Smith (La Jolla TC)	49.5	Thunderbolt Track Club	1:41.2*	Angels Track Club
	77•7	Inunderbort Irack Crab	1:41.6	Lakewood Spartans
	MEDLE	Y RELAY (220-110-110-440)	1:41.7	Mayor Daley YF (1:40.3d)
	1:40.	3 Sports International TC	1:43.0	Alcorn A&M
125' 4 Donna Smith (Willamette Vly)	1:43.	l Mayor Daley YF	1:43.0	Oregon Track Club
PENTATHLON	1:43.			
4735 Pat Bank (LATC)	1:44.	9 Texas Track Club		
4542 Marilyn King (Millbrae Lions)	1:45	1 Ambler Olympic Club	WORLD	BEST MARKS FOR 1950, 1960
4533 Mavis Laing (Phoenix TC)	1:46.			and 1970
4509 Jan Glotzer (Phoenix TC)	1:46.	4 Atoms Track Club		
4440 Sallie Caton (Albuquerque OC)	1:46.	6 Alcorn A&M		
4327 Stanelia Mallard (Un, Colo)	1:46.	8 Southern California Missiles		<u> 1950 </u>
4214 Sandy Goldsberry (Lakewood)	1:47.	3 Iowa Track Club	100m	11.5 11.3 11.0
4206 Dianne Spangler (CCS)	1:47.		200m	23.6 22.9 22.4
4185 Judy Vernon (Ozark Track Club)	1:47.		400m	56.7 53.4 51.0
4155 Barbara Pickel (Millbrae Lions)	1:47.		800m	2:13.0 2:04.3 2:00.5
4105 Judy Rejebian (Phoenix TC)		O Millbrae Lions	80mH	11.0 10.5 10.2
4050 Carol Thomson (Delaware TFC)	1:48		HJ	5'7% 6'1% 6'3%
4001 Judy Durham (Angels TC)	1:48		LJ	20'6 21'0 22'5%
3981 Connie Peterson (Illini TC)	1:48	6 Angels Track Club	SP	491314 5814 651014
3978 Alberta Martin (LATC)	1:48		\mathtt{DT}	174'8 187'6 209'10
3926 Linda Rowe (Un, Iowa)	1:49.		JΤ	175'2 195'0 204'8
3898 Rhonda Wood (SEMO TC)	1:49		4x100	46.4 44.4 42.8
	1:49			
	1:49.			(From "Der Leichtathlet")
3794 Mary Lalum (Kalispell) 3745 Jackie Van Buskirk (VOSTC)				
2742 GACKIE VAN BUSKIEK GUSTU	1:49.	.8 Aurora Track Club		

KALEIDOSCOPE

3711 Sheila Owens (Wolverines)

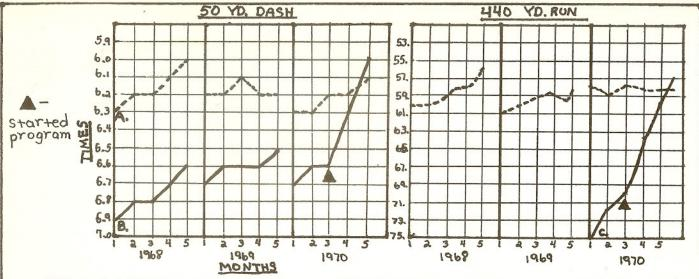
The Lipke Track Club has available their 1970 Yearbook. 40 pages. Interesting to all, especially new clubs looking for ideas. \$1 to Lipke TC, 11727 Christy, Detroit, Michigan, 48205.....Bethe McBride, onetime nationally ranked in the long jump, may make a comeback via Liberty AC....Entry forms for the National Intercollegiate T&F Championships may be secured by writing Dr. Peggy Gazette, Women's PE Dept, Eastern Washington University, Cheney, Washington, 99004.....Judy Vernon, now in England, writes she is eligible to join an English Club and represent Great Britain.

If you schedule any meets in central California, check the entry list in the 12/13 division and if Yolanda Eldridge is entered - look out! That's Wilma Rudolph's daughter.... Get entry blanks and info for the Indoor Nationals by writing to Ollan Cassell, 3400 W. 86th Street, Indianapolis, Indiana, 46268.....Entries close for the Pan Am Games trials on April 24. Get your info from Jack Milne, Quantico Relays, Quantico Marine Corps, Quantico, Virginia. It has been explained that from this meet, six athletes will be chosen and will compete in another trial at Urbana, Illinois on June 19. The purpose of this meet is to prove that

the first two place winners at Quantico are still in shape. As it stands now, only an injury would keep the top two at Quantico from making the team regardless of improved performances by the other four finalists. None of this makes very much sense to WTFW.

Lois Drinkwater, now Mrs. Thompson, a 1968 Olympian, had a baby girl January 2nd....."Startling Line", the new magazine for age groupers, boys and girls, has released its first issue and makes a good combination with WTFW. Write PO Box 878, Reseda, California, 91335. It's a mighty fine publication....The 1970 TV series, "AAU Track and Field", was seen by about seven million sets each week. Present plans call for some expansion of the program covering 18 weeks instead of 13 with the first three programs one hour and the other 15 an hour and a half.....

An international match is rumored set for July 16-17 at Durham, North Carolina, between the USA and Africa. The USA-USSR meet is set sometime between the 4m and the 10m of July with possibly Italy as a third team. Americas versus Europe is scheduled about August 20-21. But both the latter meets are still uncertain as to date and site. What with the Pan Am Games and other meets, when are we going to get



"A"=established runner; "B"=High School runner; "C"=beginning runner.

'A SHORT CUT TO SPEED'

A booklet describing an exercise program and warmups that will bring times down in a hurry. Above are documented examples showing the sudden improvement of two girls after they started on this program as compared to an established runner who was not using it.

Price: \$2.00 Send to: John Bauer; P.O, Box 306; Chelsea, Mich.; 48118

KALEIDOSCOPE (Continued)

in our own National Championships - and where?.....Next World Student Games will be in Paris in 1973.....Neither the indoor or outdoor championships will officially score team champions from now on.

There are 134 members of the IAAF whose next meeting is scheduled in Africa next April at which time the standards for the 1972 Olympic Games will be set.... Track at Munich will now start on August 31 and end September 9.....1971 National Cross Country Championships will be in Cleveland.Pan Am Games coach is Dr. John Davis of the Topeka Cosmo Club, Brooks Johnson (Sports International) is his assistant and Roxie Anderson (Laurel TC) is the chaperone 1972 Olympic Games trials will held at Frederick, Maryland in July. The Olympic coach is Joe Robishaux (Mayor Daley YF), assisted by Ron Sorkness (Angels TC) and Randall Lambert (Nebraska TC).....Jenny Otto, missing for a couple of season due to multiple injuries, is now at Wooster and making a comeback at the ripe old age of 18..... The average age of track and field medal winners at the last Olympics was 27.9 years - how does that grab those who "retire" at 20?Best 3000m mark on record is 9:38.0 by Italy's Paoli Pigni - made en route to a 5000m clocking....Britain's Ann Wilson has announced her engagement to David Turner And still another athlete married her coach in December when Chi Cheng said "I do" (I think) in Chinese to her coach....Old friend and "wonder lady" of track and field, Anne McKenzie of South Africa is back on the track after two years of forced layoff and a knee operation. On November 13 she ran 800m in 2:19.2 and came back the next day to turn in a 1500 meter time of 5:01.8. Anne is now 45 year old....Our nomination for a special Athlete of the Year award must go to Ireland's Maeve Kyle who qualified for the final of the 400 meters at the Commonwealth Games and ran in that world record race - Maeve is 38 - or is it 39?.... Many thanks go to Winfried Kramer who maintains the Club records from West Germany and sends them to us for our Record Club Contest.



Richard Ede 11-71 146½ E 7th St Claremont, Calif 91711

Women's WOMENTRACK & FIELD WOMENTRACK & FIELD

P. O. BOX 371 Claremont, California 91711

USA



Libco
78 Diamond Road
Springfield, N. J. 07081
(201) 379-1630
(Territory: Delaware,
Connecticut, Maine, Maryland,
Massachusetts, New Hampshire,
New Jersey, New York,
Pennsylvania, Rhode Island,
Vermont).

Clossco, Inc.
365 Reed Street, P. O. Box 299
Santa Clara, Calif. 95050
(408) 246-8350
(Territory: Alaska, Arizona,
California, Colorado, Idaho,
Montana, Nevada, New Mexico,
Oregon, Utah, Washington,
Wyoming).

Van Dervoort's
1515 N. Grand River Ave.
P. O. Box 89
Lansing, Michigan 48901
(517) 485-9415
(Territory: Florida, Georgia,
Illinois, Indiana, Iowa, Kentucky,
Michigan, Minnesota, Missouri,
Nebraska, North Carolina,
North Dakota, Ohio,
South Carolina, South Dakota,
Tennessee, Virginia,
West Virginia, Wisconsin).

Hughesco, Inc. 5602 Dyer Street Dallas, Texas 75206 (214) 303-7404 (Territory: Alabama, Kansas, Louisiana, Mississippi, Arkansas, Oklahoma, Texas). adidas-Sporting Goods Ltd 66-68 Colville Road Toronto 385, Ontario, Canada (416) 241-4644/45 (Territory: All of Canada).

adidas