TRACK & FIELD W RLD

March 1975, Vol. 9, No. 3 - PO Box 371, Claremont, California 91711 - \$6 per year, 75¢ per copy

na State

Women's

- PEG NEPPEL - IOWA'S FIRST INTERNATIONALIST ~

REEL TALK

An announcement from the National Chairman reveals the Women's Track and Field Committee voted 2-1 (40-20) to hold the National Championships in White Plains, New York, on the six lane track. I don't believe it. I just don't believe there are 40 members of the National Committee who would vote to subject a girl to five 440y hurdles races over a two-day span. That's exactly what will happen IF there are the same number of entries in this event in 1975 as were in 1974. FIVE 440y hurdles races in two days if you reach the finals. Rule II, Section 5, item (b) states, "Not less than 3 (men) shall advance to the next round of heats, semi-finals or finals." That means EVERY TIME a race is run, HALF of the contestants will advance to the next round. And I simply do not believe the National Committee as a whole is so stupid as to not take those points into consideration. I would like to have the ballots checked by "Price, Waterhouse" just to determine what the actual vote was. My wager is it was not 2-1 as announced.

It is near the end of March and we are still trying to obtain the results of the National Championships held last month in New York. Too bad the public relations bit is so poor in this country. We receive reams of material from foreign nations, but zip from the USA. (Unless you want to count the Junior Olympic program which uses more money for promotion than the combined USA Women's program.) Neat, detailed results with times and distances for EVERY performer in EVERY event reach us from Canada. What do we get from New York? Incomplete results, some with erroneous marks (for example, Debby LaPlante winning her 60y hurdles heat in 7.2!), poorly done on evidently an old mimeograph machine. What a contrast with our northern neighbors. After four weeks of effort including phone calls to New York, et al, we have managed to corral heat results of the 440 and 60y hurdles plus the final results of all events, but no heats results of the sprint or relays or semis of any event. Little wonder Canada is catching - or has caught - us.

Well, the USA International Cross Country team made it to the World Championships in Morocco after all. The team members didn't actually pay their own way this time, but neither did the National AAU provide the needed funds. How will this affect teams in the future? Will the women continue to pay their own money to represent their own country? Did our men pay their own way to go to the same competition at the same course on the same day? Unfortunately for the rest of the world, Chuck Debus, a schemer from 'way back, came up with a plan to finance the American team and it worked. The team

VINCE REEL, Editor

Published ten times per year (minimum) at Claremont, California, USA, by Women's Track and Field World Publications, Inc. PO Box 371, Claremont, California, 91711. Entered as second class mail May 1970 at Claremont, California.

AREA EDITORS: Asia, Sy Yinchow; Africa, Yves Pinaud; Europe, Jan Popper; Oceana, Bernie Cecins; South America, Jaime Ortiz Alvear; Age Group, Calvin Brown.

LEADING CORRESPONDENTS: Argentina, Gerardo Bonhoff; Austria, Erich Kamper; Australia, Katrina Graham, V.V. Kolatchoff; Belgium, Albert Vancayseele; Bulgaria, Marko Petrunov; Canada, Diane Clement, Chris Pickard, Ernest Westerhove; Chile, Hernan Soto; Czechoslovakia, Alfred Janecky, Milan Skocovsky, Milan Sykora; Denmark, Palle Lassen; Finland, Torsten Lindquist; France, Andre Alberty, Robert Pariente; East Germany, Ernst Elert, Wolfgang Gitter; West Germany, Heinz Cavalier, Max Heilrath, Fritz Steinmetz, Stefan Von Devan; Great Britain, Pete Pozzoli, Andrew Huxtable, Mal Watman; Holland, J. Koumans, J.H. Moerman; Hungary, Gabriel Szabo; Iceland, Orn Eidson; India, T.D. Parthasarthy, Ramu Sharma; Israel, Abraham Green; Italy, Elio Trifari, Salvatore Massara, Luigi Mengoni; Japan, Atsushi Hoshino, Wakaki Maeda; Malaysia, Gurbaksh Singh Kler; New Zealand, Laurence Booth, Graham Sheath; Nicaragua, Istvan Hidvegi; Norway, Einar Oren, Erik Aarset; South Africa, Gert Le Roux; Spain, Jose Corominas; Sweden, Rooney Madnusson; Turkey, Turhan Goker; USA, Dick Bank, Harmon Brown, Lyle Jones; USSR, Ilya Lokshin, Anatoliy Kashcheyev, Vladimir Otkalenko; UAR, Khalil Sherif; West Indies, Richard Ashenheim; Republic of China, Wong Chin-Chen; Yugoslavia, Olga and Miodrag Acic.

made the trip and came back with both the team and individual titles at a cost of only \$100 per athlete. We still think this is a chintzy way for our National body to treat a team of World Champions. We don't get too many these days. They should be treated like Queens when they represent the country, not like servants.

Our sport has grown rapidly over the past twelve months. More and more is being written in the newspapers and magazines. I realize it is most difficult to ALWAYS be correct in reporting, but an effort should be made. Our sport, let's face it, is not well known by the general public and it is not well known by the average working reporter who might be assigned to cover a feature or a competition. Those who have been in the spotlight in track and field over the years have come to accept the fact that there will be errors in a feature article written about you. But let's see if we can't work toward getting accurate reporting in the media. It shouldn't be done in a vindictive sort of way, but errors should be pointed out to those who have written articles or to the news services. We have collected just a few samples over the past couple

of weeks. Take a look:

(An Associated Press release via wire service) "Joni Huntley of Sheridan, Oregon, world record holder in the women's high jump....She set the world mark of 6'2 7/8 at the recent New Zealand Games in Christchurch." First of all, of course, Joni Huntley does NOT hold either the world indoor or outdoor record in the high jump. Secondly, there is no such measurement in track in eighths of an inch. (Another AP release of Huntley's winning in Christchurch): "Miss Huntley's 6'2 7/8 is the world indoor high jump mark." Here they are reporting on the Games in New Zealand and they call it an INDOOR mark.

The Newark Star-Ledger on February 19 wrote, "Last Friday night in Toronto she (Larrieu) lowered the world indoor 1500m mark for women with a time of 4:01.4. After a night's sleep she hopped a plane for San Diego where, with little rest she went out and bettered the women's world mile record with a time of 4:20.6." Both marks are wrong. FAR wrong.

In a pre-write story for the AGAA Track Classic the writer states, "In the 60, the three girls who currently share the world record of 6.5 seconds are all entered. They are Rose Allwood and Alice Annum of Sports International and Mattline Render of the NY PAL." Actually there are four, not three, girls who have the world 60y record at 6.5 - but Allwood and Annum are not two of them. Tyus, Render, Daniels and Doyle are the record holders.

The Norwich Bulletin of February 24 says, "Campbell...took first place in the Invitational 440 with a time of 54.2. Campbell holds the world record for the 440 with a time of 53.7." Wrong again. World record is 54.2 by Charlette Cooke and later reports show Robin did not run 54.2 at that meet. At the same meet, Denise Wood won the shot and the mark is listed 3 times in the story and the summary: 49'6%, 47'6 and 47'9%. Just what do you believe?

The Associated Press got in yet another boo-boo in a release about the new world shot record by Fibingerova. The story says, "Czechoslovakia's Helena Fibingerova bettered her women's world shot put record with a toss of <u>ABOUT</u> 69'4". The throw was approximately 15 inches further than Miss Fibingerova's world outdoor record." First of all I wish I could get some results in my campaign to stop referring to women athletes as "Miss". I contend a report of Ralph Boston long jumping doesn't say "Mr. Boston's jump was 15 inches farther than his nearest competitor" - so why should they stick the girls with a "Miss". But this is the first time I have read a report of a world record listed as "about" so many feet and inches. Also, of course, the outdoor world record by Fibingerova is 70'9%, hardly 15 inches less than the new indoor mark.

This issue is late. Couldn't be helped. Full time college coaching and magazine publishing both demand time and we have done our best to do justice to both. In spite of our tardiness, we must report that so many Clubs sent their club records for our Club Record Contest at such a late date that we have decided to wait until next month to publish the standings. This will give a few more clubs time to send in their records - but this time we draw the line at April 20 - no records will be considered for the contest unless they are in our hands by that date.

NATIONAL INDOOR CHAMPIONSHIPS

New York, NY, February 28:-Sports International Track Club replaced the Atoms as National AAU Indoor Champions in the annual amateur extravaganza staged, as usual, in New York's Madison Square Garden. The Washington DC-based team tallied 29 points to edge the Atoms with 25. The Atoms picked up only 7 points in the individual events, but added 18 more in the three relays to stay close to the Washingtonians. Sports International used its foreign stars (Allwood, Oshikoya and Annum) to gather in 14 points and added 10 more in the relays for their total.

Rosalyn Bryant, w ho has been giving notice she would be on world-record pace, turned in the most impressive performance when she equalled the world best 220y time in her heat and then cruised through a 23.6 final to knock Edith McGuire off the books.

Upsets were the order during the evening finals with Oshikoya scoring a big one in the hurdles over defending champion Pat VanWolvelaere. Deby LaPlante, who has picked up the arm action of the East Germans, also slipped in ahead of Van Wolvelaere. Kathy Weston, who hasn't exactly been red-hot to date, zipped past home-town favorite Cheryl Toussaint to win a close half mile in 2:07.6 and Wendy Knudson was a close third in a good 2:08.2.

Francie Larrieu easily won the mile as she "demonstrated" against the AAU for not allowing her to run the two mile by staying in lane two the entire distance. The Rialto Road Runners, with not a runner on the team, scored 10 points with an unprecidented 1-2-3 finish in the mile walk as Sue Brodock won in record time over sister Linda and teammate Esther Marquez.

Martha Watson set a new meet record in winning the long jump at a fine 21'2. Willye White was runner-up. Interesting side-light on Willye - she has been jumping since the mid-1950's and has won numerous National outdoor titles - but she has never won an indoor championship.

(Ed. Note:-We regret we have been unable to secure complete results of the National Championships in spite of repeated, super efforts to do so. We do not have heats of the 60, 220, 880 and no semi-final results of any events.)

60y, 1-Alice Annum (SITC) 6.6, 2-Angel Doyle (Ambler OC) 6.7, 3-Martha Watson (LITC) 6.8, 4-Janet Brown (TexWmUn) 6.8, 5-Carol Cummings (Prarie View) 6.9, 6-Pat Collins (Atoms) 6.9; 220y, 1-Rosalyn Bryant (MDYF) 23.6, 2-Rose Allwood (SITC) 24.3, 3-Theresa Montgomery (Baton Rouge TC) 24.5, 4-Linda Cordy (Atoms) 24.5; <u>440y</u>, <u>Heat 1</u> (Winner only advances to final), 1-Pat Helms (Padukies) <u>56.0</u>, 2-Jarvis Scott (Premier TC) (Capitol City Comets) 61.6; Heat 3, 1-Debra Sapenter (PV) 55.8, 2-Sheila Ingram (PioneerAC) 56.5, 3-Pam Greene (ColState) 56.7; Heat 4, 1-Lorna Forde (Atoms) 55.8, 2-Shirley Williams (PV) 57.0, 3-Candy James (SITC) 57.2; FINAL, 1-Campbell 55.1, 2-Rosemarie Giampalmo (Staten Island Jets) 55.5 (Note:-WTFW has no idea who Giampalmo is or where she came from - but all official result sheets list her in the final.), 3-Sapenter 55.7, 4-Helms 56.9; <u>880y</u>, 1-Kathy Weston (WS) 2:07.6, 2-Cheryl Toussaint (Atoms) 2:07.9, 3-Wendy Koenig (ColState) 2:08.2, 4-Johanna Forman (FalmouthTC) 2:13.0, 5-Nancy Shafer (SITC) 2:13.2; Mile, 1-Francie Larrieu (PCC) 4:42.8, 2-Julie Brown (UCLA) 4:43.8, 3-Jan Merrill (AGAA) 4:49.4, 4-Mwinga Mwanjala (Tanzania) 4:50.0, 5-Debbie Roth (OreTC) 4:55.0, 6-Doreen Ennis (NutleyTC) 4:55.5; <u>2M</u>, 1-Brenda Webb (Kettering) 10:22, 2-Kate Keyes (UCLA) 10:31.2, 3-Debbie Heald (LMM) 10:44.4, 4-Debbie Quatier (FalconTC) 10:44.4, 5-Katy Schilly (SyrChg) 10:49.6; <u>MileWalk</u>, 1-Sue Brodock (RRR) 7:22.5, 2-Linda Brodock (RRR) 7:25.7, 3-Esther Marquez (RRR) 7:25.7, 4-Carol Mohanco (KS) 7:49.4, 5-Cynthia Johnson (Blue Angels) 7:52.6, 6-Teresa Teagarden (BA) 8:02.9; 60yH, (First two qualify for semis), Heat 1, 1-Pat Van Wolvelaere (Wilts Wonder Women) 7.8, 2-Mitzi McMillin (UnCol), 3-Kim Harrmann (DelTC), 4-Rosalind Anderson (FredTFC); Heat 2, 1-Deby LaPlante (Un) (Time listed as 7.2, but obviously in error), 2-Carmen Brown (Atoms), 3-Deborah Hyman (GrotonTC), 4-Cindy Bartlett (CherokeeTC); Heat 3, 1-LaVonne Neal (PhilHawks) 7.7, 2-Mamie Rallins (TSU), 3-Lorr-aine Tummings (Atoms); Heat 4, 1-Modupe Oshikoya (SITC) 7.9, 2-Cheryl Rogers (MDYF) 3-Gale Fitzgerald (Atoms). (No times available for place-winners). FINAL, 1-Oshikoya 7.6, 2-La Plante 7.7, 3-Van Wolvelaere 7.7, 4-Neal 7.8, 5-Rallins 7.8; HJ, 1-Joni Huntley (OreTC) 6'0, 2-Andrea Bruce (FV) 5'10, 3-

EUROPEAN CHAMPIONSHIPS by Jan Popper

Katowice, Poland, March 8/9:-Grazyna Rabsztyn, the most attractive Polish woman athlete of the young generation, was the author of the biggest surprise of the 6th annual European Indoor Championships, held at Katowice, the metropolis of industrial Silesia. Grazyna beat Annelie Ehrhardt in the 60m hurdles race and made so an end to one of the longest winning streaks in modern history, for Annelie won all hurdles competition, big or small, since Helsinki in 1971.

In contrast to the five previous editions of the European Indoor Championships, no world indoor records were broken or tied; nearest to this goal was Rosemarie Ackermann-Witschas, whose three tries at 1.95/6'4% were close despite the fact that the best high jumper of the present time slightly injured her ankle during her clearance of 1.92/6'3%, (itself a mark unachieved until last winter).

Caribbean-born, British-vested Andrea Lynch and Verona Elder-Bernard were authors of best marks on the tartan covered track. Andrea won he first big gold medal by a perfect start and fast time of 7.17 over 60m; Verona mastered the difficulties of lane two on a somewhat curiously banked 160m track and achieved a perfect 52.68 400 meters time. Both longer races were run more on the tactical side, with leaders storming from the back of the pack in the final stages.

Helena Fibingerova, fresh from a world indoor record achievement over 21 meters (69'), could not master her nerves and weakness from a recent flu battle and lost clearly to a firstclass prepared Marianne Adam in the shot, both athletes being almost even in the 20 mtrs (65'5) class.

With the exception of Ackermann, both jumps were worldly minor affairs in terms of marks, with a medal in the high jump won at 1.80/5'10%, (which happened for the last time in 1968), and only one 6.30/20'8 jump deciding the question of gold in the long jump. Perhaps a complicated construction of the boards, errected 180cm over the floor and based on 1800 pillars, robbed the original elasticity of that tartan-covered floor too much.

Nevertheless, the general atmosphere of the beautiful Rondo Hall, capacity 8000, was very high, and most observers agree that this Katowice surrounding was the best ever in the history of the European Championships. Women athletes from 20 countries took part, but only the home squad, the Soviet team (minus their Richmond representative), the Bulgarian, GFR, GDR and Czechoslovakia contingents were as numerous as usual. A big achievement was done by the three-head-strong Rumanian team: Natalia Andrei, a runner to watch in the future, and new hope Dora Catineanu won gold medals. Among minor surprises was the bronze medal of diminutive (5'0½) Rosita Pekhlivanova at 800 meters and the final place in the 60m of Italian newcomer Rita Bottiglieri.

Miscellaneous: 400m time in the half was 61.3...Katolik lost too much energy in an early collision with Shtereva and fell from the lead to fourth in the last lap 400 times in the 1500 were 63.66, 2:13, 3:24.62, young Stoll and later Klapeczynski doing most of the leading work Ehrhardt after the race, "I was well aware of the possibility of eventually losing a race. I did not think it was important to speak about an injury during the GDR Championships, but it hurts. I could not remember my last false start before the one here"..... Marianne Adam after her unexpected victory, "I have not dreamed about such a situation. We were all very nervous, but I seemingly overcame this better than the others" Bulgarian standout of the past, Vasilena Amzina (1500) tried a comeback, but had not enough strength in the latter stages A dramatic relay situation occured after Klimovicha lost the baton on the last change and Rita Wilden lowered the Soviet leading margin from three seconds to one.

Although the Russians won only one event, the 4x2 lap relay, they scored the unofficial team victory (5-3-2-1) with 24 points to 22 for GDR although the German crew had three victories....Two former "names" were back in competition with 1968 Olympic 400m champion Colette Besson of France having a good try in the 800 (2:07.2 in her heat and 5th in the final), and Teresa Sukniewicz (now Kleiber) fourth in her hurdle heat.

60 Meters: Heat 1, 1-Monika Meyer (GDR) 7.39, 2-Tatyana Worobchodko (SU) 7.47, 3-Rita Bottiglieri (It) 7.51, 4-Nadine Goletto (Fra) 7.55, 5-Maria Zukowska (Pol) 7.60, 6-Bela Lezana (Spa) 7.89; Heat 2, 1-Irena Szewinska (Pol) 7.33, 2-Lillie Alfeyewa (SU) 7.45, 3-Maren Gang-Schroder (WG) 7.53, 4-Ceclia Molinari (Ita) 7.58; Heat 3, 1-Andrea Lynch (GB) 7.34, 2-Helena Flisnik (Pol) 7.44, 3-Tuula Rautanen (Fin) 7.46, 4-

Continued on Page 4

NATIONAL CHAMPIONSHIPS (Continued)

Susan Hackett (New Orleans Superdames) 5'8, 4-Karen Moeller (DeLSC) 5'8, 5-Sylvie Bouchard (Canada) 5'8; LJ, 1-Martha Watson (LITC) 21'2, 2-Willye White (Chicago State) 19'11%, Sharon Walker (FalconTC) 19'6, 4-Modupe Oshikoya (SITC) 19'5. 5-Kathy McQuillan (Raeford, NC) 19'24; SP, 1-Faina Melnik (SU) 55'7, 2-Maren Seidler (MDYF) 51'3, 3-Denise Wood (Un) 49'4, 4-Emily Dole (LITC) 46'9, 5-Linda Langford (MDYF) 46'61/2; 640yR, 1-SITC (Annum-Allwood-Norman-Armstrong) 1:10.4, 2-Atoms TC "B" 1:10.8, 3-Atoms TC "A" 1:13.7, 4-Texas Women's Univ 1:16.2; 880yMedR, 1-Atoms TC (Toussaint-Collins-Cordy-Forde) 1:43.2, 2-SITC 1:45.0, 3-NO Superdames 1:48.9, 4-Padukies 1:50.9; MileR, 1-Atoms TC "A" (McMillan-DeSandies-Evans-Nichols) 3:51.2, 2-Atoms TC "B" 3:52.4, 3-SITC 3:55.2, 4-Falmouth TC 4:01.7.

Scores: 1-SITC 29, 2-Atoms 25, 3-MDYF 11, 4-RRR 10, 5-Lakewood International 9, 6-Kettering Striders, UCLA and Oregon TC 6, 9-Prarie View, Wills Spikettes and Pacific Coast Club 5, 12-New Orleans Superdames 4, 13-Ambler OC, Chicago State, Falcon TC 3, 16-TWU, Baton Rouge TC, Padukies, Colorado St, Falmouth TC, AGAA, La Mirada Meteors and Wilts Wonder Women 2 each, 23-Delaware SC and Philadelphia Hawks 1 each.

EUROPEAN CHAMPIONSHIPS (Continued)

Krista Jarosova (CS) 7.63, 5-Maroula Lambrou (Gre) 7.79; Heat 4, 1-Elvira Possekel (WG) 7.38, 2-Lena Alaerts (Bel) 7.40, 3-Ludmilla Maslakova (SU) 7.51, 4-Brigitte Haest (Bel) 7.46, 5-Alaine Alize (Fra) 7.51.

Semi-final 1, 1-Lynch 7.29, 2-Worobchodko 7.35, 3-Possekel Semi-final I, 1-Lynch 7.29, 2-Worobchodko 7.59, 5-Fossekel
7.37, 4-Maslakova 7.42, 5-Flisnik 7.49, 6-Rautaner 7.51; Semi-final 2, 1-Szewinska 7.28, 2-Meyer 7.31, 3-Bottiglieri 7.42,
4-Alfeyeva 7.45, 5-Haest 7.47, 6-Alaerta 7.49.
FINAL, 1-Andrea Lynch (GB) 7.17, 2-Monika Meyer (GDR) 7.24,
3-Irena Szewinska (Pol) 7.26, 4-Elvira Possekel (GFR) 7.36,
5-Rita Bottiglieri (Ita) 7.43, Tatyana Worobchodko (SU) did

not start.

400 Meters: Only five entered this event and two heats were required to lower the finalists to four. It turned out to be one Englander and three Russians with Verona (Bernard) Elder successfully defending her title in a fine 52.68, not far off the world mark of 52.44. Heat 1, 1-Verona Elder (GB) 53.99, 2-Ludmilla Aksenyova

(SU) 54.19, 3-Danuta Piecyk (Pol) 55.55; Heat 2, 1-Nadezhda Ilyina (SU) 54.29, 2-Inta Klimowitscha (SU) 54.48.

FINAL, 1-Elder 52.68, 2-Ilyina 53.21, 3-Klimowitscha 53.91, 4-Aksenyova 54.01.

800 Meters: Heat 1, 1-Sarmita Stuula (SU) 2:06.6, 2-Anita Barkusky (GDR) 2:06.9, 3-Colette Besson (Fra) 2:07.2, 4-Ros-zla Pechliwanova (Bul) 2:07.4, 5-Barbara Wasniewska (Pol) 2:08.4; Heat 2, 1-Elzbieta Katolik (Pol) 2:06.9, 2-Nikolina Schtereva (Bul) 2:07.1, 3-Valent Gerassimova (SU) 2:07.8, 4-Beigitte Kraus (GFR) 2:08.1, 5-Irina Cerchianova (Cs) 2:08.3, 6-Anna van Nuttel (Bel) 2:12.8, 7-Chantal Jouyhomme (Fra) 2:13.9.

FINAL: 1-Barkusky 2:05.6, 2-Stuula 2:06.2, 3-Pechliwanova 2:06.3, 4-Katolik 2:08.3, 5-Besson 2:11.5, 6-Schtereva 2:20.3.

1500 Meters: Heat 1, 1-Tamara Kasankina (SU) 4:23.0, 2-Christiana Stoll (GDR) 4:23.2, 3-Natalia Andrei (Rum) 4:23.9 4-Francine Peeters (Bel) 4:26.3, 5-Ursula Prasek (Pol) 4:30.1, 6-Vassilena Amsina (Bul) 4:36.3; Heat 3, 1-Ellen Eellmann (GFR) 4:17.5, 2-Tamara Pangelova (SU) 4:17.6, 3-Rumyana Tschawsarova (Bul) 4:17.6, 4-Ulrike Klapezynski (GDR) 4:17.6, 5-

Mary Stewart (GB) 4:21.5, 7-Nereva Chtin (Turkey) 4:46.8. FINAL, 1-Andrei 4:14.7, 2-Kasankina 4:14.8, 3-Wellmann 4:16.2, 4-Pangelova 4:16.5, 5-Klapezynski 4:18.4, 6-Stewart 4:18.6, 7-Tschawdarova 4:23.2, 8-Stoll 4:28.1.

60m Hurdles: Heat 1, 1-Grazyna Rabsztyn (Pol) 8.06, 2-Tatyana Anissimova (SU) 8.20, 3-Meta Antenen (Swi) 8.22, 4-Annerose Fiedler (GDR) 8.24, 5-Silvia Kempin (GFR) 8.30, 6-Chantal Rega (Fra) 8.50; Heat 2, 1-Annelie Ehrhardt (GDR) 8.16, 2-Tatyana Worobschdko (SU) 8.25, 3-Teresa Nowak (Pol) 8.32, 4-Teresa Kleiber-Sukniewicz (Pol) 8.41, 5-Mieke van

Wissen-Sterk (Neth) 8.54, 6-Penka Boneva (Bul) 8.55. FINAL: 1-Rabsztyn 8.04, 2-Ehrhardt 8.12, 3-Anissimova 8.21, 4-Fiedler 8.25, 5-Worobchdko 8.40, 6-Antenen 8.60.

High Jump: Rosemarie (Witschas) Akerman topped a fine field of high jumpers with 6'31/2 as eight were over 5'10%.

1-Rosemarie Ackerman (GDR) 6'3%, 2-Marie-Christine Debourse (Fra) 6'0, 3-Annemieke Bouma (Neth) 5'10%, 4-Sara Simeoni (Ita) 5'10%, 5-Tamara Filatova (SU) 5'10%, 6-Maria Bradacova (Cs) 5'10%, 7-Anna Bubaka (Pol) 5'10%, 8-Tamara Galka (SU) 5'10%. 9-Renate Boschert (GFR) 5'8%, 10-Ann Tveit (Nor) 5'8% 11-Miloslava Hubnerova (Cs) 5'8%. 12 Maria Mrachova (Cs) 5'8%.

Long Jump: Although the quality of the field was not outstanding, the depth was great with only 5 inches separating the winner from 7th place.

1-Dorina Catineau (Rum) 20'8%, 2-Lilya Alfeyeva (SU) 20'8, J-Meta Antenen (Swi) 20'74, 4-Jarmila Nygrynova (Cs) 20'6, 5-Ute Hedicke (GFR) 20'6, 6-Tatyana Timochova (SU) 20'5, 7-Doina Spinu (Rum) 20'34, 8-Maroula Lambrou (Gre) 19'92, 9-Margot Eppinger (GFR) 19'5%, 10-Tuula Rautanen (Fin) 19'44, 11-Maria Zukowska (Pol) 19'14.

Shot Put: Great putting, as is the rule in Europe, as only the iron-curtain countries bothered to enter anyone.

1-Marianne Adam (GDR) 65'9%, 2-Helena Fibingerova (Cs) 65'64 3-Ivanka Christova (Bul) 63'54, 4-Esfir Kratschewskaya (SU) 62'5%, 5-Brunhilde Loewe (GDR) 60'7%, 6-Elena Stoyanova (Bul) 60'2, 7-Tamara Bufetova (SU) 58'2%, 8-Margit Iranyi (Hun) 53'3.

4x2 Lap Relay: 1-USSR (Barkane-Aksenyova-Klimowitscha-Ilyina) 2:46.1, 2-GFR (Barth-Koczeinik-Hollmann-Wilden) 2:47. 3, 3-Poland (Zwolinska-Nowaczyk-Kacperczyk-Piecyk) 2:49.5, 4-Bulgaria (Entscheva-Sabeva-Palsova-Filipova) 2:56.4.

Scoring (5-3-2-1): 1-USSR 24, 2-GDR 22, 3-(tie) GB, Poland and Rumania 10, 6-GFR 6, 7-Bulgaria 5, 8-Cs 4, 9-France 3, 10-(tie) Switzerland and Netherlands 2, 12-Italy 1.

1975 INDOOR WORLD RECORDS

JANUARY 5: 50y, :05.5 (Eq) Alice Annum (Gha)	Philauelphia
JANUARY 18: 1000m, 2:40.2, Francie Larrieu (US)	Los Angeles
JANUARY 22: 600y, 1:28.8, Renate Siebach (GDR) FEBRUARY 7: 60y, 6.5 (Eq), Angel Doyle (US) FEBRUARY 8: 60m, 7.1 (Eq), Annegret Richter (GFR)	Philadelphia Dortmund
FEBRUARY 9: HJ, 6'4%, Rosemarie Ackerman (GDR)	East Berlin
FEBRUARY 14: 50yH, 6.2, Annelie Ehrhardt (GDR)	Toronto
1500m 4:10,4,Francie Larrieu (US)	Toronto
FEBRUARY 15: 1500m, 4:09.9, Francie Larrieu (US)	San Diego
Mile, 4:29.0, Francie Larrieu (US)	San Diego
60m, 7.1 (Eq), Annegret Richter(GFR)	Stuttgart
200m, 23.4, Rita Wilden (GFR)	Stuttgart
300m, 37.4, Rita Wilden (GFR)	Stuttgart
SP, 69 ¹⁴ , Helena Fibingerova (Cs)	Jablonec
FEBRUARY 22: Pent, 4573, Jane Frederick (US)	Pocatello
FEBRUARY 21: 300y, 34.6, Rosalyn Bryant (US)FEBRUARY 28: 220y, 23.6, Rosalyn Bryant (US)MARCH 3:1500m, 4:09.8, Francie Larrieu (US)MARCH 3:Mile, 4:28.5, Francie Larrieu (US)	Detroit New York Richmond Richmond

LETTER FROM BARBARA LAWSON, Coach U-W Parkside

"It is really disgusting how they run some meets. At the last Illinois TC meet, the high jump bar was never measured until it had been raised to 5'8. The measurement made it officially 5'6. My high jumper (Von Behren) and I had repeatedly requested a measurement. If you receive results from them saying the winners had jumped 5'8 and Von Behren 5'7, you will know these results are false. (The official announced to the athletes that a 2" sag was present, yet the official result sheets show the heights to be 5'8 and 5'7.

"I think it is really pathetic to record marks such as these as they give the athlete a false sense of achievement. About as bad as coaches who round off times or give estimates."

LETTER FROM TOM JENNINGS , Coach Pacific Coast Club

"1) While reading WTFW (Annual issue) I became confused to such an extent I felt writing was necessary. The ranking of your "Athlete of the Year" listings show that the 38 "experts" combined decisions may be at the moronic level (A) When Sue Brodock equals Nadyezhda Chizhova, (B) When Glenda Reider outranks Francie Larrieu while well behind in world ranking in the 1500 - not to mention Francie's ranking in the 3000, (C) When Charlotte Bradley (whoever that is) is ranked above Joni Huntley. Some of the above assumes Jan Popper is the top expert in his field. He is!

"2) I was confused by your statement in Kaleidoscope regarding the AAU "doing its job" and your suggestion that the media "get off the back of the AAU". In your same issue, you are "on the back" of the AAU women's T&F Committee regarding the International (cross country) meet in Morocco. You also are "on the back" of the AAU regarding the outdoor AAU sight. The idea of the AAU "doing its job" is easy to accept if you wish an incompetent job of administrating IAAF rules.

"3) The exclusion of Francie Larrieu from the two mile in the AAU and US-USSR meets was certainly bad for women's T&F. Had Francie been allowed to run, all media would have been tuned to the positive position of the sport - not the negative. The Pacific Coast Club is constantly receiving barbs about nonsupport of US teams. When we were giving 200% support by our sole female athlete, she was cut in half.

"Needless to say, the AAU paid public relations staff was promoting Francie's double at the AAU."

(Ed. Note: Thomas, old friend, your letter requires some answering. Agreed the results of balloting can produce some strange results, but that's the way they came out. Some experts would even pick athletes in different order in their sectional voting and in the world voting. That's why Jan Popper's Ranking List is such a good indicator of actual performance during a calendar year. Also you must remember the majority of the foreign voters see only "International" results and consider little else - so when Reiser wins the Commonwealth Games, it adds up to more in their book than when Larrieu wins the Southern Pacific AAU.

You are right about my picking on the AAU and at the same time protecting them from some of the media. You must admit there are some people (no names mentioned) who pick on the AAU regardless of what they have done. I, in turn, pick on them only when they have goofed.

"The Larrieu case at the National Indoor Championships has two sides - maybe three. A couple of years ago they barred Wendy Koenig from the 880 although she had run world class marks in the 600 and the 1000. She simply had not run an 880, and in their eyes she did not qualify. She, too, was kept out of the half against the Russians although she had won that very race the year before. After that fiasco, the AAU changed its rules and made certain performances in fringe races acceptable for qualifying for the Championships. Unfortunately they did not make such provisions for the two mile. Personally, I would have permitted Koenig to run the 880 two years ago and I would have permitted Larrieu to run the two mile this year. The purpose of the qualifying standard is to keep the hoi-poloi from saturating the fields with clinkers. On the other side of the ledger, had I been Larrieu's coach and known she was interested in competing in the two mile, I would have made certain she had a qualifying mark."

LETTER FROM KENNETH HEREL

"Along with my subscription renewal, I would also like to renew my plea for information on Maren Seidler.

"There was a good article on Ms. Seidler in 'Strength and Health' magazine, but even that seemed incomplete.

"The article stated Maren's goal as wanting to win an Olympic shot put medal and how she is training diligently to achieve it. She is heavily into weights and is the strongest woman power-lifter in the US. Maren was also listed as being six feet two and posessing forty inch thighs.

"I would like to know what are Maren's best lifts in exercises such as squats, bench press, clean and jerk and whatever other lifts she performs.

"Also being six feet two and owning forty inch thighs, I would like to know if Seidler weighs in the 275-300 pound range.

"How do you rate her chances of catching up with Russian and East German shot putters? I certainly hope Maren achieves her goal in the forthcoming Olympics."



The only publication in the world devoted exclusively to women's and girl's track and field.

One Year \$6.00 US Air Mail \$11.50

Name	
Address	Annihum Antoneo (1997) and an Antoneo (1997) The Anno (1997) and (1997) and (1997) and (1997)
State _	Zip
WTFW -	PO BOX 371 - CLAREMONT, CAL. 91711

USA 1975 INDOOR LIST

50 Vards * Not US Citizen		
50 Yards - Not Os Cillen 5.5 (1) Alice Annum (SITC) * 5.8h(1) Alfreda Daniels (Motor City) 5.8 (4) Rose Allwood (SITC) * 5.9 (2) Marjorie Grimmett (Motor City) 5.9 (2) Debra Armstrong (už) 5.9 (2) Debra Armstrong (už) 5.9 (1) Rhonda Brady (MHYF) 5.9h(1) Wanda Nicholson (NOSD) 5.9h(1) Janet Brown (TWU) 5.9h(1) Janet Brown (TWU) 5.9h(1) Audrey Reid (TWU) 5.9h(1) Audrey Reid (TWU) 5.9 (1) Deborah Clay (TSU) 6.0 (3) Heather Lightfoot (Algonqun) 6.0 (4) Angela Johnson (Motor City) 6.0 (5) Carmen Rivers (Motor City) 6.0 (4) Mattline Render (NYPAL) 6.0t(5) Bridget Callahan (BuffBlls) 6.0t(5) Vivian Deas (NYPAL) 6.0 (2) Deborah Oliver (MHYF)	Philadelphia Burlington Toronto)Burlington Philadelphia Syracuse Memphis Memphis Memphis Burlington Burlington Burlington Ashland Syracuse Syracuse Syracuse Memphis	$\begin{array}{c} 1-5\\ 12-14\\ 2-14\\ 1-4\\ 1-26\\ 2-22\\ 2-22\\ 2-22\\ 2-22\\ 2-22\\ 2-22\\ 12-14\\ 12-14\\ 12-14\\ 12-14\\ 1-25\\ 1-26\\ 1-26\\ 1-26\\ 2-22\end{array}$
60 Yards 6.5 (1) Angel Doyle (AmblerOC) 6.6 (1) Alice Annum (STTC) * 6.7 (2) Rose Allwood (STTC) * 6.7 (3) Pat Hawkins (Atoms) 6.7 (4) Linda Cordy (Atoms) 6.7 (2) Martha Watson (LITC) 6.8 (1) Veronica Harris (ChiSt) 6.8 (3) Pat Henderson (BatRgeTC) 6.8 (5) Lorna Forde (Atoms) * 6.8 (-) Alfreda Daniels (Motor City) 6.8 (4) Janet Brown (TWU) 6.9 (2) Valerie Milan (MDYF) 6.9 (3) T. Hopkins (MDYF) 6.9 (2) Deborah Clay (TSU) 6.9 (1) Winona Parks (MDYF) 6.9 (2) Denise Anderson (FalconTC) 6.9 (5) Carol Cummings (PraView) *	Philadelphia West Point West Point West Point Richmond Oak Park College Park West Point Detroit New York Oak Park Bloomington Urbana Seattle New York	$\begin{array}{cccccccccccccccccccccccccccccccccccc$
220 Yards 23.6 (1) Rosalyn Bryant (MDYF) 24.3 (2) Rose Allwood (SITC) * 24.5 (3) Theresa Montgomery (BRTC) 24.5 (4) Linda Cordy (Atoms) 25.1 (1) Gwen Norman (SITC) 25.2 (2) Alice Annum (SITC) * 25.2 (2) Esther Stroy (SITC) 25.3 (1) Michele McMillan (Atoms) 25.3 (1) Pat Helms (Padukies) 25.4 (2) Lorna Forde (Atoms) * 25.4 (2) Lorna Forde (Atoms) * 25.5 (2) Debra Armstrong (Un) 25.5 (1) Liz Van Houten (CactusWr) 25.6 (1) Val Boyer (AlbTC) 25.7 (3) Constancia Simpson (NYPAL) 25.7 (b) Gale Fitzgerald (Un) 25.8 (2) LaRoya Huff (SITC) 25.8 (2) Alice Watson (ArizTC)	New York New York New York Syracuse Saskatoon Syracuse New York Philadelphia New York Pocatello Philadelphia Albuquerque Albuquerque Syracuse Albuquerque Pocatello Philadelphia Albuquerque	2-28 2-28 2-28 1-26 1-26 1-14 1-14 2-22 1-5 2-2 2-9 1-26 1-14 1-14 2-22 2-22 2-222 2-222 2-222 2-222 2-222 2-222 2-222 2-222 2-222 2-222 2-222
(Made on oversized tracks) 25.2 (2) Terry Hopkins (MDYF) 25.2 (3) Deann Gutowski (WSubTC) 25.6 (4) Laurie Blanchard (WSubTC) 25.7 (5) Alexis Campbell (WSubTC) 25.7 (6) Veronica Harris (ChiSt)	Champaign Champaign Champaign Champaign Champaign	2- 1 2- 1 2- 1 2- 1 2- 1 2- 1
300 Yards 34.6 (1) Rosalyn Bryant (MDYF) 35.9 (1) Pam Greene (ColSt) 36.1 (1) Pat Helms (Padukies) 36.3 (1) Madeline Manning (ClevTC) 37.1 (1) Sonya Hardy (BldCdr) 37.1 (-) Cheryl Gilliam (Motor City) 37.3 (2) Paula McClain (ColUn) 37.3 (1) Barbara Grace (MissVlyClg) 37.4 (2) Jackie Daniels (DelSt) 37.5 (2) Ruby Rowe (Alcorn) 37.6 (1) G.Smith (ColComTC)	Detroit Boulder Philadelphia Detroit Boulder Detroit Boulder Jackson Philadelphia Jackson Ashland	2-21 12-14 1-13 2-23 12-78 2-22 12-14 12-21 1-13 12-21 1-25

37.6t(1) Dana Arnim (R inbowTC)	Seattle	2-9
37.6t(1) Rachel Yeager (FalconTC)	Seattle	2-9
37.8 (3) Lynnae Engdahl (TOG)	Boulder	12-14
37.8 (3) Rita Hendricks (JacksonSt)	Jackson	12-21
(Made on oversized tracks)		
35.2 (1) Rose Allwood (SITC) *	West Point	2-2
35.2 (2) Linda Cordy (Atoms)	West Point	2-2
35.2 (2) Linda Cordy (Atoms) 35.8 (3) Gwen Norman (SITC)	West Point	2- 2
35.0 (3) Gwen Worman (SIIO)		
35.9 (4) Pat Helms (Padukies)	West Point	2-2
36.0 (5) Candy Jones (SITC)	West Point	2- 2
300 Meters		
	Toronto	2-14
41.5 (3) Alice Annum (SITC) *	Saskatoon	12-26
140 Nonda		
440 Yards	NT	0.00
55.1 (1) Robin Campbell (SITC)	New York	2-28
55.4 (1) Sheila Ingram (PioneerAC)	College Park	1-10
	New York	2-28
55.6 (2) Debra Samenter (PV)	Richmond	3-3
56.0h(1) Fat Helms (Padukies 56.1h(2) Jarvis Scott (PremierTC) 56.3 (2) Candy James (SITC) 56.4h(2) Sheila Choates (TSU)	New York	2-28
56.1h(2) Jarvis Scott (PremierTC)	New York	2-28
56.3 (2) Candy James (SITC)	Philadelphia	1-5
56.4h(2) Sheila Choates (TSU)	New York	2-28
56.7h(3) Pam Greene (ColState)	New York	2-28
56.9 (4) Jackie Daniels (DSC)	Princeton	12-22
56.9 (1) Constancia Simpson (NYPAL)		1-26
57.0h(2) Shirley Williams (PV)	New York	2-28
57 O (1) Debre (mathema (Un)	Philadelphia	1-4
57.2 (1) Debra Armstrong (Un) 57.2 (1) Sonya Hardy (BC)	Boulder	1-26
57.2 (1) Sonya nardy (BC)	bourder.	
57.2 (1) Sue Latter (MichState)		2-5
57.3 (2) Debbie Pastel (SITC)	Philadelphia	1-4
57.3 (2) Debbie Pastel (SITC) 57.3 (2) Chris Schilly (SyrChgs) 57.3 (3) June Smith (SITC) 57.3 (1) Pam Jiles (NOSD)	Syracuse	1-26
57.3 (3) June Smith (SITC)	Syracuse	1-26
57.3 (1) Pam Jiles (NOSD))	Memphis	2-22
57.4 (3) Sherry James (SITC)	Philadelphia	1-4
57.4 (1) Judith Smith (TSU) 57.8 (3) Gwen Norman (SITC)	Bloomington	1-18
57.8 (3) Gwen Norman (SITC)	Richmond	1-18
57.9 (1) Thelma McLaurin (Jackson)	Jackson	12-21
57.9 (1) Wendy Koenig (ColState)	Boulder	2-16
Ji Ji Ji Hondy Hondy Hooning (Constant)		
500 Yards	and the second	
1:06.1 (1) Jarvis Scott (PremierTC)	Los Angeles	1-18
1:06.5 (1) Kathy Weston (WS)		1-7
1:06.5 (1) Jarvis Scott (PremierTC) 1:06.5 (1) Kathy Weston (WS) 1:07.0 (1) Julie Lake (LITC)	Anaheim	1-24
1:07.2 (2) Kathy Keyes (PAT) 1:07.6 (1) Sharon Dill (LITC) 1:09.0 (2) Pam Green (SCC)	Anaheim	1-24
1:07.6 (1) Sharon Dill (LITC)	Anaheim	1-24
1:09.0 (2) Pam Green (SCC)	Anaheim	1-24
1:09.1 (3) Yolanda Rich (LBC)	Anaheim	1-24
600 Yards		
1:19.8 (2) Robin Campbell (SITC)	Toronto	2-14
1:20.9 (3) Cheryl Toussaint (Atoms)	Toronto	2-14
1:20.9 (3) Cheryl Toussaint (Atoms) 1:20.9 (1) Madeline Manning (ClevTC)	Detroit	2-23
1:23.3 (2) Lorna Forde (Atoms) *	New York	1-31
1:23.4 (-) Rochelle Collins (MCity)	Detroit	2-22
1:23.8 (3) Brenda Nichols (Atoms)	New York	1-31
1:24.0 (1) Wendy Koenig (ColSt)	Boulder	12-14
1:27.2 (1) Thelma McLaurin (Jcksn)	Jackson	12-21
(Made on Oversized Tracks)		and the family
1:21.5 (2) Lorna Forde (Atoms) *	West Point	2-2
1:24.5 (3) Nancy Shafer (SITC)	West Point	2-2
	"000 TOTHO	E- E
600 Meters		
1:31.4 (1) Wendy Koenig (ColSt)	Albuquerque	2-1
1:33.5 (2) Susie Vigil (DCD)	Albuquerque	2-1
880 Yards	N. N.	0.00
2:07.6 (1) Kathy Weston (WS)	New York	2-28
2:07.9 (2) Cheryl Toussaint (Atoms)		2-28
2:08.2 (3) Wendy Koenig (ColSt)	New York	2-28
2:09.8 (2) Francie Larrieu (PCC)	College Park	1-10
2:11.7 (-) Robin Campbell (SIIC)	Saskatoon	12-27
2:12.3 (3) Nancy Shafer (SITC)	College Park	1-10
2:12.5 (1) Karen MacHarg (KS)	Bloomington	1-18
2:12.6 (1) Liane Swegle (SeattleU)	Seattle	2-9
2:13.0 (4) Johanna Foreman (Falmth)	New York	2-28
2:13.0 (4) Johanna Foreman (Falmth) 2:13.1 (1) Madelina Manning (Clev)	Cleveland	2-15
2:14.0 (2) Barbara Lawson (TCG)	Boulder	12-8
2:14.1 (1) Cindy Ashby (AlbOC)	Albuquerque	2- 9
2:14.4 (-) Rochelle Collins (MtrC)	Louisville	2- 8
2:14.8 (x) Tecla Chemabwi (U.Chi)	Chicago	1-18
	OUTCARO	T-T0
X=Against men		

6

1000 Yards		
0.0(D(7) T	Mare Warels	1 71
	New York New York	1-31
	Ypsilante	1-11
	-	
2:35.0 (4) Wancy Shaler (SIIC)	New York	1-31
	Ypsilanti	7-77
Made on oversized tracks	In the Designation	1 10
2:33.8 (1) Jan Merrill (AGAA)	West Point	1-12
1000 Meters		
	Los Angeles	1-18
	Los Angeles	1-18
	Albuquerque	2-1
	Ann Arbor	1-24
	San Francisco	1-25
	Albuquerque	2-1
	San Francisco	1-25
2:54.1 (5) Lee Chiu-Shia (Redlands)*		1-25
	Ann Arbor	1-24
	Los Angeles	1-18
	Albuquerque	2-1
2.)).) (1) barbara bawbon (10a)	nrpadaor dao	
1500 Matana		
1500 Meters 4:09.8 (1) Francie Larrieu (PCC)	Richmond	3-3
h. 2h 8 (2) Julio Proum (HCLA)	San Diego	2-15
4:24.8 (2) Julie Brown (UCLA) 4:30.0 (5) Karen MacHarg (KS)	Toronto	2-14
4:30.0 (6) Brenda Webb (KS)	Toronto	2-14
4:51.0 (6) Brenda webb (15)	101-011-0	2-14
One Mile		
4:28.5 (1) Francie Larrieu (PCC)	Richmond	3- 3 3- 3
4:38.8 (2) Julie Brown (UCLA)	Richmond	3-3
4:47.0 (1) Doreen Ennis (Nutley)	Syracuse	1-26
4:47.9 (3) Kate Keyes (UCLA)	San Diego	2-15
4:48.5 (4) Linda Heinmiller (UCLA)	San Diego	2-15
4:48.9 (1) Kathy Gibbons (GG)	Anaheim	1-25
4:49.0 (1) Jan Merrill (AGAA)	Hanover	1-16
4:53.0 (3) Judy Graham (SJC)	Los Angeles	1-18
4:53.2 (1) Peg Neppel (IowaSt)	Madison	3-8
4:54.2 (2) Debbie Heald (LMM)	Anaheim	1-25
4:54.6 (2) Brenda Webb (KS)	Syracuse	1-26
4:54.8 (2) Bremser (UW-Madison)	Madison	3- 8
4:55.0 (4) Debbie Roth (OreTC)	New York	2-28
4:55.5 (3) Merritt (UW-Parkside)	Madison	3-8
4:57.0 (2) Cheryl Toussaint (Atoms)	Princeton	12-22
4:57.9 (2) Cherlotte Lettis (SMt)	Syracuse	1-26
4:58.4 (4) Donna Campbell (SITC)	Syracuse	1-26
4:58.6 (3) Robin Campbell (SITC)	Princeton	12-22
4:59.4 (4) Goonah (IowaSt)	Madison	3-8
4:59.6 (5) Lee Chiu-Shia (Redlands)	4 ·	1-18
Made on oversized tracks	+ TOP WIRETEP	1-10
4:53.8 (1) Karen MacHarg (KS)	Champaign	2-1
4:54.9 (2) Kim Merritt (UW-Parkside)		
	onembergu	
(c) is it is		2- 9
Two Miles		
Two Miles 10:16.8 (2) Kathy Keyes (UCLA)	Richmond	3-3
Two Miles	Syracuse	3- 3 1-26
Two Miles 10:16.8 (2) Kathy Keyes (UCLA) 10:20.9 (1) Jan Merrill (AGAA) 10:22.0 (1) Brenda Webb (KS)	Syracuse New York	3- 3 1-26 2-28
Two Miles 10:16.8 (2) Kathy Keyes (UCLA) 10:20.9 (1) Jan Merrill (AGAA) 10:22.0 (1) Brenda Webb (KS) 10:36.8 (1) Jackie Hansen (SVTC)	Syracuse New York Anaheim	3- 3 1-26 2-28 1-24
Two Miles 10:16.8 (2) Kathy Keyes (UCLA) 10:20.9 (1) Jan Merrill (AGAA) 10:22.0 (1) Brenda Webb (KS) 10:36.8 (1) Jackie Hansen (SVTC) 10:37.4 (1) Doreen Ennis (Nutley)	Syracuse New York Anaheim New Haven	3- 3 1-26 2-28 1-24 12-15
Two Miles 10:16.8 (2) Kathy Keyes (UCLA) 10:20.9 (1) Jan Merrill (AGAA) 10:22.0 (1) Brenda Webb (KS) 10:36.8 (1) Jackie Hansen (SVTC)	Syracuse New York Anaheim New Haven New York	3- 3 1-26 2-28 1-24 12-15 2-28
Two Miles 10:16.8 (2) Kathy Keyes (UCLA) 10:20.9 (1) Jan Merrill (AGAA) 10:22.0 (1) Brenda Webb (KS) 10:36.8 (1) Jackie Hansen (SVTC) 10:37.4 (1) Doreen Ennis (Nutley) 10:44.4 (3) Debbie Heald (LMM) 10:44.4 (4) Debbie Quatier (Falcon)	Syracuse New York Anaheim New Haven New York New York	3- 3 1-26 2-28 1-24 12-15 2-28 2-28
Two Miles 10:16.8 (2) Kathy Keyes (UCLA) 10:20.9 (1) Jan Merrill (AGAA) 10:22.0 (1) Brenda Webb (KS) 10:36.8 (1) Jackie Hansen (SVTC) 10:37.4 (1) Doreen Ennis (Nutley) 10:44.4 (3) Debbie Heald (LMM) 10:44.4 (4) Debbie Quatier (Falcon) 10:49.6 (5) Katy Schilly (SyrChg)	Syracuse New York Anaheim New Haven New York New York New York	3- 3 1-26 2-28 1-24 12-15 2-28 2-28 2-28 2-28
Two Miles 10:16.8 (2) Kathy Keyes (UCLA) 10:20.9 (1) Jan Merrill (AGAA) 10:22.0 (1) Brenda Webb (KS) 10:36.8 (1) Jackie Hansen (SVTC) 10:37.4 (1) Doreen Ennis (Nutley) 10:44.4 (3) Debbie Heald (LMM) 10:44.4 (4) Debbie Quatier (Falcon)	Syracuse New York Anaheim New Haven New York New York	3- 3 1-26 2-28 1-24 12-15 2-28 2-28
Two Miles 10:16.8 (2) Kathy Keyes (UCLA) 10:20.9 (1) Jan Merrill (AGAA) 10:22.0 (1) Brenda Webb (KS) 10:36.8 (1) Jackie Hansen (SVTC) 10:37.4 (1) Doreen Ennis (Nutley) 10:44.4 (3) Debbie Heald (LMM) 10:44.4 (4) Debbie Quatier (Falcon) 10:49.6 (5) Katy Schilly (SyrChg)	Syracuse New York Anaheim New Haven New York New York New York	3- 3 1-26 2-28 1-24 12-15 2-28 2-28 2-28 12-22 1-24
Two Miles 10:16.8 (2) Kathy Keyes (UCLA) 10:20.9 (1) Jan Merrill (AGAA) 10:22.0 (1) Brenda Webb (KS) 10:36.8 (1) Jackie Hansen (SVTC) 10:37.4 (1) Doreen Ennis (Nutley) 10:44.4 (3) Debbie Heald (LMM) 10:44.4 (4) Debbie Quatier (Falcon) 10:49.6 (5) Katy Schilly (SyrChg) 10:52.0 (2) Hilary Noden (Un)	Syracuse New York Anaheim New Haven New York New York Princeton	3- 3 1-26 2-28 1-24 12-15 2-28 2-28 2-28 2-28 12-22
Two Miles 10:16.8 (2) Kathy Keyes (UCLA) 10:20.9 (1) Jan Merrill (AGAA) 10:22.0 (1) Brenda Webb (KS) 10:36.8 (1) Jackie Hansen (SVTC) 10:37.4 (1) Doreen Ennis (Nutley) 10:44.4 (3) Debbie Heald (LMM) 10:44.4 (4) Debbie Quatier (Falcon) 10:49.6 (5) Katy Schilly (SyrChg) 10:52.0 (2) Hilary Noden (Un) 10:58.2 (2) Doreen Assuma (RRR)	Syracuse New York Anaheim New Haven New York New York New York Princeton Anaheim	3- 3 1-26 2-28 1-24 12-15 2-28 2-28 2-28 12-22 1-24
Two Miles 10:16.8 (2) Kathy Keyes (UCLA) 10:20.9 (1) Jan Merrill (AGAA) 10:22.0 (1) Brenda Webb (KS) 10:36.8 (1) Jackie Hansen (SVTC) 10:37.4 (1) Doreen Ennis (Nutley) 10:44.4 (3) Debbie Heald (LMM) 10:44.4 (4) Debbie Quatier (Falcon) 10:49.6 (5) Katy Schilly (SyrChg) 10:52.0 (2) Hilary Noden (Un) 10:58.2 (2) Doreen Assuma (RRR) 11:0111.(1) Kim Merritt (UW-Park)	Syracuse New York Anaheim New Haven New York New York Princeton Anaheim Racine	3- 3 1-26 2-28 1-24 12-15 2-28 2-28 2-28 2-28 12-22 1-24 2-1
Two Miles 10:16.8 (2) Kathy Keyes (UCLA) 10:20.9 (1) Jan Merrill (AGAA) 10:22.0 (1) Brenda Webb (KS) 10:36.8 (1) Jackie Hansen (SVTC) 10:37.4 (1) Doreen Ennis (Nutley) 10:44.4 (3) Debbie Heald (LMM) 10:44.4 (4) Debbie Quatier (Falcon) 10:49.6 (5) Katy Schilly (SyrChg) 10:52.0 (2) Hilary Noden (Un) 10:58.2 (2) Doreen Assuma (RRR) 11:02.1 (11) Kim Merritt (UW-Park) 11:02.6 (2) Anita Scandurra (SUNY)	Syracuse New York Anaheim New Haven New York New York Princeton Anaheim Racine New Haven	3- 3 1-26 2-28 1-24 12-15 2-28 2-28 2-28 2-28 12-22 1-24 2-1 1-24 1-26 1-24
Two Miles 10:16.8 (2) Kathy Keyes (UCLA) 10:20.9 (1) Jan Merrill (AGAA) 10:22.0 (1) Brenda Webb (KS) 10:36.8 (1) Jackie Hansen (SVTC) 10:37.4 (1) Doreen Ennis (Nutley) 10:44.4 (3) Debbie Heald (LMM) 10:44.4 (4) Debbie Quatier (Falcon) 10:49.6 (5) Katy Schilly (SyrChg) 10:52.0 (2) Hilary Noden (Un) 10:58.2 (2) Doreen Assuma (RRR) 11:07111(1) Kim Merritt (UW-Park) 11:02.6 (2) Anita Scandurra (SUNY) 11:08.4 (3) Diane Stern (SCC) 11:10.2 (1) Cheryl Bridges (Un)	Syracuse New York Anaheim New Haven New York New York Princeton Anaheim Racine New Haven Syracuse Anaheim Albuquerque	3- 3 1-26 2-28 1-24 12-15 2-28 2-28 2-28 2-28 12-22 1-24 2- 1 12-15 1-26 1-24 2- 2
Two Miles 10:16.8 (2) Kathy Keyes (UCLA) 10:20.9 (1) Jan Merrill (AGAA) 10:22.0 (1) Brenda Webb (KS) 10:36.8 (1) Jackie Hansen (SVTC) 10:37.4 (1) Doreen Ennis (Nutley) 10:44.4 (3) Derbie Heald (LMM) 10:44.4 (4) Debbie Quatier (Falcon) 10:49.6 (5) Katy Schilly (SyrChg) 10:52.0 (2) Hilary Noden (Un) 10:58.2 (2) Doreen Assuma (RRR) 11:07111 (1) Kim Merritt (UW-Park) 11:02.6 (2) Anita Scandurra (SUNY) 11:04.1 (3) Donna Campbell (STTC) 11:08.4 (3) Diane Stern (SCC) 11:10.9 (1) Karen McKeachie (MichSt)	Syracuse New York Anaheim New Haven New York New York Princeton Anaheim Racine New Haven Syracuse Anaheim Albuquerque	3- 3 1-26 2-28 1-24 12-15 2-28 2-28 2-28 2-28 12-22 1-24 2-1 1-24 1-26 1-24
Two Miles 10:16.8 (2) Kathy Keyes (UCLA) 10:20.9 (1) Jan Merrill (AGAA) 10:22.0 (1) Brenda Webb (KS) 10:36.8 (1) Jackie Hansen (SVTC) 10:37.4 (1) Doreen Ennis (Nutley) 10:44.4 (3) Debbie Heald (LMM) 10:44.4 (4) Debbie Quatier (Falcon) 10:52.0 (2) Hilary Noden (Un) 10:58.2 (2) Doreen Assuma (RRR) 11:07111 (11) Kim Merritt (UW-Park) 11:07111 (11) Kim Merritt (UW-Park) 11:06.4 (3) Donna Campbell (SITC) 11:08.4 (3) Diane Stern (SCC) 11:10.2 (1) Karen McKeachie (MichSt) 11:11.8 (3) Nancy Shafer (SITC)	Syracuse New York Anaheim New Haven New York New York Princeton Anaheim Racine New Haven Syracuse Anaheim Albuquerque	3- 3 1-26 2-28 1-24 12-15 2-28 2-28 2-28 2-28 12-22 1-24 2- 1 12-15 1-26 1-24 2- 2
Two Miles 10:16.8 (2) Kathy Keyes (UCLA) 10:20.9 (1) Jan Merrill (AGAA) 10:22.0 (1) Brenda Webb (KS) 10:36.8 (1) Jackie Hansen (SVTC) 10:37.4 (1) Doreen Ennis (Nutley) 10:44.4 (3) Debbie Heald (LMM) 10:44.4 (4) Debbie Quatier (Falcon) 10:49.6 (5) Katy Schilly (SyrChg) 10:52.0 (2) Hilary Noden (Un) 10:58.2 (2) Doreen Assuma (RRR) 11:07111(1) Kim Merritt (UW-Park) 11:06.1 (3) Donna Campbell (SITC) 11:08.4 (3) Diane Stern (SCC) 11:10.2 (1) Cheryl Bridges (Un) 11:11.8 (3) Nancy Shafer (SITC) 11:12.0 (4) Robin Campbell (SITC)	Syracuse New York Anaheim New Haven New York New York Princeton Anaheim Racine New Haven Syracuse Anaheim Albuquerque	3- 3 1-26 2-28 1-24 12-15 2-28 2-28 2-28 12-22 1-24 2- 1 12-15 1-26 1-24 2- 2 2- 5 12-22 12-22
Two Miles 10:16.8 (2) Kathy Keyes (UCLA) 10:20.9 (1) Jan Merrill (AGAA) 10:22.0 (1) Brenda Webb (KS) 10:36.8 (1) Jackie Hansen (SVTC) 10:37.4 (1) Doreen Ennis (Nutley) 10:44.4 (3) Debbie Heald (LMM) 10:44.4 (4) Debbie Quatier (Falcon) 10:49.6 (5) Katy Schilly (SyrChg) 10:52.0 (2) Hilary Noden (Un) 10:58.2 (2) Doreen Assuma (RRR) 11:07111 (1) Kim Merritt (UW-Park) 11:06.4 (3) Donna Campbell (SITC) 11:08.4 (3) Diane Stern (SCC) 11:10.2 (1) Cheryl Bridges (Un) 11:11.8 (3) Nancy Shafer (SITC) 11:13.0 (4) Robin Campbell (SITC) 11:17.1 (1) Peg Neppel (IowaSt)	Syracuse New York Anaheim New Haven New York New York Princeton Anaheim Racine New Haven Syracuse Anaheim Albuquerque Princeton Princeton Madison	3- 3 1-26 2-28 1-24 12-15 2-28 2-28 2-28 1-24 2-1 12-15 1-26 1-24 2- 2 2- 5 1-24 2- 2 2- 5 12-22 12-22 3- 8
Two Miles 10:16.8 (2) Kathy Keyes (UCLA) 10:20.9 (1) Jan Merrill (AGAA) 10:22.0 (1) Brenda Webb (KS) 10:36.8 (1) Jackie Hansen (SVTC) 10:37.4 (1) Doreen Ennis (Nutley) 10:44.4 (3) Debbie Heald (LMM) 10:44.4 (4) Debbie Quatier (Falcon) 10:49.6 (5) Katy Schilly (SyrChg) 10:52.0 (2) Hilary Noden (Un) 10:58.2 (2) Doreen Assuma (RRR) 11:07111(1) Kim Merritt (UW-Park) 11:06.1 (3) Donna Campbell (SITC) 11:08.4 (3) Diane Stern (SCC) 11:10.2 (1) Cheryl Bridges (Un) 11:11.8 (3) Nancy Shafer (SITC) 11:12.0 (4) Robin Campbell (SITC)	Syracuse New York Anaheim New Haven New York New York Princeton Anaheim Racine New Haven Syracuse Anaheim Albuquerque Princeton Princeton	3- 3 1-26 2-28 1-24 2-28 2-28 2-28 2-28 1-24 2-1 1-24 2-1 1-24 2-1 1-24 2-2 1-24 2-5 12-22 2-5 12-22 2-8 12-22 3-8 12-22
Two Miles 10:16.8 (2) Kathy Keyes (UCLA) 10:20.9 (1) Jan Merrill (AGAA) 10:22.0 (1) Brenda Webb (KS) 10:36.8 (1) Jackie Hansen (SVTC) 10:37.4 (1) Doreen Ennis (Nutley) 10:44.4 (3) Debbie Heald (LMM) 10:44.4 (4) Debbie Quatier (Falcon) 10:49.6 (5) Katy Schilly (SyrChg) 10:52.0 (2) Hilary Noden (Un) 10:58.2 (2) Doreen Assuma (RRR) 11:07111 (1) Kim Merritt (UW-Park) 11:06.4 (3) Donna Campbell (SITC) 11:08.4 (3) Diane Stern (SCC) 11:10.2 (1) Cheryl Bridges (Un) 11:11.8 (3) Nancy Shafer (SITC) 11:13.0 (4) Robin Campbell (SITC) 11:17.1 (1) Peg Neppel (IowaSt)	Syracuse New York Anaheim New Haven New York New York Princeton Anaheim Racine New Haven Syracuse Anaheim Albuquerque Princeton Princeton Madison	3- 3 1-26 2-28 1-24 2-28 2-28 2-28 12-22 1-24 2-1 12-15 1-26 1-24 2-2 2-5 12-22 12-22 12-22 3- 8 12-22 1-25
Two Miles 10:16.8 (2) Kathy Keyes (UCLA) 10:20.9 (1) Jan Merrill (AGAA) 10:22.0 (1) Brenda Webb (KS) 10:36.8 (1) Jackie Hansen (SVTC) 10:37.4 (1) Doreen Ennis (Nutley) 10:44.4 (3) Debbie Heald (LMM) 10:44.4 (4) Debbie Quatier (Falcon) 10:44.6 (5) Katy Schilly (SyrChg) 10:52.0 (2) Hilary Noden (Un) 10:58.2 (2) Doreen Assuma (RRR) 11:07111(1) Kim Merritt (UW-Park) 11:02.6 (2) Anita Scandurra (SUNY) 11:08.4 (3) Diane Stern (SCC) 11:10.2 (1) Cheryl Bridges (Un) 11:10.9 (1) Karen McKeachie (MichSt) 11:13.0 (4) Robin Campbell (SITC) 11:13.0 (4) Robin Campbell (SITC) 11:17.1 (1) Peg Neppel (IowaSt) 11:17.4 (5) L. Muncey (Un)	Syracuse New York Anaheim New Haven New York New York Princeton Anaheim Racine New Haven Syracuse Anaheim Albuquerque Princeton Princeton Princeton	3- 3 1-26 2-28 1-24 2-28 2-28 2-28 2-28 1-24 2-1 1-24 2-1 1-24 2-1 1-24 2-2 1-24 2-5 12-22 2-5 12-22 2-8 12-22 3-8 12-22
Two Miles 10:16.8 (2) Kathy Keyes (UCLA) 10:20.9 (1) Jan Merrill (AGAA) 10:22.0 (1) Brenda Webb (KS) 10:36.8 (1) Jackie Hansen (SVTC) 10:37.4 (1) Doreen Ennis (Nutley) 10:44.4 (3) Debbie Heald (LMM) 10:44.4 (4) Debbie Quatier (Falcon) 10:52.0 (2) Hilary Noden (Un) 10:58.2 (2) Doreen Assuma (RRR) 11:07111 (1) Kim Merritt (UW-Park) 11:02.6 (2) Anita Scandurra (SUNY) 11:04.1 (3) Donna Campbell (SITC) 11:08.4 (3) Diane Stern (SCC) 11:10.2 (1) Karen McKeachie (MichSt) 11:11.8 (3) Nancy Shafer (SITC) 11:13.0 (4) Robin Campbell (SITC) 11:17.1 (1) Peg Neppel (IowaSt) 11:17.4 (5) L. Muncey (Un) 11:22.0 (6) Carolyn Court (Un) 11 22.0 (6) Carolyn Court (Un) 11 22.0 (1) Sue Malley (OhioTC) 11:22.0 (1) Sue Malley (DhioTC) 11:22.0 (1) Sue Malley (DhioTC)	Syracuse New York Anaheim New Haven New York New York Princeton Anaheim Racine New Haven Syracuse Anaheim Albuquerque Princeton Princeton Madison Princeton Ashland	3-3 1-26 2-28 2-28 2-28 2-28 2-28 1-24 2-22 1-24 2-1 1-24 2-22 1-24 2-2 1-24 2-2 1-24 2-2 1-24 2-2 1-24 2-2 1-24 2-2 1-24 2-2 1-24 2-2 1-24 2-2 1-24 2-2 1-24 2-2 1-24 2-2 1-24 2-2 1-24 2-2 2-5 12-222 12-222 12-222 12-222 12
Two Miles 10:16.8 (2) Kathy Keyes (UCLA) 10:20.9 (1) Jan Merrill (AGAA) 10:22.0 (1) Brenda Webb (KS) 10:36.8 (1) Jackie Hansen (SVTC) 10:37.4 (1) Doreen Ennis (Nutley) 10:44.4 (3) Debbie Heald (LMM) 10:44.4 (4) Debbie Quatier (Falcon) 10:49.6 (5) Katy Schilly (SyrChg) 10:52.0 (2) Hilary Noden (Un) 10:58.2 (2) Doreen Assuma (RRR) 11:07111 (1) Kim Merritt (UW-Park) 11:02.6 (2) Anita Scandurra (SUNY) 11:04.1 (3) Donna Campbell (STTC) 11:10.2 (1) Cheryl Bridges (Un) 11:10.9 (1) Karen McKeachie (MichSt) 11:13.0 (4) Robin Campbell (STTC) 11:17.1 (1) Peg Neppel (IowaSt) 11:17.4 (5) L. Muncey (Un) 11:21.0 (1) Sue Malley (OhioTC) 11:22.0 (6) Carolyn Court (Un) 11 (2) Made on oversized tracks 10:26.5 (1) Kim Merritt (UW-Park)	Syracuse New York Anaheim New Haven New York New York Princeton Anaheim Racine New Haven Syracuse Anaheim Albuquerque Princeton Princeton Madison Princeton Ashland	3- 3 1-26 2-28 1-24 12-15 2-28 2-28 2-28 2-28 1-24 2-1 1-24 2-1 1-24 2-1 1-24 2-5 12-22 12-22 12-22 12-22 1-25 12-22 1-25 12-22 3- 8
Two Miles 10:16.8 (2) Kathy Keyes (UCLA) 10:20.9 (1) Jan Merrill (AGAA) 10:22.0 (1) Brenda Webb (KS) 10:36.8 (1) Jackie Hansen (SVTC) 10:37.4 (1) Doreen Ennis (Nutley) 10:44.4 (3) Debbie Heald (LMM) 10:44.4 (4) Debbie Quatier (Falcon) 10:52.0 (2) Hilary Noden (Un) 10:58.2 (2) Doreen Assuma (RRR) 11:07111 (1) Kim Merritt (UW-Park) 11:02.6 (2) Anita Scandurra (SUNY) 11:04.1 (3) Donna Campbell (SITC) 11:08.4 (3) Diane Stern (SCC) 11:10.2 (1) Karen McKeachie (MichSt) 11:11.8 (3) Nancy Shafer (SITC) 11:13.0 (4) Robin Campbell (SITC) 11:17.1 (1) Peg Neppel (IowaSt) 11:17.4 (5) L. Muncey (Un) 11:22.0 (6) Carolyn Court (Un) 11 22.0 (6) Carolyn Court (Un) 11 22.0 (1) Sue Malley (OhioTC) 11:22.0 (1) Sue Malley (DhioTC) 11:22.0 (1) Sue Malley (DhioTC) 11:20 (1) Sue Malley (Syracuse New York Anaheim New Haven New York New York Princeton Anaheim Racine New Haven Syracuse Anaheim Albuquerque Princeton Princeton Princeton Ashland Princeton	3- 3 1-26 2-28 2-28 2-28 2-28 2-28 12-22 1-24 2-1 12-15 1-26 1-24 2-1 12-15 1-24 2-2 2-5 12-22 12-22 3-8 12-22 1-25 12-22 3-2 2-1
Two Miles 10:16.8 (2) Kathy Keyes (UCLA) 10:20.9 (1) Jan Merrill (AGAA) 10:22.0 (1) Brenda Webb (KS) 10:36.8 (1) Jackie Hansen (SVTC) 10:37.4 (1) Doreen Ennis (Nutley) 10:44.4 (3) Debbie Heald (LMM) 10:44.4 (4) Debbie Quatier (Falcon) 10:49.6 (5) Katy Schilly (SyrChg) 10:52.0 (2) Hilary Noden (Un) 10:58.2 (2) Doreen Assuma (RRR) 11:07111 (1) Kim Merritt (UW-Park) 11:02.6 (2) Anita Scandurra (SUNY) 11:04.1 (3) Donna Campbell (STTC) 11:10.2 (1) Cheryl Bridges (Un) 11:10.9 (1) Karen McKeachie (MichSt) 11:13.0 (4) Robin Campbell (STTC) 11:17.1 (1) Peg Neppel (IowaSt) 11:17.4 (5) L. Muncey (Un) 11:21.0 (1) Sue Malley (OhioTC) 11:22.0 (6) Carolyn Court (Un) 11 (2) Made on oversized tracks 10:26.5 (1) Kim Merritt (UW-Park)	Syracuse New York Anaheim New York New York Princeton Anaheim Racine New Haven Syracuse Anaheim Albuquerque Princeton Princeton Madison Princeton Ashland Princeton Champaign	3- 3 1-26 2-28 1-24 2-28 2-28 2-28 12-22 1-24 2-1 12-15 1-26 1-24 2-1 12-15 1-26 2-5 12-22 2-5 12-22 3- 8 1-25 12-22 3- 2 2-1 2-21 2-1 2-1
Two Miles 10:16.8 (2) Kathy Keyes (UCLA) 10:20.9 (1) Jan Merrill (AGAA) 10:22.0 (1) Brenda Webb (KS) 10:36.8 (1) Jackie Hansen (SVTC) 10:37.4 (1) Doreen Ennis (Nutley) 10:44.4 (3) Debbie Heald (LMM) 10:44.4 (4) Debbie Quatier (Falcon) 10:49.6 (5) Katy Schilly (SyrChg) 10:52.0 (2) Hilary Noden (Un) 10:58.2 (2) Doreen Assuma (RRR) 11:01111(1) Kim Merritt (UW-Park) 11:02.6 (2) Anita Scandurra (SUNY) 11:04.1 (3) Donna Campbell (SITC) 11:08.4 (3) Diane Stern (SCC) 11:10.2 (1) Cheryl Bridges (Un) 11:10.9 (1) Karen McKeachie (MichSt) 11:11.8 (3) Nancy Shafer (SITC) 11:13.0 (4) Robin Campbell (SITC) 11:17.1 (1) Peg Neppel (IowaSt) 11:17.4 (5) L. Muncey (Un) 11:21.0 (1) Sue Malley (OhioTC) 11:22.0 (6) Carolyn Court (Un) 11:23.0 (1) Kim Merritt (UW-Park) 11:28.7 (2) Laurie Meyers (I11)	Syracuse New York Anaheim New Haven New York New York Princeton Anaheim Racine New Haven Syracuse Anaheim Albuquerque Princeton Princeton Princeton Ashland Princeton Champaign	3- 3 1-26 2-28 2-28 2-28 2-28 2-28 12-22 1-24 2-1 12-15 1-26 1-24 2-1 12-15 1-24 2-2 2-5 12-22 12-22 3-8 12-22 1-25 12-22 3-2 2-1
Two Miles 10:16.8 (2) Kathy Keyes (UCLA) 10:20.9 (1) Jan Merrill (AGAA) 10:22.0 (1) Brenda Webb (KS) 10:36.8 (1) Jackie Hansen (SVTC) 10:37.4 (1) Doreen Ennis (Nutley) 10:44.4 (3) Debbie Heald (LMM) 10:44.4 (4) Debbie Quatier (Falcon) 10:49.6 (5) Katy Schilly (SyrChg) 10:52.0 (2) Hilary Noden (Un) 10:58.2 (2) Doreen Assuma (RRR) 11:0111 (1) Kim Merritt (UW-Park) 11:02.6 (2) Anita Scandurra (SUNY) 11:04.1 (3) Donna Campbell (STTC) 11:08.4 (3) Diane Stern (SCC) 11:10.2 (1) Cheryl Bridges (Un) 11:10.9 (1) Karen McKeachie (MichSt) 11:11.8 (3) Nancy Shafer (STTC) 11:13.0 (4) Robin Campbell (STTC) 11:17.1 (1) Peg Neppel (IowaSt) 11:17.4 (5) L. Muncey (Un) 11:21.0 (1) Sue Malley (OhioTC) 11:22.0 (6) Carolyn Court (Un) 11:23.0 (1) Kim Merritt (UW-Park) 11:18.7 (2) Laurie Meyers (Ill) 11:25.0 (4) Tamara Ehrentren (Peor)	Syracuse New York Anaheim New Haven New York New York New York Princeton Anaheim Racine New Haven Syracuse Anaheim Albuquerque Princeton Princeton Princeton Ashland Princeton Champaign Champaign	3- 3 1-26 2-28 1-24 2-28 2-28 2-28 12-22 1-24 2-1 12-15 1-26 1-24 2-1 12-15 1-26 1-24 2-5 12-22 2-5 12-22 3- 8 1-25 12-22 3- 2 2-1 2-21 2-21
Two Miles 10:16.8 (2) Kathy Keyes (UCLA) 10:20.9 (1) Jan Merrill (AGAA) 10:22.0 (1) Brenda Webb (KS) 10:36.8 (1) Jackie Hansen (SVTC) 10:37.4 (1) Doreen Ennis (Nutley) 10:44.4 (3) Derbeie Heald (LMM) 10:44.4 (4) Debbie Quatier (Falcon) 10:49.6 (5) Katy Schilly (SyrChg) 10:52.0 (2) Hilary Noden (Un) 10:58.2 (2) Doreen Assuma (RRR) 11:01111(1) Kim Merritt (UW-Park) 11:02.6 (2) Anita Scandurra (SUNY) 11:04.1 (3) Donna Campbell (STTC) 11:08.4 (3) Diane Stern (SCC) 11:10.2 (1) Cheryl Bridges (Un) 11:10.9 (1) Karen McKeachie (MichSt) 11:17.1 (1) Peg Neppel (IowaSt) 11:17.1 (1) Peg Neppel (IowaSt) 11:17.4 (5) L. Muncey (Un) 11:22.0 (6) Carolyn Court (Un) 11:22.0 (6) Carolyn Court (Un) 11:22.0 (1) Kue Malley (OhioTC) 11:22.0 (2) Laurie Meyers (I11) 11:18.7 (2) Laurie Meyers (I11) 11:25.0 (4) Tamara Ehrentren (Peor) <u>3000 Meters</u>	Syracuse New York Anaheim New Haven New York New York Princeton Anaheim Racine New Haven Syracuse Anaheim Albuquerque Princeton Princeton Princeton Princeton Ashland Princeton Champaign Champaign	3- 3 1-26 2-28 1-24 2-28 2-28 2-28 12-22 1-24 2-1 12-15 1-26 1-24 2- 1 12-15 1-26 2-5 12-22 2-5 12-22 3- 8 1-25 12-22 3- 2 2-1 2-1 2-1 2-1
Two Miles 10:16.8 (2) Kathy Keyes (UCLA) 10:20.9 (1) Jan Merrill (AGAA) 10:22.0 (1) Brenda Webb (KS) 10:36.8 (1) Jackie Hansen (SVTC) 10:37.4 (1) Doreen Ennis (Nutley) 10:44.4 (3) Debbie Heald (LMM) 10:44.4 (4) Debbie Quatier (Falcon) 10:49.6 (5) Katy Schilly (SyrChg) 10:52.0 (2) Hilary Noden (Un) 10:58.2 (2) Doreen Assuma (RRR) 11:01111 (1) Kim Merritt (UW-Park) 11:02.6 (2) Anita Scandurra (SUNY) 11:04.1 (3) Donna Campbell (STTC) 11:08.4 (3) Diane Stern (SCC) 11:10.9 (1) Karen McKeachie (MichSt) 11:17.4 (5) L. Muncey (Un) 11:21.0 (4) Robin Campbell (STTC) 11:17.4 (5) L. Muncey (Un) 11:22.0 (6) Carolyn Court (Un) 11:22.0 (6) Carolyn Court (Un) 11:23.0 (4) Robin Campbell (STCC) 11:18.7 (2) Laurie Meyers (Ill) 11:18.9 (3) Bev Roland (Peoria) 11:25.0 (4) Tamara Ehrentren (Peor) <u>3000 Meters</u> 9:31.2 (1) Debbie Quatier (Falcon)	Syracuse New York Anaheim New Haven New York New York Princeton Anaheim Racine New Haven Syracuse Anaheim Albuquerque Princeton Princeton Princeton Ashland Princeton Champaign Champaign Champaign Seattle	3- 3 1-26 2-28 1-24 12-15 2-28 2-28 2-28 2-28 12-22 1-24 2- 1 12-15 1-26 1-24 2- 2 2- 5 12-22 12-22 3- 8 12-22 12-22 3- 2 2- 1 2- 1 2- 1 2- 1 2- 9
Two Miles 10:16.8 (2) Kathy Keyes (UCLA) 10:20.9 (1) Jan Merrill (AGAA) 10:22.0 (1) Brenda Webb (KS) 10:36.8 (1) Jackie Hansen (SVTC) 10:37.4 (1) Doreen Ennis (Nutley) 10:44.4 (3) Derbeie Heald (LMM) 10:44.4 (4) Debbie Quatier (Falcon) 10:49.6 (5) Katy Schilly (SyrChg) 10:52.0 (2) Hilary Noden (Un) 10:58.2 (2) Doreen Assuma (RRR) 11:01111(1) Kim Merritt (UW-Park) 11:02.6 (2) Anita Scandurra (SUNY) 11:04.1 (3) Donna Campbell (STTC) 11:08.4 (3) Diane Stern (SCC) 11:10.2 (1) Cheryl Bridges (Un) 11:10.9 (1) Karen McKeachie (MichSt) 11:17.1 (1) Peg Neppel (IowaSt) 11:17.1 (1) Peg Neppel (IowaSt) 11:17.4 (5) L. Muncey (Un) 11:22.0 (6) Carolyn Court (Un) 11:22.0 (6) Carolyn Court (Un) 11:22.0 (1) Kue Malley (OhioTC) 11:22.0 (2) Laurie Meyers (I11) 11:18.7 (2) Laurie Meyers (I11) 11:25.0 (4) Tamara Ehrentren (Peor) <u>3000 Meters</u>	Syracuse New York Anaheim New Haven New York New York Princeton Anaheim Racine New Haven Syracuse Anaheim Albuquerque Princeton Princeton Princeton Princeton Ashland Princeton Champaign Champaign	3- 3 1-26 2-28 1-24 2-28 2-28 2-28 2-28 12-22 1-24 2-1 12-15 1-26 1-24 2-1 12-15 1-26 2-5 12-22 2-5 12-22 3- 8 1-25 12-22 3- 2 2-1 2-1 2-1 2-1

Mile Walk	and the second sec	101 101
	os Angeles	2-7
	ew York	2-28
7:25.7 (3) Esther Marquez (RRR) No	ew York	2-28
7:49.4 (4) Carol Mohanco (KS) No	ew York	2-28
	ew York	2-28
7:54.3 (1) Ellen Minkow (SyrCh) S:	yracuse	1-26
8:02.9 (6) Teresa Teagarden (BA) No	ew York	2-28
8:09.5 (4) Cindi Brodock (RRR) La 8:23.1 (5) Sheila Thomsen (Oxnard) La	os Angeles	2-7
8:23.1 (5) Sheila Thomsen (Oxnard) L	os Angeles	2-7
	ittsburgh	2-15
8:31.7 (2) Amy Novak (Latrobe) P:	ittsburgh	2-15
Made on oversized track		
8:37.6 (1) Mary Hart (CCNY) W	est Point	2-2
50 Yard Hurdles		
6.4 (2) Pat Van Wolvelaere (WWW)	Toronto	2-14
6.4 (3) Deby LaPlante (Un)	Toronto	2-14
6.5 (4) Modupe Oshikoya (SITC) *	Toronto	2-14
6.6 (1) Carroll Thomson (DelSC)	Burlington	12-14
6.6 (2) Cheryl Poirier (FredTFC) 6.6 (5) LaVonne Neal (PhilHawks) 6.7 (6) Mamie Rallins (TSU)	Philadelphia	1-4
6.6 (5) LaVonne Neal (PhilHawks)	Toronto	2-14
6.7 (6) Mamie Rallins (TSU)	Toronto	2-14
b.o (3) Kim Herman (Delsu)	Philadelphia	1-4
6.8 (1) Sonya Hardy (BC)	Albuquerque	2-2
6.8 (1) Sonya Hardy (BC) 6.8 (2) Deanne Carlsen (WWW)	Albuquerque	2-2
6.8h(1) Rhonda Brady (MHYF)	Memphis	2-22
7.0 (2) Sandy Bloomfield (DelSC)	Burlington	12-14
7.0 (2) L. Dinello (WSubTC)	Oak Park	1- 4
7.0 (1) P. Mannies (THTC)	Ashland	1-25
7.0 (2) Suzie White (SITC)	Syracuse	1-26
7.0 (3) June Smith (SITC)	Syracuse	1-26
7.0 (4) Cindy Bartlett (CherokeeTC)	Syracuse	1-26
	Sjidoube	1 10
60 Yard Hurdles 7.5 (1) Pat Van Wolvelaere (WWW)	Albuquerque	2-1
7.5 (2) Deby LaPlante (EastMich)	Richmond	3-3
7.6 (1) Modupe Oshikoya (SITC) *	New York	2-28
	Boulder	12-14
7.7 (1) Sonya Hardy (BC) 7.7 (1) Caroll Thomson (DelSC)	Princeton	12-22
7.7h(1) LaVonne Neal (PhilHawks)	New York	2-28
	Pocatello	2-22
7.7 (p) Jane Frederick (LATC)		1-18
7.8 (2) Pat Donnelly (LITC) 7.8 (3) Deanne Carlsen (WWW)	Los Angeles	_
7.8 (3) Deanne Carlsen (WWW)	Los Angeles	1-18
7.8 (2) Carmen Brown (Atoms) *	West Point	2-2
7.8 (2) Esther Roth (Un) *	San Diego	2-15
7.8 (p) Mitzi McMillin (ColU)	Pocatello	2-22
7.8 (5) Mamie Rallins (TSU)	New York	2-28
7.9 (p) Helena Pihl (BYU) *	Pocatello	2-22
8.0 (3) Cheryl Poirier (FredIFC)	College Park	1-10
8.0 (4) Janice Lester (LBC) 8.0 (3) Suzie White (SITC)	Los Angeles	1-18
	West Point	2-2
8.0 (p) Gale Fitzgerald (Un)	Pocatello	2-22
8.0 (p) Dana Collins (Salem)	Pocatello	2-22
8.0 (p) Jeanine Shepherd (Seattle)	Pocatello	2-22
8.0 (p) Marilyn King (ML)	Pocatello	2-22
8.1h(1) Cheryl Rogers (MDYF)	Urbana	2-1
8.1 (4) Lorraine Tummings (Atoms) *	West Point	2-2
8.2 (3) Pat Hawkins (Atoms)	Princeton	12-22
70 Yard Hurdles		0
8.9 (1) Mamie Rallins (TSU)	Bloomington	1-18
9.2 (2) Sherry Ballen (TSU)	Bloomington	1-18
High Jump		
6'2½ (1) Joni Huntley (OreTC)	Richmond	3-3
5'10 (1) Karen Moller (DelSC)	Philadelphia	
5'10 (2) Susan Hackett (Dryades)	San Diego	2-15
5'10 (2) Andrea Bruce (PV) *	New York	2-28
5'9% (p) Jane Frederick (LATC)	Pocatello	2-22
5'8½ (1) Becky Deetz (Un) 5'8¼ (p) Gale Fitzgerald (Un)	Syracuse	1-26
5'8% (p) Gale Fitzgerald (Un)	Pocatello	2-22
5'7% (1) Lori Anderson (Sctdle) 13y	Albuquerque	2-2
5'7% (2) Pam Spencer	Kagoshima, Jap	2-11
5'7% (2) Pam Spencer 5'7 (1) Maureen Fitzpatrick (JTC)	West Point	2-2
5'7 (1) Sue Von Behren (UW-Parkside		2-1
5'7 (1) Cindy Mitchell (CW)	Albuquerque	2-2
5'7 (p) Marilyn Linsenmeyer (TexTC)) Albuquerque	2- 2
5'7 (1) Kathy Hart (DCD)	Albuquerque	2-9
5'7 (p) Mitzi McMillin (ColU)	Pocatello	2-22
5'6% (1) Chris Remmling (WWW)	Albuquerque	2-1
5'64 (3) Anne Gilliland (AlbOC)	Albuquerque	2-1
5'6% (p) Dana Collins (Salem)	Pocatello	2-22
5'6 (2) Lori West (ColU)	Boulder	12-8

Continued on Page 8

USA 1975 INDOOR LIST (Continued)

05/11		In book Elst (commo	(u)	
5'6	(1)	Connie Dorsey (THTC)	Philadelphia	1- 4
5'6		Anita Lee (Un)	Bloomington	1-18
5'6	(1)	Sandi Tyler (LITC)	Anaheim	1-24
5'6	(1)	Toni Jones (WashDC,HS)	Washington	2-7
5'6		Jill Halgrimson (MDYF)	Champaign	2- 9
5'6		Marilyn Wiese (Kearney)	Kearney	3-1
,,,,,,,,,,,,,,,,,,,,,,,,,,,,,,,,,,,,,,,	(1)	initight wrobe (near wey)	11001 110 5	
Long	11120			
Long Ju 21'2		Martha Watson (LITC)	New York	2-28
20'0%		Willye White (ChiSt)	Richmond	3-3
		Kim Schofield (Peoria)	Champaign	3-2
19'6		Sharron Walker (Falcons)	New York	2-28
19'5		Modupe Oshikoya (SITC) *	New York	2-28
19'2%		Kathy McMillan (Un. NC)	New York	2-28
19'14		Jane Frederick (LATC)	Pocatello	2-22
19'01/2	(P)	Gale Fitzgerald (Un)	Pocatello	2-22
19'0%	(P)	Mitzi McMillin (ColU)	Boulder	2-16
		Diedre Wilson (NYPAL)	Syracuse	1-26
18'10			byracuse	1-28
		Sheila Furst (Motor City)	Mamphia	2-22
18'9%		Angie Bradley (MHYF)	Memphis	12-22
18'7		Carroll Thomson (DelSC)	Princeton	
18'7		Pat Helms (Padukies)	Princeton	12-22
18'7		Ann Eigenoff (THTC)	Bloomington	1-18
18'7	(2)	Jodi Anderson (PremierTC)	Los Angeles	1-18
Shot Pu		Manager (11 and (MD ME)	Ohione	10.01
-		Maren Seidler (MDYF)	Chicago	12-21
49'7%		Denise Wood (Un)	Syracuse	2-22
49'3%		Jane Frederick (LATC)	Pocatello	
47'11%		Emily Dole (LITC)	Anaheim	1-25
47'6		Linda Langford (MDYF)	Chicago	12-21
45'634		Vera Pico (LBC)	Anaheim	1-25
44'10%		Gale Fitzgerald (Un)	Pocatello	2-22
43'1		Shirley Mitzner (Kansas)	Kearney	3-8
42'8		Marcia Mecklenberg(Gaz)	Seattle	2-9
		Dana Collins (Salem)	Pocatello	2-22
41'61/2	(1)	Cheryl Shahr (Jets)	Philadelphia	
40'10%		Kim Travers (WPennTC)	Pittsburgh	2-15
40'21/2		Natalie Klein (ColSt)	Boulder	2-16
40'1孙	(2)	Branwen Smith (Cherokee)	Syracuse	1-26
40'01/2	(p)	Marilyn King (ML)	Pocatello	2-22
39'9科		Barbara Butler (AlbOC)	Albuquerque	2-2
39'8	(-)	Helen Williams (MotorC)	Detroit	2-22
39'6	(p)	Mitzi McMillin (UnCol)	Pocatello	2-22
39'2	(3)	Lorna Griffin (FVTC)	Seattle	2-9
39'11/2		Margaret Martin (MemSt)	Memphis	2-22
Pentath				
4573 (1	L) J	ane Frederick (LATC)	Pocatello	2-22
4394 (2	2) G	ale Fitzgerald (Un)	Pocatello	2-22
4208 (3	3) M	itzi McMillin (ColU)	Pocatello	2-22
4192 (1	4)	Dana Collins (Salem)	Pocatello	2-22
3947 (5	5) H	elena Pihl (BYU) *	Pocatello	2-22
3852 (2	2) L	inda Iddings (Falcons)	Seattle	2-9
3718 (6	6) J	eanine Shepherd (Seattle) arilyn Linsenmeyer (TxTC)	Pocatello	2-22
3639 (1) M	arilyn Linsenmeyer (TxTC)	Albuquerque	2-2
3621 (:	1) S	heila Furst (Motor City)	Pittsburgh	1- 4
3568 (7) L	ori West (ColU)	Pocatello	2-22
3296 (8) M	ori West (ColU) arsha Hamilton (Kalis)	Pocatello	2-22
3177 (3) M	ichelle Morse (WWW)	Albuquerque	2-2
3065 (2) G	ale Smith (Padukies)	Pittsburgh	1- 4
	12			
4x160y	Rel	ay	Marco IV	0.00
1:10.4	(1)	Sports International TC	New York	2-28
1:10.8	(2)	Atoms TC	New York	2-28
1:12.5	(1)	Texas Women's University Lakewood International	Memphis	2-22
1:12.8	(1)	Lakewood International	Los Angeles	1-18
1:12.8	(2)	Wilts Wonder Women	Los Angeles	1-18
1:13.9	(2)	New Orleans Superdames Tennessee State	Memphis	2-22
1:13.9	(3)	Tennessee State	Memphis	2-22
1:14.6	(1)	Long Beach Comets	Anaheim	1-25
1:15.8	(3)	Premier TC	Los Angeles	1-18
4x220y	Rel	av		
1:38.6	(1)	Sports International TC	Syracuse	1-26
		Michigan State	Constant States	2- 5
1:46.2	(1)	University of Colorado	Boulder	12-14
		Falcon TC	Seattle	2-9
1:47.5	(2)	Boulder Cinderbelles	Boulder	12-14
1:49.9	(4)	Mile High Denver TC	Boulder	1-26

4x440y Rel			
3:47.6 (1)		New York	1-31
3:51.2 (1)		New York	2-28
	Premier TC	San Diego	2-15
3:54.4 (2)	Long Beach Comets	San Diego	2-15
	Albuquerque OC	Albuquerque	2-9
	Duke City Dashers	Albuquerque	2- 9
	New Orleans Superdames	Memphis	2-22
	San Jose Cindergals	San Diego	2-15
3:58.5 (2)	Capitol City Comets	Cleveland	2-15
3:59.5 (2)	Wilts Wonder Women	Albuquerque	2-1
	Colorado State	Albuquerque	2- 2
	Jackson State University	Jackson	12-21
	New York PAL	New York	1-31
	Syracuse Chargers	Syracuse	1-26
	on oversized track	Syracuse	1-20
	Thalmus TC	West Point	2- 2
	Peoria Pacettes	Champaign	2- 2
		Champaigh	2- 1
	y Relay (220-110-110-440)		
1:43.2 (1)		New York	2-28
	Sports International TC	New York	2-28
1:47.4 (1)	Tennessee State	Bloomington	1-18
1:48.2 (2)	Motor City TC	Philadelphia	1- 4
1:48.2 (2)	West Suburban TC	Bloomington	1-18
1:48.9 (3)	New Orleans Superdames	New York	2-28
1:49.5 (3)		Philadelphia	1- 4
1:49.9 (3)	Michigan State University	Bloomington	1-18
1:50.0 (1)	New York PAL	Syracuse	1-26
1:51.3 (4)	Ft. Wayne PAL	Bloomington	1-18
	Detroit PAL	Bloomington	1-18
	Mayor Daley YF	Bloomington	1-18
	Mallery Chalengers	Princeton	12-22
1:52.5 (4)		Princeton	12-22
	on oversized track		
	Sports International TC	West Point	2-2
1:46.7 (2)	Padukies	West Point	2-2
	Mayor Daley YF	Champaign	2-1
	New York PAL	West Point	2- 2
	City College of New York	West Point	2- 2
	Gateway TC	West Point	2- 2
		WEBU FUILU	2- 2
4x880y Rela	ay		
9:14.4 (1)	Sports International TC	Philadelphia	1- 4
9:53.9 (2)	Ohio TC	Philadelphia	1- 4

ATTEND THE UNIVERSITY OF REDLANDS

IN

BEAUTIFUL

SUNNY

SOUTHERN CALIFORNIA

Combine the best of education with an outstanding track and field program. University of Redlands coaches are Chi Cheng, Mohinder Gill and Vince Reel - all Olympic veterans.

Excellent facilities....Great schedule.....Year-'Round Training....Beautiful Weather.

Write today for information to Track Coach, University of Redlands, Redlands, California 92373.

Yes, I am interested in learning more about the University of Redlands and its track program. Please send me information.

1

Address____

Name

Age ____

School now attending ____

Class

Zip

USA ALL-TIME INDOOR TOP 10

50 Yards 5.5 Iris 5.6 Wyor Iris Davis Wyomia Tyus Isabell Daniels 5.7 Barbara Ferrell Alfreda Daniels Mattline Render Veronica Harris 5.8 Barbara Jones Debbie Thompson Willye White Pat Hawkins Kathie Lawson Pat Henderson 50 Meters 6.0 Barbara Ferrell 6.2 Mildrette Netter Mattline Render Kathy Jones Iris Davis 6.3 Alfreda Daniels Lacey O'Neal Pat Henderson 60 Yards Wyomia Tyus 6.5 Mattline Render Alfreda Daniels Angel Doyle 6.6 Edith McGuire Barbara Ferrell Willve White Rhonda Fleming Iris Davis Martha Watson 220 Yards 23.6 Rosalyn Bryant Edith McGuire Norma Harris 24.1 24.4 Wyomia Tyus Theresa Montgomery 24.5 Linda Cordy 24.6 Esther Stroy 24.7 Caroll Coleman Jill Thomas Kathie Lawson Williamae Fergerson 300 Yards 34.6 Rosa Rosalyn Bryant 35.5 Janet Brown Esther Stroy 35.7 Gale Fitzgerald Jill Thomas 35.9 Wyomia Tyus Pam Greene 36.0 Jarvis Scott Sonya Hardy 36.1 Chris A'Harrah Pat Helms 440 Yards 54.2 Charlette Cooke Janell Smith 54.3 54.6 Gwen Norman 54.9 Kathy Hammond 55.0 Jarvis Scott Madeline Manning 55.1 Robin Campbell 55.3 Wendy Koenig 55.4 Norma Harris Gale Fitzgerald Carol Hudson Sheila Ingram

500 Yards 1:04.5 Kathy Hammond 73 66 1:05.5 Wendy Koenig 57 68 1:05.6 Jarvis Scott 1:06.5 Kathy Weston 73 73 73 58 1:07.0 Marilyn McClung Julie Lake 1:07.2 Kathy Keyes Nancy Mullin 1:07.6 65 Sharon Dill 70 71 73 1:07.9 Williamae Fergerson 73 <u>600 Yards</u> 73 1:19.3 Ro 1:20.5 Ka Robin Campbell Kathy Hammond Cheryl Toussaint 1:20.7 1:20.8 68 Wendy Koenig 69 1:20.9 Madeline Manning 69 1:21.1 Jarvis Scott 71 1:21.8 Carol Hudson 71 1:22.4 Francie Kraker 72 1:22.6 Ella Willis 73 1:22.7 Pat Helms 73 880 Yards 2:02.3 Mary Decker 66 Cheryl Toussaint 2:06.7 72 Doris Brown 2:07.3 72 2:07.6 Wendy Koenig 75 Kathy Weston 2:07.9 Madeline Manning 67 2:08.9 Robin Campbell 68 2:09.1 Marie Mulder 68 Carol Hudson 2:09.5 72 2:09.7 Francie Kraker 72 1000 Yards 2:26.7 Mary Decker 2:26.8 Francie Larrieu 75 66 Cheryl Toussaint 2:28.8 66 2:30.3 Barbara Lawson 66 2:30.7 Robin Campbell 75 Kathy Gibbons 2:32.2 75 Nancy Shafer 2:32.5 Sue Parks 2:32.8 68 Karen MacHarg 71 2:33.4 Judy Graham 72 1000 Meters 72 2:40.2 Francie Larrieu 2:45.2 Cyndy Poor 75 2:49.3 Julie Brown 73 2:49.5 Karen MacHarg 70 2:53.1 Kathy Weston 70 Linda Stecker 2:53.4 71 2:53.6 Judy Graham 68 Rochelle Cowens 2:54.5 74 2:55.2 Mary Decker 71 2:55.9 Barbara Lawson 74 1500 Meters 73 4:09.8 Francie Larrieu 75 4:21.1 Doris Brown 4:24.8 Julie Brown 66 4:25.3 Kathy Gibbons 65 4:26.4 Robin Campbell 71 4:28.0 Doreen Ennis 72 4:29.0 Francie Johnson 72 4:30.0 Karen MacHarg 69 4:31.0 Brenda Webb 75 4:37.0 Kathy Costello 72 One Mile 65 72 4:28.5 Francie Larrieu 4:38.5 Debbie Heald 72 75 4:38.8 Julie Brown 4:40.1 Doris Brown Mary Decker Doreen Ennis 4:47.0 4:47.9 Kate Keyes 4:48.5 Linda Heinmiller Kathy Gibbons 4:48.9 4:49.0 Jan Merrill

	3000' Meters
72	9:02.4 Francie Larrieu
73	9:29.0 Debbie Quatier
72	9:47.2 Doris Brown
75	10:00.0 Doreen Ennis
71	10:06.0 Kathy Kuyk 10:11.6 Marlene Harewicz
75	10:11 6 Marlene Harewicz
	10.77 O Dabbie Dawn
75	10:31.2 Debbie Derr
72	10:38.0 Karen Cramond
75	10:39.2 Ellen Hart
71	10:47.0 Jyme Kay Borges
11	TO: 41:0 O'lue nay Dor Bep
	Two Miles
74	9:39.4 Francie Larrieu
72	10:10.4 Kathy Gibbons
73	10:15.1 Clare Choate
73	10:16.8 Kathy Keyes
75	10:20.9 Jan Merrill
	10:22 O Prondo Wohh
72	10:22.0 Brenda Webb
72	10:31.4 Eileen Claugus 10:34.2 Debbie Heald
67	10:34.2 Debbie Heald
73	10:36.8 Jackie Hansen
75	10:37.4 Doreen Ennis
	For Hundles
-	50y Hurdles
74	6.4 Patty Johnson
74	Mamie Rallins
71	Lacey O'Neal
	Deby LaPlante
72	
75	6.6 LaVonne Neal
69	Carroll Thomson
73	Cheryl Poirier
65	6.7 Pat Hawkins
72	6.8 Sallie Caton
67	Stanelia Mallard
-,	Jane Frederick
74	Kim Herman
	Sonya Hardy
75	Deanne Carlsen
75	Rhonda Brady
74	knonda brady
73	50m Hurdles
72	6.9 Patty Johnson
73	7.0 Mamie Rallins
73	7.3 Jan Glotzer
75	7.4 Kathy Guiney
0	
73	Pat Donnelly
	7.5 Nora Carter
-	Deanne Carlsen
75	Cherrie Sherrard
75	
75	7.6 Jane Frederick
75	Marilyn King
	(0 II 17
75	60y Hurdles
75	7.4 Patty Johnson
75	7.5 Mamie Rallins
	Lacey O'Neal
75	Datey O'Near
75	Deby LaPlante
75	7.7 Pat Donnelly
000000	Carroll Thomson
	Sonya Hardy
75	
70	Jane Frderick
75	LaVonne Neal
	7.8 Jan Glotzer
74	Cheryl Rogers
74	
74	Bobbette Krug
72	Deanne Carlsen
	Mitzi McMillin
75	
75	High Jump
74	6'21/2 Joni Huntley
	5'10% Eleanor Montgomery
75	5'10 Desiree Gronwald
12	Karen Moller
72	Susan Hackett
75	5'9% Jane Frederick
72	FIQ Alice Deefe
73	5'9 Alice Pfaff
DE	5'8½ Becky Deetz
75	5'8% Gale Fitzgerald
75	5'8 Estelle Baskerville
75	
75	Connie Dorsey
75	Deanne Wilson
12	

Long Jump 21'4% Martha Watson 2018 Willye White 72 20'2% Diane Kummer 70 74 19'11% Vicki Betts 75 72 19'11% Kim Schofield 19'10% Wendy Koenig Marilyn King 72 19'9% Debbie Smith 70 19'6 Sharon Walker 75 19'51/2 Gaylene Barber 72 Shot Put 56'll Maren Seidler 74 5010% Jan Svendsen 73 491734 Lynette Matthews 71 49171/2 Denise Wood 75 75 491334 Jane Frederick 48'014 Lynn Graham 47'11% Emily Dole 75 47'6 Linda Langford 75 47 434 Mary Jacobsen 70 47'0% Cynthia Wyatt 63

74

74

75

75

74

74

74

74

74

74

74

75

75

72

73

70

70

75

75

75

72

69

71

72

74

72

73

72

73

72

72

72

75 74

74

74

75

69

69

72

75

75

75 68

74

75 75 68

72

73

INDOOR ROUNDUP

MANNING IS BACK

Ashland, Ohio, January 25:-Biggest news from the First Annual Lake Erie Association Women's Indoor Invitational was the win by 1968 Olympic 800m champion, Madeline Manning Jackson over a good field in the 880. Jackson whipped Ft. Wayne's Cathy Faughn and a couple of Vetter sisters in 2:17.3.

50/300, Gwen Smith (ColCTC) 6.2/37.6; 880, 1-Madeline Manning Jackson (CCTC) 2:17.3, 2-Cathy Faughn (Ft.Wayne) 2:20.2; 50yH, P. Mannies (THTC) 7.0; MileW, Beth Harwick (WstPa) 8:42. 3; 8#SP, Kim Travers (WstPA) 42'3%.

ALBUQUERQUE INVITATIONAL

Albuquerque, New Mexico. February 2:-13-year old Lori Anderson swept over 5'7% to highlight the 10th Annual Albuquerque Olympette Club Indoor Invitational. Marilyn Linsenmeyer of the Texas TC had a good pentathlon performance with 3639 points which included a 5'7 leap in the high jump.

<u>Open:-50y</u>, Pam Secchiari (Scottsdale TC) 6.2 (6.1h); <u>50yH</u>, 1-Sonya Hardy (Boulder Cinderbelles) 6.8, 2-Deanne Carlsen (Wilts Wonder Women) 6.8; <u>220</u>, 1-(tie) Pam Greene (Colorado State U) and Liz VanHouten (Cactus Wrens) 25.5, 3-Sandy Muse (WWW) 25.7; <u>440</u>, 1-Carol Hudson (AOC) 59.5, 2-Lynnae Engdahl (TCG) 59.6; <u>880</u>, 1-Cindy Ashby (AOC) 2:15.2, 2-Susie Vigil (DCD) 2:17.0; <u>Mile</u>, Linda Stecker (DCD) 5:05.2, (Exhibition, Julie Brown, UCLA, 4:56.5); <u>2M</u>, Cheryl Bridges (Un) 11:10.2; MileR, CSU 3:59.5; <u>HJ</u>, 1-Cindy Mitchell (CW) 5'7, 2-Chris Remmling (WWW) 5'6; LJ, 1-Mitzi McMillin (UnCol) 17'3%, 2-Shelly Harris (CW) 17'3; <u>SP</u>, 1-Natalie Klein (CSU) 39'11, 2-Barbara Butler (AOC) 39'9%, 3-Joan Stratton (Un) 37'0, 4-McMillin 35'0; <u>Pent</u>, 1-Marilyn Linsenmeyer (TexTC) 3639, 2-Lori West (UC) 3403, 3-Michelle Morse (WWW) 3177.

12/13:-50y, 1-Donna Corley (ArizTC) 6.2, 2-Roxanne Banks (WWW) 6.2; 50yH, Lori Anderson (STC) 7.4; 220, Roxanne Keating (Phoenix Chaparrels) 26.5; 440, Kathy Weiss (TCG) 58.8; MileR, Albuquerque OC 4:17.8; 830, Diane Barrett (ArTC) 2:24; Mile, Lisa Gilliland (ACC) 5:25.5; HJ, Lori Anderson (STC) 5'7%; LJ, Keating 16'6%; SP, Kym Wtcoff (VOS) 38'3.

Mile, Lisa Gilliland (AOC) 5:25.5; HJ, Lori Anderson (STC) 5'7½; LJ, Keating 16'6½; SP, Kym Wtcoff (VOS) 38'3. 10/11:-50, Lonnie Clark (MHD) 6.8; 50yH, Tamarah Williams (VOS) 8.7; 440, 1-Jane Morgan (STC) 65.4, 2-Debbie Gilla (Ar TC) 65.7; 880, Monica Zepeda (STC) 2:35.5; Mile, Theresa Smith (Pears Peaches) 5:30.5. 9/Under:-50, Jewell Baty (AITC) 7.1; 440, Lisa Sypherd (ArTC) 74.1; 880, Karen Bradshaw (ArTC) 2:44.6; HJ, Rhonda Weddle (CreightonTC) 4'2.

WASHINGTON INVITATIONAL

Seattle, Washington, February 9:-The Falcon Track Club dominated the University of Washington Indoor Invitational, grabbing off the majority of victories. One win that escaped them was Liane Swegle's 2:12.6 triumph in the half. Debbie Quatier scored a win over Doris Brown in the 3000 in a good 9:31. 2, and the Falcons came close to the American record for the 88oy relay with a fine 1:46.7.

60, 1-Marj Bailey (Can) 6.8, 2-Denise Anderson (FalconTC) 6.9; <u>60yH</u>, 1-Dana Collins (Salem) 8.2 and Patsy Walker (Thurston Striders) 8.2; <u>200y</u>, 1-Dana Arnim (RainbowTC) 37.6, 2-Rachel Yeager (FTC) 37.6 (tie); <u>440</u>, Cheryl Roulier (Yakima) 59.8; <u>880</u>, 1-Liane Swegle (Seattle Un) 2:12.6, 2-Sue Griffith (FTC) 2:19.5; <u>Mile</u>, 1-Sheila Currie (Can) 4:56.9, 2-Alice Kelley (FTC) 5:07.2; <u>3000</u>, 1-Debbie Quatier (FTC) 9:31.2, 2-Doris Brown (FTC) 9:47.2, 3-Kathy Kuyk (FTC) 10:06.0; <u>880yR</u>, Falcon TC 1:46.7; <u>MileR</u>, Flathead Valley 4:09.8; LJ, 1-Sharon Walker (FTC) 19'0, 2-Jeanette Smiley (FTC) 18'4; <u>SF</u>, Marcia Macklenburg (Gazelles) 42'8; <u>Pentathlon</u>, 1-Jeanine Shepherd <u>3882</u>, 2-Linda Iddings (FTC) <u>3852</u>, 3-Penny May (Can) <u>3824</u>.

ALLEGHENY MOUNTAIN ASSOCIATION

Pittsburgh, Pennsylvania, February 15:-Beth Harwick, Western Penn TC, had the best performance as the Allegheny Mountain Association staged its district championships.

MileW, 1-Beth Harwick (WPTC) 8:26.0, 2-Amy Novak (Latrobe) 8:31.7; SP, Kim Travers (WPTC) 40'10%.

MAPLE LEAF GAMES by Cecil Smith

Toronto, Canada, February 14:-The 13th Toronto Maple Leaf Games, once again played before a capacity crowd of 16,129. And what a night it was. Electrifying performances and world indoor bests charged the crowd on occasion to fever pitch.

On the track we had Annelie Ehrhardt, GDR, displaying magnificent form as she twice broke the existing world record for 60y hurdles. In the heat she cruised to an easy win in 6.3, and then in the final, after a magnificent start, she uncoiled herself to shatter her minutes-old record by clocking 6.2. In her wake we had American Patty Van Wolvelaere 6.4, and another American Deby LaPlante, 6.4.

The majestic Irena Szewinska easily outpaced the field in the 300 yards to clock a comfotable 40.1 win. Szewinska can obviously go much faster, but on the tight 160 yard track, her height and build isn't exactly conducive for this type of running. Canada's Joanne McTaggart came second in 40.8 with Rose Allwood of Jamaica third in 41.0 flat. Szewinska had to accept second place in the 50y dash, clocking 5.7 to Alice Annum (Ghana) 5.6, with Marjorie Bailey (Canada) third in 5.8.

Switching to one of the major balley (canada) with the pos-Switching to one of the major balley (canada) with the vening, the women's 1500 meters, we had an in form Francie Larrieu, who recently set a world best 1000m in 2:40.2, up against Glenda Reiser and Thelma Wright. But from the gun, it was no contest. Larrieu simply tore the field apart as she went through 440y in 64.9, the 880y in 2:11.2 and the 1320 in 3:19.8. Her final 440 was covered in a fast 67.8. So, once again as it was last year, the diminutive Larrieu has set a new world best performance of 4:10.4s. In second place was Reiser, who is not enjoying much success this year, who clocked 4:25.2, with Wright at 4:25.8.

In the field events, the one which captured the most attention was the women's high jump. Reason was, it is not every day a 14-year old has the chance to compete against the best in the world in front of a sellout crowd. Young Julie White of Brampton Kinsmen Harriers, and coached by David Baetz, at this tender age of 14 was virtually taking all the attention away from the great world-record holder Rosemary (Witschas) Akerman, the Commonwealth record-holder Debbie Brill, the American record-holder Joni Huntley and Louise Hanna-Walker, silver medalist at the Commonwealth Games.

But Akerman, using a six-stride straddle, easily won the competition at 1.90/6'2%, and narrowly failed at 1.96/6'5%. The first five were all over 6'0.

<u>50yH</u>, 1-Annelie Ehrhardt (GDR) 6.2, 2-Pat VanWolvelaere (WWW) 6.4, 3-Debby LaPlante (Un) 6.4, 4-Modupe Oshikoya (SITC) 6.5, 5-LaVonne Neal (LaSalle) 6.6, 6-Mamie Rallins (TSU) 6.7; <u>50y</u>, 1-Alice Annum (SITC) 5.6, 2-Irena Szewinska (Poland) 5.7, 3-Marj Bailey (Can) 5.8, 4-Rose Allwood (SITC) 5.8, 5-Lyn Kellond (Can) 5.9, 6-Alfreda Daniels (Motor City) 6.0; <u>6000</u>, 1-Yvonne Saunders (Can) 1:19.5, 2-Robin Campbell (SITC) 1:19.8, 3-Cheryí Toussaint (Atoms) 1:20.9, 4-Rochelle Campbell (Can) 1:21.4; <u>1500m</u>, 1-Francie Larrieu (PCC) 4:10.4, 2-Glenda Reiser (Can) 4:25.2, 3-Thelma Wright (Can) 4:25.8, 4-Debbie Mitchell (Can) 4:27.8, 5-Karen MacHarg (KS) 4:30.0, 6-Brenda Webb (KS) 4:31.0; <u>300m</u>, 1-Szewinska 40.1, 2-Joanne McTaggart (Can) 40.8, 3-Rose Allwood (SITC) 41.0, 4-Marg McGowan (Can) 41.3; <u>880y</u>, 1-Maureen Crowley (Can) 2:08.4, 2-Elzbieta Katolik (Pol) 2:09.0, 3-Abby Hoffman (Can) 2:09.1; HJ, 1-Rosemarie Ackerman (GDR) 6'3, 2-(tie) Joni Huntley (Orest) and Debbie Brill (Can) 6'1, 4-(tie) Louise Walker (Can) and Julie White (Can) 6'0.

1974 OUTDOOR CORRECTIONS & ADDITIONS

440	56.0h	Liz Van Houten (CW) Phoenix 3-2
HJ	5'7	Cindy Mitchell (CW) 12-14
DT	133'1	Debbie Stephens (Kettering Striders, not SITC)
HJ	5'7	Teri Seippel (KS)
HJ	5'6	Laurie Carmen (SBarbara) Long Bch 6-30
JT	134'7	Nancy Heilman (Washington) Goldendale 5-25
JT	134'9	Barb Chitovas (Is Canadian, not US citizen)

ADD 1975 INDOOR MARKS

300y	36.5	Jane Oas (U of Minn)	3-8
HJ	5'6	Cindy Mitchell (CW) Albuquerque	2-2

MANNING WINS AGAIN

Cleveland, Ohio, February 15:-Madeine Manning, continuing her comeback trail, whipped her first real tough opponents here tonight to win the featured half mile in a good 2:13.1. Chasing Madeline home were such good runners as Robin Campbell, Debbie Vetter and Karen MacHarg. Good marks were recorded in the other two women's events as Alice Annum zipped 6.6 in the 60 and the Sports International mile relay team of Nancy Shafer, Gwen Norman, Rose Allwood and Robin Campbell ran 3:49.9.

880, 1-Madeline Jackson (CCTC) 2:13.1, 2-Robin Campbell (SITC) 2:13.2, 3-Debbie Vetter (BRTC) 2:15.8, 4-Nancy Shafer (SITC) 2:16.1, 5-Karen MacHarg (KS) 2:16.3; <u>60y</u>, 1-Alice Annum (SITC) 6.6, 2-Rose Allwood (SITC) 6.8, 3-Gwen Smith (CCTC) 7.0; <u>MileR</u>, 1-SITC 3:49.9, 2-Capital City Comets 3:58.5, 3-Cleveland TC 4:00.0, 4-Blue Ribbon TC 4:00.7.

LARRIEU GETS TWO MORE RECORDS

San Diego, California, February 15:-The San Diego Invitational, which annually collects a new set of world indoor standards, has done it again in 1975 as Francie Larrieu sped to the fastest-ever female mile and picked up a new 1500m mark en route to her 4:29.0 clocking. Larrieu's mile also pointed out the strength of the UCLA distance crew, without a doubt the finest in the nation - Linda Heinmiller was clocked at 4:48.5 and was only the fourth UCLA student to cross the finish line!

Pat VanWolvelaere won the 60y hurdles over Israel's Esther Roth and Joni Huntley had another fine mark as she won the high jump at 6'2. The Premier TC cut loose with a good mile relay performance, winning in 3:53.6.

<u>60yH</u>, 1-Pat VanWolvelaere (WWW) 7.6, 2-Esther Roth (Isr) 7.8, 3-Pat Donnelly (LITC) 7.9; <u>Mile</u>, 1-Francie Larrieu ((PCC) 4:29.0 (4:09.9 at 1500m), 2-Julie Brown (UCLA) 4:41.3, 3-Kate Keyes (UCLA) 4:47.9, 4-Linda Heinmiller (UCLA) 4:48.5, 5-Mwinga Mwanjala (Tanzania) 4:50.5, 6-Debbie Heald (LMM) no time; HJ, 1-Joni Huntley (Oregon State) 6'2, 2-Susan Hackett (Dryades) 5'10, 3-Sandy Tyler (LITC) 5'6; <u>MileR</u>, 1-Premier TC 3:53.6, 2-LB Comets 3:54.4, 3-SJ Cindergals 3:58.0.

SZEWINSKA CLOSE AT WINNIPEG

Winnipeg, Canada, February 22:-Irena Szewinska blzed to a 38.9 victory in the invitational 300m dash, just missing the world indoor best by one-tenth of a second to grab top honors at the Knights of Columbus Indoor Games in friendly Winnipeg. Francie Larrieu scored her umpteenth triumph over Glenda Reiser and Thelma Wright in a slow 1500m and Elzbieta Katolik reversed her previous loss to Maureen Crowley in the 800 as she took off fast and was never headed, winning in a good 2:05.2. Teenager Julie White took the high jump at six feet winning on fewer misses over Debbie Brill.

1500m, 1-Francie Larrieu (PCC) 4:14.6, 2-Glenda Reiser (Can) 4:19.1, 3-Thelma Wright (Can) 4:25.1, 4-Ann Marie Davis (Can) 4:34.2; 800m, 1-Elzbieta Katolik (Poland) 2:05.2, 2-Maureen Crowley (Can) 2:07.5, 3-Lynne McCarthy (Can) 2:14.0, 4-Lee Chiu-Shia (Taiwan) 2:15.6; 300m, 1-Irena Szewinska (Poland) 38.9, 2-Joyce Yakubowich (Can) 39.9, 3-Brenda Walsh (Can) 40.5; HJ, 1-Julie White (Can) 6'0, 2-Debbie Brill (Can) 6'0, 3-(tie) Heather Welch (Can) and Diane Jones (Can) 5'8.

FREDERICK WORLD PENTATHLON BEST

Pocatello, Idaho, February 22:-Jane Frederick, fresh from a year in Europe, captured the National AAU Indoor Pentathlon title here today with a new world best score (with 60y hurdles) of 4573 points. Fr derick did not have a bad event as she sped the hurdles in 7.7, put the shot 49'3%, high jumped 5'9%, long jumped 19'1% and toured the 200 in 25.40. Second spot went to Gail Fitzgerald with 4394 points and Mitzi Mc-Millin was third at 4208.

1-Jane Frederick (LATC) 4573; 2-Gail Fitzgerald (TWU) 4394 (5'8%, 19'0%); 3-Mitzi McMillin (UCol) 4208 (7.8/5'7); 4-Dana Collins (SalemTC) 4192; 5-Helena Pihl (BYU) 3947; 6-Jeanine Shepherd (Scattle) 3718; 7-Lori West (UCol) 3568; 8-Marsha Hamilton (Kalispell Timberettes) 3296. Lesli Hamilton (BYU), Marilyn King (Millbrae) and Marilyn Linsenmeyer (TexasTC) did not finich.

SPORTS MEDICINE SEMINAR

"Common Leg Injuries of Long Distance Runners" PETER SNELL

"Importance of Diet & Medical Care" DR. RALPH NELSON, Mayo Clinic

MICKI KING, UCLA

"Recognizing & Preventing Knee Injuries" DR. IRWIN BLISS, Century City Hospital "Unusual Sports Medicine Problems for Women"

WORKSHOPS

"Cardio-Pulmonary Resuscitation" "Psychological Factors in Sports Injuries" "Foot and Ankle" "Are Teen-age Sports Safe"

Pre-registration	\$7.50
(Until April 25)	
Registration	12.50
At the Door	15.00

Limit to first 300

Make checks payable and mail to: Southern Pacific Association AAU PO Box 6015 North Hollywood, California 91603

ATTN: SPORTS MEDICINE

UCLA

MAY 4, 1975

YANKS WHIP SOVIETS

Richmond, Virginia, March 3:-Scoring 1-2 finishes in six of the ten individual events and winning two of the other four plus annexing the medley relay, the USA soundly whipped the visiting Soviet women in their annual indoor meeting 62-37. Giving evidence that the United States is not the only nation making poor scheduling decisions, the Russians found themselves committed to the USA dual meet the same week as the European Indoor Championships and therefore sent a "secondstring" unit. But second or fifth string, there was no denying the performances of the Americans.

Francie Larrieu led the way with a new world indoor best (and outdoor) with a 4:28.5 victory in the mile and grabbed a second mark when she passed the 1500 meters in 4:09.8 en route.

Joni Huntley upped her American record in the high jump by a quarter of an inch to 6'2% as she won handily.

<u>60yH</u>, 1-Pat Van Wolvelaere (USA) 7.5, 2-Deby LaPlante (USA) 7.5, 3-Vichkutkina (SU) 7.6, 4-Morgulina (SU) 7.6; <u>60y</u>, 1-Angel Doyle (US) 6.6, 2-Martha Watson (US) 6.7, 3-Besfamilnaya (SU) 6.8, 4-Kondratrieve (SU) 6.9; <u>Triathlon</u>, 1-Jane Frederick (US) 2902, 2-Popvskaya (SU) 2829, 3-Takachenko (SU) 2801, 4-Gale Fitzgerald (US) 2628; <u>LJ</u>, 1-Martha Watson (US) 21'0%, 2-Willye White (US) 20'2%, 3-Tkachenko (SU) 19'10%, 4-Spasochodskaya (SU) 19'5%; <u>2M</u>, 1-Bondarchuk (SU) 10:02.6, 2-Kate Keyes (US) 10:16.8 (#4 on US All Time list), 3-Bragina (SU) 10:37.6, 4-Brenda Webb (US) 10:48.8; <u>440</u>, 1-Robin Campbell (US) 55.1, 2-Debra Sapenter (US) 55.6, 3-Golovanova (SU) 56.0, 4-Shibenkova (SU) 56.8; <u>SP</u> 1-Faina Melnik (SU) 56'9%, 2-Seidler (US) 52'55, 3-Popovskaya (SU) 50'9%, 4-Denise Woods (US) 2:08.7, 3-Ismailova (SU) 2:08.9, 4-Mushta (SU) 2:15.5; <u>Mile</u>, 1-Francie Larrieu (US) 4:28.5, 2-Julie Brown (US) 4:38. 8 (#3 on All Time US list), 3-Dvirna (SU) 4:50.6, 4-Kazachkóva (SU) 4:56.1; <u>HJ</u>, 1-Joni Huntley (US) 6'.2%, 2-Drilepina (SU) 5'10, 3-Shilaulto (SU) 5'10, 4-Susan Hackett (US) 5'6; <u>MedleyR</u>, 1-US (Doyle-Bryant-Campbell-Weston) 3:25.3, 2-USSR 3:33.5. (Fredericks triathlon marks: 5'10/49'0/7.7)

11

STEVE'S WONDERS

KATHY WESTON

by STEVE WENNERSTROM

Over the past eleven years, Will Stephens has had the good fortune to develop a number of very fine Olympic, International, and past National champion athletes. Familiar names such as Kathy Hammond, Natalie Rocha, Marie Mulder, Dino Lowery and Eileen Claugus have all, at one time or another, competed for the Will's Spikettes in Sacramento, California. However, the finest which Coach Stephens has seen may just now be coming into her own as a world-class athlete.

Kathy Weston is 16 years old. By European age standards she is a mere child competitively. Especially in the events in which Kathy has selected as her specialties. In European countries, the average age of competitors in the 400 and 800 meter races is 23. The point being, Kathy Weston has only just begun.

She first became involved in track and field in 1971 with Clayton Junior HS Girls team in her hometown of Reno, Nevada. She was 12 years old and ran the 50 and 100 yard dashes. The next year, 1972, Coach Stephens asked her to join the Will's Spikettes team after hearing of her accomplishments in the Reno area meets. That year she was moved up to the 220.



Photo by Don Chadez

Kathy recounts, "1973 was my first big season, and reflected the training Stephens and the Spikettes afforded me." She then settled into the 440 as her specialty. The event certainly seemed to settle well with Kathy as witnessed by her impressive string of accomplishments for the 1973 season. After winning the California State Girl's Championship, the Girls Nationals and the 14-15 Nationals, (all in the 440), she was named to the USA Junior Team. All Kathy did on the European tour was run six races, (400 and 1600 relay) twice in each of three cities. She won six Gold Medals. Two in Warsaw, Poland, two in Odessa, Russia, and two in Heidenheim, West Germany where she was also selected as the "Outstanding Female Athlete of the Meet".

Following such a successful tour, Stephens and Kathy decided a rest was in order and she skipped the 1973 cross country season.

Reno's winter of ice and snow defeated her attempts to train properly for the 1974 Indoor season. She pulled a muscle and was out of action during most of December and January. She ran in only one meet before going to the Nationals where her lack of training cost her placing in the final. However, her 1974 Outdoor season would not follow suit with her regretable indoor season. She was finally able to get back into shape and went on to win the Junior National Championship in Gainesville in both the 400 and 800 meters. She broke Robin Campbell's meet record of 2:06.3 with a 2:03.7 in the 800.

Kathy recollects, "After returning home from the USA-USSR meet, we were told to stay in shape in case of a possible trip to Jamaica. I trained hard for a month and finally realized there was not going to be a trip. I started training on an every-other-day easy-run workout, figuring this would go on until early December, when I would begin indoor training. Instead, I received a surprise call from Jessie Liscomb in October. He asked if I could be ready in two weeks to travel to Brazil with a small USA Senior team for an international meet. Immediately I began to train again, alone or with whomever I could find. Usually my Dad, one of my brothers, or anyone who happened to be on the track. Stephens decided that the Brazilian trip would be good for me, and after a quick trip to Sacramento, where he timed me against some of the Spikettes, figured I could make a presentable showing for the USA. He assumed I would be running against South Americans and might not have too much competition. When I arrived in Rio de Janeiro and discovered 17 nations would be there, I got a little nervous."

Kathy's two weeks of training, haphazard as they may have been, did not go to waste. She clocked 2:06.3 in the 800 against France's Francoise Dubois, (who incidentally finished fourth in the European Championships with a lifetime best of 1:59.9), who ran 2:06.0. Kathy collected her second Silver medal of the competition in placing second to West Germany's Karola Claus, 55.6 to 55.9. To be sure, a most commendable showing for such short notice.

Most recently, coming out of a snowbound Reno with a minimal amount of training, Kathy rose to the occasion at the Times Indoor Games and outkicked an impressive field which included Debra Sapenter, Canada's Brenda Walsh and Olympian Jarvis Scott and won the race in the final burst with a time of 1:06.5 for the 500y run.

"I am now battling Reno's winter weather again. There's not much I can do when I can't find the track through the snow and ice, and there are no indoor facilities. I try and make weekend trips to Sacramento, but have been turned around more than once by the snow in the Sierras".

It is a 200 mile round trip for Kathy to get in her track workouts with her team and coach, but her desire and dedica= tion is unfettered. She is a super girl with super potential. Kathy Weston. Remember the name!

THE REST ON WESTON

Age: 16...Birthdate: May 19, 1958...School: Junior at Reno High School...Family: Mother born in Russia, Father born in Germany, 4 older brothers (22-27), no sisters...Vitals: 5'6 and 120 pounds...Goals: College scholarship with a major in Physical Therapy; Barring injuries, the 1976 Olympic Games.

			ANNUAL	PROGR	ESSION			
	440	(1973)				880	(1973)	
58.0		4-8			2:16.3		6-11	
57.5		4-17				880	(1974)	
56.2		4-28			2:11.0		4-20	
55.5		5-5			2:08.3		4-27	
55.3		6-4			2:10.3m		5-4	
54.6		6-11			2:04.9		5-18	
53.8m	1	7-14			2:10.2m		6-15	
	440	(1974)			2:03.7m		6-29	
57.0		3-16			2:06.3m		10-26	
55.8		4-7						
54.2		4-26						
54.1		4-27						
54.0m	1	5-4						
53.1m		6-28						

LETTER FROM RICK ALLRED, Alabama

"Many congratulations to the fine US Women's track and field team on their most impressive victory over the USSR in the annual indoor meet, March 3 in Richmond, Virginia.

"God bless Francie Larrieu, Joni Huntley and the entire women's team. Best of luck in the Pan American Games and in the Olympics in '76 in Montreal."

SUPER T-SHIRTS



• USA (red & blue design) shirt-white with red trim • Road Runner (multi-color design) shirt yellow • adidas (green design) shirt-light blue • Keep on Trackin' (multi-color design) shirt-gold • Run Run (multi-color design) shirt-white with red trim • Moscow 80 (red design) shirt-white with blue trim *Please indicate shirt size with order.* Sizes: S (34-36), M (38-40), L (42-44), XL (46). T-shirts are manufactured one size larger to allow for shrinkage. All shirts \$3.95 each. Add 50¢ per order for postage and handling. *California residents add* 6% sales tax



POPULAR TRACK SHOE PINS

PINS: Wear as a tie tack, lapel pin, on your shirt or sweater, sweat suit, jacket, etc. The girls love them too. Special "push-on" back lets it be worn any where. Price: **\$2.00 each; 3** for **\$5.25.** Great for team pins, a wards—write for quantity prices.

CHOICE OF THREE COLOR COMBINATIONS: 1) White with red and blue trim; 2) White with red trim; and 3) Gold with red trim. Specify which colors you want.

California residents add 6% sales tax. On all orders add .25¢ postage and handling for every three pins.

ORDER FROM WTFW, PO BOX 371, CLAREMONT, CALIFORNIA 91711

US ALL-TIME TOP TEN

100 Me	eters
11.0	Wyomia Tyus
11.1	Barbara Ferrell
	Margaret Bailes
11.2	Wilma Rudolph
	Iris Davis
11.3	Dorothy Myles
	Mildrette Netter
	Mable Fergerson
	Orien Brown
	Pam Greene Renaye Bowen
	Janet Brown
	Mattline Render
	Hat CITHE Mender
200 M	
22.8	Barbara Ferrell
22.9	Wilma Rudolph
	Margaret Bailes
23.0	Edith McGuire
	Wyomia Tyus
23.1	Helen Stephens
	Kathy Lawson
	Fran Sichting
	Jackie Thompson
23.2	Mavis Laing
	Mable Fergerson
400 M	eters
51.6	Kathy Hammond
51.9	Debra Sapenter
52.0	Mable Fergerson
52.2	Madeline Manning
52.3	Janell Smith
52.4	Charlette Cooke
52.6	Mavis Laing
52.7	Jarvis Scott
53.0	Sheila Ingram
53.L	Gwen Norman
53.1	Gwen Norman Kathy Weston
	Kathy Weston
800 M	Kathy Weston eters
800 M	Kathy Weston Maters 9 Madeline Manning
800 M 2:00. 2:02.	Kathy Weston <u>eters</u> 9 Madeline Manning 2 Doris Brown
800 M 2:00. 2:02. 2:02.	Kathy Weston <u>eters</u> 9 Madeline Manning 2 Doris Brown 3 Mary Decker
800 M 2:00. 2:02. 2:02. 2:02.	Kathy Weston <u>eters</u> 9 Madeline Manning 2 Doris Brown 3 Mary Decker 5 Robin Campbell
800 M 2:00. 2:02. 2:02. 2:02. 2:02.	Kathy Weston <u>eters</u> 9 Madeline Manning 2 Doris Brown 3 Mary Decker 5 Robin Campbell 9 Wendy Koenig
800 M 2:00. 2:02. 2:02. 2:02. 2:02. 2:03.	Kathy Weston <u>eters</u> 9 Madeline Manning 2 Doris Brown 3 Mary Decker 5 Robin Campbell 9 Wendy Koenig 7 Charlette Cooke
800 M 2:00. 2:02. 2:02. 2:02. 2:02. 2:03. 2:04.	Kathy Weston <u>eters</u> 9 Madeline Manning 2 Doris Brown 3 Mary Decker 5 Robin Campbell 9 Wendy Koenig 7 Charlette Cooke 0 Kathy Weston
800 M 2:00. 2:02. 2:02. 2:02. 2:02. 2:03.	Kathy Weston <u>eters</u> 9 Madeline Manning 2 Doris Brown 3 Mary Decker 5 Robin Campbell 9 Wendy Koenig 7 Charlette Cooke 0 Kathy Weston 2 Chervl Toussaint
800 M 2:00. 2:02. 2:02. 2:02. 2:02. 2:02. 2:03. 2:04. 2:04.	Kathy Weston <u>eters</u> 9 Madeline Manning 2 Doris Brown 3 Mary Decker 5 Robin Campbell 9 Wendy Koenig 7 Charlette Cooke 0 Kathy Weston 2 Cheryl Toussaint Terry Crawford
800 M 2:00. 2:02. 2:02. 2:02. 2:02. 2:03. 2:04. 2:04. 2:04.	Kathy Weston <u>eters</u> 9 Madeline Manning 2 Doris Brown 3 Mary Decker 5 Robin Campbell 9 Wendy Koenig 7 Charlette Cooke 0 Kathy Weston 2 Cheryl Toussaint Terry Crawford 4 Francie Kraker
800 M 2:00. 2:02. 2:02. 2:02. 2:02. 2:02. 2:03. 2:04. 2:04.	Kathy Weston <u>eters</u> 9 Madeline Manning 2 Doris Brown 3 Mary Decker 5 Robin Campbell 9 Wendy Koenig 7 Charlette Cooke 0 Kathy Weston 2 Cheryl Toussaint Terry Crawford 4 Francie Kraker 5 Jarvis Scott
800 M 2:00. 2:02. 2:02. 2:02. 2:02. 2:03. 2:04. 2:04. 2:04. 2:04.	Kathy Weston <u>eters</u> 9 Madeline Manning 2 Doris Brown 3 Mary Decker 5 Robin Campbell 9 Wendy Koenig 7 Charlette Cooke 0 Kathy Weston 2 Cheryl Toussaint Terry Crawford 4 Francie Kraker 5 Jarvis Scott Nancy Shafer
800 M 2:00. 2:02. 2:02. 2:02. 2:02. 2:04. 2:04. 2:04. 2:04. 2:04. 2:04.	Kathy Weston <u>eters</u> 9 Madeline Manning 2 Doris Brown 3 Mary Decker 5 Robin Campbell 9 Wendy Koenig 7 Charlette Cooke 0 Kathy Weston 2 Cheryl Toussaint Terry Crawford 4 Francie Kraker 5 Jarvis Scott Nancy Shafer Meters
800 M 2:00. 2:02. 2:02. 2:02. 2:03. 2:04. 2:04. 2:04. 2:04. 2:04. 2:04. 2:04. 2:04. 2:04.	Kathy Weston <u>eters</u> 9 Madeline Manning 2 Doris Brown 3 Mary Decker 5 Robin Campbell 9 Wendy Koenig 7 Charlette Cooke 0 Kathy Weston 2 Cheryl Toussaint Terry Crawford 4 Francie Kraker 5 Jarvis Scott Nancy Shafer <u>Meters</u> 3 Francie Larrieu
800 M 2:00. 2:02. 2:02. 2:02. 2:03. 2:04.	Kathy Weston <u>eters</u> 9 Madeline Manning 2 Doris Brown 3 Mary Decker 5 Robin Campbell 9 Wendy Koenig 7 Charlette Cooke 0 Kathy Weston 2 Cheryl Toussaint Terry Crawford 4 Francie Kraker 5 Jarvis Scott Nancy Shafer <u>Meters</u> 3 Francie Larrieu 8 Francie Kraker
800 M 2:00. 2:02. 2:02. 2:02. 2:03. 2:04.	Kathy Weston <u>eters</u> 9 Madeline Manning 2 Doris Brown 3 Mary Decker 5 Robin Campbell 9 Wendy Koenig 7 Charlette Cooke 0 Kathy Weston 2 Cheryl Toussaint Terry Crawford 4 Francie Kraker 5 Jarvis Scott Nancy Shafer <u>Meters</u> 3 Francie Larrieu 8 Francie Kraker 6 Doris Brown
800 M 2:00. 2:02. 2:02. 2:02. 2:03. 2:04. 2:05. 2:05. 2:05. 2:05. 2:05. 2:05. 2:05. 2:05. 2:05. 2:05. 2:05.	Kathy Weston <u>eters</u> 9 Madeline Manning 2 Doris Brown 3 Mary Decker 5 Robin Campbell 9 Wendy Koenig 7 Charlette Cooke 0 Kathy Weston 2 Cheryl Toussaint Terry Crawford 4 Francie Kraker 5 Jarvis Scott Nancy Shafer <u>Meters</u> 3 Francie Larrieu 8 Francie Kraker 6 Doris Brown 9 Kathy Gibbons
800 M 2:00. 2:02. 2:02. 2:02. 2:02. 2:03. 2:04. 2:	Kathy Weston <u>eters</u> 9 Madeline Manning 2 Doris Brown 3 Mary Decker 5 Robin Campbell 9 Wendy Koenig 7 Charlette Cooke 0 Kathy Weston 2 Cheryl Toussaint Terry Crawford 4 Francie Kraker 5 Jarvis Scott Nancy Shafer <u>Meters</u> 3 Francie Larrieu 8 Francie Kraker 6 Doris Brown 9 Kathy Gibbons 1 Robin Campbell
800 M 2:00. 2:02. 2:02. 2:02. 2:02. 2:03. 2:04. 2:04. 2:04. 2:04. 2:04. 2:04. 2:04. 1500 4:10. 4:12. 4:14. 4:21.	Kathy Weston <u>eters</u> 9 Madeline Manning 2 Doris Brown 3 Mary Decker 5 Robin Campbell 9 Wendy Koenig 7 Charlette Cooke 0 Kathy Weston 2 Cheryl Toussaint Terry Crawford 4 Francie Kraker 5 Jarvis Scott Nancy Shafer <u>Meters</u> 3 Francie Larrieu 8 Francie Kraker 6 Doris Brown 9 Kathy Gibbons 1 Robin Campbell 5 Eileen Claugus
800 M 2:00. 2:02. 2:02. 2:02. 2:03. 2:04. 2:04. 2:04. 2:04. 2:04. 1500 4:10. 4:12. 4:14. 4:14. 4:21. 4:21.	Kathy Weston <u>eters</u> 9 Madeline Manning 2 Doris Brown 3 Mary Decker 5 Robin Campbell 9 Wendy Koenig 7 Charlette Cooke 0 Kathy Weston 2 Cheryl Toussaint Terry Crawford 4 Francie Kraker 5 Jarvis Scott Nancy Shafer <u>Meters</u> 3 Francie Larrieu 8 Francie Kraker 6 Doris Brown 9 Kathy Gibbons 1 Robin Campbell 5 Eileen Claugus 6 Beth Bonner
800 M 2:00. 2:02. 2:02. 2:02. 2:02. 2:04. 2:	Kathy Weston <u>eters</u> 9 Madeline Manning 2 Doris Brown 3 Mary Decker 5 Robin Campbell 9 Wendy Koenig 7 Charlette Cooke 0 Kathy Weston 2 Cheryl Toussaint Terry Crawford 4 Francie Kraker 5 Jarvis Scott Nancy Shafer <u>Meters</u> 3 Francie Larrieu 8 Francie Kraker 6 Doris Brown 9 Kathy Gibbons 1 Robin Campbell 5 Eileen Claugus 6 Beth Bonner 9 Cyndy Poor
800 M 2:00. 2:02. 2:02. 2:02. 2:03. 2:04. 2:05. 2:05. 2:05. 2:05. 2:05. 2:05. 2:05. 2:05. 2:05. 2:05. 2:05.	Kathy Weston <u>eters</u> 9 Madeline Manning 2 Doris Brown 3 Mary Decker 5 Robin Campbell 9 Wendy Koenig 7 Charlette Cooke 0 Kathy Weston 2 Cheryl Toussaint Terry Crawford 4 Francie Kraker 5 Jarvis Scott Nancy Shafer <u>Meters</u> 3 Francie Larrieu 8 Francie Kraker 6 Doris Brown 9 Kathy Gibbons 1 Robin Campbell 5 Eileen Claugus 6 Beth Bonner 9 Cyndy Poor 7 Debbie Heald
800 M 2:00. 2:02. 2:02. 2:02. 2:03. 2:04. 2:	Kathy Weston <u>eters</u> 9 Madeline Manning 2 Doris Brown 3 Mary Decker 5 Robin Campbell 9 Wendy Koenig 7 Charlette Cooke 0 Kathy Weston 2 Cheryl Toussaint Terry Crawford 4 Francie Kraker 5 Jarvis Scott Nancy Shafer <u>Meters</u> 3 Francie Larrieu 8 Francie Larrieu 8 Francie Kraker 6 Doris Brown 9 Kathy Gibbons 1 Robin Campbell 5 Eileen Claugus 6 Beth Bonner 9 Cyndy Poor 7 Debbie Heald 7 Vicki Foltz
800 M 2:00. 2:02. 2:02. 2:02. 2:03. 2:04. 2:	Kathy Weston <u>eters</u> 9 Madeline Manning 2 Doris Brown 3 Mary Decker 5 Robin Campbell 9 Wendy Koenig 7 Charlette Cooke 0 Kathy Weston 2 Cheryl Toussaint Terry Crawford 4 Francie Kraker 5 Jarvis Scott Nancy Shafer <u>Meters</u> 3 Francie Larrieu 8 Francie Kraker 6 Doris Brown 9 Kathy Gibbons 1 Robin Campbell 5 Elleen Claugus 6 Beth Bonner 9 Cyndy Poor 7 Debbie Heald 7 Vicki Foltz <u>Hele</u>
800 M 2:00. 2:02. 2:02. 2:02. 2:03. 2:04. 2:	Kathy Weston <u>eters</u> 9 Madeline Manning 2 Doris Brown 3 Mary Decker 5 Robin Campbell 9 Wendy Koenig 7 Charlette Cooke 0 Kathy Weston 2 Cheryl Toussaint Terry Crawford 4 Francie Kraker 5 Jarvis Scott Nancy Shafer <u>Meters</u> 3 Francie Larrieu 8 Francie Larrieu 8 Francie Kraker 6 Doris Brown 9 Kathy Gibbons 1 Robin Campbell 5 Eileen Claugus 6 Beth Bonner 9 Cyndy Poor 7 Debbie Heald 7 Vicki Foltz <u>Kile</u> 1 Francie Larrieu
800 M 2:00. 2:02. 2:02. 2:02. 2:03. 2:04. 2:	Kathy Weston <u>eters</u> 9 Madeline Manning 2 Doris Brown 3 Mary Decker 5 Robin Campbell 9 Wendy Koenig 7 Charlette Cooke 0 Kathy Weston 2 Cheryl Toussaint Terry Crawford 4 Francie Kraker 5 Jarvis Scott Nancy Shafer <u>Meters</u> 3 Francie Larrieu 8 Francie Larrieu 8 Francie Kraker 6 Doris Brown 9 Kathy Gibbons 1 Robin Campbell 5 Eileen Claugus 6 Beth Bonner 9 Cyndy Poor 7 Debbie Heald 7 Vicki Foltz <u>Kile</u> 1 Francie Larrieu 6 Doris Brown
800 M 2:00. 2:02. 2:02. 2:02. 2:02. 2:04. 2:	Kathy Weston <u>eters</u> 9 Madeline Manning 2 Doris Brown 3 Mary Decker 5 Robin Campbell 9 Wendy Koenig 7 Charlette Cooke 0 Kathy Weston 2 Cheryl Toussaint Terry Crawford 4 Francie Kraker 5 Jarvis Scott Nancy Shafer <u>Meters</u> 3 Francie Larrieu 8 Francie Kraker 6 Doris Brown 9 Kathy Gibbons 1 Robin Campbell 5 Eileen Claugus 6 Beth Bonner 9 Cyndy Poor 7 Debbie Heald 7 Vicki Foltz <u>Kile</u> 1 Francie Larrieu 6 Doris Brown 5 Kathy Gibbons
800 M 2:00. 2:02. 2:02. 2:02. 2:03. 2:04. 2:	Kathy Weston <u>eters</u> 9 Madeline Manning 2 Doris Brown 3 Mary Decker 5 Robin Campbell 9 Wendy Koenig 7 Charlette Cooke 0 Kathy Weston 2 Cheryl Toussaint Terry Crawford 4 Francie Kraker 5 Jarvis Scott Nancy Shafer <u>Meters</u> 3 Francie Larrieu 8 Francie Larrieu 8 Francie Kraker 6 Doris Brown 9 Kathy Gibbons 1 Robin Campbell 5 Eileen Claugus 6 Beth Bonner 9 Cyndy Poor 7 Debbie Heald 7 Vicki Foltz <u>Kile</u> 1 Francie Larrieu 6 Doris Brown 5 Kathy Gibbons 7 Eileen Claugus
800 M 2:00. 2:02. 2:02. 2:02. 2:03. 2:04. 2:	Kathy Weston <u>eters</u> 9 Madeline Manning 2 Doris Brown 3 Mary Decker 5 Robin Campbell 9 Wendy Koenig 7 Charlette Cooke 0 Kathy Weston 2 Cheryl Toussaint Terry Crawford 4 Francie Kraker 5 Jarvis Scott Nancy Shafer <u>Meters</u> 3 Francie Larrieu 8 Francie Kraker 6 Doris Brown 9 Kathy Gibbons 1 Robin Campbell 5 Elleen Claugus 6 Beth Bonner 9 Cyndy Poor 7 Debbie Heald 7 Vicki Foltz <u>Kile</u> 1 Francie Larrieu 6 Doris Brown 5 Kathy Gibbons 7 Eileen Claugus 6 Terri Anderson
800 M 2:00. 2:02. 2:02. 2:02. 2:03. 2:04. 2:	Kathy Weston <u>eters</u> 9 Madeline Manning 2 Doris Brown 3 Mary Decker 5 Robin Campbell 9 Wendy Koenig 7 Charlette Cooke 0 Kathy Weston 2 Cheryl Toussaint Terry Crawford 4 Francie Kraker 5 Jarvis Scott Nancy Shafer <u>Meters</u> 3 Francie Larrieu 8 Francie Larrieu 8 Francie Kraker 6 Doris Brown 9 Kathy Gibbons 1 Robin Campbell 5 Eileen Claugus 6 Beth Bonner 9 Cyndy Poor 7 Debbie Heald 7 Vicki Foltz <u>Kile</u> 1 Francie Larrieu 6 Doris Brown 5 Kathy Gibbons 7 Eileen Claugus 6 Terri Anderson 0 Mary Decker
800 M 2:00. 2:02. 2:02. 2:02. 2:04. 2:	Kathy Weston <u>eters</u> 9 Madeline Manning 2 Doris Brown 3 Mary Decker 5 Robin Campbell 9 Wendy Koenig 7 Charlette Cooke 0 Kathy Weston 2 Cheryl Toussaint Terry Crawford 4 Francie Kraker 5 Jarvis Scott Nancy Shafer <u>Meters</u> 3 Francie Larrieu 8 Francie Larrieu 8 Francie Kraker 6 Doris Brown 9 Kathy Gibbons 1 Robin Campbell 5 Eileen Claugus 6 Beth Bonner 9 Cyndy Poor 7 Debbie Heald 7 Vicki Foltz <u>Kile</u> 1 Francie Larrieu 6 Doris Brown 5 Kathy Gibbons 7 Eileen Claugus 6 Terri Anderson 0 Mary Decker 5 Francie Kraker
800 M 2:00. 2:02. 2:02. 2:02. 2:04. 2:	Kathy Weston <u>eters</u> 9 Madeline Manning 2 Doris Brown 3 Mary Decker 5 Robin Campbell 9 Wendy Koenig 7 Charlette Cooke 0 Kathy Weston 2 Cheryl Toussaint Terry Crawford 4 Francie Kraker 5 Jarvis Scott Nancy Shafer <u>Meters</u> 3 Francie Larrieu 8 Francie Kraker 6 Doris Brown 9 Kathy Gibbons 1 Robin Campbell 5 Eileen Claugus 6 Beth Bonner 9 Cyndy Poor 7 Debbie Heald 7 Vicki Foltz <u>Kile</u> 1 Francie Larrieu 6 Doris Brown 5 Kathy Gibbons 7 Eileen Claugus 6 Terri Anderson 0 Mary Decker 5 Francie Kraker 4 Julie Brown
800 M 2:00. 2:02. 2:02. 2:02. 2:02. 2:04. 2:	Kathy Weston <u>eters</u> 9 Madeline Manning 2 Doris Brown 3 Mary Decker 5 Robin Campbell 9 Wendy Koenig 7 Charlette Cooke 0 Kathy Weston 2 Cheryl Toussaint Terry Crawford 4 Francie Kraker 5 Jarvis Scott Nancy Shafer <u>Meters</u> 3 Francie Larrieu 8 Francie Kraker 6 Doris Brown 9 Kathy Gibbons 1 Robin Campbell 5 Eileen Claugus 6 Beth Bonner 9 Cyndy Poor 7 Debbie Heald 7 Vicki Foltz <u>Kile</u> 1 Francie Larrieu 6 Doris Brown 5 Kathy Gibbons 7 Eileen Claugus 6 Terri Anderson 0 Mary Decker 5 Francie Kraker 4 Julie Brown 8 Cyndy Poor
800 M 2:00. 2:02. 2:02. 2:02. 2:02. 2:04. 2:	Kathy Weston <u>eters</u> 9 Madeline Manning 2 Doris Brown 3 Mary Decker 5 Robin Campbell 9 Wendy Koenig 7 Charlette Cooke 0 Kathy Weston 2 Cheryl Toussaint Terry Crawford 4 Francie Kraker 5 Jarvis Scott Nancy Shafer <u>Meters</u> 3 Francie Larrieu 8 Francie Kraker 6 Doris Brown 9 Kathy Gibbons 1 Robin Campbell 5 Eileen Claugus 6 Beth Bonner 9 Cyndy Poor 7 Debbie Heald 7 Vicki Foltz <u>Kile</u> 1 Francie Larrieu 6 Doris Brown 5 Kathy Gibbons 7 Eileen Claugus 6 Terri Anderson 0 Mary Decker 5 Francie Kraker 4 Julie Brown

~ 0	3000 Meters
68	9:03.2 Francie Larrieu
67	9:28.2 Kathy Gibbons
68	99:30.8 Eileen Claugus
61	9:39.7 Clare Choate
70	9:42.0 Tena Anex
67	9:45.3 Marlene Harewicz
68	9:50.3 Brenda Webb
71	9:54.6 Katy Schilly
71	9:59.3 Ellyn Cornish
72	10:00.4 Cheryl Bridges
74	TO:00.4 OHELYT DITUGED
74	Two Miles
74	10:02.8 Francie Larrieu
	10:07.0 Doris Brown
10	Judy Graham
68	10:10.2 Teri Anderson
60	10:11.1 Lynn Bjorklund
68	10:11.8 Clare Choate
64	10:15.7 Julie Brown
68	10:19.4 Eileen Claugus
35	10:25.4 Julie Shea
71	10:26.5 Marlene Harewicz
73	and a start of the
73	Three Miles
70	15:43.4 Julie Brown
73	16:04.0 Judy Graham
	16:12.2 Clare Choate
72	16:15.6 Debbie Quatier
74	16:36.0 Cheryl Bridges
72	17:06.6 Debbie Roth
72	17:28.5 Debbie Johnson
65	17:56.0 Esther Marquez
67	17:50.3 Cathle Bunlert
70	18:24.9 Sonia Gerth
68	5000 Meters
74	16:38.0 Julie Brown
71	16:45.5 Clare Choate
74	16:46.2 Debbie Quatier
	17:16.2 Amy Haberman
	17:20.5 Teri Anderson
68	17:30.5 Cheryl Bridges
68	17:34.8 Suzie Sanchez
74	17:42.6 Nancy Ihrman
74	17:48.8 Lynn Bjorklund
73	17:49.0 Jackie Hansen
66	200- H
74	100m Hurdles
70	13.0 Pat Johnson
72	13.1 Lacey O'Neal 13.2 Mamie Rallins
70	-
68	13.5 LaVonne Neal
69	Pat Donnelly
	Lorna Tinney Deby Lansky
74	
72	13.6 Jan Glotzer
71	13.7 Bobbette Krug Sonya Hardy
72	
74	400m Hurdles
72	59.1 Wendy Koenig
72	59.5 Janice Lester
74	59.8 Michelle Hopper
74	60.0 Clydine Crowder
72	60.3 Debbie Vetter
	60.9 Beth Warner
nl.	61.0 Linda Wright
74	61.1 Gale Fitzgerald
71	Mary Ayers
73	61.4 Susan White
73	
72	
73	
71	
74	
74	
74	

	U-i ch	Tumm	
71	+ 6'2%	Joni Huntley	75
	3 6'0	Pam Spencer	74
7		Eleanor Montgomery	69
7		Louise Ritter	74
7.			74
7		Karen Moller Susan Hackett	73 74
7		Jane Frederick	74
7	and the second second	Mildred McDaniel	56
7	2 5'914	Deanne Wilson	72
		Sandy Goldsberry	72
7	3 Long	Jump	
7.		Martha Watson	73
		Willye White	64
		MSherron Walker Kim Attlesey	74
		Cheryl Butler	74
		Pat Winslow	67
		Margaret Matthews	58
7		Debra Wedgeworth	71
7		Judy Vernon	71
		Denise Paschal	66
	4 Shot		-
	4 56'7	Maren Seidler Earleen Brown	74
	4 54'9 4 53'5%		60 72
	1 53'1	Lynn Graham	71
	1 51'4	Lynette Matthews	71
	1 50'10		73
7	1 49'6	Kathy Devine	74
		Cel Rutledge	62
7	1 49'1¾ 48'9½		72
		e e	72
	4 Discu		
	4 185'3 4 178'8		72
	4 178'8 4 176'1		72 60
	4 174'6		71
	1 167'1	l Jan Svendsen	74
	4 166'1		71
	3 166'9		74
	4 162'0 3 159'4		69 60
1	3 159'4 158'9		68
_			00
	2 Javel 2 208'1	in Throw Kathy Schmidt	73
	4 198'8		67
	2 196'3		67
	2 192'1		74
7	2 192'0	Sherry Calvert	72
	4 187'8 0 186'4	Marjorie Larney	57
	0 186'4 2 183'8		71 74
		O Louise Gerrish	67
'	172'0		71
7	3 Penta	thlon	
	4 4391	Jane Frederick	74
7	4 4326		73
	4 4206	Marilyn King	72
	4 4147	Linda Iddings	72
	3 4142	Pat Bank	70
	4 4109	Mitzi McMillin Desiree Gronwald	73
	4 4024	Lorna Tinney	72
	4 3967	Jan Glotzer	69
	3954	Mary Lalum	72
	Marat	hon	
		54.6 Jackie Hansen	74
	2:46:	46.0 Miko Gorman	. 73
	2:49:	40.0 Cheryl Bridges	71
	2:51:	38.0 Marjorie Kaput	74
	2:53:	40.0 Teri Anderson	73
		28.0 Judy Ikenberry 12.0 Diane Barrett	74 74
		22.0 Beth Bonner	71
		24.0 Nina Kuscsik	74
		07.0 Lili Ledbetter	75

OUTDOOR RECORDS WORLD AMERICAN U

USA ALL-COMERS

100y 10.	Chi Cheng (Rep.of China)	1970	10.3	Wyomia Tyus	1966	10.0	Chi Cheng (ROC)	1970
100m 10.	Renate Stecher (GDR)	1973	11.0	Wyomia Tyus	1968			
200m 22.		1975	22.8	Barbara Ferrell	1968			
220y 22.	Chi Cheng (Rep. of China)	1970	23.3	Mable Fergerson	1973	22.6	Chi Cheng (ROC)	1970
400m 49.	Irena Szewinska (Pol)	1975	51.6	Kathy Hammond	1972		and anong theory	->// 0
440y 52.		1972		Kathy Hammond	1972			
	Debra Sapenter (USA)	1974		Debra Sapenter	1974			
800m 1:57.		1973	2:00.9	Madeline Manning	1968			
880y 2:02.		1963	2:02.0		1972			
2.02.	Judy Pollock (Aus)		2.02.0	Magerine Manuruk	1915	(An An	merican Record is a	mark
		1967					by a US citizen ar	
1000m 2.75	Madeline Manning (USA)	1972	0.11.7		2.001		ade anywhere in the	
1000m 2:35.		1974	2:44.3		1974		American All-Comers	
1500m 4:01.		1972	4:10.3	Francie Larrieu	1974		ne which is made by	
One Mile 4:29.	0	1973	4:33.1	Francie Larrieu	1974		zen competing in th	
3000m 8:53.	0	1972	9:03.2	Francie Larrieu	1974		es and which is bet	
Two Miles 10:02.		1973	10:02.8	Francie Larrieu	1973		American record.)	ter than
3 Miles 15:43.	Julie Brown (USA)	1974	15:43.4	Julie Brown	1974	the	American record.)	
5000m 15:53.		1969	16:38.0	Julie Brown	1974			
6 Miles 34:51.) Kathy Gibbons (USA)	1971	34:51.0	Kathy Gibbons	1971			
10000m 34:51.		1971	34:51.0	Kathy Gibbons	1971			
Marathon 2:43:54	6 Jackie Hansen (USA)	1974	2:43:54.6	Jackie Hansen	1974			
Mile Wlk 7:14.		1974	7:14.1	Sue Brodock	1974			
5000m Wk 24:16.		1974	24:16.2	Sue Brodock	1974			
100mH 12.		1973	13.0	Patty Johnson	1972			
400mH 56.		1975	59.1	Wendy Koenig	1973			
НЈ 6'4		1974	6'2%	Joni Huntley				2001
LJ 22'5					1975	07 17 04/		1964
SP 70'9		1970	21.74	Martha Watson	1974	21'10%	0	
1- /1	0	1974	56'7	Maren Seidler	1974	60'11	Nadyezhda Chizhov	
	Faina Melnik (USSR)	1974	185'3	Olga Connolly	1972	204'8	Faina Melnik (SU)	1972
	Ruth Fuchs (GDR)	1974	208'1	Kathy Schmidt	1973			
Pentathlon 4932	Burglinde Pollak (GDR)	1973	4391	Jane Frederick	1974			
4x100m 42.		1974	42.8	National Team	1968			
	aletzki-Stecher-Heinich-Ecke			rrell-Bailes-Nette	er-Tyus)			
4x110y 44.		1974	44.7	Tennessee State	1971			
	va-Maslakova-Sidorova-Besfam	ilnaya)	(Hu	ghes-Wedgeworth-Re	ender-Day	vis)		
4x200m 1:33.		1968	1:35.5	National Team	1964			
(Tranter-	Pascoe-Simpson-Peat)		(Ty	us-V.Brown-Thompso	n-McGuir	e)		
4x220y 1:35.	Australia	1969		Tennessee State	1973			
(Hoffman-	Lamy-Boyle-Kilborn)			ghes-Davis-Hunter-		rv)		
4x400m 3:23.0	GDR	1972		National Team	1972			
(Kasline	Kuhne-Seidler-Zehrt)			rgerson-Toussaint-		Hammond)		
4x440y 3:33.0	USA	1972		National Team	1972	ricumic rice y	and the second	
	Manning-Fergerson-Hammond)	27/2		wards-Manning-Ferg		(formand)	(Club Record 3:38.	3 by
4x800m 8:08.6		1973	(Du	No Record	ser son-na	umona,	Atoms and SITC 19	71)
	Tomova-Petrova-Yordanova)	17/2		no record				
4x880y 8:27.0		1000	9.40 7	G	2 2 0 2 4			
		1970		San Jose Cinderga				
	-Carey-Lowe-Board)			ughey-Graham-Haber			and the second	
880yMed	No Record		1:40.1	Prairie View A&M	1974		Sports Internation um-Allwood-Norman-F	
DistMed	No Record		12:01.2	Kettering Strider	s 1974	11:54.8	Los Angeles TC fville)	1973

ONLY \$129.95

Plus \$3.00 Shipping (Priority Mail) and Insurance See order form on other side.

Master Charge or Bank Americard OK. Please supply card numbers, expiration date, signature. Do not send card. Phone credit card orders accepted. Call 415-948-8188. *California residents add 6% sales tax.*

ORDER FROM WTFW, PO BOX 371, CLAREMONT, CALIFORNIA 91711



ACCUSPLIT-THE ONLY WAY TO TIME!

OUTDOOR REPORT

USA, JULIE BROWN INTERNATIONAL CHAMPS

Rabat, Morocco, March 16:-After a desultory 1974 race in which the USA finished in 5th place and Julie Brown in 27th, the two reversed the results with both the USA and Julie Brown winning the International Cross Country title over the Souissi Raccourse in hot weather. Brown went to the front early and kept the lead all the way over the 4k course, winning by five seconds over Poland's Bronislava Ludwichoska. Last year's runner-up, European 3000m champion Nina Holmen couldn't hack the weather and faded to 14th. Doris Brown, a five-time winner of this title, finished in 17th for the USA as all of the Americans were in the top 27 finishers.

1-Julie Brown (USA) 13:42, 2-Bronislava Ludwichowska (Pol) 13:47, 3-Carmen Valero (Sp) 13:48, 4-Gabrielle Dorio (Italy) 13:51, 5-Lorraine Moller (NZ) 13:53, 6-Heather Thompson (NZ) 14:01, 7-Ann Yoeman (Eng) 14:02, 8-Mary Stewart (Scot) 14:03, 9-Margherita Cargano (Ita) 14:12, 10-Anne Garett (NZ) 14:15, 11-Kate Keyes (USA) 14:18, 12-Magda Ilands (Bel) 14:19, 13-Renata Pentninowska (Pol) 14:20, 14-Nina Holmen (Fin) 14:21, 15-Peg Neppel (USA) 14:24, ...17-Doris Brown (USA) 14:25... 27-Cyndy Poor (USA) nt...48-Linda Heinmiller (USA) nt. 71 runners finished.

Scores: 1-USA 44, 2-New Zealand 50, 3-Poland 61, 4-England 64, 5-Belgium 95, 6-Spain 95, 7-Italy 106, 8-Finland 117, 9-France 125, 10-Scotland 129, 11-Australia 189, 12-Wales 251, 13-Marocco 255.

LONG BEACH RELAYS

Long Beach, California, March 2:-UCLA and Lakewood International relay teams turned in some fair early season performances as the only bright spots at Ron Allice's Long Beach Relays.

Women: 440yR, 1-UCLA 48.6, 2-LITC 48.8; 880yR, LITC 1:42.8; SP, Beverly Pendleton (Premier TC) 37'54; 880yMedR, UCLA 1:48; DistMed, UCLA 11:47.8.

14/18: 880yMedR, LB Comets 1:48.0; 440yR, LB Comets 49.5; LJ, Gayle Doughas(LBC) 17'54; MileR, LBC 3:54.5; 880yR, LBC 1:44.2; 2MR, SCCheetahs 9:46.6; JT, 1-Rona Craddean (Patriots) 125'2, 2-Lorelei Van Benthem (Un) 122'7, 3-Lynn Van Benthem (Un) 118'11, 4-Lisa Van Benthem (Un) 118'5. 14/15: MileR, LI 4:00.6; 2MR, SCC 10:02.4; 440yR, LATC 49.7; DT, Bea Hunt (RRR) 107'11; HJ, Mary Rowell (SBStriders) 4'10; SP, Hunt 38'7; 880y MedR, LATC 1:48.2; LJ, Karen Veda (LBC) 16'7%.

L2/13: MileR, SCC 4:10.7; 440yR, SCC 50.9; JT, Ann Schultz (SBS) 107'8; HJ, Rose Sweeney (OC Thunderbolts) 4'10; 880yMed R, SCC 1:52.2. 10/11: 880yMedR, LBC 1:57.2; HJ, Rena Wright (SBS) 4'10; 440yR, LBC 54.3. <u>9/Under</u>: 880yR, SCC 2:05.6; 440y R, SCC 59.9.

HOUSTON ASTROBELLE RELAYS

Houston, Texas, February 22:-The Second Annual Houston Astro-Belles Relays turned out to be the biggest women's meet the State of Texas has yet seen. For the first time in the State, high school and AAU teams competed in the same meeting with 30 high schools taking part plus 14 universities and colleges and unattached athletes in the Open Division. Two of the nations top university teams, Prairie View and Texas Women's University, led the open events with Prairie View's Andrea Bruce grabbing four gold medals in both hurdles and both jumps. Best mark of the competition, however went to teammate Shirley Williams who toured the one lap in 55.5. TWU, with most of their 'big guns' in New York for indoor competition, nevertheless revealed a much improved Olga Aranda in the weights as she scored an impressive double at 41'6 and 138'll. Louise Ritter with a 5'6 high jump and Renalda England with 58.1 in the quarter were the high school standouts.

<u>Open Division: 400mH</u>, 1-Andrea Bruce (PV) 63.1, 2-Mary Ayers (PV) 63.0; <u>Mile</u>, Sherry Sessions (Metro-Flex) 5:11.3; <u>440</u>, Shirley Williams (PV) 55.5; 100, 1-Charlene Branch (PV) 10.9, 2-Carol Cummings (PV) 11.1; <u>100mH</u>, 1-Bruce 14.4, 2-Ayers 14.7; <u>880</u>, Miki Hervey (MP) 2:21.8; <u>220</u>, Marsha Talley (TexTC) 24.9; <u>2M</u>, Alecia Sabi (TWU) 11:17.9; <u>440yR/MedR/MileR</u>, Prairie View 46.9/1:46.1/4:00.2; <u>HJ/LJ</u>, Bruce 5'4/18'6; <u>SP/DT</u>, Olga Aranda (TWU) 41'6/138'11; <u>JT</u>, Stacey Dieb (TWU) 117'2; <u>Scores</u>, 1-FV 176, 2-TWU 162, 3-Metroplex TC 40, 4-Texas TC 36, 5-Austin State and Crescent City TC 30, 7-Southwest Texas State 24, 8-Texas Southern 21, 9-Texas A&M 19, 10-Cameron TC 8.

<u>14/15</u>, 220/440, Sheila LaBome (Astrobelles) 25.5/59.7; <u>12/</u> <u>13</u>, 880, Jackie Smith (Astrobelles) 2:29.0; <u>220/440</u>, Nedra Simpson (Spikettes) 25.2/60.0; <u>10/11</u>, 220, Lori Taylor (Booker T. Washington) 28.6; 440, Tara Arnold (CCTC) 2:29.6.

16

ARIZONA ALL COMERS

Phoenix, Arizona, February 15:-Rain and wind didn't help the marks as the Arizona Association staged one of its All Comer affairs at Phoenix College. Roxanne Keating (12/13) and Kym Wycoff (12/13) were triple winners and Marjorie Kaput won the open 880 and 2 mile.

<u>Open: 400mH</u>, Linda Wright (Glendale Gauchos) 65.4; <u>MileW</u>, Phyllis Trim (PP) 9:06.6; <u>100/220</u>, Liz VanHouten (CW) <u>11.5/</u> 25.7; <u>880/2M</u>, Marjorie Kaput (PTC) 2:22.4/11:08.8; <u>DT</u>, Julie Cart (STC) 121'6; <u>JT</u>, Marilyn White (MTC) 140'0. <u>14/15</u>: <u>Mile</u> Walk, Debbie Cassity (CW) 8:56.5; <u>100mH</u>, Cindy Mitchell (CW) 15.2; <u>300mH</u>, Shelly South (PTC) 48.8; <u>100/440</u>, Lisa Thompson (CW) 11.5/59.6; <u>880/Mile</u>, Shari Cassin (ATC) 2:19.5/5:16.8; <u>DT</u>, Donna Yarbrough (CTC) 114'2; <u>JT</u>, 1-Julie Schmelzer (MTC) 117'9, 2-Yarbrough 114'7; LJ, Cindy Mitchell 17'11½.

11/9, 2-14 brough 11+7, 10, Chay Mitchell 1/11/2.
 12/13: 200mH/L00/220, Roxanne Keating (PC) 30.1/11.7/26.3;
 440/LJ, Cynthia Rhodes (MTC) 61.3/16'64; 880, Diane Barrett
 (ATC) 2:23.0; <u>Mile</u>, Kim Praser (ATC) 5:24-5; <u>SP/DT/JT</u>, Kym
 Wycoff (VOS) 34'9/93'11/102'5; HJ, Lori Anderson (STC) 5'2.
 <u>10/11: 440</u>, Jane Morgan (STC) 65.8.

SPAAAU ALL COMERS

Santa Barbara, California, February 23:-Routine results were the rule as the SPAAAU Association staged the last of its pre-season All Comers meets - except in the Midget (10-11) Division 440 yard dash. For the first time, two outstanding speedsters met and the result was predictable - a new world age standard. Tina Scott of the Southern California Cheetahs edged Latanya Dawkins of the Long Beach Comets, 59.4 to 59.5 in a thrilling race. Just to show her versatility, Scott returned to win the baseball throw (ugh) by more than fifty feet. Paula Rose had a good double in the Youth (12/13) Division with a 2:16.4 half and a 5:00.8 mile. Biggest excitement in the Senior Division was the unveiling of yet another UCLA distance ace as unknown Lynn Morin turned in a 10:39.6 two mile win.

Senior Women: 100, 1-Dollie Fleetwood (SCC) 10.9 (0.0).. 4-Chris A'Harrah (UCLA) 11.3, 5-Diane Kummer (Un) 11.6; 440, Jarvis Scott (PremierTC) 56.1, 2-Kathy Keys (PUSA) 57.0; <u>Mile</u>, 1-Marie Stearns (LATC)4:58.0, 2-Jacki Hansen (SFVTC) 4:59-1; 2M, Lynn Morin (UCLA) 10:39.6; <u>MileW</u>, Jane Janousek (SCC) 8:57.4; <u>DT</u>, 1-Kathy Chapman (Un) <u>114</u>'1, 2-Roberta Bruden (UCLA) 114'0, 3-Bev Pendelton (PTC) 113'6, 4-Arlene Mc-Call (PTC) 113'3; <u>SP</u>, Pendleton 37'74.

Call (PrTC) 113'3; SP, Pendleton 37'7%. Junior Women (14/18): 100/220/440, Volanda Rich (LBC) 11.3/ 25.3/56.8; 880, Kathy Keys (PUSA) 2:17.3; Mile, Patty Courney (BA) 5:17.8; 300mH, Clydine Crowder (UCLA) 44.9; MileW, Cynthia Johnson (BA) 7:57.5; HJ, Cindy Gilbert (UCLA) 5'4. Intermediate (14/15): 230 Par Gracen (SCC) 25 6; Muo File

Intermediate (14/15): 220, Pam Green (SCC) 25.6; 440, Ella Rich (LBC)58.8; 880, 1-Kalua Bell (SCC) 2:19.6, 2-Marsha Erickson (SCC) 2:19.8; <u>Mile</u>, Karen Parish (BA) 5:19.9; <u>MileW</u>, Teri Teagarden (BA) 8:01.0; <u>DT</u>, Christi Pyle (LATC) 112'10; <u>JT</u>, 1-Lorelei VanBenthem (Un) 135'1, 2-Raedean Pona (PUSA) 121'7, 3-Lynne Van Benthem (Un) 119'0; HJ, Laurie Carmen (SB) 5'2; LJ, Kim Moran (LATC) 18'5<u>%</u>. <u>Youth (12/13)</u>: 100, 1-Janet Ballard (SCC) 11.7 (0.0), 2-Tanya Willis (OCT) 11.8; 220, Balard 26.4; 440, Sharon Hulse (PUSA) 59.4; 880, 1-Paula Rose (BA) 2:16.4, 2-Chris Stolloff (RRR) 2:17.5; <u>Mile</u>, 1-Paula Rose 5:00.8, 2-Mary Carman (SB) 5:15.5; <u>80mH</u>, Tawny Singleton (OV) 2.3; <u>MileW</u>, 1-Sharlene McGinley (SBS) 8:43.1, 2-April Hickey (PUSA) 8:49.8, 3-Tracy Trisco (BA) 8:50.9, 4-Christa Seare (PUSA) 8:55.6; <u>JT</u>, Chris Wheeler (SB) 104'7; <u>SP</u>, Susie Ray (OCT) 41'9; <u>HJ</u>, Kelly Hoban (SBS) 5'0; LJ, Pat McFall (OCT) 16'2<u>%</u>. <u>Midget (10/11)</u>: 220, Latanya Dawkins (LBC) 27.6; <u>440</u>, 1-Tina Scott (SCC) 59.4, 2-Dawkins 59.5; <u>880</u>, 1-Andrea Kirkhorn (BA) 2:29.7, 2-Kathy Bryant (BA) 2:30.3; <u>Mile</u>, 1-Vicki Cook (RRR) 5:18.9, 2-Kristi Wilson (BA) 5:20.0, 3-Kelly Cerda (BA) 5:21.9, 4-Sandra Katzer (LBC) 5:46.2; <u>50yH</u>, Sharon Hatfield (BA) 8.5; <u>MileW</u>, Vicki Cook (RRR) 8:55.9; <u>BBT</u>, Scott 191'0; <u>HJ</u>, 1-Rena Wright (SBS) 4'10, 2-Donna Schultz (SBS) 4'10. <u>Bantam (9/Under): 100/220</u>, Stacy Granger (SCC) 13.0/ 29.0; <u>880</u>, 1-Kathy Kiernan (BA)2:37.4, 2-Rebecca Engleman (OCT) 2:38.2; <u>HJ</u>, Jean Faust (SB) 4'4.

ARIZONA ALL COMERS

Phoenix, Arizona, January 25:Results of the Arizona Association January All Comers Meet:

<u>Open: 440yR/880yMedR</u>, Cactus Wrens 49.0/1:48.8; 400mH, Colleen Wiegert (Mesa TC) 66.4; <u>880</u>, Cindy Ashby (ALOC) 2:19.5; <u>2M</u>, Karen Cramond (AOC) 10:59.4; <u>DT</u>, Julie Cart (ScottsdaleTC) 116'8; <u>JT</u>, Marilyn White (MTC) 138'6; <u>LJ</u>, Cindy Mitchell (CW) 18'1. <u>14/15</u>: <u>300mH</u>, Anita Green (CreightonTC) 50.5; <u>100/220</u>, Lisa Thompson (CW) 11.5/25.9; <u>880</u>, Sheri Cassin (ArizTC) 2:21. 1; <u>Mile</u>, Krista Holmes (STC) 5:26.9; DT, Ellen Colleary (MTC) 107'4; <u>JT</u>, Donna Yarbrough (CTC) 119'4; <u>LJ</u>, Julie Varner (CW) 17'2%; <u>HJ</u>, Anne Gilliland (AOC) 5'4.

17 (27, M), Anne GHIHIAND (ACC) 54. 12/13: MileR, ADC 4:19.7; 80mH, 1-Roxanne Keating (Phoenix Chaparells) 12.7, 2-Lori Anderson (STC) 12.9; 200mH, Annette Secchiari (STC) 30.9; 100, Lori Gardner (MS) 12.0; 220, Keating 26.1; 440, 1-Cynthia Rhodes 61.2, 2-Sally Marquez (AOC) 61.4; 880/Mile, Diane Barrett (ATC) 2:23.0/5:06.0; DT/SP, Susan Springer (SATC) 106'6/42'10; JT, Kym Wyckoff (VOS) 106'7; LJ, Rhodes 17'0; HJ, Lori Anderson (STC) 5'3. 10/11: 880, 1-Teresa Smith (PP) 2:32.9; Mile, Lisa Anetsberger (ATC) 5:44.4. 9/Under: 880, Karen Bradshaw (ATC) 2:41.9.

2:56:07 MARATHON FOR LEDBETTER

Seaside, Oregon, February 22:-13-year old Lili Ledbetter of the Oregon TC, became the 14th fastest marathoner of all time when she won the Trail's End Marathon in a sparkling 2:56:07. Lili is an eighth grader at Roosevelt Junior HS in Eugene and had a previous best of 3:03:32. Second was Marilyn Paul in 3:00:07.

HUNTLEY 6'21/2 AT PHOENIX INVITATIONAL

Phoenix, Arizona, March 22/23:-Annually the first "big meet" of the outdoor season, the Phoenix Invitational once again produced fine marks and great competition. Best performance of the meeting was Joni Hunltey's 6'24 winning mark in the high jump, just one-half inch off her American record. Kathy Gibbons had a good early season 4:51.1 victory in the mile, and Patty Cape took the 400m hurdles in 61.5s. Surprise of the competition, however, came in the 880 where young Susan Vigil outkicked veteran Wendy Knudson, winning 2:09.0 to 2:09. 4. The Long Beach Comets easily took the team title with 97 points.

Suzanne Keith highlighted the 14/15 Division with her win over two miles in 10:52.8 and Paula Rose scored a fine double in the 12/13 ranks as she won the 880 and mile with 2:19.5 and 5:01.4. Tina Scott had another good day in the 10/11 age group with a 213 foot toos of the baseball and a 60.5 victory in the 440.

Open Division: Mile, 1-Kathy Gibbons (GG) 4:51.1, 2-Lynn Morin (UCLA) 4:52.8, 3-Linda Stecker (DCD) 4:58.9, 4-Carol Flournoy (SCC) 5:00.2, 5-Kathy Jewell (LBC) 5:05.3; 100 (-1.5), 1-Gail Douglas (LBC) 11.1, 2-Alice Watson (AlbTC) 11.2, 3-Dianne Kummer (Un) 11.5; DT, Julie Cart (ScottsdaleTC) 127'9; 2M, 1-Marjorie Kaput (PhoenixTC) 11:03.5...3-Debra Johnson (RRR) 11:36.0...8-Sue Brodock (RRR) 12:28.0;LJ, Shelly Harris (CW) 18'8; JT, 1-Marilyn White (MesaTC) 154'0, 2-Connie Gasson (LATC) 153'0, 3-Kelly Fuiks (CW) 149'0, 4-Lynn Polk (FTC) 147'9; 400mH, 1-Patty Cape (LBC) 61.5, 2-Danette Wilson (BC) 64.2, 3-Colleen Wiegert (MTC) 64.8, 4-Jill South (PTC) 65.3 ...6-Linda Wright (GG) 67.2 (64.6h); MileW, 1-Sue Brodock (RRR) 7:24.7, 2-Cindy Johnson (BA) 7:59.1, 3-Sheila Thomsen (RRR) 8:25.9; 440yR, LB Comets 48.6; 440, 1-Volanda Rich (LBC) 56.5, 2-Liz Van Houton (CW) 57.2; 100mH, 1-Mitzi McMillin (UCTC) 14.6, 2-Janice Lester (LBC) 14.7; HJ, Joni Huntley (DSV) 6'24; <u>SP</u>, 1-Vera Peco (LBC) 14.7; HJ, Joni Huntley (DSV) 6'24, <u>SP</u>, 1-Vera Peco (LBC) 25.0; MileR, 1-LBC 3:53.9, 2-DCD 3:54.7; 880, 1-Susan Vigil (DCD) 2:09.0, 2-Wendy Knudson (ColU) 2:09.4...4-Kathy Gibbons 2:17.6; 880yMedR, PatriotTC 1:50.6; Scores, 1-LBC 97, 2-Mesa TC 47, 3-DCD 36, 4-UnCol 35, 5-Cactus Wrens 30, 7-LITC 20, 8-AlbOC 16, 9-GG 15. 14/15 Division: MileW, 1-Linda Brodock (RRR) 8:55.6; HJ, 1-Monique Donithan (CW) 5'5, 2-Renae Coffield (DCD) 5'3, 3-Lisa Thomas (CF) 5'3; <u>SP</u>, 1-Etaine Roque (LATC) 38'7, 2-Bea Hunt (RRR) 37'10%, 3-Christy Pyle (LATC) 35'5; <u>300mH</u>, Denise Bailey (AlbTC) 45.2; 440yR, 1-Cactus Wrens 49.0, 2-LBC 49.2; 440, 1-Lynnae Engdahl (TCG) 57.7, 2-Laurie Mullins (LATC) 58.7; <u>Mile</u>, 1-Becky Wulfinbarger (SCC) 5:11.4, 2-Shari Cassin (Ari TC) 5:14.2; 100 (-5.5) Val Boyer (AlbTC) 11.2; LJ, 1-Cindy Mitchell (CW) 18'7, 2-Kim Moran (LATC) 18'24; 2M, 1-Suzanne Keith (RRR) 10:52.8, 2-Laurie Jewell (LBC) 11:04.4, 3-Julie Andrews (DCD) 11:15.1; DT, 1-Christy Pyle (LATC) 122'11, 2-Elaine Roque (LATC) 116'0, 3-Bea Hunt (RRR) 112'1; 100MH, 1-Sonya Hardy (BC) 14.5, 2-Cindy Mitchell (CW) 14.8; 220 (-6.0) 1-Val Boyer (AlbTC) 25.0, 2-Pam Green (SCC) 25.5; JT, 1-Lisa Van Benthem (Un) 140'9, 2-Lynne Van Benthem (Un) 132'9, 3-Lorelei Van Benthem (Un) 126'10, 4-Windy Williams (CW) 125'9; 880, 1-Roma Antoniewiez (LATC) 2:17.4, 2-Amy Lucero (DCD) 2:17.4; MileR, 1-ArizTC 4:02.7, 2-SCC 4:08.1; 880yMedR, 1-LATC 1:47.7, 2-Cactus Wrens 1:47.7, 3-Boulder Cinderbelles 1:49.2; Scores, 1-LATC 89, 2-CW 76, 3-RRR 62, 4-AlbTC 40, 5-LB Comets 34.

12/13 Division: DT, 1-Lym Wykoff (VOSTC) 101'8, 2-Charm Bishop (SCC) 96'8; 200mH, 1-Roxanne Keating (CW) 29.0, 2-Erin Pike (LATC) 29.1; 440yR, SCC 50.5; Mile, 1-Paula Rose (BA) 5:01.4, 2-Corrine Numez (RRR) 5:07.9; 80mH, 1-Lori Anderson (STC) 12.3, 2-Sylvia Hardy (BC) 12.4; 440, 1-Cynthia Rhodes (MTC) 58.6, 2-Sharon Hulse (PAT) 58.8; SP, 1-Jackie Nelson (OCT) 42'4, 2-Susan Ray (OCT) 41'0%; 100, Roxanne Banks (WWW) 11.3; LJ, 1-Roxanne Keating (PC) 18'2%, 2-Cynthia Rhodes(MTC) 7'7%, 3-Erin Pike (LATC) 17'3½; MileR, 1-SCC 4:04.7, 2-RRR 4:04.9; 880, Paula Rose (BA) 2:19.5; 220 (+9.5) Cynthia Rhodes (MTC) 5'3; JT, Jackie Nelson (OCT) 124'10; MileW, 1-Becky Villalvazo (RRR) 8:13.3, 2-Joyce Brodock (RRR) 8:22.0, 3-Jessica Waskow (RRR) 8:26.2; Scores, 1-SCC 66, 2-RRR 54, 3-Patriots - USA 39, 4-Mesa TC 34, 5-Scottsdale TC 31.

Becky Villalvazo (RRR) 8:13.3, 2-Joyce Brodock (RRR) 8:22.0, 3-Jessica Waskow (RRR) 8:26.2; Scores, 1-SCC 66, 2-RRR 54, 3-Patriots - USA 39, 4-Mesa TC 34, 5-Scottsdale TC 31. 10/11 Division: 440yR, LBC 54.2; BBT, Tina Scott (SCC) 213'; LJ, Alana Czoizz (LEC) 15'5½; Mile, 1-Carol Lantry (RRR) 5:16.1, 2-Kristy Wilson (BA) 5:20.8; 50yH, 1-Sharon Hatfield (BA) 8.1, 2-Delores Archaleta (A1bTC) 8.1; 440, 1-Tina Scott (SCC) 60.5, 2-Latanya Dawkins (LBC) 60.8; HJ, Rena Wright(SBS) 4'10; 880, Danielle Mojica (SCC) 2:28.1; 220 (-2.20), Latanya Dawkins (LBC) 27.4; 880yMedR, SCC 2:01.1; MileW, 1-Vickie Cook (RRR) 8:31.9, 2-Lynn Holmbeck (PAT) 8:37.8; Scores, 1-RRR 52, 2-SCC and LBC 48, 4-SD Cougars and Blue Angels 46.

MAR 92, 2-500 and LBC 40, 4-5D cougars and blue Angels 46. <u>9/Under Division: HJ</u>, Rhonda Weddle (Criehgton TC) 4'7; <u>440</u>, Kim Tanabe (BA) 68.6; 100/220 (+7.6), Stacy Granger (SCC) 12/6/29.6; <u>440</u>yR, SCC 59.4; <u>880</u>, Kathy Kiernan (BA) 2:34.3; <u>Scores</u>, 1-SCC 49, 2-AlbTC 33, 3-Creighton TC 31, 4-Phoenix Flyers and Blue Angels 26.

CAN-AM INTERNATIONAL

Eastern United States and Canada's finest Track-Field and Cross Country Instruction. Age group, Junior/Senior High School, menwomen, Summer Track-Field Event Programs. August Distance Training Camp and Collegiate-Masters Track Clinic.

> Write: Can-Am International Camp % Country Hills Touring Cntr. Tully, New York 13159 (315) 696-8774

LETTER FROM STEVE WENNERSTROM, San Diego

"In reply to Charles Cline's letter in last months issue, I am somewhat concerned to find that, in Mr. Clines words, the SCIOTO TC labored for months <u>mainly</u> to demonstrate to the State of California that Ohio could produce champions. As a coach and close follower of women's track over the past five years, it saddens me to hear such a statement and I believe that, unfortunately, Mr. Clines motives are somewhat misguided. California, as well as the rest of the country, is well aware of Ohio's ability to build champions, (Brenda Webb, the Vetter sisters, Kettering, Ohio TC, etc., etc.). Hopefully, in the future, the Scioto TC will concern themselves with objectives which are more meaningful, such as widening opportunities for girls competition and opening up the possibilities for strengthening the girls running program throughout their State. Lastly, Mr. Cline, I've seen a two year old program in New York defeat one of those mighty Rialto teams in last years XC Nationals, so let's get off the "show up California" kick and move on."

COLLEGE TRACK

MICHIGAN STATE WHIPS FIVE

Ann Arbor, Michigan, February 5:-Michigan State University won its own Invitational Track & Field Meet as it outscored five other colleges and won eight of the twelve events. Best mark was Sue Latter's 57.2 quarter.

60/220, Marjorie Grimmett (MSU) 7.0/25.7; 60yH/LJ, Sue Mc-Lalin (Eastern Michigan) 8.7/17'11½; 440, Sue Latter (MSU) 57.2; <u>Mile</u>, Sue Parks (EMU) 5:10.1, 2-Karen McKeachie (MSU) 5:12.7, 3-Ann Forshee (MSU) 5:13.9; 2M, 1-McKeachie 11:10.9, 2-Forshee 11:50.6; <u>880yR/MileR</u>, MSU 1:46.0/4:09.6; <u>SP</u>, Barbara Gridder (MSU) 37'1¾.

KEARNEY WINS A PAIR

Kearney, Nebraska:-Kearney State College scored two dual meet victories recently, edging Kansas State University 50-46 on March 8, and whomping Northern Colorado 72-24 on March 1. Best performances were the 5'6 high jump wins by Kearney's Marilyn Wiese and the 43'l shot mark by Kansas State's Shirley Mitzner.

March 1: 440yR/880yR/MileR, Kearney 50.2/1:48.8/4:08.5; 880, Dianne Murray(NC) 2:22.2; Mile, Jenny Sells (NC) 6:01.3; LJ, Gwen Bilslend (K) 17'8%; 440, Shannon Welch (K) 59.9; 50yH, Robin Stallings (K) 7.3; 220, Debbie Quillen (K) 26.6; 50y, Diana Kucera (K) 6.1.

March 8: 440yR/880yR/MileR, Kearney 49.8/1:46.8/4:07.2; 880, Joyce Urish (KSU) 2:19.0; SP, Shirley Mitzner (KSU) 43'1; 50yH, Robin Stallings (K) 7.3; LJ, Gwen Bilslend (K) 18'5%; 50, Diana Kucera (K) 6.2; HJ, Marilyn Wiese (K) 5'6; 220, Jan Smith (KSU) 26.3; Mile, Urish 5:22.3.

COLORADO INDOOR

Boulder, Colorado, February 16:-Mitzi McMillin and Wendy Koenig dominated the University of Colorado Women's Intercollegiate Indoor T&F Meet held at Boulder. McMillin won three events and was second in yet another and Koenig had a double in the 440 and 880.

60, Laura Johnson (ColUniv) 7.2; 220, Paula McClain (CU) 26.7; 440, 1-Wendy Koenig (ColStateUn) 57.9, 2-Pam Greene(CSU) 58.4; 880, Koenig 2:19.4; <u>60yH/LJ/HJ</u>, Mitzi McMillin (CU) 7.9/ 19'0%/5'5, Lori West (CU) 5'5; <u>SP</u>, 1-Natalie Klein (CSU) 40'2%, 2-McMillin 35'4%.

MADISON TOPS EIGHT TEAMS

Madison, Wisconsin, March 1:-Michigan State dominated the indoor dual meet against University of Wisconsin-Madison on the slow, 220y clay track. Madison's Cindy Bresmer was a triple winner with victories in the 880 (2:19.5), mile (5:08.2) and two mile (11:11.9), while MSU's Marjorie Grimmet won the two sprints.

<u>Mile</u>, 1-Cindy Bremser (M) 5:08.2, 2-Ann Forshee (MSU) 5:14; 3-Karen McKeachie (MSU) 5:14.2; 880, 1-Bremser 2:19.5...3-Forshee 2:27.7; 2M, 1-Bremser 11:11.9, 2-McKeachie 11:16.6; 440, Randee Burke (M) 58.5; SP, Barbara Grider (MSU) 37'11½; 60y, 1-Marjorie Grimmet (MSU) 7.1, 2-Karen Dennis (MSU) 7.3; 60yH, Pat Wagner (M) 9.4; HJ, Denise Laitsch (M) 5'2; LJ, Laurel Vietzke (MSU) 18'34; 220, 1-Grimmett 26.4, 2-Dennis 26.6; 880yR, MSU 1:43.9; 440yR, MSU 51.5; MileR, MSU 4:15.7.

BYU INVITATIONAL

Provo, Utah, March 8:Sweden's Helena Pihl, competing unattached, spotlighted the BYU Invitational Indoor Meet in the new 350yard tartan track stadium as she won the 100yards in 10.8, the 60y hurdles in 7.8 and the shot at 36'5%. The 3way meet brought together Utah State, University of Nevada Las Vegas and the host school.

60yH, 1-Helena Pihl (Un) 7.8, 2-Leslie Hamilton (BYU) 9.0; 100y, 1-Pihl 10.8, 2-Beatrice Emodi (UNLV) 10.9, 3-Emma Jean Major (UNLV) 11.4; HJ, 1-Hamilton 5'6, 2-Pam Farrall (BYU) 5'4; LJ, 1-Emodi 18'0, 2-Major 17'3, 3-Hamilton 16'0%; SP, 1-Pihl 36'5%, 2-Farrall 35'1.

UCLA INVITATIONAL

Los Angeles, California, March 21:-UCLA staged its annual invitational with nine southern California colleges competing. Team scoring was very close with San Diego edging the home team 111 5/6 to 109.

Best race of the day was the two mile which turned loose newly-crowned world cross country champion Julie Brown in an attempt to break Francie Larrieu's world standard. But it was not to be. Julie, feeling tired from her race in Morocco and her travel, ran a creditable 10:15.7, but is still chasing the record. Teammates Kate Keyes and Linda Heinmiller, also members of the international cross country team, turned in good marks in this race also at 10:28.5 and 10:36.4.

Brown also won the mile in very slow time and tried to make it a triple in the 880, but was thwarted by the University of Redlands Ruth Kleinsasser. Brown planned to stay with the long-legged Redlands runner and zip past in the stretch, but the Azusa freshman had too much speed and won it in 2:11.9 to 2:12.4.

Jarvis Scott, who must have been running in collegiate meets in 1968, took both sprints over Rosetta Birt and Clydine Crowder won both hurdles.

HJ, Brenda Bruce (USC) 5'0; <u>DT</u>, Barb Lonergin (SD) 100'5; LJ, 1-Debbie Nate (CSNorthridge) 17'24, 2-Karen Gilliam (LB) 16'114; <u>JT</u>, Teri Wiley (SD) 137'2; <u>SP</u>, Vicki Vodon (CSLA) 35'5½; <u>400mH</u>, 1-Clydine Crowder (UCLA) 63.2, 2-Dale Raymond (UCLA) 66.6; <u>2M</u>, 1-Julie Brown (UCLA) 10:15.7, 2-Kate Keyes (UCLA) 10:28.5, 3-Linda Heinmiller (UCLA) 10:36.4, 4-Sue Kinsey (CSN) 10:56.2; <u>880yMedR</u>, CSLA 1:49.0; <u>880</u>, 1-Ruth Kleinsasser (Redlands) 2:11.9, 2-Julie Brown (UCLA) 2:12.4, 3-Michelle Hopper (CSLA) 2:18.8; <u>100mH</u>, 1-Crowder 15.0, 2-Dalal Ahmad (USC) 15.9; 440, Michelle Hopper (CSLA) 58.2, 2-Crowder 58.7' and Biller (USC) 11.0, 3-Gail Butler (UCLA) 11.1; <u>Mile</u>, Julie Brown 5:40.1; <u>220</u>, 1-Scott 24.8, 2-Birt 25.2; <u>Mile</u>R, UCLA 4:07.3; <u>440yR</u>, USC 50.4. <u>Scores</u>, 1-San Diego 111, 2-UCLA 109, 3-USC 86, 4-CSLA 68, 5-CSNorthridge 62, 6-University of Redlands 22, 7-CS Long Beach 19, 8-CS Fullerton 15, 9-Cal Lutheran 0.

UW-MADISON vs MICHIGAN STATE

Madison, Wisconsin, March 8:-Host Unibersity of Wisconsin, Madison, won the team title at the Golden Track Shoe Invitational with nine teams scoring points. Peg Neppel of Iowa State took the mile in 4:53.2 with three others under the five minute mark, then returned to win the two mile (plus an extra lap of 220 yards due to officials mis-count) in 11:17.1. Karen Von Behren (UW-Parkside) was a triple winniner in the jumps and hurdles.

60y, Monk (UW=Madison) 7.2; 60yH, Von Behren (UW=Parkside) 8.7; 220, Monk 26.5; 440, Burke (UW-M) 58.3; 880, Cindy Bremser (UW-M) 2:20.5; Mile, 1-Peg Neppel (Iowa State) 4:53.2, 2-Bremser 4:54.8, 3-Merritt (UW-P) 4:55.5, 4-Goonah (Iowa St) 4:59.4; 2M (plus 220y), 1-Neppel 11:17.1, 2-Merritt 11:23.9; HJ/LJ, Von Behren 5'6/17'5; SP, Colby (UW-Platteville) 38'2; 440yR/880yR, UW-Madison 50.9/1:46.3; MileR, Iowa State 4:09.9; Scores, 1-UW-Madison 156, 2-Iowa State 120, 3-UW-Parkside 44, 4-UW-Oshkosh 25, 5-UW-Milwaukee 24, 6-UW-Platteville 15, 7-UW-Whitewater 13, 8-Carroll College 5, 9-UW-Eau Claire 1.

JOIN US MASTERS TRACK TEAM

Qualify for inexpensive jet charter to AAU Masters T/F Championships in New York and World Masters in Toronto. Depart LAX 8/7, return 8/18. Masters, Sub-Masters & Womens (30+) competition.

DAVID PAIN, 1951 CABLE ST., SAN DIEGO, CALIFORNIA 92107

FOREIGN NEWS

CANADIAN REPORT

Alberta defeated Saskatchewan in a dual meet held in Edmonton on February 1, 68-56 with Saskatchewan's Diane Jones winning three events with a 7.2 in the 50m hurdles, 5'7 in the high jump and 49'94 in the shot. Linda Browne, Alberta, won both sprints in 6.7 and 25.7. Brenda Walsh won the 400 easily in 57.1. Jones also picked up a third in the 50.... Shauna Miller had a good 9:51.2 for the 3000 and Alberta ran 3:56.6 to win the 4x400 relay.....

Once again it was Diane Jones who stole the show, this time at theGolden Bear Invitational in Edmonton, February 8. On the finest day in her career, she won four events and was second in a fifth as well as running on the winning relay team. In the process, she twice equalled the Canadian record for the 50m hurdles and bettered Saskatchewan records five times. During the grueling day from 9AM until 6PM, she competed in three field events and a total of six track races counting heats, semis and finals. In order, here is "Her Day" of work: Personal best 6.7 to win 50m hurdle heat; won high jump at 5'6; put shot 50'41/2; won hurdle heat in 7.1; long jump was next, 19'9%; 6.7 for 50m semi-final; back to the long jump - this time 20'21/2; hurdles final and a victory in 7.1; sprint final in second place at 6.6; finished by anchoring her relay team to victory Joanne McTaggart ran three 200m races - all in 24.9 ...

Yvonne Saunders set a new Canadian record for 800m at Toronto on February 4th as she went through in 31-63-1:37-2:04.4. Great competition in the race with Abby Hoffman second in 2:05.1 and Roberto Angeloni third in 2:07.1...14 year old June White was over 6'0/2....

At the Canada West University AA Indoor T&F Championships in Edmonton, February 28, Joanne McTaggart turned in the second fastest 300m ever run, a fine 38.2. Only GFR's Rita Wilden with a 37.4 just two weeks prior to McTaggart's run has been faster....Diane Jones high jumped 5'10% and continues to imrove and become more and more a threat to the world in the pentathlon for the Montreal Games next year.

Diane Jones again grabbed the headlines at the Canadian National Indoor Championships held in Edmonton on February 28 and March 1. Jones bettered the world indoor pentathlon mark (with 50mH) as she scored 4540 points off her marks of 7.15 for the hurdles, 50'8% in the shot, 5'8% in the high jump, 19'10% in the long jump and 26.1 for the 200m....The next day she came back to win the long jump at 20'5 and take the hurdles in 7.09. She picked up a bronze in the shot, but increased her best to 51'0% ... Other National Championship results:

50m, 1-Marjorie Bailey 6.18, 2-Patti Loverock 6.23; 1500, 1-Abby Hoffman 4:23.5...4-Glenda Reiser 4:30.1; 400, 1-Joyce Yakubowich 55.49, 2-Marg MacGowan 55.46...5-Brenda Walsh 56.5; HJ, 1-Julie White 6'0%, 2-Debbie Brill5'11¼ 3-Louise Walker 5'11¼; 200, 1-Joanne McTaggart 24.29...3-Brenda Walsh 25.32; 800, 1-Abby Hoffman 2:05.7, 2-Joan Wenzel 2:06.1; 3000, Debbie Mitchell 9:40.6; SP, Lucette Moreau 51'24.

AUSTRALIAN NEWS from Bernie Cecins


Brisbane, Australia, March 6/9:-Pentathlon, Erica Nixon (15.0/ 5'4%/31'10/20'1%/25.4) 3941, 2-Sue Scott 3833. Second day: 100m, 1-Robertson 11.5, 2-Jordan 11.8; 400m, 1-Rendina 53.6, 2-Bethanie Nail 53.7, 3-Judy Canty 54.4. Rendina had to work hard to beat Nail (18) by the smallest of margins. In an equa;;y tight finish, Cook beat Lazaralis in 4:26.6 - for both runners in the 1500. 3000m, Cook 10:07.0; 200mH, Gaye Dell 26.7; LJ, Erica Nixon 20'54; SP, Laurean 45'10%. Juniors: 800m, Jane Gray 2:08.8; HJ, Debbie McCawley and Chris Annison 5'5%. Third Day: 200m, Robwrtson 23.3; In the 800m, Rendina let the 20 year-old West Australian PE teacher, Phyllis Lazarakis, (who is trained by former national middle distance champion Peter Watson), to set the pace for all but the last 100m when she went to the front. In view of her limited training and the second-class track, the winning time of 2:05.1 was good. Lazarakis, the find of the meet, was a good second in 2:06.0 from Angel a Cook 2:07.2. HJ, Parks 5'8%; DT, Anna Laurens 160'7, Denise Ashford 158'0; JT, Chris Hunt beat Petra Rivers with 174'4. Juniors: 400m, Helen Cregan 55.6; 1500m, Sue Garrity 4:31.5; JT, Pauline Matthews 157'8.

PHILIPPINE NATIONAL GAMES

Cagayan de Oro City, Philippines, March 11-15: <u>100/200/400</u>, C. Casibang 12.5/25.3/58.5; <u>800</u>, C. Linogao 2:18.7; <u>1500</u>, A. Casay 4:59.9; <u>100mH</u>, N. Lusterio 15.3; <u>200mH</u>, J. Mallorca 29.3; <u>HJ</u>, D. Orquillo 5'24; <u>LJ</u>, L. Alam 16'11½; <u>SP</u>, Casibang 39'34; <u>DT</u>, T. Torralba 125'4; <u>JT</u>, E. Lavandia 141'6.

ENGLAND INDOOR CHAMPIONSHIPS

Winners at the English Indoor Championships were: 60m, Andrea Lynch 7.30; 400m, Verona Elder 53.5; 800m, Barrett 2:11. 5; 3000m, Haskett 9:40.2; 1500m, Mary Stewart 4:21.0; 60mH, Boothe 8.54; HJ, Ruth Few 5'10%; LJ, Jay 18'11%; SP, Brenda Bedford 49'5%.



Singapore's CHEE SWEE LEE, Asian Games Champion at 400 meters. (Gladys Chai photo)

LETTER FROM MORRIS FEINSTEIN, NY

"I witnessed the '1975 Colgate Women's Games' held in Madison Square Garden, March 3, from 4:00-7:00 P.M. It was the culmination of a series of about half a dozen preliminaries held in various small arenas throughout the New York City area over a period of a few months. I went to one of these events - about 5000 youngsters ranging from the lower gradeschool to the college and open categories. Heats with ten and twelve kids, two events going at a time, starting guns popping every few seconds, and everything falling into place, from 10AM to 6PM. Really a sight for sore eyes. Finally, it all boiled down to a few hundred competitors in Madison Square Garden. There were four categories (age groups), each headed by a noted athlete: Willie Mays, Billie Jean King, Bill Bradley and Wyomia Tyus were the stars who led their groups in a mini-Olympic parade around the track and later presented the winners their rewards. Each participant received an award and the winner received \$500 scholarships toward their education. Everyone wore yellow sweat suits and suitable shirts provided by Colgate who also furnished all the awards and took over all the expenses, amounting to in the neighborhood of \$250,000. Wow! There were about 10000 people in attendance, no charge, and they were just as enthusiastic as the crowds at the big meets. I know because I attend them all.

"This whole thing was the brainchild of Fred Thompson with the financing and cooperation of the Colgate Company. He deserves recognition for this <u>super</u> effort. Fred should get an award as "Man of the Year" in Women's Track and Field.

"Here's hoping that in the near future you will be in a position to make the print larger (in your magazine) as I will be 70 soon!"

HIGH SCHOOL TRACK By RICH EDE

We're going to start out this month's column by wrapping up our cross country report with a pair of meets from New York. The Western Sullivan League meet on October 29 presaged the Section 9 meet (southeastern NY) as <u>Tri-Valley HS</u> edged <u>Livingston Manor 31-39</u> with <u>Eldred</u> third with 54. The same order of finish prevailed in the Sectional meet (held over a 2.0m course at Bear Mountain State Park) with the scores 40-73-83 in the later race. Missy Stratton of Tri-Valley won both races decisively over teammate Cindy Sauchuk (12:34 to 13:10 in the Sectional). The two TV girls left the field behind in the League meet but Diane Halpin (<u>MY</u>) ran only four seconds behind Sauchuk in the Section meet. An interesting note is that the three WSL schools were the smallest of the top eight finishers yet pulled down 1-2 3.

One additional note to add to our report on the Oregon Xcountry meet (December issue) is the distance (omitted from the result sheet) was 2.0 miles. The Oregon coaches association is seriously considering going to 3000 meters in 1975.

Moving back indoors, we have some outstanding results to report. First from Massachusetts, the first Eastern Massachusetts Girls' T&F Championships were held February 17 in Falmouth on a 12 lap flat track (no spikes). Winning marks were as follows: SP, Donna Moquin (Framingham North) 35'4%; HJ, Vickie Smith (<u>Wayland</u>) 5'3%; 50, Les Ventura (<u>Dartmouth</u>) 6.1; 50yH (33"), Michelle Dufresne (Falmouth) 7.3; 220, Debbie Patterson (Arlington) 28.0; 440, Connie O'Brinet (Danvers) 63.2; 880, Cheryl Amsler (Somerville) 2:23.5; Mile, Cheryl Cavaretta (Billerica) 5:29.4; 4x146 relay, Salem HS 1:16.9; MileR, Fal-mouth 4:16.1. That Falmouth mile relay team (Hennemuth 57.8, Forman 58.4, Robinson 59.5, Dufresne 60.7) ran 3:56.6 on a 220y flat track at the US Coast Guard Academy on February 23 and made the final in the National AAU Indoor Championships with 4:01.2. They're going to be a team to reckon with. Tn open competition, several other Massachusetts HS girls have distinguished themselves. At the University of Rhode Island on February 7, Forman ran a 2:14.5 880 to beat Jan Merrill (2:15.3), Hennemuth clocked a 59.7 440, and Ventura ran three 6.1 50's. Two days later at West Point, Forman clocked a 1:23.7 600 and Ventura clocked two 7.1 60's and a 37.5 300. In the Coast Guard Academy meet, the Massachusetts cross country champ, Debbie Mueller (Bellingham) ran 5:11.0 in the mile to top Marine Buckley (<u>Cohasset</u>) and Maggie McNiff (<u>Fenwick-</u> <u>Peabody</u>) with 5:17.0 and 5:19.8 respectively. Ventura ran a 7.0 60 and 27.7 furlong.

In New York, the Third Annual Westchester T&F Coaches Association Frosh-Soph Indoor Championships (now THAT'S a title!) was held February 25. This is a combined boys-girls meet. Outstanding performers were Robin Gilmore-Barnes (<u>Dobbs Ferry</u>) and Sylvia Blocker (<u>Mt. Vernon</u>). Gilmore-Barnes doubled the mile (5:41.2) and 1000 (3:03.1), both shattering meet records. Blocker ran 39.8 (300y), well under both meet and fieldhouse records, and anchored her team's winning 880y relay (2:05.1). Getting the baton 8 yards back, she built up an 8 yard margin. Stephanie Becker (<u>Mamaroneck</u>), only a freshman, shattered the meet 600 record in 1:39.8 and ran the third leg on her team's 880 relay to build up the lead over Mt. Vernon.

<u>Woodbine HS</u> won the Iowa State Indoor Championship despite having to train on the streets due to 18" of snow on their track, (a condition foreign to Californians) with 66 points to <u>Washington's</u> 34% and <u>Ames</u> 34. Debbie Esser starred for the winners by taking the one lap race (146y) in 18.15, 300 in 39.3, hurdles (4 flights, 30") in 7.59 and anchoring the 8 lap relay (2:37.8). Woodbine was second in the mile relay, won by <u>North HS</u> of West Union in 4:23.88. Sue Deppe (<u>Ames</u>) ran a 2:24.57/5:32.22 880/mile double win and Caren Horstmeyer (<u>Woodbine</u>) took the 440 in 63.62. Erin Eggers (<u>Gilbert</u>) won the 4K shot with a toss of 38'4%. Over 1500 competitors participated in the meet which was held at Drake University Fieldhouse.

The 5th Annual D.C. Girls Invitational Indoor Meet also produced some outstanding performances. Sophomore Lelani Kelley (<u>Coolidge</u>) smashed meet records in winning the 880 and mile in 2:24.9 and 5:16.2. The mile time was not as good as her 5:03 run earlier this year. Sheila Ingram (<u>Coolidge</u>) took the 220/ 440 double (26.4/61.4) despite a heavily taped leg (she has a 55.2 indoor to her credit already this year.) <u>Gar-Field's</u> Paula Girvan was a versatile performer taking the 70H (10.0 in semis), second in the HJ (5'2) and 3rd in the 220 (27.0). The HJ winner was Toni Jones (<u>McKinley</u>) who soared 5'6. The 70 was hotly contested as five runners equalled the meet record of 8.5 with Gloria McRae (<u>Wilson</u>) getting the nod over Debbie Jackson (<u>Eastern</u>). LaRoya Huff of <u>Rabaut Jr. HS</u> was an impressive 14-year old, clocking 8.0 for the 70 and 25.9 in the



FALMOUTH High School mile relay team who ran 3:56.6 this year and placed fourth in the National AAU Championships. (Left to right, Tammy Hennemuth 57.8, Michelle Dufresne 60.7, Nancy Robinson 59.5 and Johanna Forman 58.4.)

220. Coolidge easily won the team title over Gar-Field and Bethesda-Chevy Chase, 68-42-39.


Moving outdoors, we have the results of the High School Division of the Houston Astro-Belles Relays held on the San Jacinto Jr. College tartan track. As is expected from Texas, some outstanding marks were recorded. Team champion Lanier (69%) got big points from Debra Melrose who won the 220 in 25.4 over Jan Kellum (Jersey Village) and Sheila St. Julien (Jones) both clocked in 26.5. Lanier's Michele Wilkins took the 60 (7.2) and teamed with Melrose, Ruby Seguna and J. Steward to win the mile relay (4:08.5) by 0.2 over Worthing. Interestingly, Letitis Collins of Lanier, who ran 3rd in the 440 to Seguna's 4th, (61.3-61.4) did not even run the mile relay. Booker T. Washington's sprint corps seems to be something to behold. They won both 440 and 880 relays (49.8 and 1:48.6) without using Rose Stewart on either relay team. Stewart was 4m in the 60 (7.4) and 5m in the 100 (12.2). Lena Gibbs (BT Washington) won the 80yH in 10.9 and also did not run on the 440 relay team. She did, however, anchor the 880 team and mile relay (4m in 4:16.6). Julie Bergeron (St. Agnes) won the 100 into a 2.0 mph wind in 11.4 over Wilkins' 11.6. Renalda England (Madison) won the 440 in 58.1 over Wilma Harris (Worthing) in 59.7. The 880 yard DASH was won by Laurie Davis of Memorial (2:20.8) with Carol Sheffield (New Braunfels) second in 2:23.0 and Susan Abernathy (Sterling) third in 2:26.4. In the field, Vivian White (Abilene) hurdled the discus

In the field, Vivian White (Abilene) hurdled the discus 121'2, Louise Ritter (Red Oak) high jumped 5'6 by herself (second was 4'9) and Carolyn Walker (Sterling) won the shot with a toss of 25'5. Sandie Lambert (Clear Lake) won the long jump at 16'4% as Debra Melrose of Lanier won the triple jump at 36'4.

From Sweden, we have the results of the Swedish School Championships. These are conducted in age divisions, (girls born in 1956-57 and born in 1958 or later). Top marks are as follows: 100m, Malin Michaelsson 11.9, Lena Karlsson 11.9, Lena Moller 12.0; 400m, Helena Sellergren 57.1, Maria Noring 57.5, Maud Engbo 58.2; 100mH, Brigitta Andersson 14.8 (record), Eva Gothberg 14.9, Lena Dejmendahl 15 0, Lena Johnsson 15.0; 400m Relay, Rudbecksskolan Sollentuna 48.7 (record); HJ, Ann-Katrin Wiberg 5'4; LJ, Kerstin Olausson 18'10, Britt-Marie Olsson 18' 2½; SP, Liz Brandeborn 39'10¾; DT, Gunnevi Magnusson 124'8. (Ed. Note:-What's this? High school girls throwing the DISCUS and the JAVELIN. Horrors! And running 100m hurdles? Impossible! And the 4 kilo shot? They're too young for those things)

Results seem to get here from California more slowly than from across the country, but we do have some individual marks for you. The Moore sisters of <u>Royal</u> are at it again as Bar-bara won the 100 (11.8) and 440 (63.5) and Karen took the 880 in 2:29.4. Lugo of Royal won the mile in 5:46.2. Julie Lendl of Royal served notice in her first meet by high jumping 5'24 with only basketball workouts for training. Second in that meet was Claremont's Jenny Stary who later jumped 5'l to win the Coachella Relays crown. Claremont won all three relays contested in the latter meet (440, 880 medley, mile) on the grass track, (high winds blow anything else away) to claim the team title. Lee, of host <u>Coachella Valley</u>, won the shot in that meet with a put of 33'8%. From the San Antonio League results, Claremont's Staci Johnson has wind-aided 11.5 and 26.2 marks, (the latter coming from a kneeling start as she missed the 'set' command). Chaffey's Janice Mulcock has clocked a 64.0 quarter while Chino's Pam Hofstra has a 2:30.9 880 to her credit. Chino's Sherri Morris has soloed 5'l and Chaff-

THE COMPLETE RUNNER



At last—a complete, all-inclusive book on running, for runners, by runners. *The Complete Runner* is a vast storehouse of information for every runner—from the fitness jogger to the top-class competitor. A work runners of every age group and ability level *must* have.

Running training and conditioning have changed greatly in just the past few years, as new research findings, wider participation, and more and more amazing performances combine to bring more attention to the sport. This book gathers all the data, all the practical advice gleaned from the experience of seasoned runners and well-known authorities, in one comprehensive, invaluable work that every runner and coach will want to read and refer to.

Every aspect of running is covered, with contributions by such knowledgeable observers as Dr. George Sheehan, Hal Higdon, Brooks Johnson, and the staff of Runner's World. Sections include:

Competition •

Psychology •

Treatment and • Prevention of Injuries

- Nutrition and diet •
- Philosophy
- Exercises and conditioning
- Physiology
- Training
- · And much more

For the one basic guidebook to answer all your questions and problems about running, turn to The Complete Runner. It will become the most-used and most useful book in your running library.

398 pages. Hard cover.

Dozens of photographs.

\$10.95 + .50¢ postage. Calif. residents add 6% tax.

Order from WTFW, PO Box 371, Claremont, Ca. 91711

HIGH SCHOOL TRACK (Continued)

ey's Tanya Bowie leads area long jumpers with a leap of 16'0. On the coast, Costa Mesa's Erin Gallagher has a 5:43.3 solo mile to her credit.

Now some bits and pieces of miscellaneous information: Who's Who in Oregon High School Track & Field, edited by Roger Shaffer, once again sets a standard the rest of the country could attempt to emulate. The cover phot is, appropriately, Joni Huntley, and the information is as complete as ever for both boys and girls. Roger also advises us that all three Oregon State Championship meets will be co-ed this year, (only the Class A meet has been so in the past). Joe Smetanka (Dominican HS, Detroit) would like to hear from any schools in Ohio, Indiana, Illinois, Pennsylvania and Missouri interested in a dual meet. California Interscholastic Federation has made a significant step forward in sanctioning the Claremont Invitational which will include the standard international events except the javelin, (State law prohibits high school athletes from throwing it on a high school campus and that rule is evidently being extended to the college facility where this meet will be held). Finally, from Marilyn Krause, we have word that the University of Houston will be offering a limited number of grants-in-aid to potential women athletes in track and field. Special emphasis is being placed on middle distances. Nancy Norvell Laird will hadnle the middle distance runners.

Now a personal appeal. In order to present some statistics regarding the relative safety of various track and field events, I would appreciate any statistics anyone might have regarding the number and severity of injuries caused by being struck by the three throwing implements (shot, discus, javelin). Any stats, no matter how limited, will be appreciated. Write Rich Ede, 627 N. Indian Hill Blvd, Claremont, California, 91711.

The 1975 World Marathon Championships scheduled for Germany, has been cancelled. Therefore, the "Trails End Marathon" scheduled for February 22 at Seaside, Oregon, is not a qualifying race for the World Championships.

WOMEN'S TRACK CLASSIC

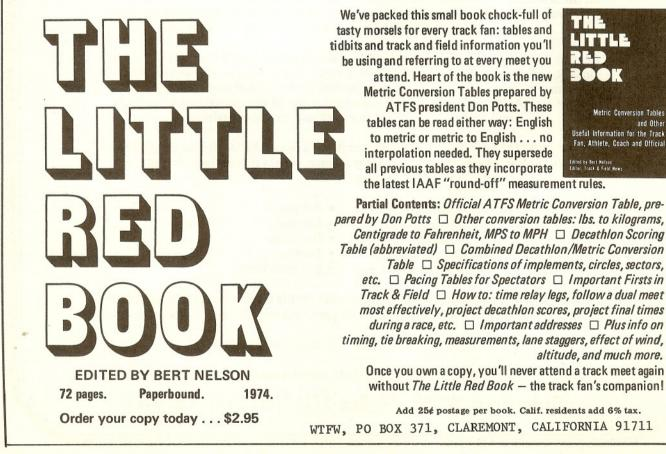
SCARBOROUGH CENTRAL LIONS WOMEN'S TRACK CLASSIC Compete against some of the best female athletes in Canada, plus many from Michigan, Ohio and New York.....Age Groups: Bantam, Midget, Juvenille and Open For information and entry forms contact Meet Director Frank Mann, 5 Martorino Drive, Scarborough, Ontario, Canada, M1K 2J1. Phone: 416 261-0387. SATURDAY JUNE 21 1975

KALEIDOSCOPE (Continued)


ready this year Watch out for the Ohio TC in a year or two as Harry McKnight is developing another powerhouse with a fine group of young runners Annelie Ehrhardt was not aware she had broken the world record for the 50y hurdles at Toronto until she was receiving her award

Italy has 58 SPECIALIST Sports Injury Clinics. How many does the USA have?.... The East Germans originally wanted to come to the USA, but had visa problems. Ehrhardt said, "I have a lot of competition in the GDR. It is not necessary to go to the United States."....Francie Larrieu has predicted the 1500 mark will go under four minutes this year....Second Annual Miami-Dade Invitational will be held July 12/13. Contact Eli Gagich, 10852 N. Kendall Dr, #212, Miami, Florida, 33176

1975 Collegiate Championships are set for Oregon State University, Corvallis, May 17. Contact Pat Ingram, PE Dept, Oregon State University, 97331....Add names I like: Zsa Zsa Ziegler of the New Image TC The Mt. Lebanon TC is now the Western Pennsylvania TC....German marathoner Krista Koffersalger is now Krista Vahlensieck ...



attend. Heart of the book is the new Metric Conversion Tables prepared by ATFS president Don Potts. These tables can be read either way: English to metric or metric to English . . . no interpolation needed. They supersede all previous tables as they incorporate



during a race, etc.
Important addresses
Plus info on timing, tie breaking, measurements, lane staggers, effect of wind, altitude, and much more. Once you own a copy, you'll never attend a track meet again without The Little Red Book – the track fan's companion!

Add 25¢ postage per book. Calif. residents add 6% tax. WTFW, PO BOX 371, CLAREMONT, CALIFORNIA 91711

KALEIDOSCOPE

If your name is Lynn(e), try the javelin. To date our best outdoor marks include Lynn Cannon 182'9, Lynn Polk 147'9 and Lynne Van Benthem 135'7 More than 10000 spectators watched the World Cross Country Championships in Morocco.....14-year old Julie White of Canada high jumped 6'0% on February 8 Whatever happened to Orien Brown, Mable Fergerson, Jackie Thompson, Kim Attlesey, Desiree Gronwald and the Laura Scudder Chipettes? And the Angels Track team?....How's this for a switch? The SPAAAU MEN's T&F Committee contacted the women's committee and asked permission to join with them in their District Championships. And it will become a reality at UCLA on June 7/8 John Cramer reports on the half marathon at Guatamala City. Women's winner was Eleoreora Rodriguz of El Salvador in 1:30:25....Add names I like: Sara Ripp of UW-Madison International Pre-Olympic meets have been set for this summer. July 25-27 in Montreal. Teams from Greece, Poland, East and West Germany, Finland, Denmark, Bulgaria, Yugoslavia, Great Britain, France, Sweden, Belgium and the United States have already accepted

The Pan-American Games trials will be held at UCLA near the end of August. Sorry, no 3000 or 400mH. Qualifying standards are: 11.6, 24.4, 55.2, 2:10.9, 4:30.0, 14.2, 5'8, 19'2, 47'0, 150', 160' 3500.....1978 Commonwealth Games have been awarded to Edmonton, Canada First-ever match between Japan and China will be staged in Tokyo on October 12 The USA has announced it will take a team to China for a series of meets in late May. Team to be chosen from indoor championships and "other criterea" - meaning the Committee will take whomever they want Poland named its Top Ten athletes for the 1974 season. And that list points out the difference between the European athletes and the US athletes. The AVERAGE age of the top ten is 26 years 3 months. Number 1 (Szewinska) is 29, Number 2 (Nowak) is 33, Number 3 (Katolik) is 26, Number 4 (Kacperczyk) is 27. Youngest is Grazyna Rabsztyn who is 23

Surely the greatest distance team ever assembled is now running under the colors of UCLA. Lynn Morin has run 4:52.8 and 10:39.6 this year - and she is Number 5. Others include Francie Larrieu (world records in mile and two mile), Julie Brown (4:38.8 and 10:15.7), Kate Keyes (4:47.9 and 10:16.8), Linda Heinmiller (4:48.5 and 10:36.4) plus Clare Choate with 10:11.8 last year but injured this indoor season Last October we ordered some vitamins from Specialty Sports in Texas. This is to warn you, Specialty Sports has purloined almost \$90 of our money and has failed to deliver the requested merchandise in spite of three personal long distance calls and many letters. "Specialty Sports" advertises in several of the other track publications, but don't believe them. They will absconed with your money 'Tis said Mary Decker is back home and back in training.....Becky Kamps won her school award for "Most Valuable Runner" at Hamilton Junior HS while competing on an all-male team An International Students Athletics Meeting will be held in Italy from September 17 to 21.... The 1975 World Student Games scheduled for Belgrade have been cancelled - rumors abound concerning a new site, but nothing definite as of this writing

England's Joyce Smith will make an attempt to break Ludmila Bragina's world 3000m record on June 14 Haig and Haig announced the creation of a Five Star "Woman Athlete of the Year" award to be presented annually to the world's top female athlete, amateur and pro, American or foreign. The winner, if a professional, will earn a cash award of \$10000 and a sterling silver trophy designed by Tiffany. If the winner is an amateur, the prize money will be given to a char-ity of her choice (WTFW?) Among top candidates are Francie Larrieu, Chris Evert, Evonne Goolagong....Irena Szewinska says she will run the 400 at Montreal....Abby Hoffman, long an 800 world class runner, has moved up to the 1500 in earnest and ran a 4:13.3 indoors at Toronto on February 22.... The first Asia-Africa dual meet has been scheduled in Algeria July 5/6Hopefully, the first T&F World Championship will be held in Dusseldorf, West Germany, in 1979. That city is planning on making a bid for such an event

The French government has adopted a policy whereby leading athletes will be paid to train for top competition. The Vice Minister of Youth and Sports said, "Athletes who desire, and are able, to pursue an athletic career at the highest level will be taken over by the state and completely supported by the state. They will be supported for a period of two years so they will be able to prepare without other worries.".... The Republic of China has appropriated nearly three-quarters of a million dollars to prepare its athletes for Montreal ...

.. The Finnish Olympic Committee has included in its 1975 budget the allotment of about \$120,000 to be paid in cash to 85 sportsmen expected to keep their country's honor high in the Olympics Larrieu's splits in her 4:29.0 mile in Toronto were 64.1-2:11.5-3:19.8 and 1500m at 4:09.0....Jack Griffin, Frederick TFC, will be the head coach of the US team to meet the Russians and assorted others this summer

Janine Giliberti of Miami won the women's 10,000m in Miami on February 16 with a clocking of 47:31 The "L'Quipe' and 'Athletisme' award of "Le Coq Sportif" is one of the most sought-after of all awards. Not only do they award a nice gold medal, but the recipient is flown to Paris to receive the medal and is treated like a King (or Queen). This year's voting was the closest in history with Rick Wohlhuter winning with 107 points, Bayi next with 105 and Irena Szewinska third with 103. Only one female has ever won this coveted award, Chi Cheng in 1970. (Paris was nice that spring)....Steve Wenerstrom points out a "look-alike" pair - Riita Salin and Clare Choate Dana Collins, Salem TC, had four personal bests in her pentathlon competition at Pocatello with her long jump the only non-improvement and that by just three inches. Dana, who took part in her first pentathlon just 8 months ago, has improved 878 points since then Peri Jude Radecic has the only answer to the puzzle question concerning the 9-year old agegrouper who developed 6 years later - answer is Nadine BowersPaula Strack Gaston now back in Kettering with her husband and getting in good shape with a 5:09 to her credit al-

Continued on Page 22

US OUTDOOR MARKS TO 27 MARCH

100 Yards Dollie Fleetwood (SCC) 10.9 10.9 Charlene Branch (PV)

440 Yards 53.9* Robin Campbell (SITC) 55.5 Shirley Williams (PV) 55.7* Debra Sapenter (PV) 56.1 Jarvis Scott (PreTC) 56.5 Yolanda Rich (LBC) 880 Yards 2:07.6* Robin Campbell (SITC) 2:10.3 Julie Brown (UCLA) 2:11.9 Ruth Kleinsasser (Red) One Mile 4:44.8 Cyndy Poor (SJC) 4:51.1 Kathy Gibbons (GG) Kate Keyes (UCLA) 4:52.3 Jackie Hansen (SFV) 4:52.4 4:52.8 Lynn Morin (UCLA) 4:57.7 4:57.7 Lee Chiu-Shia (Red) Becky Wolfinbarger (SCC) 4:58.0 Maria Stearns (LATC) Two Miles 10:07.0 Judy Graham (SJC) 10:15.7 Julie Brown (UCLA) 10:28.5 Kate Keyes (UCLA) 10:36.4 Linda Heinmiller (UCLA) 10:38.2 Debbie Heald (LMM) 10:39.6 Lynn Morin (UCLA)

Three Miles 16:04.0 Judy Graham (SJC)

Mile Walk 7:24.7 Sue Brodock (RRR) 7:45.5 Linda Brodock (RRR) 7:57.5 Cynthia Johnson (BA)

8:01.0 Terri Teagarden (BA) 100m Hurdles

- 13.76 Pat Van Wolvelaere (WWW)
- 14.4 Andrea Bruce (PV)
- Mitzi McMillin (UCol) 14.6
- 14.7 Mary Ayers (PV) Janice Lester (LBC)

400m Hurdles

- 61.5 Patty Cape (LBC) 63.1
- Andrea Bruce (PV) 63.2 Clydine Crowder (UCLA)
- Mary Ayers (PV)
- 63.9 64.2 Dannette Wilson (BC)
- 64.6 Linda Wright (GG)

High Jump 6'2% Joni Huntley (OreTC) 5'7 Cindy Mitchell (CW) Long Jump 21'0 Martha Watson (LITC) 19'21/2 Jodi Anderson (PreTC) Shot Put 48'11 Linda Langford (MDYF) 48.4 Emily Dole (LITC) 46'5 Cel Rutledge (ML) 4310 Vera Peco (LBC) 41'6 Olga Aranda (TWU) Discus Throw 159'10 Monette Driscoll(LA) 154'5 Terri Sabol (LATC) 138'll Olga Aranda (TWU) Javelin Throw 198'5 Kathy Schmidt (LATC) 18219 Lynn Cannon (Un) 15410 Marilyn White (Mesa) 15310 Connie Gasson (LATC) 149'0 Kelly Fuiks (CW) 147'9 Lynn Polk (Mesa TC) 140'9 Lisa Van Benthem(Un) 4x110 Relay 46.4 Prairie View 48.6 UCLA Long Beach Comets 48.7 Cactus Wrens 48.8 Lakewood International 4x220 Relay 1:42.8 Lakewood Inter. 1:44.2 LB Comets 4x440 Relay 3:53.9 LB Comets 3:54.7 Duke City Dashers 4x880 Relay 9:46.6 SC Cheetahs Distance Medley Relay 11:47.8 UCLA 880y Medley Relay 1:46.1 Prairie View 1:47.7 Cactus Wrens Los Angeles TC 1:48.0 UCLA LB Comets



2

USA

Valley Track & Field 1717 S. Chestnut Ave. Fresno, Calif. 93702

PC

The second s

An important way that adidas takes care of the fitness and health of allathletes:

SL 76 – a new fabulous training shoe developed in consultation with sports physicians. Because of the outstanding orthopaedic features they are a must for all long distance runners and for physical training. Truly, all the latest technical advantages are built into the model SL 76. © S S S 0 More information

available at your next sporting goods dealer or write to : Libco 1 Silver Court Springfield, N. J. 07081 U.S.A. (201) 379-1630 Clossco, Inc. 2200 Martin Avenue P.O. Box 299 Santa Clara, Ca. 95050 (408) 246-8350 Vanco 5133 W. Grand River Ave. P.O. Box 870 Lansing, Michigan 48901 (517) 485-1726 Hughesco, Inc. 2830 Merrell Road Dallas, Texas 75229 (214) 358-4291 adidas (Canada) Ltd. 550 Oakdale Road Downsview, Ontario M3N 106 (416) 742-3872-6