WOMEN'S TRACK & FIELD WORLD

Vol. 17, No. 5

May 1984

\$1.50

DONNA **CURTIS** (USC)

The only publication in the world devoted exclusively to Women's Track & Field

Track & Field World



VINCE REEL Editor & Publisher

RICH EDE High School Editor (714) 624-1484

JANE STARY Advertising Director (714) 624-5955

PHOTOGRAPHERS: Jeff Johnson, Bill Leung, Jr., Cindy Collins, Dodie Bump. Victor Sailer, Tony Duffy (England), Mike Bailey (Canada), Gladys Chai (Far East).

CORRESPONDENTS: SOUTH AMERICA -Gerardo Bonhoff; AUSTRALIA - Bernie Cecins; BELGIUM - Nic Lemmons; CANADA -Lyle Sanderson, Ted Radcliffe; DENMARK -Palle Lassen; CZECHOSLOVAKIA - Alfred Janecky, Milan Skocovsky; FINLAND - Torsten Lindquist; FRANCE - Andre Alberty; EAST GERMANY - Ernst Elert, Wolfgang Gitter; AFRICA - Yves Pinaud; WEST GER-MANY - Heinz Cavalier, Max Heilrath, Fritz Steinmetz; ASIA - Rolf Von Der Laage; GREECE - Matthew Artavans: ENGLAND -Andrew Huxtable, Mel Watman; HOLLAND J' Koumans; HUNGARY - Gabriel Szabo; ICELAND - Oren Eidson; ISRAEL - Abraham Green; ITALY - Luigi Mengoni; JAPAN -Atsushi Hoshino, Wakaki Maeda; MALAYSIA -Gurbaksh Singh Kler: PHILIPPINES - Sy Yinchow; PUERTO RICO - Fernando Rodil; NORWAY - Erik Aarset. Einar Otto Oren; RUMANIA - Niculae Marasescu; SOUTH AF-RICA - Gert Le Roux; SPAIN - Alfonso Posada Sanchez, Jose Corominas; SWEDEN -Owe Froberg; TURKEY - Turhan Goker; USSR - Anatoli Kashcheyev, Ilya Lokshin, Vladimir Otkalenko: WEST INDIES - Richard Ashenheim; YUGOSLAVIA - Leo Lang; USA - Lester B' Hansen and 1423 SID's.

WOMEN'S TRACK & FIELD WORLD is mailed third class bulk rate and is not forwardable. When you move please let us know at least 4 weeks in advance if possible.



Cover photo by Bill Leung, Jr.



Visited Disneyland recently. An ordinary day with about 12000 to 15000 "guests". And decided to use this assembledge of persons to see if there were more "pretty" faces in the general public than in athletics. Of course, this can not be classified as an 'official' experiment, but my experience along this line makes me well qualified.

The results? I saw two of what I would classify as "pretty" girls during the day. The other 14998 were below that classification. More than 80% of those over 30 were fat. I don't mean just overweight. They were fat. And more than half of those under 30 were likewise. ('Guests' under 15 were not included). Of those who wore shorts, only four were what I would call the 'type' to wear shorts. And none of the four were in the 'pretty' catagory.

What I am trying to say is the public expects EVERY female trackster to look pretty and look good in shorts - always. Impossible. But the tracksters certainly outclass the general public who make all the noise. Would that those chubby ones in shorts could see themselves from the rear as I did. Yuch! Let's hear it for our female athletes!

MERLENE, MERLENE

Can't blame Gremlins this time for spelling Merlene Ottey's name (on the cover, yet) Marlene. This time the foul deed has been traced to a printer's "helper" who "corrected" my spelling of Merlene to Marlene. After almost 22000 copies have been printed - and mailed - what can you do. Except apologize to Merlene and hope, with her, that it's the last time she will be called 'Marlene'.

NIPPED IN THE BUDD

Well, the problems of South Africa's Zola Budd are solved. Or are they?

Zola, the world's best at 5000 and the junior wolrd's best at 1500 and 3000, moved with her family to England where she has been granted English citizenship. As a British citizen, she is eligible to represent Great Britain at the Olympics.

Now we may find out who is REALLY prejudice.

Making a move of an entire family from a home lived it for decades - that's not an easy decision to make. Surely Zola's parents were thinking of their daughter's desires when the decision was made. I can't see how the family made the move without some sort of assurance from officials in England that all would be well.

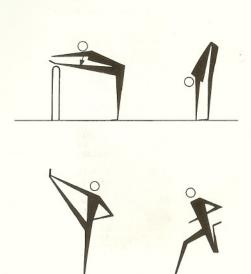
However, that is not the case. Several pompous sounding government types have condemned the move and vow to keep Zola off the British team. Since the move by the Budds was financed by a London paper, the other publications, of course, take pot shots at the idea, none of whom seem to give a thought to Zola and her family who have made quite a sacrifice already with the move. Some papers have gotten 1500/3000 athletes to say "Zola, go home".

Politics is the name of the game. Britain is already threatened with being expelled from the Commonwealth Games Federation if Budd is allowed to run for them. Great balls of fire. Great Britain IS the Commonwealth.

Who does the loudest complaining? African nations - of which there seems to be 5000 now that the continent has been divided up so often. I remember sitting in IAAF meetings where African nations voted against the fiberglass pole and voted against automatic timing and anything and everything else that is new. Now they have a nice kick-boy in South Africa and they're pumping the world for all their worth.

Who can agree with South Africa's apartheid policies? No one. But what does that have to do with sport, Because the British rugby teams is playing against South Africa's rugby team, track athletes from Britain may be made to suffer. Ridiculous. If we asked the man (or woman) on the street in the USA if they approve of the Soviet Union's policies, nearly all would say 'no'. And if we asked people on the street in Africa the same question the answer would still be 'no', But do we kick the USSR out of the Olympics because we don't agree with them. No. It's all in the way it comes out. Why is it you can kid a Scotchman about being tight with money and everyone laughs, but if you make a remark about a Jew being tight with money, you are at once labled "anti-semitic". Strange world,

Just to end things on the proper note, Zola did run her first race in Britain, a 3000, and won by 43 seconds in Olympic qualifying time. Viva, Zola. Sock it to 'em.



INDOOR WRAPUP

EUROPEAN CHAMPIONSHIPS

Goteberg, Sweden, March 3/4: The Europeans staged their Annual Indoor Championships and in spite of numerous non-entries as athletes aim for the Olympics, managed to turn in some fine performances.

Although no scores were kept, the Czechs dominated the meet with wins in the 200 (Kratochvilova), the 400 (Kocembova) and the 800 (Matejkovicova) on the track and the shot (Fibingerova) in the field. Fibingerova, now 34, won her seventh European Indoor shot title, most ever by a woman and equalling the men's mark set by Valeriy Borzov.

Poland's Lucyna Kalek won the 60m hurdles and became the seventh gold medal winner in this event for her country.

Fita Lovin, Romania, captured the 1500 in spite of her 33 years. Lovin sped through quarters in 64.48-2:12.86-3:21.20 on her way

As fast as Lovin ran, the 3000 runners took the opposite tack with the first 800 in a very slow 2:36! This, of course, set things up for lanky Brigitte Kraus, second behind Decker at the World Championships last summer, and she won her third European title in 9:12.07. Talk about prolific, Kraus has won 51 national titles over the past 13 years of running.

In the high jump, seven jumpers were still in the competition with the bar at 6'4%! Ulrike Meyfarth finally won it on fewer misses at that height while Maryse Ewanje-Epee (France) and Danuta Bulkowska (Poland) were also over that

The three running Czechs turned in good marks. Kratochvilova's 200 clocking was 23.02 while the 800 winner, Matejkovicova. had 1:59.52. But it was Tatyana Kocembova who had the meet's best performance with her 49.97 win in the 400. Kocembova's margin of victory was the largest ever in a major championship with runner-up Erika Rossi (Italy) timed in 52.37.

England came through with a couple of surprize winners in Beverly Kinch who took the 60m dash and Sue Hearnshaw who won the long jump .

60m, 1-Bev Kinch (GB) 7.16, 2-Anelia Nuneva (Bul) 7.23, 3-Nellje Cooman (Hol) 7.23, 4-Jayne Christian (GB) 7.30 (7.26h), 200, 1-Jarmila Kratochvilova (Cz) 23.02, 2-

Marie-Christine Cazler (Fra) 23.68, Antonova (SU) 23.80, 4-Eis Vader (Hoi) did

not run. 400, 1-Tatyana Kocembova (Cze) 49.97, 2-

400, 1-14lyana Kocemboya (Cze) 49,97, 2 Erjka Rossi (Ita) 52,37, 3-Rosiza Stamenova (Bul) 52,41, 4-Berg (Bel) 53,41 (53,18s). 800, 1-Milena Matejkovicova (Cze) 1:59,52, 2-Doina Meljnte (Rom) 1:59,81, 3-Cristiana Cojocaru (Rom) 2:01,24, 4-McCabe (Swe) 2:02.88.

1-Fita Lovin (Rom) 4:10.03, 2-Elly Van JHulst (Hol) 4:11.09, 3-Sandra Gasser (Swi) 4:11.70, 4-Gospodinova (Bul) 4:11.79, 5-Palle (Spa) 4:15.88, 6-Gerdes (FRG) 4:16. 34, 7-Radu (Rom) 4:20.84, 8-Gabrielle Dorio (Ira) 4:23.76 (4:19.03h).

3000, 1-Brigitte Kraus (FRG) 9:12.07, 2-Tatyana Pozdnyakova (SU) 9:15.04, 3-Ivana Kelinova (Cze) 9:15.71, 4-Schaffer (FRG) 9:16.61, 5-Agnes Possamai (Ita) 9:17.90, 6-Wahlin (Swe) 9:26.80.

60mH, 1-Lucyna Kalek (Pol) 7.96 (7.94h), 2-Vera Akimova (SU) 7.99, 3-Yordanka Don-



Great Britain's BEV KINCH, surprise winner of the 60m dash.



Best performance at the European Championships was by Czechoslovakia's Tatyana Kocembova with her 49.79 clocking in the 400 meters

kova (Bul) 8.09, 4-Oker (FRG) 8.14 (8.09h). HJ, 1-Ulrike Meyfarth (FRG) 6'4³4, 2-Maryse Ewanje-Epee (Fra) 6'4³4, 3-Danuta Baulkowska (Pol) 6'4³4.

LJ, 1-Sue Hearnshaw (GB) 21'1134, 2-Eva Murkova (Cze) 21'6, 3-Stefania Lazzaroni (Ita) 19'111/2.

SP. 1-Helena Fibingerova (Cze) 66'834, 2-Claudia Losch (FRG) 66'4½, 3-Heidi Krieger (DDR) 66'2½, 4-Nini Abashidze (SU) 65'8½, 5-Loghin (Rom) 64'10, 6-Dittrich (DDR) 63'113/4.

GREAT SPRINTING IN CANADIAN CHAMPIONSHIPS

By Lyle Sanderson

Toronto, Canada, Feb. 25/26: Angela Bailey nipped Angella Taylor at the line in the 50 meters as both dipped under Taylor's Canadian record. Bailey's 6.16 second clocking is a personal best by a full tenth while Taylor's 6.19 is one one-hundredth under her old best.

Charmaine Crooks' 53.08 second 400m win dominated the 400 meters.

Karen Nelson was the only double winner of the Championship winning the 50m hurdles in 7.06 - just one one-hundredth ahead of Faye Blackwood. Nelson's 19'51/2 long jump win was, however, inferior to Jill Ross-Griffen's 19'9% heptathlon effort. Ross-Griffen improved her season's best score to 4407 points.

Veteran Nancy Rooks (3000m in 9:12.30), Debbie Brill (high jump at 6'4) and Rose Hauch (shot put at 52'9) won their specialties as did newcomers Sue Durrell (200 in 24. 35), Camille Cato (800m in 2:07.43) and Sandra Rettie (1500m in 4:24.2).

200, Susan Durrell 24.35; 400, 1-Charmaine Crooks 53.08, 2-Gwen Wall 54.86; 50m, 1-Angela Bajley 6.16, 20Angella Taylor 6.19,

3-Molly Killingbeck 6.44. 800, 1-Camille Cato 2:07.43, 2-Caroline Comeau 2:08.95; 1500, 1-Sandra Rettle 4:24. 02, 2-Carolyn Comeau 4:24.74, 3-Francine

Gendron 4:30.75. 3000, Nancy Rooks 9:12.30; 4x200, Manitoba OC 1:41.78; 50mH, 1-Karen Nelson 7.06, 2-Faye Blackwood 7.07...4-Cecilla Branch 7.32.

HJ, 1-Debbje Brjll 6'4, 2-Brjgette Rejd 5'11¹4....9-Djane Jones Konjhowski 5'7; LJ, Karen Nelson 19'5¹/₂; SP, 1-Rose Hauch 52'9.... 3-Dlane Jones Konihowski 44'0.



ANGELA BAILEY set a new Canadian record at the Canadian Championships when she won the 50 meters in 6.16 over Angella Taylor who ran 6.19 for second. (Claus Anderson photo).

OUTDOOR RESULTS

CSLB ALL COMERS

Long Beach, California, Feb. 18: Some good early season marks were turned out as Cal State Long Beach staged an All Comers affair.

Alice Brown zipped a 200 in 23.81, Laura DeSnoo was over 180' in the disc, Jackie Nelson farther than 164' with the spear and the Los Angeles Mercurettes whirled four laps in 3:44.50.

100, 1-Andralette GIII (CSB) 11.80, 2-Yo-landa Rich (Un) 12.00; 200, 1-Alice Brown (WCAC) 23.81, 2-Gwen Gardner (LAM) 24.34, 3-Jackje Joyner (WCAC) 24.51....10-Yolanda Rich (Un) 25.21.

400, 1-Clndy Cumbess (LAM) 55.23, 2-Laurel Haache (LAM) 55.76; 800, 1-Linda Goen (CW) 2:13.30, 2-Mwinga Sote (SCC)

2:14.93.

HJ/LJ, Shelley Fehrman (CSLB) 5'10/
18'6½; SP, 1-Ramona Pagel (SDI) 53'7¾, 2Laura DeSnoo (SDI) 49'0¼; DT, 1-DeSnoo
180'8, 2-Pagel 176'6, 3-Monica Wren (CP/P)

JT, Jackle Nelson (CP/P) 164'7.

LONG BEACH RELAYS

Long Beach, California, March 10: Lorna Griffin won the shot and disc and the Los Angeles Mercurettes sped 4x880 in 8:58.2 for the best performances at the Long Beach Relays, once THE opening meet of the year.

4x100/4x220, CSLB 48.7/1:44.3; 4x440/ DMed, USC 3:54.1/12:34.1

3000. Chris Bergeron (CA) 9:38,7; HJ, 1-Rena Wright (Dom Hilis) 5'8, 2-Kelli Arrivey (USC) 5'8; DT, 1-Lorna Griffin (AW) 194'8, 2-Francine Kaylor (Un) 163'2; SP, Griffin 52'3, 2-Anne McElroy (Un) 49'101/2, Klope (F)

NORTH CAROLINA TAC CHAMPIONSHIPS

March 17, (Site unknown): Four double winners emerged from the non-scoring North Carolina State TAC Championships. St. Augustine's provided Janette Porter (JT/SP) and Charlotte Bradley (LJ/100H), George Mason contributed Terri Dendy (100/200) and North Carolina State chipped in Yvonne Heinrich (HJ/

George Mason took six of the events with St. Augustine's close behind with five.

JT/SP, Janette Porter (St Aug) 138'7/ 42'6¾; DT, Katle Lichota (NCar) 148'11. TJ/HJ, Yvonne Heinrich (N Car St) 35'3½/ Janette Porter (St Aug) 138'7/

5'6; LJ/100H, Charlotte Bradley (St Aug) 18'1134/15.00.

18'114/15,00.

4x100, 1-George Mason 47.29, 2-St. Augustine's 47.55; 1500, 1-Kathy Ormsby (N Car St) 4:35.63, 2-Karol Dorsett (N Car) 4:38.66.

100/200, Terri Dendy (GM) 11.93/24,44;
400, Marcia Dunkley (St Aug) 56.50.

5000, Madlyn Morreale (N Car) 17:10.6; 4x400, George Mason 3:55.85.

HAYWARD UPSETS FRESNO

Sacramento, California, March 17: With every athlete coming through, Cal State Hayward scored an upset win over previously unbeaten Fresno State University and Sacramento State. The Pioneers tallied 79 points to 70 for the Bulldogs and 21 for Sacramento.

Hayward won nine individual events, but the clinchers came in the 1500 and 3000 where favored Renee Wycoff of Fresno was trounced in both races. Debbie Morris won the 1500 by 1.2 seconds and Kathy Koudela took the 3k by six for the big wins.

Diane Oswalt won her usual two events for Hayward, 43'81/2 in the shot and 174'3 in the disc. Fresno's Lacy Barnes gave the Pioneer thrower problems in the platter before losing with a throw of 166'9. Another double winner for Hayward was Rioanne Byrd who won both

1-Tami Sullivan (H) 12.1, Klope (F) 12.1; 200, Klope 25.0; 400, Klm Noyd (H) 56.1; 800, Chris Manning (H) 2:15.8. 1500, 1-Debble Morris (H) 4:41.7, 2-Renee

Wycoff (F) 4:42.9; 3000, 1-Kathy Koudela (H) 9:47.6, 2-Renee Wycoff (F) 9:53.3; 100H/400H, Rolanne Byrd (H) 14.1/64.0.

HJ, Tonya Mendonca (F) 5'8; LJ, Renee Jackson (F) 18'8; TJ, Ruth Lawinson (F)

SP, Djane Oswalt (H) 43'8½; DT, 1-Djane Oswalt (H) 174'3, 2-Lacy Barnes (F) 166'9, 3-Dentinger (Sac) 151'7; JT, Faye Roblin (F) 160'5. No relay results listed.

ANGELO STATE RELAYS

San Angelo, Texas, March 22: Good long and triple jumping marks were negated by the wind as Angelo State staged its Relay meet.

Angelo State's Carla Seldon won both the 200 and long jump, the latter with a leap of 21'0 even. Teammate Rhonda Herndon captured thetriple jump with the wind assistance at

DT/SP, Cee Williams (Tx Tech) 132'4/47'7; JT, Karin Lindqvist (AS) 138'1; 4x100, Angelo State (Stewart-Njemanze-Stewart-Brittain) 47,75.

1500, Paula Wiese (Tx/SA) 4:39.80; 100H, Clndy Stewart (AS) 14.04; 400, Kristin Gram

(Tx/SA) 56.64.

LJ, 1-Carla Seldon (AS) 21'0 (+2.91), 2-Barbro Sjoberg (AS) 20'3¼ (+1.91); 100, Sharlene Brittain (AS) 11.93 (+6.47); 200, Carla Seldon (AS) 24.5.

TJ, 1-Rhonda Herndon (AS) 39'7w, 2-Starlight Williams (AS) 38'11w,

CP/POMONA DOWNS CSLB

Long Beach, California, March 17: The winds of fortune in the track world change swiftly. A couple of season's ago, Cal State Long Beach was one of the nation's top teams. Cal Poly/ Pomona was zilch. Today, Cal Poly trounced

the 49'ers 89-56 without so much as a deep breath

There were three outstanding marks, two of them by Long Beach performers. High jumper Shelly Fehrman (LB) cleared 6'1 to win that event, teammate Chandra Roberts triple jumped 39'7 and Jackie Nelson (Pomona) tossed the spear 163'6.

4x100, CSLB 48.6; LJ/TJ, Chandra Roberts (LB) 18'34/39'7; 1500, Laura Buss (Kan) 4:38.8.

400, Roxanne Jackson (P) 57.9; 4x400, CP/P 3:58.6; DT, 1-Tracy Saylor (LB) 155'8, 2-Jackje Nelson (P) 143'6, 3-Monica Wren (P)

REDLANDS INVITATIONAL

Redlands, California, March 24: The University of Redlands staged its Annual Invitational - and only six other teams appeared enabling the home team to walk away with the meet title. The Bulldogs, led by 1982 NCAA Division III 100 hurdles champion Margo Edwards who won the 100, 100 hurdles and javelin, captured eleven events on their way to victory. Cal State Dominguez Hills' Guiliford was a two time winner in the long and triple jumps and Dougherty of the winners took the shot and

4x880, Rediands 10:08,24; HJ, Wright (DH) 5'4; SP/DT, Dougherty (R) 39'3/139'5; 100/ 100H6JT, Margo Edwards (R) 12.45/14.99/ 119'9; LJ/TJ, Guiliford (DH) 16'7¹/4/35'4³/₄; Scores, 1-Redlands 162, 2-CS Dominguez Hills 84, 3-Cal Lutheran 64, 4-Claremont-Mudd Scripps 46, 5-Chapman 34, 6-La Verne 30, 7-UC San Diego 10.

HAYWARD SHARP

Hayward, California, March 22: The home team had the best afternoon as Cal State Hayward entertained Weber State and Seattle Pacific in a non-scoring triangular meet. Hayward captured ten of the fifteen events, Weber captured the remaining five which left not much for Seattle Pacific.

There were two double winners for the Pioneers. Miloe McCall took the triple jump and high jump and Diane Oswalt the shot and disc, the latter by nearly 60 feet with a throw of

4x100, 1-Hayward (Ward-Bradley-Grant-Noyd) 46.6, 2-Weber State 47.2; 1500, Camille Davis (W) 4:38.4; SP/DT, Diane Oswalt (H) 45'6/173'1.

400, 1-Kim Noyd (H) 54.6, 2-Kathy Halpin (H) 55,9; 100, 1-Shirley (Wilcots (W) 12.0, 2-Vallyn Spafford (W) 12.1; JT, 1-Jand Hansen

(W) 152'2, 2-Nicki Nye (W) 151'5, 200, 1-Rojanne Byrd (H) 24.4, 2-Shirley Wilcots (W) 24.8; LJ, Tammie Sullivan (H)

4x440, 1-Hayward (Bradley-Greneir-Byrd-Noyd) no time; 3000, Becky Wayment (W) 10:08.3; HJ/TJ, Miloe McCall (H) 5'4/34'10³4.

BRONCO INVITATIONAL

Pomona, California, March 24: Janet Nicolls, Cynthia Warner and Jackie Nelson turned in the best marks as Cal Poly/Pomona staged its Bronco Invitational.

Nicolls hopped over 6'01/2 for a win in that event and spent the rest of the day grabbing 4th in the 100 hurdles, 2nd in the javelin and 8th in the 200.

Warner won the 800 by more than six seconds with a good early season mark of 2:05.1 and Nelson captured the javelin at 167'4 and added the disc gold at 136'1.

Northern Arizona's Israeli student Maya Benzoor took the long jump at 19'101/2, won her flight of the 100 and took 4th in the 200.

4x100, CP/Pomona 48.9; SP, 1-Debia Coiley (CS Bakersfield) 45'8, 2-Monica Wren (CP/ P) 44'5¾, 3-Debra Larsen (Un) 44'5. 1500, 1-Angela Chalmers (N Az) 4:23.0, 2-

Andrea Ward (LAM) 4:23.7, 3-Lora McCracken (N Az) 4:35.0.

100H, 1-Julie Frickle (Azusa Pac) 14.6, 2-Tina Glenn (CP/P) 14.7; 100, 1-Andralette Gill (CSB) 11.82, 2-Maya Benzoor (N Az) 12.49.

JT, 1-Jackie Neison (CP/P) 167'4, 2-Janet Nicolls (CP/P) 138'10; 400, 1-Cindy Cumbess

(LAM) 54.9, 2-Roxanne Jackson (CP/P) 57.4. 800, 1-Cynthia Warner (LAM) 2:05.1, 2-Helen Arzu (UC Riverside) 2:11.9, 3-Charlotte Reeves (N Az) 2:14.3.

LJ, 1-Maya Banzoor (N Az) 19'10½, 2-Darlene Holt (N Az) 19'7¾, 3-Jewel Lovelady (Un) 18'9; 400H, Lal Ljh-Siau (Un/Tal) 62.7.

200, 1-Andralette Gill (CSB) 24.0, 2-Cindy Cumbess (LAM) 24.2, 3-Darlene Holt (N Az) 24.7; 4x400, Cal Poly/Pomona 3:53.7.

WILLIE WILLIAMS MEMORIAL

Tucson, Arizona, March 24: England's Judy Livermore picked up three golds as the University of Arizona staged its Annual Willie Williams Memorial Meet. The real battle came in the scoring as Arizona pipped BYU by only four points, 151-147.

Livermore won the 100m hurdles in 13.55, picked up the gold in the high jump at 5'111/2 and added a win in the heptathlon with 5940 points. Individual event marks are not known.

Meg Ritchie, another Englander, won the shot and discus with good marks and the home team had two good relay performances.

LJ, 1-Jane Mattke (Un) 20'9, 2-Cynthia nry (UTEP) 20'7, 3-Carole Jones (Az) Henry Jones (Az)

19'4¼, 4-Melody Jones (BYU) 18'1¼,
SP, 1-Meg Ritchie (Az) 57'1¼, 2-Jacque
Norton (BYU) 49'7¼, 3-Julie Jones (BYU)
48'6¼, 4-Becky Fettig (Minn) 47'9¾, 5-Kim
Johnson (Ore St) 47'6½.

3000, 1-Joan Hansen (AW) 9:42.10, 2-Patsy Norman (UTEP) 9:42.82, 3-Jeanell Neeley (BYU) 9:47.92.....7-Diane Vetter (Un) 10:15.30.

4x100, 1-Arizona (Walsh-Lim-Rodgers-Winston) 45.19, 2-UTEP 45.58, 3-BYU 48.13.

1500, 1-Jody Eder (Mn) 4:24,82, 2-Debble Vetter (Un) 4:28.50, 3-Alsling Molloy (BYU)

400, 1-Nedra Rodgers (Az) 55,35, 2-Lisa

Martha Hart (Az) 166'1, 3-Monica Witt (Ore St) 144'8, 4-Katherine Zuniga (BYU) 144'1. 800, 1-Janis Vetter (Az) 2:09.79, 2-Angela

Cook (BYU) 2:12.95.

WORLD XC TITLE TO USA

East Rutherford, New Jersey, March 25: Sports Illustrated had a nice article about the 12th Annual World Cross Country Championships. However, they neglected to mention one important point. The winning team was the good old US of A. In spite of our highest finisher placing 9th (Betty Springs) the US team won the title rather easily with 52 points. (four runners score). Closest to us was England with 65 points.

The individual title went to Rumania's Maricicia Puica for the second time. Maria also captured the title in 1982 in Rome when she was a young thing of only 31. Norway's Grete Waitz, the favorite, led into the final bit, but Puica caught her with 200m to go. Russia's Galina Zakharova slipped past Waitz in the last 25 meters to grab second.

The American scorers were Springs (9th), Becky Cotta (10:1), Sabrina Dornhoefer (16th) and Cathie Twomey (17th). Non-scorers were Brend. Webb (25th), Nan Doak (32nd)

Puica covered the 5000 meters over plywood hills and bales of hay in 15:56, two seconds in front of Zakharova and Waitz.

1-Maria Puica (Rum) Zakharova (SU) 1.58, 3-Grete Waltz (Nor) 15:58, 4-Ingrid Kristiansen (Nor) 16:04, 5-Jane Furniss (Enu) 16:10, 6-Chris Benning (Eng) 16:15, 7-M dde Hamrin (Swe) 16:16, 8-Angela Tooby (Wales) 16:18, 9-Betty Springs (USA) 16:20, 10-Cathy Branta (USA) 16:21, 11-Eva Ernstrom (Swe) 16:21, 12-Francine Peeters (Bel) 16:26, 13-Zhanna Tursunova (SU) 16:26, 14-Dianne Rodger (NZ) 16:27, 15-Ruth Smeeth (Eng) 16:28, 16-Sabrina Dornhoefer (USA) 16:30, 17-Cathle Twomey (USA) 16:31, 18-Lynn Williams (Can) 16:31, 19-Mary O'Connor (NZ) 16:33, 20-Tina Krebs (Den) 16:35, 21-Regina Joyce (Ire) 16:35, 22-Roison Smyth (Ire) 16:36, 23-Aurora Cunha (Por) 16:37, 24-Rosa Mota (Por) 16:38, 25-Brenda Webb (USA) 16:38, 26-Monica Joyce (Ire) 16:41...32-Nan Doak (USA) 16:48, 33-Nancy Rooks (Can) 16:50....38-Avril McClung (N Ire) 16:52.....49-Agnes Possamai (Ita) (N Ire) 16:52.....49-Agnes Possamai (Ita) 16:58.....53-Ellen Wessinghage (FRG) 17:05.... 62-Kate Wiley (Can) 17:12.....64-Debbje Scott (Can) 17:13.....75-Kristi Voldnes (Nor). Number of finishers - 108. Number of countries -24.

244. Scores, 1-USA 52, 2-England 65, 3-New Zealand 91, 4-Ireland 105, 5-Sweden 122, 6-Rumania 127, 7-Belgium 136, 8-Norway 154, 9-Portugal 156, 10-Canada 177, 11-France 197, 12-Italy 208, 13-Spain 225, 14-Wales 245, 15-Denmark 245, 16-Scotland 123, 17-Northern Ireland 342 183. 17-Northern Ireland 342.



Winner of the World Cross Country Championship was Romania's MARICICIA PUICA, a 33-year old veteran.

100H, 1-Judy Livermore (GB) 13.55, 2-Laura Lim (Az) 13.72, 3-Meridith Howell (Ore St) 14.48.

400H, 1-Kathy Lane (RC Blazers) 60.00, 2-

Cathy Gorecki (Mn) 60.30, 100, Laura Lim (Az) 11.80, 2-Michelle Walsh (Az) 11.87, 3-Debbie Green (UTEP) 11.89.

200, 1-Michelle Walsh (Az) 24.13, 2-Debbie Green (UTEP) 24.23, 3-Angela Bridgeman (BYU) 24.39, 4-Lisa Winston (Az) 24.49, 5-Kim Turner (UTEP) 25.39,


TJ, 1-Melody Jones (BYU) 36'43a, 2-

Colleen Gloson (Ore St) 36'312.
HJ. 1-Judy Livermore (GB) 5'11¹/₂, 2-Carina Westover (Ore St) 5'9¹/₂, 3-Linda Mc-Curdy (UTEP) 5'91:.

4x400, 1-Arizona (Walsh, J.Vetter-White-dgers) 3:43.32, 2-Minnesota 3:51.29, 3-Rodgers) BYU 3:56.99.

DT, 1-Meg Ritchie (Az) 197'5, 2-Jacque Norton (BYU) 168'3, 3-Julie Jones (BYU) 164'0, 4-Athena Kapas (BYU) 152'2, 5-Esther Hillman (Az) 150'1, 6-Becky Levi (Az) 146'11,

7-Becky Fettig (Mn) 145'6. Hep, 1-Judy Livermore (GB) 5940, 2-Camille Harding (Az) 5402, 3-Anne-Brit Skjaeveland (UTEP) 4785, 4-Syd Labs (BYU) 4461, 5-Maien Hansen (Utah) 4352. Scores, 1-Ailzona 151, 2-BYU 147, 3-Minnesota 75, 4-UTEP 73, 5-Oregon State 60, 6-



PAGEL NEAR 60 FEET!

Los Angeles, California, March 24: Famous old Cromwell Field - which actually isn't "old" Cromwell Field - was the sight of a tremendous toss of the shot by San Diego State's (by way of Cal State Long Beach) Ramona Pagel, Pagel threw for a mark of 58'3%, the farthest by any collegian not a foreigner in history.

There were other fine performances in this non-scoring affair which featured Hawaii (without Gwen Loud) and friends, UNLV, Boise State, Southern Cal Cheetahs, Coast Athletics and the home team.

1-Lorna Griffin (AW) 190'9, 2-Ramona Pagel (SDI) 183'1, 3-Laura DeSnoo (SDI) 183'1; LJ, 1-Veronica Bell (SCC) 20'3, 2-Shella Nicks (UNLV) 20'114, 3-Sabrina Williams (USC) 19'51 ...

JT, 1-Liz Mueller (CA) 156'11, 2-Michelle Olivera (CA) 147'8; HJ, 1-Lori Clark (SDi) 5'10, 2-Deanne Johnson (SDi) 5'8.

3000, 1-Ely Garcia (SDi) 10:00.7, 2-Ellen Lyons (SMTC) 10:08.6; 4x100, 2-UNLV (Nicks-Peterson-Stewart-Hall) 46.15, 2-San Diego 46.54, 3-Hawaii 46.68, 4-Bojse State 47.41.

1500, Theresa Katterheinrich (H) 4:37.4; SP, 1-Ramona Pagel (SDI) 58'3³4, 2-Peggy Pollack (CA) 53'6³4, 3-Lorna Griffin (AW) 51'1134.

100H, (-0.7), 1-Lori Smith (Adidas) 13.68, 2-Lorna Booth (GB) 13.70; 100, Inger Peter-

son (UNLV) 11.93 (-2.8). 800, 1-Donna Curtis (USC) 2:07.47, 2-Sharon Yaninek (SDi) 2:09.69; 400H, LaTanya Sheffield (Adidas) 59.4.

200, 1-Lor! Smith (Adidas) 23.87, 2-Lorna Booth (GB) 23.90; 4x400, 1-UNLV (Peterson-Stewart-Hall-Sanders) 3:47.27, 2-USC 3:47.50, 3-Boise State 3:55.92.

PAPER TIGER INVITATIONAL

Baton Rouge, Louisiana, March 23/24: Missouri's Rufina Ubah collected a twin victory in the two dashes as the South rose again at the Paper Tiger Invitational. Some good relay marks highlighted the competition.

4x200, 1-Grambling (Jenkins-Green-Emmanuel-Small) 1:34.24, 2-Kentucky 1:37.30, 3-LSU 2:37.62, 4-Missourl 1:38.16, 5-Southern 1:38. 55; LJ, 1-Donna Thomas (Un) 20'9, 2-Cathy Barber (Ky) 19'5¼, 3-Kellee Eubanks (Mo)

SP, Theresa Williford (LSU) 47'4½; JT, Jacqui Sheffield (LSU) 150'1; DT, Liz Polyak (KY) 157'8; 4x100, 1-Kentucky (Lowe-Major-

(KY) 157'8; 4x100, 1-Kentucky (Lowe-Major-Barber=Felder) 45.96, 2-LSU 46.02, 3-Missourl 46.22, 4-Southern 46.37, 5-Grambling 47.75. 1500, 1-Missy Vaughn (Ky) 4:30.05, 2-Rebecca Alilson (TCU) 4:30.11, 3-Lynn Biggs (Mo) 4:32.14, 4-Margaret Smith (Un) 4:31.21. 100H, 1-Rhonda Scott (Sth) 13.55, 2-Sue Kameli (Can) 13.56, 3-Kathy Freeman (Sth) 13.81, 4-Lilian Cole (Ms int) 14.03 (13.94h)

(13.94h). 400, 1-Gail Emmanuel (Gram) 52.81, 2-Elia Smith (Un) 54.96; 100, 1-Rufina Ubah (Mo) 11.79, 2-Michelle King (LSU) 11.88, 3-Regina Felder (Ky) 11.93.

800, 1-Christine Slythe (Can) 2:05.3, 2-Yolanda Small (Gram) 2:09.7; 400H, 1-Kathy Freeman (Sth) 58.77, 2-Cynthia Green (Gram) 61.69.

200, 1-Rufina Ubah (Mo) 23.98, 2-Michelle Morris (LSU) 24.30; 3000, Laura Withrow (Baylor) 10:02.54; 4x400, 1-Grambling (Green-Small-John-Emmanuel) 3:36.53, 2-Southern

MEET OF CHAMPIONS

Berkeley, California, March 24: No super outstanding marks were turned in at the Berkeley Meet of Champions, but a passel of good performances was recorded. Louise Romo (Cal) in the 1500 and Deb Pihl (Kansas State) in the 3000 were especially sharp.

10000, 1-Patsy Sharples (Ida) 34:03.8, 10000, 1-Patsy Sharples (Ida) 34:03.8, 2-Jill Molen (Un) 34:15.5, 3-Carol Gleason (SLO) 34:39.3, 4-Kathy Koudela (CS Hay) 35:01.1. 5000, 1-Gretchen Nelson (Ore) 16:59.1, 2-Lynn Creek (Mont St) 17:16.2, 3-Kim Ryan

(Ore) 17:23.5;. SP, 1-Marcia Mecklenberg (BTC) 51'01/4, 2-Pam Dukes (Stan) 50'1034, 3-Jennifer Ponatch (Wa) 48'3¹/₄, 4-Cindl Durchlag (Cal) 47'5³/₄, 5-Dlana Clements (Adidas) 47'3. 4x100, 1-Washington 45.59, 2-Oregon 46.7,

3-CS Hayward 47.2, 4-Callfornia 47.5. JT, 1-Cathy Sulinski (Milibrae Lions) 180'5, 2-Lisa Torrison (Wa) 167'11, 3-Kristen

Engle (Un) 156'4, 4-Lorna Martinsen (Un) 155'1. HJ, Sue McNeal (SLO) 5'8; 1500, 1-Louise

Romo (Cal) 4:20,76, 2-Sandra Gregg (CNW) 4:23,80, 3-Dlana Figliomeni (Sac St) 4:25,3, 4-Marilyn Davis (Cal) 4:27.5, 5-Margaret Spotts (Cal) 4:28.0, 6-Chris Manning (CS Hay) 4:28.1.

100H, 1-Kay Garnett (Ore) 13.8, 2-Cee Cee Chandler (SLO) 13.8, 3-Rolanne Bird (CS Hay) 14.1.

400, 1-Kim White (Cal) 54.43, 2-Delphina Banks (CS Hay) 54.48, 3-Freida Cobbs (Un) 55.19, 4-Arlene van Warmerdam (Un) 55.41. LJ, 1-Meledy Smith (Wa) 21'0, 2-Karen El-

LJ, 1-Meledy Smith (Wa) 21'0, 2-Karen El-more (MC) 19'0'½; 100 (+2.5), 1-Donna Dennis (Wa) 11.65, 2-Janet Yarbrough (Un) 12.07. 800, 1-Claudette Groenendaal (Ore) 2-Jill Ellingson (SLO) 2:07.26, 3-Trescla Palmer (Cal) 2:07.44, 4-Chrls Klausman (Seatt-le Pacific) 2:08.7, 5-Brenda Bushnell (Ore) 2:09.9.

400H, 1-Stella Edwinson (Un) 59.33, 2-Debra Carson (GBTC) 60.67, 3-Pam Board

(Stan) 61.12.



From out of the past comes former National champion CATHY SULINSKI to win the Meet of Champions javelin throw with a fine 180'5. (Jeff Johnson photo).

200, 1-Freida Cobbs (Un) 24.1, 2-Arlene van Warmerdam (Un) 24.4, 3-Janet Yarbrough (Un) 24.6.

3000, 1-Deb Pihl (Kan St) 9:16.7, 2-Sherrle Crang (Id) 9:27.9, 3-Gladees Prejur (SLO) 9:31.5.

DT, 1-Julie Hansen (PE) 180'10, 2-Glenda Ford (CTC) 174'6, 3-Diane Oswalt (CS Hay) 170'0, 4-Kim Kesler (Cal) 159'8, 5-Lindy To-man (CTC) 159'8, 6-Cindi Durschlag (Cal) 157'3, 7-Gale Zaphiropoulos (Wt City) 155'3. 4x400, 1-California 3:42.16, 2-Utah State 3:45.7, 3-Washington 3:45.8, 4-Stanford 3:49,

WILDCAT INVITATIONAL

Odgen, Utah, March 31: Host Weber State and visiting Brigham Young University tangled in a wild scoring duel as the Lady Wildcats entertained seven other teams at their Wildcat Invitational. Weber State won it by a half point, 78-771/2.

The throws provided the best results as Julie Jones (BYU) tossed the shot 48'41/2 and teammate Jackie Norton threw the disc 169'6 to whip Jones' 163'4.

Only double winner was Jill Molen-Koeven (Utah) who won the 3000 and 5000m runs.

5000, Jill Molen-Koeven (Utah) 17:17.32; 4x110. 1-Weber State (Spafford-Wilcots-Coombs-Washington) 47.70, 2-BYU 47.88.

JT, 1-Niki Nye (WS) 151'7, 2-Catherine Zuniga (BYU) 150'1, 3-Jane Hansen (WS) 147'2; 1500, Karen Harvey (Ricks) 4:40.28.

HJ, Laurle Dew (BYU) 57; 400, Denise Pidcock (Utah St) 57.91; SP, 1-Julie Jones (BYU) 48'4½, 2-Jackie Norton (BYU) 47'8. 800, Ann Marie Fox (Ricks) 2:14.86;

3000, 1-J||| Molen-Koeven (Utah) 10:34.65, 2-Suz| Tanner (BYU) 10:48.84; TJ, Melody Jones (BYU) 36'6.

4x440, Utah State (Pidcock-Tolbert-white and Johnson) 3:57.0; DT, 1-Jackle Norton (BYU) 169'6, 2-Julle Jones (BYU) 163'4, 3-Athena Kapas (BYU) 149'1.

Scores, 1-Weber State 78, 2-BYU 77½, 3-Utah State 35, 4-College of Southern Idaho 26, 5-Ricks 24, 6-Utah 20, 7-Southern Utah State 7, 8-Northwest Nazarene 41/2.

4x110, 1-Weber St (Spafford-Wilcots-Coombs-Washington) 47.70, 2-BYU 47.88.

LADY GATOR RELAYS

Gainesville, Florida, March 23/24: The two-day Lady Gator Relays, with its Intercollegiate/ Open Division and its Invitational Division, made it possible for some unusual double gold winners, but one can't knock the quality of the performances. Nearly every event provided excellent early season marks.

The meet also marked the return to the track by former National 800 champion Delissa Walton Floyd. Floyd won the Open 800 in 2:08.18.

INTERCOLLEGIATE/OPEN DIVISION 3-23 400H, 1-Sharrieffa Barksdale (Tn) 57.67, 2-Piper Bressant (Fi) 58.48, 3-Tina Walls (Al) 60.33; DT, 1-Denise Wood (Adidas) 181'5, 2-Karen McDoanid (Tn) 175'6, 3-Pia lacovo (Al) 175'2, 4-Quenna Beasley (Bud) 172'3, 5-Kelly

Landry (Al) 164'2, 6-Pat Walsh (Tn) 162'0. 800, 1-Delissa Floyd (Adidas) 2:08.18, 2-Carole Davidson (Tn) 2:08.61, 3-Sue Spaltholtz (Wis) 2:08.86, 4-Kelly Hackler (FI St)

2:09.69. 200, 1-Janet Davis (FI St) 23.67, 2-Michelle Finn (FI St) 23.78, 3-Pam Porter (FI A&M) 23.88; 4x440, 1-Alabama 3:44.04, 2-Wisconsin 3:44.46, 3-Troy State 3:50.37, 4-Toledo 3:50,4.

HJ, Yutta Shelton (Al) 5'8; 3000, Kelly McKillen (Wis) 9:54.9; 4x880, 1-Florida State

8:51,59, 2-Florida 9:00,14.

8:51,59, 2-Florida 9:00,14.

JT, 1-Simone Frandsen (Denmark) 179'5,
2-Susie Ray (WCAC) 173'10, 3-Roz Rouse
(PE) 167'0, 4-Lorf Weaver (Tn) 162'6, 5-Barb
Moro (Bud) 159'8, 6-Pam Passera (Tn) 155'7.
5000, 1-Beth Farmer (Fl) 16:07.8, 2-Katie
Ishmael (Wis) 16:07.9, 3-Kim Bird (E Tn St)
16:13.4, 4-Johanna Reneke (Wis) 16:50.8.

DMed, Fjorida (Adkins-Crowther-Procaccio-

Steely) 11:34.3. 100H, 1-Clara Hairston (Aub) 13.86, 2-LaVonna Martin (NWTC) 13.98; 1500, 1-Carla Borovicka (FI St) 4:24.38, 2-Alisa Harvey (Tn) 4:27.15, 3-Karen Campbell (Mich St)

4:33.51. LJ, 1-Collette Williams (S Car St) 19'7, 2-Dorothea Brown (Wis) 19'2¹/₄; SP, 1-Denise Wood (Adidas) 52'9¹/₂, 2-Pat Walsh (Tn) 51'5,

Wood (Addas) 52'9/2, 2-Pat Walsi 3-Karen Nitsch (Wis) 49'1. 4x100, 1-Wisconsin 46.16, 3-Michigan State 46.45, 4-Sour State 46.58, 5-Florida A&M 46.62. 2-Alabama 4-South Carolina

100, 1-Dannette Young (Al A&M) 11.67, 2-(tie) Michelle Finn (Fi St) and Renae Jones (Wis) 11.70, 4-Lillie Leatherwood (Al) 11.74, 5-Mary Bolden (Tn) 11.77, 6-Benita Fitzgerald

(Adldas) 11.91. TJ. 1-Collette Williams (S Car St) 38'71/4. 2-Sharon Dollins (Wis) 38'61/4, 3-Sandra East-

mand (S Car St) 36'103/4. 400, 1-Patrice Taylor (SC) 54.09, 2-Angela Wright (Bud) 54.24, 3-Robin Campbell (Puma) 54.93, 4-Janet Levy (FI St) 54.95, 5-Vogel

Newsome (Fi A&M) 54.97. 4x200, 1-Alabama A&M 1:37.19, 2-Michi-gan State 1:37.58, 3-South Carolina State 1:37.62.

10000, 1-Katle Ishmael (Wls) 34:24.9, 2-Karen. Campbell (Mich St) 34:26.8, 3-Beth Farmer (FI) 34:27.4, 4-Klm Bird (E Tn St)

HIGH SCHOOL DIVISION

TJ, 1-Lorraine Allen (Orangeburg) 38'01/2, 2-Denise Major (Orangeburg) 37'31/2.

INVITATIONAL DIVISION

400H, 1-Sharrleffa Barksdale (Tn) 57.25, 2-Pat Bradley (VII) 57.57, 3-Piper Bressant (FI) 58.53, 4-Evalene Hatcher (Un) 59.10, 5-Tina

Walls (Al) 59.7.

100, Gwen Torrance (Ga) 11.74; 3000, 1-Missy Kane (Adidas) 9:19.90, 2-Shelly Steely (FI) 9:23.9.

DT, 1-Denise Wood (Adidas) 182'2, 2-Quenna Beasley (Bud) 176'2, 3-Pia Iacovo (Al) 175'7, 4-Karen McDoanld (Tn) 173'2, 5-Kelly Landry (Al) 170'1, 6-Pat Walsh (Tn) 167'7.

HJ, 1-Djsa Gjsladottir (Al) 6'01/2, 2-Joanna Bullard (Un) 5'10.

1500, 1-Linda Detlefsen (Ga) 4:16.73, 2-Sue Foster (Nike) 4:18.33, 3-Cindy Bremser (Wis Un) 4:18.90, 4-Gina Procaccio (FI) 4:26. 30, 5-Alison Queich (Tn) 4:28.20.

400, 1-Chandra Cheeseborough (AW) 52.37, 2-Kelja Bolton (PE) 53.90, 3-Pam Oliver (FI A&M) 54.00, 4-Kim Thomas (PAL) 54.20, 5-Mary Jones (FI A&M) 54.70.

800, 1-Joetta Clark (Tn) 2:03.34, 2-Cathy Rattray (Tn) 2:07.00, 3-Susan Nash (NWTC) 2:08.44, 4-Beth Adkins (Fl) 2:08.90. 200, 1-Mary Bolden (Tn) 23.40, 2-Gwen Torrance (Ga) 23.54, 3-Lillie Leatherwood (AI) 23.66.

Heptathion, 1-Tracy Hanion (Army) 5523,

2-Lyndsey Almond (MTC) 4953, 3-Christy Gearhlser (KTC) 4690. SP, 1-Ninl Davis (PAL) 52'8, 2-Pat Walsh (Tn) 47'31/2,....5-Quenna Beasley (Bud) 44'10. 4x100, 1-Michigan State 46.19, 2-Appalachian State 47.23, 3-North Carolina 47.9. 100H, 1-LaVonna Martin (NWTC) 13.80,

2-Clara Hairston (Aub) 13.81.

4x440, 1-Florida A&M 3:39,4, 2-Toledo TC 3:51.20, 3-Brown 3:52.3; LJ, 1-Shonel Fergusson (Bahamas) 21'4¼, 2-Evalene Hatcher (Un)

20'11¹/₄, 3-Pat Johnson (Un) 20'7, 4-Dee Henry (FI) 19'2¹/₂.

JT, 1-Iris Gromfield (Al) 180'4, 2-Susan Gibson (Can) 174'3, 3-Susie Ray (WCAC) 171'3, 4-Lori Weaver (Tn) 167'1, 5-Donna O'Carroll (PAL) 163'6, 6-Simone Frandsen (Denmark) 159'7. excellent early season marks.

AUSTIN PEAY INVITATIONAL

Clarksville, Tennessee, March 31: Good speed results by Tennessee State University runners was the bright spot of the Austin Peay Invitational. TSU captured the 4x100 in 45.45 over Alabama A&M (46.05) and went 1-2-3 in the 100m (Williams, Frazier, Fort) in 11.39-11.41-11.42.

4x100, 1-TSU 45.45, 2-Alabama A&M 46.05, 3-Eastern Kentucky 47.08; LJ, 1-Pat Avery (AP) 19'7, 2-Angela Harper (Middle Tn)

3000, Christine Ridenour (SE Mo) 9:40.0; HJ, Clarissa Gregory (E Ky) 5'8; SP, 1-Franchez Larkin (E Ky) 44'10½, 2-Brown (Al A&M) 44'1.

100, 1-Angela Williams (TSU) 11.39, 2-Barbara Frazier (TSU) 11.42, 3-Wanda Fort (TSU) 11.42, 4-Marvella Williams (AP) 11.44, 5-Karen Boxley (Fisk) 11.47,

4x880, Eastern Kentucky 9:20.0; S Med, TSU 1:42.00; TJ, 1-Irish Walker (SE Mo) 36'10, 2-Clarissa Gregory (E Ky) 36'0½.

D Med, Eastern Kentucky 12:14.86; 4x440, TSU 3:47.0, 2-Alabama A&M 3:50.0, 3-Southeast Missouri State 3:51.0, 4-Eastern Kentucky 3:53.0; Hept, 1-Twanna Redden (Al A&M) 4718.

HATCHETT JOB FOR VIRGINIA

Charlottesville, Virginia, March 31: The Universities of Virginia and Penn State got together for a non-scoring duel, the result being not too many super marks but many acceptbale performances. Virginia's Hatchett sisters grabbed a batch of places with Karen winning the 100 hurdles and placing second in the 400 barriers and high jump while Kim won the 400 hurdles and was second in the short hurdle race.

Best marks came from Virginia's Michele Johnson who triple jumped 37'81/2.

4x100, Virginia (Fridy-Fox-Fitzpatrick-Crockett) 48.5; 100/200, Sonja Fridy (Va) 12.1/24.7; 100H, Karen Hatchett (Va) 14.2.

400, 1-Cathy Fitzpatrick (Va) 56.0, 2-Phyllis Buber (Va) 56.4; 400H, 1-Kim Hatchett (Va) 63.6, 2-Karen Hatchett (Va) 64.7.

800, Gail Bryant (Va) 2:13.3; 1500, 1-Paula Renzi (PS) 4:33.6, 2-Heidi Gerken (PS) 4:35.9, 3-Beth Stever (PS) 4:37.9....8-Natalie Updegrove (PS) 4:44.2.

3000, 1-Michelle Rowen (Va) 9:45.7, 2-Paula Renzi (PS) 9:46.1, 3-Natalie Updegrove (PS) 10:07.2; 4x400, Virginia (Williams-Brayant-Haberl-Kelly) 3:56.3.

Brayant-Haberi-Kelly) 3:56.3.

HJ, 1-Norma Shepherd (Va) 5'6, 2-Karen Hatchett (Va) 5'6; SP, 1-Elaine Sobansky (PS) 50'4½, 2-Marilyn Senz (PS) 42'7½; DT, 1-Elaine Sobansky (PS) 151'3, 2-Marilyn Senz (PS) 149'3, 3-Vanya Lewis (Va) 143'3.

JT, 1-Marilyn Senz (PS) 151'8....5-Elaine Sobansky (PS) 88'3; LJ, Sonja Fridy (Va) 18'8; TL Mishela Johansky (Ya) 27'8'8'0, 37'8'8'8

TJ, Michele Johnson (Va) 37'81/2.

COASTAL BEND RELAYS

Kingsville, Texas, March 31: Led by Becky Wilson's five gold medals, Nebraska/Omaha captured the team title at the Coastal Bend Relays held on the campus of Texas A&I University.

Wilson won both sprints and the triple jump and anchored the Lady Mavericks two winning relay teams.

Other good performances came from Jan Chesbro of the Corpus Christi Track Club who cleared 5'10 in the high jump and from prepsters Diane Steen and Keri Harris in the triple jump and 100 hurdles.

The meet produced a passel of double winners in Robin Gordon (Tx A&I) in the shot and discus, Linda Elasser (Nb/O) in the 1500 and 3000 and hurdler Nancy Leaden (Nb/O) who won both barrier events.

COLLEGE DIVISION

5000, Cheryl Fonley (NB/O) 18:27.6; JT, Robin Gordon (Tx A&I) 137'8; TJ, 1-Becky Wilson (Nb/O) 37'1¹/₄, 2-Lynette Brown (Tx A&I) 37'1¹/₄.

SP/DT, Robin Gordon (Tx A&I) 42'5¹/₄/
Nobreals (Opens, 45'1) 42'5¹/₄/
Nobreals (Opens, 45'1) 42'5¹/₄/

143'4; 4x100, Nebraska/Omaha (Fowler-Bun-

dy-Condon-Wilson) 49.65. 1500/3000. Linda Elasser (Nb/O) 4:39.07/ 10:04.5; 100H/400H, Nancy Leaden (Nb/O)

17.92/72.7. HJ, Jan Chesbro (CCTC) 5'10; 400, Kristy Bundy (Nb/O) 58.3; LJ, Ann Martinez (Un) 18'1½; 800, Zel Fowler (Nb/O) 2:16.04x400,

Nebraska/Omaha (Fowler-Crist-Bundy-Wilson) 3:57.4; Scores, 1-Nebraska/Omaha 225, 2-Texas A&I 126, 3-Pan American 53, 4-Southwest Texas 44.

HIGH SCHOOL DIVISION

TJ, 1-Dlane Steen (Stroman) 37'2, Kim Seminiano (Hanna) 36'10'2, 3-Keri Harris (Gregory) 36'7; 100H, 1-Keri Harris 14.16, 2-Kim Seminiano 14.35; 100, Karen Piersall (Northbrook) 12.1

TEXAS TECH INVITATIONAL

Lubbock, Texas, March 31: Carla Seldon was the star of the Texas Tech Invitational with three victories. Seldon captured the long jump by a mere half inch at 20'11/2, then won the 400 in 54.95 and finished the day with yet another gold in the 200 in 24.56.

Abilene Christian won the team title led by Justine Craig's 58.14 flight of 400 hurdles.

10000, Kathy Pfelfer (New Mex) 34:51.68; LJ, 1-Carla Seldon (Angelo State) 20'11/2, 2-Carla Jackson (Ab Chr) 20'1; SP, Cee Williams (Tx T) 46'03/4;

JT, 1-Sonya Smith (AC) 162'1, 2-Maria Haley (Wayland Bap) 149'5; 4x100, 1-Abi-lene Christian (McDuffle-Devane-Rutledge-Jack-

son) 46.60, 2-Angelo State 47.19. 1500, 1-Maria Medina (Tx T) 4:31.18, 2-Kristi Rapp (NM) 4:37.52; DT, 1-Angela Tate (AC) 152'6, 2-Cee Williams (TxT) 147'1; 100H, 1-Cindy Stewart (AS) 14.04, 2-Keisha Mc-Duffie (AC) 14.28.

HJ, Gwen McCray (TxT) 5'8; 400, Carla Seldon (AS) and Barbara Bell (NM) tied in 54.95; 100, Paula Devana (AC) 12.23;.

400H, 1-Justina Craig (AC) 58.14, landa Henry (AC) 61.77; 3000, Maria Medina (TxT) 9:54.41; 200, 1-Carla Seldon (AS) 24.56, 2-Shell Rutledge (AC) 24.64; 4x400, Abilene Christian (Kyomo-Craig-McDuffje-Henry) 3:44.44.

Scores, 1-Abilene Christian 148, 2-Texas Tech 112, 3-New Mexico 97, 4-Angelo State 62, 5-Wayland Baptsist 27, 6-Eastern New Mexico 25, 7-Panhandle State 14, 8-UTEP 8.

ATLANTIC COAST RELAYS

Raleigh, North Carolina, March 31: Tiny St. Augustine's provided the two best marks at the Atlantic Coast Relays hosted by North Carolina State University.

Sabrina Douglas' 20'2 hop in the long jump and Pat Davis' 13.82 over the 100m hurdles were the two best marks of the meeting.

Tammy Henderson (West Virginia) was the meet's only double winner as she took the two dashes.

SP, 1-Jodi Riedel (Kent St) 47'11¹4, 2-Shunta Robinson (N Car) 45'1; JT, 1-Cathy

Calo (Un) 155'11, 2-Jodi Smith (W Va) 146'10. LJ, 1-Sabrina Douglas (St Aug) 20'2, 2-Tomi Rucker (St Aug) 19'10³4, 3-Robin Taylor (Old D) 19'9³4; TJ, Pam Mudrak (Kent St)

3000, Kathy Ormsby (N Car St) 9:47.8; DT, 1-Jodi Smith (W Va) 156'11, 2-Katy Lichota (N Car) 146'7, 3-Sue Fitzgerald (Kent St) 146'4; 100, 1-Tammy Henderson (W Va) 11.80,

2-Pat Davis (St Aug) 12.07; 100H, Pat Davis (St Aug) 13.82.

4x800, 1-Rhode Island (Murphy-Bauman-O'Connell-Arsenault) 9:14.70, 2-Appalachlan State 9:23.90, 3-St Augustine's 9:29.80.

1500, 1-Njamh Walsh (Richmond) 4:32.9, 2-Karol Dorsett (N Car) 4:36.30; 4x100, 1-Appalachjan State (Hunter-Wynn-Suggs-Cole-

man) 46.81, 2-5t Augustine's 46.99.

HJ, Patricia Whitworth (St Aug) 5'8; 5000, Karyn Sullivan (Kent St) 17:17.7; 200, 1-Tammy Henderson (W Va) 24.03, 2-Tomi Rucker (St Aug) 24.93; 4x400, 1-5t Augustine's (Gardin-Ingram-Bradley-Dunkley) 3:50. 93, 2-North Carolina 3:53.05, 3-West Virginia 3:55.10.

SAN DIEGO WHIPS ARIZONA STATE AND UNLV

Las Vegas, Nevada, March 31: New coach Jim Cerveny bought his mile relay team an extra steak at the post-meet meal, for it was their victory in the meet's final event that pulled out a 70-64 win over Arizona State.

Sharon Yaninek was the meet's only double winner as the San Diego lass captured the 800 and 1500. Laura DeSnoo scored a mild upset when she defeated teammate Ramona Pagel in the disc, 188'11 to 186'4.

The famed Las Vegas wind came up midway through the competition and resulted in some speedy wind-assisted sprints (11.46 and 23.0) and an excellent long jump (21'7) by Anna Van of Arizona State.

4x100, 1-San Diego State (Brewer-Clemmons-Ross-Moon) 47.96, 2-Arizona State 48. 20, UNLV dropped baton; 1500, 1-Sharon Yan-(SD) 4:43.6, 2-Sandy Beach (Az St)

100H (+1.98), 1-Valerle Flemmings (UNLV) 13.97, 2-Shelia Tarr (UNLV) 14.16; JT, 1-Dodle Campbell (AzS) 168'2, 2-Angela Rock (SD) 151'5....5-Ramona Pagel (SD) 130'5.

400, Rene Ross (SD) 55.33; SP, 1-Ramona Pagel (SD) 55'1¾, 2-Natalje Kaalawahla (AS) 52'2½, 3-Laura DeSnoo (SD) 48'9¾,

100 (+6.04), 1-Sharon Ware (AS) 11.46, 2-Inger Peterson (UNLV) 11.48, 3-Teri Chapell (AS) 11.74; LJ, 1-Anna Van (AS) 21'7 (+4.26),

(AS) 11.74; LJ, 1-Aina van (AS) 217 (+4.26), 2-Shejia Nicks (UNLV) 19'10½ (+1.98), 800, Shanon Yaninek (SD) 2:18,3; 400H, Kathy Miller (AS) 63.3; DT, 1-Laura DeSnoo (SD) 188'11, 2-Ramona Pagel (SD) 186'4, 3-

Natalle Kaalawahla (AS) 169'6.

HJ, 1-Lori Clark (SD) 5'8¼...5-Shella Tarr (UNLV) 5'2¼; 200 (+4.77), 1-Inger Peterson (UNLV) 23.0, 2-Terl Chapell (AS) 23.3, 3-Sharon Ware (AS) 23.4, 4-Michelle Stewart (UNLV) 23.6, 5-Rene Ross (SD) 23.7.

3000, Lynn Nelson (AS) 10:17.0; TJ, 1-Deanne Johnson (SD) 36'9½, 2-Anna Van (AS) 36'4½; 4x440, 1-San Diego (Brewer-Lee-Ross-Yaninek) 3:57.2, 2-UNLV 3:58.8, 3-Arizona State 3:59.8; Scores, 1-San Diego State 70, 2-Arizona State 64, 3-UNLV 36.

HJ, Sybli Reddick (TS) 5'10; 400H, Lynn Gamble (Tig Int) 60.31. LJ, 1-Deidre Jackson (PV) 29'9½, 2-Kathy

Wallace (TS) 20'5¹/₄, 3-Michelle Neal (PV) 19'9, 4-Den Stewart (SU/BR) 19'4¹/₂, 5-Mary Quinbury (Hst) 19'4.

Quinbury (Hst) 19'4.

JT, Brownen Morrison (Un) 168'8; 4x100, 1-PV (Jackson-Williams-Tatum-Gabriel) 45.32, 2-TS 45.57, 3-Tiger International 47.08.

100 (+1.88), 1-Katherine Wallace (TS) 11.61, 2-Deldre Jackson (PV) 12.02.

1500, 1-Renee Odom (HH) 4:30.64, 2-K.C. Costello (Met Str) 4:36.79, 3-Essie Kelly (Un) 4:39.69, 4-Stacey Zartler (Met Str) 4:39.74. 4:39.74.

4:39.74.

100H (+1.96), 1-Rhonda Brady (Tig Int)
13.60, 2-Maria Usifo (TS) 13.76.

TJ, 1-Lesile Henderson (TS) 38'6½, 2-Michelle Neal (PV) 38'0, 3-Lynette Brown (TX A&I) 37'9, 4-Dedria Smith (TS) 37'6½, 5-Dean Stewart (SU/BR) 36'10.

800, 1-Cathy Taylor (PV) 2:10.10, 2-Stacey Zartler (Met Str) 2:12.77.

4x400, 1-Tiger International 3:40.69, 2-PV 3:40.90, 3-TS 3:42.01.



MARY MOORE, Washington State freshman and NCAA indoor champion, won the high jump at the WSC/Oregon dual meet at 5'11. fell just short of the finish line, "My calf muscles tightened up so badly, it really scared me," she said. "I felt like I might fall in the next couple of strides." Oregon coach Tom Heinonen seemed to think she had simply gone out faster than she was ready to run.

Kari Jonassen provided good competition in the 1500, running a WSU school record (4:26.43), only to be bested by Oregon's Claudette Gronendaal in the last 300 meters. Groenendaal ran to an NCAA qualifying and new meet record - 4:21,93.

Washington State got its first place point in the high jump, (Mary Moore, 5'11), the shot (Stephanie Armitage, 44'10) and the javelin (Shaney Coe, 153'2).

Oregon's Kay Garnett won the 100m (12.39), the 100 hurdles (14.1) and ran a strong leg on the 4x100 relay team, (Oregon 46.32). Garnett said she was glad to be back after a year of injuries and illness that hampered her

Other workhorses for the Ducks were Bellevue CC transfer Tracy Raade in the 400m (56.06), 200m (25.15) and the 4x100 relay; and freshman Janell Thorsland with a leap of 19'214 on her last try at the long jump, a second in the 100m hurdles and a third in the 400m hurdles.

In a non-scoring triple jump exhibition, Oregon's Sharon Johnson outhopped Lynn Saalfield of WSU (35'51/2-35'1)

LJ, 1-Janell Thorsland (O) 19'2¹/₄, 2-Sandy Heinrich (WS) 19'0¹/₄; JT, 1-Shaney Coe (WS) 152'2, 2-Shannon Gates (O) 152'3.

3000, 1-Eryn Forbes (O) 9:29.5, 2-Cheryl Livingstone (WS) 9:31.7, 3-Gretchen Nelson (O) 9:36.8; 4x100, 1-Oregon (Garnett-Raade-Hillsenteger-Taiton) 46.82, 2-WSU 47.06.

Hillsenteger-laiton) 46.82, 2-WSU 47.06.
100H/100, Kay Garnett (O) 14.10/12.39;
400, Tracy Raade (O) 56.06.
SP, Stephanie Armitage (WS) 44'10; 800,
Camille Rivard (WS) 2:07.64; 400H, Lisa
Nicholson (O) 62.26.
HJ, Mary Moore (WS) 5'11; 200, Tracy
Raade (O) 25.15; DT, Melanie Morrison (O)

148'11.

1500, 1-Claudette Groenendaal (O) 4:21.93, 2-Karl Jonassen (WS) 4:26.43, 3-Birgit Petersen (O) 4:32,67; 4x440, 1-Oregon (Holden-Nicholson-Schiedler-Morris) 3:57.64, 2-WSU 3:57.82.

TEXAS SOUTHERN RELAYS

Houston, Texas, (No date): A host of fine performances were turned in as Texas Southern staged their annual Relay Carnival. Marks were good enough to make the '84 US List in the 3000, 4x200, high jump, long jump, 4x800, shot put, javelin, 4x100, 100, 100H, triple jump and 4x400.

There were two double winners. The home team's Victoria Gay won the shot and disc and Renee Odom (Houston Harrier) took the 1500 and 3k.

The meet was not scored.

S Med, Texas Southern (Trask-Wallace-Sadla and ?) 1:44.48; SP, 1-Victoria Gay (TS) 48'2¼, 2-Lisa Ferry (Hst) 46'0½; DT, 1-Victoria Gay (TS)160'3, 2-Lisa Ferry (Hst) 142'10; 3000, 1-Renee Odom (HH)

9:19.44, 2-Kelly Knisley (Met Str) 9:36.56, 3-

Carmen Ayala (Aus Str) 10:03.23, 4-Disa Lew-is (Rice) 10:12.79. 400, 1-Loretta Edwards (Tig Int) 54.05, 2-Merry Johnson (Met Str) 54.50, 3-Sadla Sow-

umi (TSU) 54.91. 4x200, 1-Prairie View (Jackson-Williams-Gabriel-Tatum) 1:34.98, 2-Texas Southern 1:36.81, 3-Texas Southern 'B' 1:39.79.

OREGON OVER WSC

From Lester B. Hanson

Eugene, Oregon, March 31: Washington State University came to town with a team expected to be a great deal more competitive than those representing the Cougars in their five previous lopsided loses to Oregon. Although the final score (82-44) indicates a decisive win for the Ducks, WSU won four events and pressed the Oregon women in several others.

In the 3000m, senior Eryn Forbes - who redshirted last year recovering from a stress fracture - returned to race on a track for the first time since July of 1982, and had some trouble outkicking WSU's Cheryl Livingston (9:31.7) for an NCAA qualifying win (9:29.5).

Camille Rivard qualified for the NCAA's in the 800 with a new Washington State school record of 2:07.64. Her surprise win was at the expense of Oregon's Ranza Clark who whizzed through 600m in 1:31, but pulled up lame about 25 meters from the tape. Later, she indicated the sensation was similar to her problem in last year's Mt. SAC Relays when she

KEARNEY STATE RELAYS

Kearney, Nebraska, March 31: Seven relays topped the billing at the Kearney State Relays. Four field events and two track races filled out the afternoon. Nine schools took part in the non-scoring affair.

non-scoring affair which saw LuAnn Soderling of Nebraska Wesleyan turn in the best marks with her wins in the shot and discus.

SP, 1-LuAnn Soderling (NbW) 46'9, 2-Beth Stuart (K) 45'2; DT, 1-LuAnn Soderling (NB W) 141'2, 2-Beth Stuart (K) 140'10.
Hurdle Relay/4x200, Wayne State 1:05.1/
1:46.5; DMed/4x800/4x100, Midland 12:12.6/
9:47.6/50.0; S Med/4x400, Kearney 1:53.7/

TIGER CLASSIC

Towson, Maryland, March 31: A good 10000 by winner Julie Bowers (West Chester) in 34: 07.0 and runner-up Tammy Downelly (Indiana of Pennsylvania) at 34:10.1 highlighted the staging of the Towson State Tiger Classic Invitational. The team battle was also a very close contest with West Chester nudging George Mason 75-73 as 26 teams scored.

2000, Mary McNaughton (Holy Cross) 9:39.50; 10000, 1-Juile Bowers (WC) 34:07.0, 2-Tammy Downelly (Ind/Pa) 34:10.1, 3-Mary Alice (Ind/Pa) 35:19.22.

4x880, Williams & Mary 9:33.27; Scallan (Mt St Marys) 5'6; 100H, 1-J Williams (Towson) 14.14, 2-Susan Allen (GM) 14.39.

1500, Sally Johnson (Ind/Pa) 4:36.52; TJ, Phillips (Clarion) 35'5¼; 4x110, 1-Morgan State 47.28, 2-George Mason 48.05.

100, Terri Dendy (GM) 11.95, 2-Ramona Riley (Morg St) 12.17; 800, Ruffmach (Un) 2:08.28; 4x220, Morgan State 1:43.08.

400, 1-Zanderland Dixon (Morg St) 56.46, 2-Janet Dodson (Ms Int) no time, 3-Wanda Trent (Ms Int) 57.19; 200, 1-Janet Dodson (Ms Int) 24.29, 2-Ramona Riley (Morg St) 24.91; 400H, Brown (Frostburg) 60.80 and Green (Navy) 60.80.

Scores, 1-West Chester 75, 2-George Mason 73, 3-Holy Cross 60, 4-Morgan State 59, 5-New York Tech 42, 6-Indiana/Pa 39, 7-Ms International 32, 8-Mt St Marys 24, 9-Towson State 23, 10-Millersville 22 and 16 other



SALUKI RELAYS

Carbondale, Illinois, March 31: The meet produced no double winners and no performance good enough to be listed on the 1984 records, but nevertheless there was good competition and good marks. Illinois' Julie Lantis captured the 1500 in an acceptable 4:31.9, Sara Schumacher (Illinois State) was far under 17 minutes for 5000 and teammate Gwin cleared 5'91/2 to win the high jump. Other good marks came from Southern Illinois' Lori McCausland with 160'1 in the discus and teammate Best who won the 400 in 55.31. No score was kept as seven teams took part.

1500, 1-Julie Lantis (III) 4:31.9, 2-Sharp (W Mich) 4:36.0; SP, Heitz (III) 43'1½; 5000, Sara Schumacher (III St) 16:49.55.

TJ, Meyle (III) 35'2½; 4x100, 1-Murray State 47.25, 2-SIU/Carbondale 47.41, 3-III-

State 47.25, 2-SIU/Carbondale 47.41, 3-III-inois State 47.97. HJ, 1-Gwin (III St) 5'9½, 2-Hunt Murray St) 5'8; DT, 1-Lori McCausland (SI/C) 160'1, 2-Hollingsworth (III St) 150'2, 3-Helms (III St) 142'7, 4-Long (W Mich) 142'1. 10000, Skelly (W Mich) 35:25.89; 100, Carlon Blackman (SI/C) 12.19; 100H, Hall

(111) 14.87.

400, 1-Davis (SI/C) 55.31; 800, 1-Gentry (III) 2:14.11, 2-Ward (III) 2:14.69; 400H, Shoup (W Mich) 61.38; 200, Best (Mur St)

(Will) 9:50.6 Best (Will St) 25.13; JT, Joy (SI/C) 133'0. 3000, 1-McNee (III) 9:49.46, 2-Julie Lantis (III) 9:50.69, 3-Stetson (III) 9:50.81; 4x400, 1-IIIinois 3:55.52, 2-IIIinois State 3:56.75.



West Chester's JULIE BOWERS won the 10k at the Tiger Classic in 34:07.0s. (Jeff Johnson photo).

RALPH HIGGINS INVITATIONAL

Stillwater, Ok, March 31: Kansas' Lisa Bosch was a double winner in the disc and javelin as Oklahoma staged its Fourth Annual Ralph Higgins Invitational. Best mark of the day came in the high jump where Leslie Taylor of the home team sailed over 5'10 to take the high jump

In the College/Junior College Division there were three double winners, all from Eastern Oklahoma - a team which won 14 of the 15 events. April Sanders was tops in the five and three thousand runs, Theresa Barr took the 100 hurdles and long jump and Laveren Eve won the shot and javelin.

UNIVERSITY DIVISION 5000, Jill Noel (Nb) 17:26; 1500, Sara Yeager (Wichita St) 4:39.57; 800, Angela McGeown (Ok St) 2:15.80.

SP, Steln Lerdahl (Kan) 47'6; 4x100, Oklahoma State (Fretwell-Crossno-White-Robin-

son) 49.75. DT/JT, Lisa Bosch (Kan) 157'3/148'7 400, Victoria Fulcher (Kan) 56.67; 400H, Lisa Davis (Un) 60.39.

LJ, 1-Emile Lenk (Un) 19'7½, 2-Tanya Johnson (WS) 18'6; 3000, Christine McMiken (Ok St) 9:39.27; HJ, Leslie Taylor (Ok) 5'10.

COLLEGE/JUNIOR COLLEGE DIVISION 5000/3000, April Sanders (Eastern) 19:04/ 10:47.61; 100, Jamie Marshall (E) 12.23; 200,

Janice Marshall (E) 25.56.
SP/JT, Laverne Eve (E) 45'2/148'2; 4x100,
Eastern (Isson-Marshall-Ford-Baker) 47.73.
100H/LJ, Theresa Baker (E) 15.60/17'10;
4x400, (Eastern (Ford-Breed-Ogle-Marshall

3:55.60; HJ, Cheri Lee (E) 5'8.

(Weather: Constant drizzle, 34-45 degrees, A non scoring meet.



SEMOTION RELAYS

Cape Girardeau, Missouri, April 6/7: Tennessee State turned in some good relay marks and Purdue's Becky Cotta had a swift 1500 to highlight the Annual SEMOtion Relays. The Tigerbelles won the 4x100, 4x200 and 4x400 relays and Cotta covered the metric mile in 4:2270. Other good marks were by Sybil Perry (Purdue) in the 400 hurdles (59.35) and Missouri's Kellee Eubanks who won the long jump (20'0½) and the triple jump (38'9½).

TJ, 1-Kellee Eubanks (Mo) 38'9½, 2-Iris Walker (SE Mo) 37'8, 3-Rhonda Butt (N la) 36'9¾; 400H, 1-Sybil Perry (Pur) 59.35, 2-Val Lemolgan (Murray St) 61.87. 10000, 1-Sue Bosch (Pur) 35:23.1, 2-Debra Kilpatrick (SE Mo) 36:01.3, 3-Margaret Hertenstein (SE Mo) 36:22.5. 5000, Sandy Elseberry (N la) 17:18.01; HJ, Chris Hunt (Mur St) 5'8; DT, 1-Carla Miller (Pur) 145'7, 2-Pat Washington (Un) 142'6.

100H, 1-Lavonna Martin (NW TC) 13.98, 2-Rhonda Brady (Un) 14.09 (13.61h), 3-Connje Davenport (Lincoln) 14.60 (14.40h), 4-Alicia Bass (Pur) 14.92 (14.37h).

100, 1-Rufina Ubah (Mo) 11.78 (11.49h), 2-Wanda Fort (TSU) 11.80 (11.71h), 3-Barbara Frazier (TSU) 11.88 (11.72h). 1500, Becky Cotta (Pur) 4:22.70; SP, 1-Stacy Hartman (Pur) 44'71z, 2-Carla Miller

(Pur) 43'11

LJ, 1-Kellee Eubanks (Mo) 20'0½, 2-Alsina Ervin (Mur St) 19'1, 3-Rose Jackson (Mo)

4x100, 1-Tennessee State (Fort-Vanzant-Frazier-Williams) 45,29, 2-Missouri 45,87, 3-Purdue 46,69, 4-Murray State 47,07.

4x200, 1-Tennessee State(Williams-Vanzant-Frazier-McMillan) 1:35,4, 2-Missouri 1:36.8, 3-Murray State 1:40.6, 4-Eastern Illinois 1:41.3, 5-Southeast Missouri 1:41.4.

4x400, 1-Tennessee State (Vanzant-Jones-Emmons-McMillan) 3:44.83, 2-Purdue 3:47.88, 3-Southeast Missouri 3:48.62, 4-Eastern III-

|nojs 3:51.91, 5-Murray State 3:51.96. 4x800, 1-Purdue (Cassell-Bonnlyler-Molo-hon-Cotta) 8:50.04, 2-M|ssour| 9:00.16.

D Med, 1-Purdue (Hackel-Naden-Tombers-Molohon) 11:41.43, 2-Missouri 11:43,68, 3-Southeast Missouri 12:01.79.



TERRI TURNER, University of Texas, got off the nation's longest triple jump at the Bayou Classic when she hopped 42'2.

BAYOU CLASSIC

Houston, Texas, March 31: Houston University, after leading by a large margin mid-way through the meet, held off a fighting University of Texas squad to capture the Bayou Classic by a narrow 1081/2-104 score. The meet was hosted by Rice University.

Villanova's Patty Bradley (400H) and Texas' Teri Turner (TJ) turned in the best marks in the nation to date in their specialties. Bradley toured the lap over hurdles in 57.01 and Turner, still learning the event, hop-skipped-jumped

Other good marks were turned in by Linda Goen (1500) and Kim Turner (100H).

5000, Nora Collas (Hst) 16:49.84; 4x100, 1-UTEP (Henry-Turner-Greene-Crooks) 45.72, 2-Rice 45.92, 3-Texas Southern 46.58, 4-Tlger International 46.80,

1500, 1-Linda Goen (Con) 4:21.91, 2-Tara Arnold (Tx) 4:22.16, 3-Mary Kniseley (Met Str) 4:22.84, 4-Teresa Dunn (Hst) 5-Rebeca Ellison (Tx Chr) 4:29.90, 6-Patsy Norman (UTEP) 4:30.99.

100H (+0.25), 1-Kim Turner (UTEP) 13.46, 2-Pat Lavallis (Tx) 13.78, 3-Ivette Cash

13.46, 2-Pat Lavaills (TX) 13.78, 3-Ivette Cash (Hst) 14.13; 400, 1-Loretta Edwards (Tig Int) 53.77, 2-Andrea Berry (Hst) 54.57.
 100 (+0.01), 1-Michelle Glover (Hst) 11.52, 2-Susan Shurr (TX) 11.84 (11.5h), 3-Merry Johnson (Met Str) 11.89, 4-Patrice Harris (Rice) 11.94, 5-Debbie Greene (UTEP) 12.20,

(Rice) 11.94, 5-Debble Greene (UTEP) 12.20, 6-Juliet Cuthbert (Tx) 12.35.
800, 1-Disa Lewis (Rice) 2:10.02, 2-Stacey Zartler (Met Str) 2:10.25, 3-Wanda Nicholson (Tig Int) 2:10.64.

400H, 1-Patty Bradley (VII) 57.01, 2-Rachel Clary (Hst) 58.69, 3-Christine Slythe (Can) 59.02 (58.60h), 4-Lynn Gamble (Tig Int) 60.18 (59.06h), 5-Teresa Hoyle (Met Str) 60,45.

DT, 1-Victoria Gay (Tx Sth) 170'8, 2-Ded! Kavanaugh (Tx) 156'4, 3-Jo Beth Palmer (Tx)

146'0, 4-Lisa Ferry (Hst) 139'7. 3000, 1-Renee Odom (Hst Har) 9:20.0, 2-Carmen Ayala (Austin Str) 9:38.17.

200 (+0.01), 1-Merry Johnson (Met Str) 24.00 (23.7h), 2-Susan Shurr (Tx) 24.13, 3-Charmaine Crooks (UTEP) 24.20 (23.98h).

4x400, 1-Texas (Shurr-Walker-Cook-Turner) 3:38.45, 2-Tiger International 3:39.78, 3-Houston 3:40.00, 4=Texas Southern 3:47.23, 5-Southwest Texas State 3:49.22, 6-Texas/ San Antonio 3:53.29.

LJ, 1-Cynthla Henry (UTEP) 20'9, 2-Kristin Gran (Tx/SA) 19'5½, 3-Robyne Johnson (Tx) 19'0½.

TJ, 1-Terri Turner (Tx) 42'2, 2-Leslie Henderson (Tx Sth) $37'7^{3/4}$, 3-Dedria Smith (Tx Sth) $37'2^{1/2}$.

Sth) 37'2½.

JT, Bronwen Morrison (Un) 162'2; SP, 1Teresa Williford (LSU) 48'0¾, 2-Jacqui Sheffield (LSU) 47'5, 3-Lisa Ferry (Hst) 45'7½,
4-Dorothy Lane (Tx) 45'6½, 5-Jo Beth Palmer
(Tx) 42'5....7-Victoria Gay (Tx Sth) 38'1¾.

HJ, 1-Kym Carter (Hst) 5'10¾, 2-Jan Chesbro (CCTC) 5'10¾, 3-Linda McCurdy (UTEP)

5'834, 4-Renee Nicholls (Kan) 5'7.
10000, Mary Montoya (Tx) 35:33.21.
Scores, 1-Houston 108½, 2-Texas 104, 3UTEP 51, 4-Texas Southern 42, 5-Louisiana
State 34, 6-Rice 31, 7-UT/San Antonio 20, 8-Villanova 10.



RENEE WYCKOFF, Fresno State, won the 3000 at the Fresno Relays in 9:29.75. (Jeff Johnson photo)

BROWN OVER YALE

Providence, Rhode Island, April 7: On a cold and windy day, Brown University trounced visiting Yale University 68-58 in a dual meet.

1500, Pam Gray (B) 4:40.34; 100H, Gerr-ltz (Y) 14.13; HJ, Roberts (Y) 5'6. 400H, Kate Engl|sh (B) 64.47; 3000, Su-san Hay (B) 10:09.16; 4x400, Brown (Johnson-Engl|sh-Gray-Neale) 3:54.9.

WISCONSIN WINS DUAL MEET

Normal, Illinois, April 7: Karen Nitsch's 49'1 mark in the shot led the University of Wisconsin and the rest of the Pete Tegen troops to a 91-53 victory over host Illinois State.

Teammate Sharon Dollins had a good triple jump mark (37'5½) and Nancy Harris won both hurdle races for the home team

5000, Kelly McKillen (W) 17:09,5; 4x100, 1-Wisconsin (Brown-Dollins-Eiring-Jones) 46.4, 2-Illinois State 46.6.

1500, 1-Cathy Branta (W) 4:28,6, 2-Sara Schumacher (IS) 4:30.8, 3-Katje Ishmael (W) 4:34.3.

400, 1-Cookie Lathen (IS) 57.0, 2-Lisa Golemb (W) 57.2; 100, (+1.08), 1-Kris Eiring (W) 11.7, 2-Renee Jones (W) 11.8, 3-Richele Norman (IS) 11.8.

100H (+2.23)/400H, Nancy Harris (IS) 14.7/64.8; 800, 1-Cathy Bowden (W) 2:12.0, 2-Denise Lores (IS) 2:12.4, 3-Maryann Brunn-

er (W) 2:12.5, 4-H||da Perez (IS) 2:12.6. 200 (-0.73), 1-Renee Jones (W) 24,9, 2-Kr|s E||r||ng (W) 25.6; 3000, 1-Kat||e Ishmae| (W) 9:31.5, 2-Sara Schumacher (IS) 9:34.0, 3

Johanna Reneke (W) 9:42.7. 4x400, 1-IIIInols State (Norman-Lathen-Bowden-Springfield) 3:49.6, 2-Wisconsin 3:56.8,

DT, 1-Donna Hollingsworth (IS) 153'5, 2-Diane Nordstrom (W) 142'5, 3-Bobi Neims (IS) 139'7; HJ, Erlish Gwin (IS) 5'8.

LJ, Dorthea Brown (W) 19'6w; SP, 1-Karen Nitsch (W) 49'1, 2-Diane Nordstrom (W) 43'11¹/₄; TJ, Sharon Dollins (W) 37'5¹/₂.

TIINA LILAK 243'7 AT FRESNO BEE GAMES

Fresno, California, April 7: Tiina Lilak from Finland, the world record holder in the javelin and the world champion from last summer's meet in Helsinki, showed the people the advantages of growing up with a spear in your hand when she tossed the javelin 243'7 at the Fresno Bee Games. Lilak's throw is the second-best mark ever, bettered only by her world record and is, of course, a new American All Comers mark. Teammet Tuula Laaksalo threw 192'0 for second place while yet another Finn, Ulla Lundholm, won the disc at 206'9.

Other good marks were turned in by Cal State Hayward's Delphina Banks with a 53.69 lap, Janet Yarbrough with a 20'4% leap in the long pit and Fresno's own Renee Wyckoff who ambled the 3k in 9:29.75.

A busy participant was Hayward's Ticka Simon who competed in three events, but a very unusual combination. Simon was 4th in the 100 hurdles, 8th in the 800 and 8th in the javelin.

SP, 1-Linda Mitchell (Sac St) 44'6, 2-Diane Oswalt (CS Hay) 42'11; 4x100, 1-CS Hayward 46.58, 2-Fresno State 47.50.

1500, 1-Ginny Dunn (SLO) 4:27.99, 2-Diana Figliomeni (Sac St) 4:28.00, 3-Jennifer Abraham (UC Irvine) 4:29.10, 4-Chris Manning (CS Hay) 4:30.19, 5-Renee Wyckoff (Fresno St) 4:31,85.

100H, Roxanne Byrd (Hay) 14.68; HJ, 1-Karen Kraemer (SLO) 5'9, 2-Tonya Mendonca (Fresno) 5'9.

DT, 1-Ulla Lundholm (Fin) 206'9, 2-Diane Oswalt (Hay) 164'2, 3-Brenda Westbrook (UC Irvine) 161'9, 4-Windy Robinson (Un) 159'11, 5-Mary Dentiger (Sac) 157'2.

400, 1-Delphina Banks (Hay) 53,69, 2-Arlene VanWarmerdam (Hind TC) 54.63.

100, 1-Donna Carley (PE) 11.91, 2-Marcella Mariano (CS Bakersfield) 12.18.

LJ, 1-Janet Yarbrough (Hind TC) 20'43/4, 2-Jewell Lovelady (CS Bak) 19'9, 3-Angela Phifer (CS Bak) 19'434.

1-Diane Figilomeni (Sac) 2:11.20, 2-

Chris Manning (Hay) 2:12.58.

400H, Annie King (UC Irv) 62.06; 200, 1-Donna Carley (PE) 24.11, 2-Arlene VanWarm-erdam (Hind TC) 24.31, 3-Rolanne Byrd (Hay) 24.64.

JT, 1-Tiina Lilak (Fin) 243'7, 2-Tuula Laaksalo (Fin) 192'0, 3-Faye Roblin (Fresno)

3000, 1-Renee Wyckoff (Fresno) 9:29.75, 2-Ljsa Gonzales (UC Irv) 9:30.22, 3-Laurie Lopez (SLO) 9:45.92, 4-Lorraine Mercado (UC Irv) 9:51.07, 5-Amy (Harper) Avrit (SLO) 9:55.62.

4x400, 1-CS Hayward 3:48.50, 2-Cal Poly/

SLO 3:50.77, 3-UC Irvine 3:55.22. TJ, 1-Jewell Lovelady (CS Bak) 37'11^{3/4}, 2-Lanette Farnum (SLO) 37'4, 3-Angela Phifer (CS Bak) 37'23/4.

JUNIOR COLLEGE DIVISION

3000, Cathy Demmelmaler (WV) 10:10.50; 4x100, American River 49.39; SP, Dot Jones (MJC) 48'10.

400, Jill Moss (Am Riv) 57.40; DT, 1-Ingrid

Bailey (WV) 144'7, 2-Dot Jones (MJC) 137'5. HJ, Eleanor Ratliff (MJC) 5'8; JT, Ingrid Bailey (WV) 147'9; 4x400, American River 3:56.27.for second place while yet another Finn,

KANSAS STATE INVITATIONAL

Manhattan, Kansas, March 31: Four double winners took care of eight of the fifteen individual events at the Kansas State Invitational. Becky Fettig (Minnesota) won the shot and disc, unattached Norma Lee Asheber captured the 200 and 400, Kelly Wenlock (Kansas State) was tops in the long and triple jumps and teammate Anne Stadler won golds in the 800 and 1500. Weather didn't help the athletes, but good marks were recorded nevertheless.

JT, 1-Roxie McKee (KS) 151'4, 2-Julie Waage (KS) 149'2; SP/DT, Becky Fettig (Mn) 47'11½/147'6.

1500, Anne Stadler (KS) 4:25.1; 400H,

Cathy Gorecki (Mn) 60.9; 5000, Peggy Grundman (Mn) 17:10.0.
200/400, Norma Lee Asheber (Un) 24.7/
57.9; 4x110, Kansas State 47.6.
LJ/TJ, Kelly Wenlock (KS) 18'8¾/36'1½;
800, Ann Stadler (KS) 2:12.8; HJ, Rita Graves (KS) 5'10.

3000, Jacque Struckhoff (KS) 9:32.1.

OCCIDENTAL HEPTATHLON

Eagle Rock, California: Kerry Bell captured the Invitational Heptathlon over 16 competitors on the new Olympic track at Occidental College. Bell, who has been constantly bothered by injuries the past few years, tallied 5603 for her win. Susan Brownell was runner-up with 5417.

1-Kerry Bell 5603 (14.6-5'8¼-44'5½-26.3-19'1½-110'7-2:22.1), 2-Susan Brownell 5417, 3-Laura Mills 5355, 4-Susan Patterson 5212, 5-Lorl Clark 4970. (Note: Results arrived with no site, no date, no affiliation, no places indicated) dicated.)



World record holder and World Champion TillNA LILLAK of Finland was on hand at the Fresno Relays and proceeded to get off the second longest throw ever, 243'7 to win the javelin. (Mark Sherman photo).

HASTINGS INVITATIONAL

Hastings, Nebraska, April 7: Eight teams gathered for the Hastings Invitational, a non-scoring event, but Midland College was the dominant force with eight victories.

The Warriorettes from Midland Lutheran were led by freshman Virgie Bullie who captured the two dashes and anchored the winning. 4x100 relay team. Bullie's margins of victory in the dashes was unusual. She won the 100 by a full second, (that's about 9-10 yards), and the 200 by nearly two full seconds.

Those two stalwarts of Nebraska College weight throwing, Beth Stuart of Kearney and LuAnn Soderling of Nebraska Wesleyan, had at each other for the umpteenth time this year with Stuart winning the disc (144'9 to 137'9) and Soderling taking the gold in the shot (481/2

DT, 1-Beth Stuart (K) 144'9, 2-SuAnn Soderling (NbW) 137'9, 3-Amy Lohrberg (NbW) 134'3; JT, Bennie Stehlik (Concordia) 135'0; SP, 1-SuAnn Soderling (NbW) 48'0½, 2-Beth Stuart (K) 43'2½. 100, 1-Virgie Bullie (Mid) 11.9, 2-Shelley Heny (Con) 12.9; 200, 1-Virgie Bullie (Mid)

24.8 (24.5h), 2-Sarah Reed (K) 26.6.



WESTERN ILLINOIS WINS

Macomb, Illinois, April 7: Western Illinois won a slx-way meet with little problem, lowa's Vivien McKenzle edged Brenda Calhoun in the 100 meters for the best race of the day.

100H, 1-Brenda Calhoun (Un) 13.8, 2-Penny Sellers (WI) 14.0; SP, Shelley Redies (Iowa) $45'5^{1/2}$; 4×110 , 1-Iowa (McKenzje-Taylor-Moore-Jones) 48.6, 2-Northeast Missouri 48.9.

100, 1-Vivien McKenzie (Iowa) 11.8, 2-Brenda Calhoun (Un) 11.9; 1500, Nan Doak (Un) 4:35.6; LJ, Ljsa MOats (NE) 18'8¾. HJ, Myrna Moore (NE) 5'6; JT, Terri

Soldan (Un) 141'9.

Scores, 1-Western Illinois 178, 2-Iowa 136, 3-Northeast Missouri 126, 4-Augustana 40, 5-Bradley 34.

Virginia (Buber-Kelly-Fitzpatrick-

VIRGINIA DOWNS MARYLAND

Charlottesville, Virgina, April 7: Virginia's Michelle Johnson took the 100 hurdles and triple jump and Marita Walton, competing unattached, tossed the shot 53'61/2 for the best performances as Virginia defeated Maryland 94-41 in a dual meet.

4x100, Virginia (Fridy-Coleburn-Fitzpat-rick-Crockett) 48.0; 100, Pam Hudson (Md) 11.8, 2-Sonja Fridy 9va) 12.0. 100H, 1-Michele Johnson (Va) 14.1, 2-

Linda Spenst (Md) 14.1; 400, Phyllis Buber (Va) 57.7.

800, 1-Kim Kelly (Va) 2:10.7, 2-Carolyn Forde (Md) 2:12.8; 1500, 1-Bobbje McGee

(Md) 4:28.0, 2-Michelle Rowen (Va) 4:28.7. 3000, Patty Matava (Va) 9:55.3; 4×400, Virginia (Buber-Kelly-Fitzpatrick-Crockett)

3:55.6.
DT, Vanya Lewis (Va) 145'4; LJ, 1-Sonja Fridy (Va) 19'1, 2-Linda Spenst (Md) 19'0½; HJ, Tamala Penny (Md) 5'6; TJ, 1-Michele (Md) 5'6; TJ, 1-M Johnson (Va) 37'614, 2-Nevada Tinsley (Va) 36'10.

INDIANA WHIPS TWO

Carbondale, Illinois, April 7: The University of Indiana opened its outdoor season on a winning note as it downed Illinois University and Southern Illinois in a triangular meet.

The Hoosiers won both relays plus six individual events on their way to victory. There were two double winners, both from Illinois. Kim Dunlap took the two dashes and Julie Lantis annexed the 1500/3000.

100/200, Klm Duniap (III) 12.03/25.07; 400, Vicky Davis (Ind) 54.49; 800. Tina Parrott (Ind) 2:08.50, 2-Shella Montgomery (Ind) 2:12.89.

(Ind) 2:12.89.
1500, 1-Julle Lantis (III) 4:26.16, 2-Kelly McKnee (III) 4:29.42; 3000, Lantis 9:56.08; 5000, Sally Zack (S III) 17:43.7.
100H, Kelly Graham (Ind) 14.54; 400H, Gretchen Baker (Ind) 61.81; DT, Rhonda McCausland (S III) 145'9; JT, Carla Battaglia (Ind) 157'2.

LJ, Dawn Mann (Ind) 18'11; TJ, Sydney Edwards (S III) 36'934; HJ, Wendy Meyle (III)

4x100/4x400, Indiana 47,24/3:48.73.



SUSAN SHURR, Texas University, voted "Athlete of the Meet" at the Texas Relays for her two fine relay legs.

TEXAS RELAYS

Austin, Texas, April 7: Good track event marks made the Annual Texas Relays a bright spot on the 1984 track calendar.

Midde Hamrin made mincemeat of Francie Larrieu's meet and stadium record in the 5k with her time of 15:29.85, nearly seven seconds faster than the old mark.

Probably the best race of the day was the 1500 with Minnesota's Jody Eder the surprise winner over Deb Pihl and a host of other good middle-distancers in 4:18.1 Morocco's gift to Iowa State, Nawal El Moutawakil smashed Tammy Etienne's meet and stadium record in winning the 400 hurdles in a fine 56.57.

UNLV's Sheila Tarr continued her good heptathlon performing as she won four of the seven events and tallied 5658 for the win.

There were a couple of excellent windaided marks in the 100 and 100 hurdles. Michelle Glover won the sprint in 11.21 and Rhonda Scott of Southern took the barriers in 13,20.

Texas University, which has long claimed good sprinters but never really had them, seems to have gathered a good group this time around. The Longhorns won the 4x100 over favored Houston in 44.64 to 44.66 as anchorwoman Susan Shurr held off Glover. Texas also took the 4x400 in 3:35.73 with Shurr running the leadoff leg. For the first time one can remember, an athlete who did not take part in a single individual event was selected as the meet's outstanding performer when officials voted that honor to Shurr.

On the flip side, Grambling, always noted for their sprinters, has come up with a covey of 800 runners and captured the 3200m relay in 8:41.39.

100H (+3.2), 1-Rhonda Scott (Sth) 13.20, 2-Laura Lim (Az) 13.46, 3-Carol Lewis (Hst) 13.47, 4-Sherifa Sanders (Ok) 13.51, 5-Pat Lavalllas (Hst) 13.84, 6-Teresa Baker (E Ok) 13.94, 7-Kathy Freeman (Sth) 14.11.

1500, 1-Jody Eder (Mn) 4:18.1, 2 Pihi (Kan St) 4:19.0, 3-Tara Arnold 4:20.6, 4-Rebecca Ailison (Tx Chr) 4:23.6, 5-Margaret Smith (Un) 4:25.8, 6-Anne Stadier (Kan St) 4:27.0, 7-Janle O'Connor (Hst) 4:28.4, 8-Dawn Lentsch (Ia St) 4:28.5. 9-Laura Buss (Kan) 4:28.9, 10-Disa Lewis (Rice)

5000, 1-Midde Hamrin (HH) 15:29.85, 2-Christine McMiken (Ok St) 16:00.49, 3-Mary Knisley (Met Str) 16:17.84, 4-Renee Odom (HH) 16:25.9, 5-Isabelle Hozang (Ark) 16:27.2,

(la St) 16:41.8, 8-Batsy Silzer (Kan St) 400H, 1-Nawai El Moutawakii (la St) 56.57, 2-Justine Cralg (Ab Chr) 57.83, 3-Lynn Gambie (Tig Int) 59.25, 4-Rachel Clary (Hst) 59.33, 5-Kathy Freeman (Sth) 59.34, 6-Teresa Hoyle (Met Str) 59.73, 7-April Cook (Tx) 60.89 (59.56h).

HJ, 1-D|sa G|siadott|r (Ai) 6'0½, 2-Kym Carter (Hst) 6'0½, 3-Shelley Fehrman (CSLA) 6'0½, 4-R]ta Graves (Kan St) 5'11¼, 5-Jane Clough (Ok) 5'11¼.

SP, 1-St|ne Lerdahi (Kan) 50'5, 2-Laverne Eve (E Ok) 50'1½, 3-Kathy Dev|ne (Un) 50'1, 4-Teresa Willford (LSU) 48'9¾.

5'73/4-45'13/4-26.39-18'21/2-147'10-2:31.56), Barbro Sjoberg (Angelo St) 5305, 3-Kathy Romsa (Wy) 5163, 4-Karin Lundquist (Angelo St) 5012 (144'6), 5-Connie McKernan (Kan) 4976.

100 (+3.8), 1-Michelle Glover (Hst) 11.21, 2-Kathrene Waliace (TxS) 11.46, 3-Clotee Cowans (NE La) 11.52, 4-Terl Smajstria (Tx) 11.60 (11.50hw), 5-Eunice Jones (Jks St) 11.70, 6-Lille Leatherwood (AI) 11.71 (11.58hw)...9-Donna Dennis (Wa) 12.09 (11.35hw).

4x100, 1-Texas (Smajstria-Turner-Cuthbert-Shurr) 44.64, 2-Houston (Mastin-Giover-Lewis-Cash) 44.66, 3-Washington 45.23, 4-Arizona 45.26, 5-Prairie View 45.32, 6-Texas Southern 45.93, 7-Southern 46.04, 8-Jackson State S Med, 1-Arizona (Winston-Walsh-Lim-Wal-

thera) 1:39.61, 2-Oklahoma 1:40.81, 3-Texas

1:41.68. 4-Arkansas 1:42.93. 4x800,1-Grambling(Knight-Small-Emanuel and John) 8:41.39, 2-Texas 8:43.54, 3-Oklahoma 8:50.91, 4-Houston 8:57,21, 5-Arkansas 9:04.12, 6-Texas/San Antonio 9:07.96.

4x400, 1-Texas (Shurr-Walker-Cook-Turner) 35.73, 2-Arizona 3:36.22, 3-Grambling 91 (3:36.16h), 4-Oklahoma 3:39.89, 5-Houston 3:41.06, 6-Texas Southern 3:41.15 (3:39.18h), 7-Prairie View 3:41.86.

CAROLINA-DUKE CARNIVAL

Durham, North Carolina, April 6/7; Villanova's Patty Bradley scored wins in the 800 and 400 hurdies to nab best performance honors at the Carolina-Duke Track Carnival.

Other good marks were turned in by Joan Nesbitt (NorthCarolina) in the 5k and byMary Ellen McGowan (Villanova) in the 3000.

JT, Sharrie MacKiney (N Car) 150'6; 10000, 1-Madiyn Morreale (N Car) 36:08.3, 2-Ellen Reynolds (Duke) 37:04,5,

HJ, Pat Whitworth (St Aug) 5'6; SP, Shunta Robinson (N Car) 46'2; TJ, Sabrina Douglas (St Aug) 37'01/2.

800, 1-Pat Bradley (VII) 2:04,77, 2-Joanne Kehs (VII) 2:09,18, 3-Debble Grant (VII) 2:09.39.

4x400, 1-St Augustine's (Gardin-Davis-Bradley-Daye) 47,56; 400, Marica Dunkley (St Aug) 56.35.

3000, 1-Mary Ellen McGowan (VII) 9:23.3, 2-Lauren Searby (VII) 9:24.4, 3-Colleen Gallagher (ViI) 9:57.9.

(VII) 58.19, 2-400H, 1-Patty Bradley (VII) 58.19, 2-Debble Grant (VII) 60.83; 5000, Joan Nesblt (N Car) 15:52.9.

1500, 1-Lauren Searby (VII) 4:26.3, 2-Mary Ellen McGowan (VII) 4:30.4, 3-Kathy Ormsby (N Car St) 4:32.8.

DT, Teresa Smith (St Aug) 146'4; LJ, 1-Douglas (St Aug) 20'0¹/₄, 2-Rucker (St Aug) 19'9; 100H, Patricia Davis (St Aug) 13.96.





SHANNON GATES (left) won the Javelin and DEANNA SCHIEDLER captured the 3000 for the University of Oregon in their dual meet with UCLA. The Ducks won easily.

OREGON CRUSHES UCLA

Los Angeles, California, April 7: It was billed as a dual meet between UCLA and Oregon, but somehow Athletics West crept in as did UNLV, Cal State Northridge and a passel of unattached performers. It didn't camouflage the fact that UCLA is not a power in 1984 and that Oregon is. The Ducks even left their good distance runners at home and still won 93-41.

Lorna Griffin (AW) took the shot and disc and UNLV's Inger Peterson won the two sprints. Jan Merrill showed up and ran two good races in the 1500 and 800, but the main event was a foregone conclusion.

JT, 1-Shannon Gates (Ore) 142'2...,4-Tonya Alston (UCLA) 128'0; SP, 1-Lorna Griffin (AW) 54'5, 2-Tonya Alston (UCLA) 43'3.

4x100, 1-UNLV (Nicks-Peterson-Stewart-Hall) 46.45, 2-Oregon 47.91, 3-UCLA 48.21; 1500, 1-Jan Merrill (AGAA) 4:16.0, 2-Claudette Groenendaal (Ore) 4:19.9, 3-Brenda Bushnell (Ore) 4:27.0, 4-Gretchen Nelson (Ore)

4:27,2, 5-Paula Bresnan (UCLA) 4:30.5. LJ, Shejja Nicks (UNLV) 19'11; 400, Michelje Stewart (UNLV) 57,0; 100H, Kay Garnett (Ore) 13.89; 100/200, Inger Peterson (UNLV) 11.81/24.24.

800, 1-Ranza Clark (Ore) 2:06.72, 2-Jan Merrili (AGAA) 2:07.70, 3-Susle Henzel (UNLV) 2:11.62, 4-Stacy Threadgili (UCLA) 2:11.73, 5-Leslie Pratt (CSN) 2:11.73.

400H, 1-Gayle Kellon (UCLA) 59.41, 2-Lisa Nicholson (Ore) 62.11; DT, 1-Lorna Griffin (AW) 193'11, 2-Toni Lutjens (UCLA)

3000, 1-Deanna Schledler (Ore) 9:39.7, 2-Tanla Fischer (UCLA) 9:48.4, 3-Lisa Johnson (Ore) 9:56.9. (Carol Keller, Jamul Toads, won the race In 9:34,7).

4x400, 1-Oregon (Garnett-Hijsenteger-Clark-Nicholson) 3:47.63, 2-UCLA 3:50,63,

MINNESOTA WINS THREE WAY

Minneapolis, Minnesota, April 7: Host Minnesota won ten events on its way to scoring 82 points and victory over visiting Wisonsin/La Crosse (69) and North Dakota State (30).

Double winners were plentiful. Minnesota provided Cathy Gorecki in the 200 and 400 plus Steph Stoltman with wins in the two hurdles and Kellie Benzow who took the 800 and 1500. LaCrosse countered with Cindy Lensmire who had good marks in both the shot and discus (48'11/153'4).

4x100, Minnesota (Chestnut-Wetzel-Shields-Stoltman) 49.1; 5000, 1-Nancy Dietman (ND) 17:01.3, 2-Peggy Grundman (Mn) 17:02.8; 800/1500, Kelile Benzow (Mn) 2:19.1/4:37.0.

100H, Steph Stoltman (Mn) 14.8; 200/400, Cathy Gorecki (Mn(25.3/56.3; 400H, Steph Stoltman (Mn) 62.8; SP/DT, Cindy Lensmire (LC) 48'11/153'4; 3000, Tori Neubauer (LC) 9:36.7.

Scores, 1-Minnesota 82, 2-Wisconsin/La Crosse 69, 3-North Dakota State 30.

GEORGE MASON INVITATIONAL

Fairfax, Virginia, April 6/7: Field eventers provided the best marks as Penn State captured the team title at the George Mason Invitational

Penn State's Marilyn Senz tossed the spear 161'10, teammate Elaine Sobansky threw the shot 53'7½ and yet another Penn Stater, Hanna Humphreys, triple jumped 37'5.

LJ/TJ, Hanna Humphreys (PS) 18'4/37'5; DT, 1-Jodje Smith (W Va) 150'7, 2-Elaine

Sobansky (PS) 146'5.

5000, 1-Natalje Updegrove (PS) 17:14.62,
2-Laura Dewald (Brooks) 17:18.22; JT, 1Marilyn Senz (PS) 161'10, 2-Jodi Smith (W Va)
157'5.

HJ, Rhonda Gainor (GM) 5'8; 4x100, 1-Ms International (Murray-Trent-Hitchcock-Dodson) 46.5, 2-George Mason 47.0.

1500, 1-Doreen Startare (PS) 4:37.64, 2-Paula Renzi (PS) 4:39.03, 3-Debbie Roberson (Ms Int) 4:41.12.

100H, 1-Sophia Hunter (Del St) 14.0, 2-Susan Allan (GM) 14.1, 3-Stephanje Weeks (PS) 14.76; 400, Andrea Thomas (Dolfin-Bronx TC) 54.6.

Bronx TC) 54.6.

100, 1-Tammy Henderson (W Va) 11,87,
2-Pat Dunlap (S Jersey TC) 11.96....6-Darlene
Jefferson (Ms Int) 12.61; 800, 1-Chris Gregorek (AW) 2:10.7, 2-Debble Roberson (Ms Int) 2:12.24, 3-Shola Lynch (Millrose AA)

400H, 1-Sally Anderson (Princeton AA) 60.23, 2-Suzi Schreckhise (Shenandoah Vly TC) 61.1; 3000, Holly Loht (PS) 10:14.5.

4x800, 1-Delaware State (Ray-Collins-Dort-sch-Finney) 9:07.5, 2-Penn State 9:09.1, 3-George Mason 9:13.4.

4x400, 1-Dolfin-Bronz TC (Carter-Stevens-Roberts-Thomas) 3:46.7, 2-Ms International 3:47.0, 3-Boston International 3:52.8.

3:47.0, 3-Boston International 3:52,8. Heptathlon, 1-Sharon Pfister (W Va) 5024, 2-Carla Criste (PS) 4931.

Scores, 1-Penn State 154, 2-George Mason 90, 3-West Virginja 74, 4-Ms International 49, 5-Delaware State 46, 6-Dolfin-Bronz TC 38, 7-(tle) Georgetown and James Madison 17, 9-BITC 15, 10-(tie) Brooks and South Jersey TC 14, 12-Mt St Mary's 13, 13-Princeton AA and Athletics West 10, 15-Shenandoah Valley TC 8, 16-UMES 6, 17-Wagner 5, 18-Millrose AA 4, 19-Eastern Mennonite 2, 20-Starlets TC 1.

SUN ANGEL CLASSIC

Tempe, Arizona, April 7: What can one say against the Sun Angel Track Classic? As the meet began, at 6:00 o'clock in the evening, the temperature was a smooth 74, visibility 45 miles - and the events were filled with top ranked performers.

How can one tell about a meet where 44.68 could get only third in the 4x100? Or a meet where Merlene Ottey placed 7th in the 100?

Event by event, this had to be the Number One meet of the year - to date.

To start things off, Nebraska's Angela Thacker hopped 21'9½ to win the long jump, 5 hurdlers were under 13.80, Monica Joyce galloped 9:14.64 in the 3k, West Germany's Claudia Losch put the shot a mere 63'5½, three 400 hurdlers were under 57 seconds, and Leslie Deniz set a new American record with a toss of 213'11 in the disc.

Check these results!

LJ, 1-Angela Thacker (Nb) 21'9½, 2-Dorothy Scott (Atoms) 20'4½, 3=Sabrina Williams (USC) 20'3¾, 4-Anna Van (Az St) 20'3¾, 5-Cynthia Henry (UTEP) 19'4¾, 6-Maya Benzoor (N Az) 19'1½, 7-Veronica Bell (SCC) 17'9¾.

5000, 1-Lynn Nelson (Az St) 16:25.05, 2-Carol Gleason (SLO) 16:28.48, 3-Janelle Neeley (BYU) 16:40.46, 4-Ellen Lyons (SMTC) 16:44.62.

100H, 1-K|m Turner (UTEP) 13.46, 2-Lor| Smith (Un) 13.51, 3-Gayle Watkins (SCC) 13.72, 4-Lorna Boothe (PE) 13.78, 5-Rhonda Bjanford (Nb) 13.79, 6-Linda Weekly

(Scc) 13.7., 4-Lona Bottle (FL) 13.7., 8-Linda Weekly (Atoms) 14.08, 7-Jill Ross (Can) 14.26. 3000, 1-Monica Joyce (Ire) 9:14.64, 2-Joan Hansen (AW) 9:25.81, 3-Avril McClung (BYU) 9:27.68, 4-Angela Chalmers (N Az) 9:33.58, 5-Ruth Wysocki (Brooks) 9:35.55, 6-Marit Risan (UTEP) 9:37.47, 7-Mwinga Sote (SCC) 9:38.96.

(SCC) 9:38.96.

SP, 1-Claudia Losch (FRG) 63'5½, 2-Ramona Pagel (SDi) 57'4¼, 3-Bonnie Dasse (CA) 56'2½, 4-Peggy Poliack (CA) 54'11¾, 5-Natalie Kaajawahia (Az St) 53'3½, 6-Sharon Hamilton (CS Bak) 49'11, 7-Laura DeSnoo (SDi) 48'3¼, 8-Diana Clemons (Adidas) 48'2, 9-Julie Jones (BYU) 46'11¾.

4x800, 1-LA Mercurettes (Gutowski-Cumbess-Hache-Warner) 8:44.48, 2-Atoms 8:52.55, 3-Arizona State 8:59.11, 4-Wyoming 9:04.88.

3-Arizona State 8:59.11, 4-Wyoming 9:04.88.
JT, 1-Deanna Carr (PE) 177'4, 2-Celeste
Wilkinson (Un) 172'8, 3-Dodie Campbell (Az
St) 171'5, 4-Liz Mueller (CA) 162'5, 5-Deena
Bernsteln (SLO) 158'9.

400H, 1-Edna Brown (Atoms) 56.42, 2-Sandra Farmer (CSLA) 56.57, 3-Angle Wright (Bud) 56.80, 4-Leslie Maxey (Milibrae) 57.52, 5-Colleen Williams-Cozzetio (Moscow USA) 59.02, 6-Nicole Ali (Nb) 59.84.

4x100,1-Nebraska (Blanford-Powell-Badami and Thacker) 44.23, 2-Atoms (Dixon-G.Jackson-Weekly-Nelson) 44.42, 3-Puma (Hodges-Hopkins-Bottle-S.Howard) 44.68, 4-Southern Callfornia Cheetahs (Bell-McCraw-Watkins-Z. Johnson) 45.01, 5-Arizona State 45.67, 6-San Diego State 45.77, 7-Muzik s International 46.07.

S Med, 1-Atoms (Henry-Nelson-G, Jackson-Dixon 52.3) 1:37.88, 2-Nebraska (Blanford-Powell-Thacker-Tate 52.8) 1:38.78, 3-San Diego State 1:40.10, 4-Puma Energizer 5-Arizona State 1:41.69, 6-Muzik International 1:43.80.

HJ, 1-Phyllis Blunston (Adidas) 5'11¹4, 2-Sue McNeal (SLO) 5'11¹/4, 3-Camille Harding (Az) 5'11¹/4.

1500, 1-Ainsley Malloy (BYU) 4:24.11, 2-Gladees Prieur (SLO) 4:25.00, 3-Debbie Vetter (Kangaroo) 4:25.77, 4-Donna Curtis (USC) 4:26.25, 5-Dorlanne Lamberlet (AW) ...9-Cindy Wuss (Atoms) 4:30.07.

100, 1-Sharon Ware (Az St) 11.55 (+0.2), 2-Zelda Johnson (SCC) 11.62, 3-Sandra Howard (PE) 11.71, 4-Barbara Bell (NM) 11.74... -7-Merlene Ottey (Un) 11.93...9-Debbie GReen (UTEP) 12.19.





Two foreign athletes turned in fine marks at the Sun Angel Meet at Tempe, Arizona. Top photo is CLAUDIA LOSCH' West Germany, who threw the shot 63'5½ for victory. Bottom is Ireland's MONICA JOYCE who won the 3k in 9:14,64

DT, 1-Leslie Deniz (Un) 213'11, 2-Inga Manecke (FRG) 208'2, 3-Meg Ritchie (Un) 196'1, 4-Ramona Pagei (SDi) 179'6, 5-Claudia Losch (FRG) 178'5, 6-Julie Hansen (PE) 174'2, 7-Laura DeSnoo (SDi) 173'7, 8-Julie Jones (BYU) 164'5, 9-Natalie Kaalawahia (Az St) 158'5, 10-Diane Clemons (Adidas) 129'10

4x400, 1-Atoms (T.McIntosh-E.Brown-G. Jackson-Dixon) 3:35.67, 2-LA Mercurettes 3:40.45, 3-Muzik International 3:40.64, 4-Atoms 'B' 3:41.75, 5-San Diego State 3:47.41, 6-USC 3:48.37.



EVELYN ASHFORD opened her 1984 sprinting season with this 11.16 clocking over 100 meters at the Santa Monica All-Comers Meet. (Bill Leung, Jr, photo).

ASHFORD 11.16/22.75 IN OUTDOOR DEBUT

Santa Monica, California, April 14: Confusing the experts who were expecting Evelyn Ashford to make her outdoor debut at the Mt. SAC Relays, the ace sprinter showed up at a Santa Monica City College All Comers Meet and proceeded to reel off, (a great column) two legal, speedy sprints in 11.16 (wind +0.32) and 22.75 (wind +1.93).

There were other fine marks including the nation's best performance to date in the shot at 58'8 by Lorna Griffin. Griffin also had her season best in the disc at 208'0.

Michelle Hopper covered 1500 meters in her best-ever with a fine 4:17.4 and also took the 800 in 2:08.60.

1500, 1-Hopper (PE) 4:17.4, 2-Sheila Ralston (PE) 4:26.7; 100H, 1-Marlene Harmon (PE) 14.40, 2-Joan Russell (CA) 14.81; HJ,(tle) Kerry Bell (CA) and Montez (Villaclemete) 5'8; LJ, Sandy Crabtree (CA) 19'6¹/₄; JT, Olivera (CA) 147'9; SP, 2-Bonnie Dasse 52'7; DT, 2-Kaylor (Un) 171'0, 3-Toman (Con) 165'7, 4-Lutjens (UCLA) 158'5.





Oh to be in Britain now that the Olympic Games are near! Seems the Vidal Sassoon Salons in London are offering complimentary haircuts to members of the Olympic team. To arrange a 'new look' for Los Angeles, athletes should ring for an appointment.....What's the richest All-Woman Marathon? Why it's the Avon run in Paris on 23 September. They're giving away \$65000.....

The May Company, a prestigious chain in California, advertised "Come and meet the USA's top Olympic hopefuls". The first name on the list was Earmon Coghlan who hails from Ireland. Also listed was Lester Hayes, LA Raiders cornerback ..Barbara Moro didn't throw the javelin 179 feet in 1983. She threw it 179'10.....

Wanta surround yourself with javelin hopefuls? Go to the University of Florida. Seems a covey of the spear throwers went south to get the benefits of the coaching of Scott Irving, formerly at the University of Oregon. Among those on hand are Barbara Moro, Roz Rouse, Karin Martin and Suzie Ray....

Don't get confused, but that's Melody Jones at BYU and Meledy Smith at Washington..... Both Smith and Jones are long jumpers....Let's all get a few things straight about our sport. One, there is no such thing as a 'high' or 'low' hurdle race. There is a race called the 100 meter hurdles and the 400 meter hurdles. The distance being run determines the height of the hurdle. They're not called the 100m high hurdles or the 400m low hurdles.....While on our soap box, remember one runs the 100 meter FINAL, not the 100 meter finalS.....

Named Purdue's female "Athlete of the Month" for March is sprinter-hurdler Alicia Bass.....Kathy Switzer, Avon's high priestess, has received the National Honor Award sponsored by the President's Council on Physical Fitness. Kate has been in the sport for a long, long time. Deserves it....

Bob Crosby said it years ago. "I don't want to be the best singer in the world, I just want to be the best singer in my family". That's the way it is in Houston. With Rice, Houston and Texas Southern all there, all they want to be is the best track team in the City.....

From the Head Office, "Athletes who reach the Olympic Trials qualifying marks must ENTER the Trials as soon as possible." Contact Special Events, LA Times, Los Angeles, California 90053.

Leann Warren, collegiate record holder at 800, 1500 and mile, has been granted another season of eligibilty by the NCAA.....Here's a rather interesting development: Oregon's Lisa Martin, who hails from Australia, won her first-ever marathon, the Australian Olympic Marathon Trial, in 2:35:05. Last week the Aussies named their Olympic team. You guessed it. Martin didn't make it.

Please, Meet Directors and SID's. Learn the difference between a "heat" and a "flight".....

A statement in a news release from Montana State reads, "They have an excellent facility 'down there' at Brigham Young". Not too many schools can say BYU is 'down there'....

Track and Field Writers of America have named Ramona Pagel as Athlete of the Month for March.....The South Dakota State Invitational was called off due to bad weather.... Ah, yes, we return with some Names I Like: How about Maura Bookout from Azusa Pacific, Sandy Meals from Illinois State or Sandy Seales from Southeast Missouri, then there is Donna Itchnose from the State of Washington and finally Lori Overleaf from the Ohio high school circuit sent in by Barb Lawson.....Evelyn Ashford is not going about things in the right way to make herself popular. Her latest was, "I think I'm the best of the natural athletes and she's (Marlies Gohr) the best of the robots".

Remember "Did they or Didn't They?" in last month's issue? Fresno State claiming a win over UCLA who said it was non-scoring. Blame has now been put upon an over-zealous Sports Information person at Fresno State and the official word is the meet was non-scoring. Ah those boosters!

Just to be consistent, our favorite happy person, Carol Lewis, did it again at the TAC Championships. Seems an official called her first jump a foul because she walked out the side of the pit, and Ms. Lewis spent the rest of the afternoon uttering things and, as usual, scowling....Don't you enjoy radio's (and TV's) 'Sports News'? You get pro football scores. Pro baseball scores, Pro basketball scores, Pro hockey scores, Pro tennis news, Pro golf news and anything else involving money. Avery Brundage was right when he said "pro sports belong on the entertainment pages, they're not Sport, they're business.'



PATRICIA McGOVERN, Washington D.C., breaks the tape of the Avon 10k race in Atlanta, Georgia, in a time of 35:53. Kim Burns was second in 36:03 and Leslie McMullen third in 36:18. (Rodney Ratcliffe photo).

HIGH SCHOOL TRACK by Rich Ede

LAGUNA BEACH TROPHY MEET

Laguna Beach, Cal, March 30/31: Mission Viejo, entering only a girl's team, won the combined score championship (varsity and frosh/soph for both boys and girls), scoring 190½ points. Winning every event over 440 yards and placing 2-3-6 in the triple jump, Mission Viejo overcame an excellent triple by Camille Robertson (Redlands) who took both hurdles (16.1/48.3) and the triple jump (36'8).

100/220, Lambert (Foothill/Tustin) 13.0/26.4; 440/880, Long (MV) 61.7/2:27.1; Mile, Daly (MV) 5:20.3; 2M, Moure (MV) 11:23.9. 110H/330H6TJ, Camille Robertson (Redlands) 16.1/48.3/36'8¹4:

4x110, Foothiii 53.0; 4x440, Rediands 4:14.0; HJ, Ray (Corona) 5'2; LJ, Williams (MV) 16'9'4; SP/DT, Weenig (Laguna Beach) 37'7'4/130'5.



TANYA McINTOSH, St. Francis Prep, NY. (Jeff Johnson photo).

200, Garner (Valencia) 26.32; 400, Carina Quezada (St. Lucy's/Giendora) 58.57; 1600, Quezada 5:20.04; 3200, Kenny (Val) 11:19.04; 300H, Newland (Val) 46.99; 4x100, Valencia 49.99; 4x400, Valencia 4:09.6; SP, Dumas (Paraciete) 36'11½; TJ, 1-Kim Taylor (Val) 36'9¼w, 2-Casten (Desert) 36'6¼w; LJ, Smith (Eisinore) 17'7w; HJ, Dysinger (Par) 5'2.

HAWTHORNE INVITATIONAL

Hawthorne, Cal, April 7. Kirsten O'Hara (Palos Verdes) dominated this distance carnival with her 1500/3000 double despite nagging injuries which have hampered her speed this season.

1500, 1-K isten O'Hara (PV) 4:43.1, 2-Laura Cartavera (Mira Costa/Redondo Beach) 4:48.0; 3000, 1-O'Hara 10:03.0, 2-Painter (Wison/LB) 10:36.7.

ORANGE COUNTY CHAMPIONSHIPS

Mission Viejo, Cal, April 7: Marianne Bullard (Esperanza/Anaheim) took the 400, 800 and 300H (58.10/2:14.7/44.40) to lead Easperanza to the County Championship. The meet results show excellent results in the 3000, especially for a windy meet.

100, Trish Aubuchon (Esperanza/Anaheim) 12.21w; 200Rogers (University/Irvine) 24.39w, 2-Aubuchon 24.71w; 400, Marianne Buliard (Esp) 58.10; 800, 1-Buliard 2:14.7, 2-Laura Chapell (Irvine) 2:14.9

Chapell (Irvine) 2:14.9. 1500, Schnelder (Edlson/Huntington Beach) 4:49.0; 3000, 1-Ritchot (Edlson) 10:12.5, 2-Scott (Tustin) 10:20.9, 3-Lies (Loara/Anahelm) 10:29.6, 4-Dally (Mission Viejo) 10:38.5; 100H, Kally (Canyon/Anahelm) 15.00; 300H, Bullard 44.40, 2-Ames (El Modena/Orange)

4x100, Edison 50.92; 4x400, Esperanza 4:01.9; HJ, Carrasco (Anaheim) 5'8; LJ, Phillips (Cypress) 17'11'4w; TJ, Ames 37'8w, 2-Kirven (Woodbridge/Irvine) 36'7'4w; SP, Von Boxtel (Anaheim) 39'3; DT, Weenig (Laguna Beach) 118'4; Team, Esperanza 62, Edison 49, El Modena 34.

13 21 188

MICHELE EITAPENCE, Rutland HS, Vermont. (Jeff Johnson photo).

BURBANK INVITATIONAL

Burbank, Cal, April 7: 2M, Sylvia Mosqueda (San Gabriel) 11:22.9; 330H, McCauley (Hoover/Burbank) 47.0; 4x110, Kennedy (Granada Hills) 49.6; 4x440, Beverly Hills 4:06.2; SP, Day (BH) 39'1.

VALENCIA INVITATIONAL

Placentia, Cal, April 7: With most Orange County schools at the country championships, this looked at time like an intrasquad meet, but the competition was real, Valencia is simply pretty strong.



DENISE MITCHELL, Edgewood HS, NJ. (Jeff Johnson photo).

BISHOP AMAT INVITATIONAL

Walnut, Cal, April 7: Carla Gasman had a busy day, winning both hurdles and the triple jump (15.42w/46.9/36'2w) at this prestigious meet held on the urethane at Mt. SAC. Paula Ready and her Poly/Long Beach teammates served notice of their speed as she claimed the 100 (11.78) and Poly won 400, 600 and 1600 relays. (Editor Vince will like the discus winner!)

100, 1-Paula Ready (Poly/LB) 11.78, 2-Faye Robinson (La Puente) 12.19; 200, Robinson 24.62w, 2-Michelle Banks (El Dorado/Placentia) 24.86w, 3-Pam Hill (Poly) 25.42w; 400, Banks 56.93.

800, Marcia Escoboza (El Dorado) 2:17.8; 1500, Julie Cooper (ED) 4:51.8; 3000, April Acosta (Walnut) 10:39.1.

100H/300H/TJ, Carla Gassman (Glendale) 15.42w/46.9/36'2w; 4×100, Poly 48.42; 4×400 Poly 4:05.2; 600 Med, Poly 1:18.4; DMed, San Marino 13:05.9.

HJ, Susle Salka (Crescenta VIy) 5'2; LJ, Brandy Garnett (Nogales/Covina) 17'11¾; SP, Cheryl Valdiva (Schurr) 37'7¾; DT, LI! III (Nogales) 119'11.

MAXIE SETS 400H MARK

Tempe, Arizona, April 8: Leslie Maxie (Mills/Millbrae, Cal, junior), competing for the Millbrae Lions TC, established a new American Junior and high school record in the 400m hurdles at the Sun Angel meet at Arizona State University. Maxie ran 57.52 to take .08 off the old record set just last season by Gayle Kellon. Maxie is a bonefide multi-event prospect too.

ROLLING HILLS INVITATIONAL

1600, Painter (Wilson/Long Beach) 5:21.06; 3200, Donahue (Torrance) 11:35.36; 4x200, Lynwood 1:49.65; LJ, Johnson (Torrance) 17'21/2; SP, Barnes (Narbonne) 37'91/4

VENTURA RELAYS

Ventura, Ca, March 31: Since Ventura HS hosts one of the biggest all-girl meets in Southern California, their co-ed Ventura Relays doesn't have a large girl's division. Outstanding mark of the day was a 41'41/2 shot performance by Adams of Antelope Valley.

HJ, Meadors (Newbury Park) 5'2; LJ, Castillo (Slmi Vly) 17'2w; TJ, Espinoza (Ven) 34'6w; DT, Simon (AV) 111'7; Team-Simi Viy.

EISENHOWER INVITATIONAL

Rialto, Ca, March 31: Chewaukii Knighton of Locke/LA was her usual spectacular self at the always-windy meet, winning the 100, 400 and 100 hurdles (11.98/58.57/14.29). Pam Alexander (Arlington/Riverside) continued to dominate the shot with a 44'01/2 mark.

100, Chewaukii Knighten (Locke/LA) 11. 98w, 2-Trish Giddens (Locke) 12.22w; 1500, Gorman (Bonita Vista/Chula Vista) 5:00.85; 3000, Bjsplinghoff (Clark/Las Vegas) 10:44. 53; 100H, Knighten 14.29w, 2-Ford (Gardena) 14.95w; LJ, Giddens (Locke) 17'5w; TJ, Blackwell (Gardena) 34'1½.

BAYOU CLASSIC

Houston, Texas, March 31: Heats, semis and finals in everything up through 400 meters took its toll on the usually outstanding marks. rendering the results merely excellent.

Kim Whitaker (New Braunfels) won her 1500 heat in 4:36.07, then passed the final to win the 3000 in 9:42,40.

Casualties of the semis included a 47.6 400R by Yates, a 56.65 400 by Jolanda Jones (Alief Elsik). Jones did win the long jump at 19'3. LaMarque parlayed a lot of speed depth into its runaway team win.

100, 1-Jackie Bajley (LaMarque) 12.41, 2-Tyrnn Luckett (LM) 12.45; 200, 1-Luckett 25.48 (25.45s), 2-Zenia Bajley (LM) 25.58, 3-25.48 (25.495), 2-Zenia Bailey (LM) 25.58, 3-Cynthia Edward (BT Washington) 25.61; 400, Sylvia Byrdson (Silsbee) 54.91, (55,51h/55. 185), 2-Mary Miller (Madison) 57.53, 3-JoAnn Caraway (Aldine) 57.56 (57.14h), 4-Lisa Green (Silsbee) 58.15 (57.91h).
800, Denise Daley (Clear Lake) 2:22.4; 1500, Catherine Spradley (Stratford) 4:57.95,

Kim Whitaker - New Braunfels - 4:36.07h. Wendl Pena (Aljef Elsik) 4:57,5h); 3000, Kim Whitaker 9:42,40, 2-Laura Wilson (St Johns) 10:19,76, 3-Chris Jasek (MacArthur/Irving) 10:34.90.



CLAIRE CONNOR, Rahway, NJ, HS. (Jeff Johnson photo).



BOBBIE McGEE, West Side HS. (Jeff Johnson photo).

100H, 1-Sheryl Mitchell (Spring) 14.25, 2-Jackle Bailey (LM) 14.29, 3-Monica Hayes (Madison) 14.38, 4-Karen Geaslin (Deer Park)

(Madison) 14.38, 4-Rafen Geasijn (Deer Park) 14.93; 300H, 1Hayes 45.5,
HJ, Holly Evans (Cypress Creek) 5'3¾; LJ,
Jolanda Jones (AE) 19'3; SP, Rhonda Rogers
(Madison) 39'1½; DT, Latricia Frank (LM)
144'11; TJ, 1-Kim Ross (Aldine) 36'7, 2Caraway 36'3.

4x100, Ball/Galveston 47.15, 2-LaMarque 48.13 (47.7h), 3-Aldine 48.27, 4-BT Washington 48.32 (47.9h); 4x400, 1-Madison 3:52.84, 2-Silsbee 3:53.77, 3-Jones 3:57.29, 4-Aldine 3:58.08.

Scores, 1-LaMarque 80, 2-Madison 50, 3-Aldine 43.

MISSION VIEJO INVITATIONAL

Mission Viejo, Cal, March 24: Laura Chapel (Irvine) claimed athlete of the meet honors for her 880/mile double, but Beverly Hills, without a single individual win, copped the team title.

100, Michelle Banks (El Dorado/Placentia) 12.34; 220, Banks 25.03, 2-Janice Farwell (Millikan/Long Beach) 25.11; 440, Farwell

880/Mile, Laura Chapel (Irvine) 2:16.73/ 5:16.10; 2M, Hensen (Newport Harbor) 11:11.

110H, Helen (Jordan/LB) 15.58; 300H, Syephanle Lamar (Indlo) 47.63; 4x110, LB Jordan 50.73; 4x440, Irvine 4:07.10.

HJ, Leslie Babcock (Artesla) 5'2; LJ, Tanya Ransom (El Toro) 17'6; TJ, Kirven (Woodbridge/Irvine) 35'5¼; DT, Weenig (Laguna Beach) 124'0; SP, Dumas (Placentia) 37'6½,

Scores, 1-Beverly Hills 51, 2-Mission Viejo 44, 3-LB Millikan 40.

SANTA BARBARA RELAYS

Santa Barbara, Ca, March 24: The notoriously slow La Playa Stadium track didn't slow down the distance medley teams as Buena (Ventura) and Thousand Oaks battled to a tight finish with both timed in 12:49.5 with Don Pueblos/ Santa Barbara also dipping under 13 minutes.

100, Craven (Centennial/Compton) 13.0; 100, Craven (Centennial/Compton) 13.0; 2M, McCarty (Buena/Ventura) 11:29.3; HJ, Kristin Bringaard (Santa Ynez) 5'2; LJ, Carla Gasmen (Glendale) 16'7½; TJ, Debble Hansen (Buena) 35'7; SP, Driscoll (Simi Valley) 37'9½; DT, Gary (Cabrillo) 107'5; 4x110, Dos Pueblos/SB 52.0; 4x440, Thousand Oaks 4:06.0; 880yMed, Dos Pueblos 1:53.5; DMed, 1-Buena 12:49.5, 2-Thousand Oaks 12:49.5, 3-Dos 12:49.5, 2-Thou Pueblos 12:55.2.

Scores, 1-Thousand Oaks 511/2, 2-Dos Pueblos 48, 3-Simi Valley 29.

PASADENA GAMES

Pasadena, Ca, March 31: Carrie Franklin (Muir/Pasadena) was the top performer at the Pasadena Games with a hurdle double (14,46/ 45.33), and teammate Lana Cantrell turned a sprint double (11.96/26.66) to highlight some excellent short races.

Winner of the 3000, appropriately enough, was Winner of San Diego's Torrey Pines in an excellent 10:26.54.

100, Lana Cantrell (Muir) 11.96, 2-Phillips (Kennedy/Granada Hills) 12.24; 200, Cantrell 26.66; 400, Wilson (Muir) 56.25.

800, Watkins (Poway) 2:21.20; 1500, Sheflo (Poway) 4:48.15, 2-Dyer (Patrick Henry/SD) 4:52.34, 3-Silva (Kennedy) 4:52.48; 3000, Winner (Torrey Pines) 10:26.54, 2-Basore (Pasadena - frosh) 10:59.62.

100H, Carrie Franklin (Muir) 14.46; 300H, Franklin 45.33.



1984 USA INDOOR LIST

We list here the 1984 USA Indoor List. We show performance, place in the competition, athlete's name, affiliation, site of the competition and date. Please send additions and/or corrections to WTFW, P.O. Box 850, Cedar Glen, Ca 92321. We have used the following symbols: \$=Intermediate time; h=heat; q=quarter-final; s=semi-final; Q=Made in qualifying round; t=tie; P=Mark made in Pentathion competition; d=Disqualified; t=Not a US citizen. Hurdles, field events, relays and pentathion marks will appear in the next issue of WTFW.

50 YARD		Taranta	0.17	6.97h	(1)	Lynn Gambie (PV)	Okiahoma City	/2-11
5.81 5.90	(1) Allce Brown (WCAC) (4) Angela Thacker (Nb)	Toronto	2-17	6.98	(4)	Angela Williams† (TSU/Tri)	Johnson City	1-21
				6.98s 6.98h		Debble Greene (UTEP) Lisa Hopkins (PE)	Baton Rouge Los Angeles	1-28 2-10
50 METE 6.28	RS (*=Hand time +0.24) (2) Alice Brown (WCAC)	Rosemont	1-29	6.98		Lori Risenhoover (Adams St)	Kansas City	2-26
6.34	(2) Angela Thacker (Nb)	Sherbrooke	1-15	6.99		Kathy Harrison (Army)	New Haven	1-22 2-17
6.34*	(1) Eunice Jones (Jks St)	Jackson Rosemont	2-27	6.99		Charon Green (Ind) Cathy Barber (Ky)	Bloomington Gainesville	3-02
6.38	(3) Michelle Glover (Hst) (5) Elaine Jones (Iowa)	Rosemont	1-29					
6.44*	(2) V[v]en Brown (Jks St)	Jackson	2-27 1-29					
6.45h 6.47h	(1) Kris Eiring (Wis) (3) Davera Taylor (Iowa)	Rosemont	1-29	60 METER				
6.48	(3) Wenda Vereen (NJ HS)	Sherbrooke	1-15	7.18 7.28		Alice Brown (WCAC) Chandra Cheeseborough (AW)	Tokyo Osaka	3-10 1-16
6.49h 6.52h	(4) Sybii Perry (Wis) (5) Lisa Hopkins (PE)	Rosemont Rosemont	1-29	7.36	(1).	Janet Davis (FI St)	Lafayette	2-03
6.53h	(3) Caren Askew (Gaz Int)	Rosemont	1-29	7.41		Marita Paynet (Fi St/Can) Randy Givens (Fi St)	Lafayette Lafayette	2-03
6.54* 6.57h	(3) Gwendolyn Williams (MV) (4) Renee Jones (Wis)	Jackson Rosemont	2-27	7.47		Peterson (Un)	Osaka	1-16
6.61h	(3) Jackje Washington (Hst)	Rosemont	1-29	7.49h 7.49		Esther Hope (Jks St)	Lafayette	2-03
6.64t* 6.64t*	(4) Lorna Chatman (Jks St) (4) Hollette Flowers (Sth)	Jackson Jackson	2-27 2-27	7.50h		Kris Eiring (Wis) Barbara Frazier (TSU)	Madison Lafayette	2-18
6.66h	(4) Kim Duniap (III)	Rosemont	1-29	7.50		Davera Taylor (Iowa)	Louisvellle	2-03
6.68	(6) Gervalse McCraw (SCC)	Sherbrooke Syracuse	1-15	7.51h 7.54h		Michelle Finn (Fl St) Regina Felder (Ky)	Lafayette Lafayette	2-03
6.74* 6.74*	(1) Tanya Reed (Rutgers) (6) Dannette Young (AI A&M)	Jackson	2-27	7.56h	(3) 5	Sybi! Perry (Purdue)	Lafayette	2-03
6.74*	(7) Cefornia Polk (Al A&M)	Jackson	2-27	7.59 7.64s		Vivien Brown (Iowa) Odessa Smalls (Mich St)	Madison Windsor	2-18 1-28
				7.70s	(2)1	Marcelle Kendall (Mich St)	Windsor	1-28
55 04575	DOUGO WA DOG (to Use of New 10.04)			7.74	(5)F	Ford (TSU)	Louisville	2-03
6.62	RS/60 YARDS (*=Hand t me +0.24) (1) Alice Brown (WCAC)	New York	2-24					
6.65	(1) Chandra Cheeseborough (AW)	Dallas	2-04	200 METE	DC /	*=Hand time +0.24; @=220y -0.10	1)	
6.69 6.71h	(1) Merlene Ottey† (Nb/Jam) (1) Angela Thacker (Nb)	Lincoln Syracuse	2-11 3-09	23.65	(1)	Grace Jackson† (Atoms/Jam)	West Point	2-19
6.72s	(1) Janet Burket (Nb/Jam)	Syracuse	3-09	23.77h@	(1)	Wenda Vereen (NJ HS)	New York	2-24
6.74h 6.76	(1) Michelle Glover (Hst) (3) Sandra Howard (PE)	Ft Worth New York	2-17 2-24	23.78@ 23.83h@	(1)	Valerie Brisco (WCAC) Caren Askew (Gaz Int)	New York New York	2-24
6.77	(4) Jennifer Inniss† (CSLA/Guy)	New York	2-24	23.93@	(2)	Alice Jackson (Un)	New York	2-24
6.79	(5) Wenda Vereen (NJ HS)	New York	2-24	24.05	(1)	Janet Dodson (Morg St) Angela Williams† (TSU/Tri)	Boston Boston	2-10
6.79 6.79s	(1) Kathrene Wallace (Tx Sth) (2) Michelle Finn (Fl St)	Kansas City Syracuse	3-09	24.07h@	(2)	Zeida Johnson (SCC)	New York	2-24
6.80h	(1) Joyann Clark (E Mich)	Ypsilanti	2-18	24.12 24.16h@	(1)	Tami Henderson (W Va) Gwen Gardner (LAM)	New Haven New York	3-04 2-24
6.81 6.81h	(3) Marlta Payne† (FI St/Can) (2) Teri Smajatrie (Tx)	Lincoln Ft Worth	2-11	24.19	(1)	Diane Dixon (Atoms)	West Point	2-19
6.81h	(1) Gwen Torrance (Ga)	Baton Rouge	2-25	24.27 24.35h	(3)	Barbara Frazier (TSU) Terri Dendy (G Mason)	Boston New Haven	2-10 3-03
6.82 6.82s	(6) Zeida Johnson (SCC) (1) Mary Boiden (Tn)	New York Baton Rouge	2-24	24.41h@	(1)	Lisa Hopkins (PE)	New York	2-24
6.83h	(3) Katrice Harris (Rice)	Ft Worth	2-17	24.42h@	(2)	Gervaise McCraw (SCC)	New York New Haven	2-24
6.83s 6.84h	(5) Barbara Bell (N Mex) (1) Cecellia Nunez (Rice)	Syracuse Ft Worth	3-09 2-17	24.51 24.53*	(2)	Renee Henderson (Pitt) Sherri Funn (Ms Int)	Fairfax	1-15
6.86	(1) Brown (Mich HS)	Ann Arbor	2-10	24.72	(1)	Nicole Williams (NY HS)	Brooklyn	2-04
6.86h	(2) Jackie Washington (Hst)	Ft Worth Baton Rouge	2-17	24.76h@ 24.77h@	(2)	Michelle Stewart (UNLV) Kim Dunlap (III)	New York New York	2-24
6.86s 6.86	(2) L[iiie Leatherwood (Ai) (3) Janet Davis (Fi St)	Gainesville	3-02	24.80	(1)	Beverly Roman (PAL)	Aliston	1-29
6.87h	(3) Tara Mastin (Hst)	Ft Worth	2-17	24.84 25.03h@	(2)	Lorna Boothet (Un/GB) Robin DeSeignora (NY HS)	Princeton New York	2-24
6,86h 6.88	(1) Brenda Cilette (Fi St) (5) Elaine Jones (Iowa)	Baton Rouge New York	1-27	25.04*	(1)	Michele Collins (Del St)	Princeton .	1-29
6.88	(1) Carion Blackmant (S III/???)	Charleston	2-11	25.18 25.21	(1)	Kathy Harrison (Army) Odessa Small (Gramb)	Princeton Princeton	2-26
6.88	(3) Rufina Ubah† (Mo/Nig) (2) Rhonda Bianford (Nb)	Lincoln Lincoln	2-25	25.34*	(1)	Connie Hitchcok (Ms Int)	Fairfax	1-15
6.89h	(3) Patricia Duniap (S Jer TC)	New York	2-24	25.34* 25.37	(1)	Zanderland Dixon (Morg St) Jackje Blackwell (NY HS)	Fairfax Brooklyn	1-15 2-04
6.89 6.89h	(2) Regina Felders (Ky) (2) Inger Peterson (UNLV)	Baton Rouge Syracuse	2-26 3-09	25.44*	2000	Tanya McIntosh (NY HS)	Brooklyn	1-09
6.89s	(6) Sandra Smith (Ga)	Syracuse	3-09					
6.90h 6.91	(1) Michelle King (LSU) (2) Taylor (Az JC)	Baton Rouge Flagstaff	2-25	300 YAR	DS (*	=Hand time +0.24)		
6.92	(2) Lisa Thompson (Ohio St)	Charleston	2-11	33.02	(1)		Lincoln	2-25
6.92h	(4) Valerie Brisco (WCAC) (1) Diane Dixon (Atoms)	New York New York	2-24	33.94*\$ 34.59	(d)	Wenda Vereen (NY HS) Elaine Jones (Iowa)	New York Champaign	3-05 3-03
6.92 6.93h	(2) Jocelyn Tatum (PV)	Oklahoma Cit	y 2-11	34.67	(2)	Sybii Perry (Purdue)	Champaign	3-03
6.93	(1) Terri Dendy (G Mason)	Fairfax Johnson City	2-19	34.76 34.78	(1)		Princeton Lincoln	2-25
6.94s 6.94h	(2) Barbara Frazler (TSU) (3) Randy Givens (FI St)	Baton Rouge	1-28	34.88	(3)	Odessa Smalls (Mich St)	Champaign	3-03
6.94*	(3) Sharon Ware (Az St)	Albuquerque	2-03	34.93 34.94	(1)	Tanya McIntosh (NY HS) Mary Bolden (Tn)	Aliston Baton Rouge	3-03 2-26
6.94* 6.94	(1) Tammy Henderson (W Va) (2) Sherr! Funn (Ms Int)	Annapolls Fairfax	2-17	34.94	(4)	Teresa Rozier (Purdue)	Champaign	3-03
6.95	(3) Lisa Winston (Az)	Flagstaff	2-11	35.04*	(1)		Princeton Oklahoma Cit	1-14
6.95h 6.95h	(2) Cathy Bridges (Mich) (3) Devera Taylor (Iowa)	Ypsilanti New York	2-18	35.13h 35.26	(1)		Oklahoma Cit Champaign	2-11
6.95s	(3) Kris Eiring (Wis)	New York	2-24	35.26	(2)	Morris (LSU)	Champaign	2-18
6.95h 6.96h	(1) Eldece Clark (Hamp Inst) (1) Pam Marshall (CA)	Kansas City Los Angeles	2-25	35.33 35.43	(2)	Michelle King (LSU) Tina Walls (AI)	Baton Rouge Baton Rouge	2-26
6.96h	(1) Kelly Jackson (Un)	Oklahoma Cit	y 2-11	35.50	(1)	Adrianne Diamond (Ind)	Bloomington	1-28
6.96h	(2) Nzael Kyomo (Ab Chr)	Oklahoma Cit Johnson City		35.54t 35.54t	(1)	Novalta Samuels (Tx A&M) Evan Williams (PV)	Baton Rouge Baton Rouge	1-28 1-28
6.97s 6.97	(3) Veronica Findley† (Tn/Jam)(1) Odessa Smalls (Mich St)	Ann Arbor	2-11	35.59	(2)		Allston	3-03
1 (325)(327)								

35.63h (1) Cathy Barber (Ky) 35.64* (2) Lori McCauley (Adidas) 35.67* (2) Diane Dixon (Atoms) 35.68 (3) Michelle Collins (Del St) 35.74 (2) Michelle Thompson (Ohio St) 35.75 (1) Denise Blackmannt (S III/???) 35.85 (3) Jackle Malone (Wis) 35.86h (1) Leisa Davis (Un) 35.87 (4) Deldre Jackson (PV) 35.91 (3) Rufina Ubaht (Mo/Nig) 35.92h (1) Regina Feider (Ky) 35.94 (2) Sharon Green (Ind) 35.97 (5) Connie Burnett (Mich St) 35.89 (1) Angela Thacker (Nb) 36.00h (1) Sherifa Sanders (Ok) 36.00h (2) Clara Hairston (Aub) 36.06h (2) Clara Hairston (Aub) 36.07 (1) Dorice Washington (E Ok) 36.12 (6) Katrice Harris (Rice) 36.19h (2) Shonda James (Ind St) 36.21 (4) Holly Ashmore (Nb) 36.21 (4) Kelly Mathews (Iowa St) 36.23 (3) Tracey Neison (Tn) 36.24h (1) Nina Thompson (Wich St) 36.35 (1) Galj Conway (Air Force) 36.36h (2) Cookle Lathan (III St) 36.37h (2) Karen Brown (Wich St) 36.36h (2) Cookle Lathan (III St) 36.37h (2) Karen Brown (Wich St) 36.36h (3) Nzael Kyomo (Ab Chr) 36.43 (4) Kristi Allen (Ind) 36.44 (5) Patsy Sommerset (LSU) 36.57h (2) Cassandra Bowden (III St) 36.67h (2) Janice Marshall (E Ok) 36.77h (3) Estmilo Courlington (Bradley) 36.82 (2) Trish Johnson (Ark)	Baton Rouge Princeton Princeton Princeton Bloomington Cedar Falls Ok City Bloomington Ok City Baton Rouge Lincoln Baton Rouge Bloomington Champaign Lincoln Norman Princeton Baton Rouge Fayetteville Baton Rouge Cedar Falls Princeton Lincoln Lincoln Lincoln Cedar Falls Ok City Col Springs Cedar Falls Ok City Omaha Bloomington Baton Rouge Cedar Falls Ok City Omaha Bloomington Cedar Falls Ok City Omaha Bloomington Cedar Falls Ok City Col Springs Col	1-14 12-2 12-2 12-2 1-28 2-25 2-11 1-28 2-21 2-26 2-26 12-27 2-26 2-26 3-2-17 3-03 2-04 1-21 12-2 2-26 2-26 3-2-27 2-24 2-11 1-18 1-18	400 METE 53.08 53.31h 53.52 53.34 53.52 53.77 53.85 53.88 53.94 54.11 54.21 54.21 54.21 54.21 54.30 54.34 54.39 54.42 54.47 54.55 54.55 54.74h 54.88 54.93 54.88 54.99 55.25 55.34 55.25 55.34 55.25 55.34 55.25 55.34 55.25	CRS (* (1) (1) (1) (1) (1) (1) (1) (2) (2) (3) (1) (1) (1) (4) (4) (2) (2) (3) (3) (1) (1) (2) (2) (2) (2) (2) (2) (2) (2) (2) (2	=Hand time +0.14; @=440y -0.30; Charmaine Crookst (UTEP/Can) Gwen Gardner (LAM) Ruth Waltherat (Az/Nig) Diane Dixon (Atoms) Carol Williams (Miss Viy) Meriene Otteyt (Nb/Jam) Grace Jacksont (Atoms/Jam) Nawal El Mountawakii (ISU/Mor) Sharrieffa Barksdale (Tn) Edna Brown (Atoms) Alice Jackson (Un) Cathy Rattrayt (Tn/Jam) Lillie Leatherwood (Al) Janet Davis (Fi St) Piper Bressant (Fi) Iirey Olivert (Tn/Jam) Janet Burket (Nb/Jam) June Griffitht (PE/Guy) Jennie Badami (Nb) Carlon Blackmant (Drake/???) Maxine Underwood (PAL) Janice Reld (Boston C) Michelle Collins (Dei St) Tanya McIntosh (NY HS) Gail Emanuelt (Gramb/???) Sandy Cooper (Tx A&M) Michelle Morris (LSU) Cefonia Polk (Col Fiy) Lorl McCauley (Adidas) Marcelle Kendall (Mich St) Rosalyn Bryant (PE) Vicky Davis (Ind) Hyacinth McBeant (LIU/Jam) Annette Campbell (Ok) Angela Wright (Bud) Pam Oliver (Fl A&M) Kim Barnes (PAL) Veronica McIntosh (Vil) Gall Conway (Alir Force) Theresa Barr (Ark)	Toronto New York Flagstaff New York Jackson Lincoln New York Lincoln Baton Rouge New York Lincoln Clty	2-26 2-24 3-03 2-24 2-27 3-05 2-26 2-26 3-02 2-11 2-19 2-11 2-19 2-11 3-04 3-05 3-02 2-11 2-19 3-02 2-11 3-04 3-05 3-02 2-11 2-12 3-03 3-04 3-05 3-02 2-11 3-05 3-02 2-11 3-05 3-02 2-11 3-05 3-02 2-11 3-05 3-04 3-05 3-02 2-11 3-05 3-02 2-11 3-05 3-02 2-11 3-05 3-02 2-11 3-05 3-02 3-04 3-05 3-02 3-02 3-02 3-02 3-02 3-02 3-02 3-02
300 METERS (*@Hand time +0.24) 38.12 (1) Alice Jackson (Ms Int) 38.74* (1) Janet Dodson (Morg St) 38.77 (1) Terri Dendy (G Mason) 39.01 (1) Donna Dennis (Wa) 39.07 (1) Diane Dixon (Atoms) 39.11 (2) Janet Burket (Nb/can) 39.24* (2) Sherri Funn (Ms Int) 39.30 (1) Waddies (Coi HS) 39.31 (3) Angela Thacker (Nb) 39.38 (2) Tanya McIntosh (NY HS) 39.39 (1) Renee Henderson (Pitt) 39.41 (1) Ingrid Boyce (E Mich) 39.64 (1) Debble Mullince (TH TC) 39.67 (2) Karen Bakewell (Miami U) 39.74 (2) Robin Benjamin (Md HS)	Saskatoon Fairfax Fairfax Moscow Princeton Saskatoon Fairfax Pocatello Saskatoon Princeton Syracuse Kalamazoo Ypsilanti Kalamazoo Fairfax Moscow	12-30 12-04 2-19 2-03 12-31 12-30 12-04 1-20 12-30 12-31 2-19 2-24 2-18 2-24 12-09 2-03	55.56 55.56@ 55.56% 55.74* 55.74* 55.74* 55.74@ 55.93 55.96@ 55.96% 56.04h 56.06 56.07 56.09 56.10 56.10 56.11 56.12 56.16 56.17 56.22 56.24* 56.25@ 56.28	(1) (3) (2) (1) (4) (5) (4) (2) (1) (1) (1) (3) (6) (1) (3) (4) (3) (4) (2) (2)	Terri Dendy (G Mason) Dedra Bradley (Mich) Cindy Cumbess (LAM) Denise Bullocks (Chicago St) Fawn Young (Aub) Jennifer White (FI St) Rose Jackson (Mo) Nedra Rodgers (Az) Zanderland Dixon (Morg St) Janet Levy (FI St) Donlthy Jones (Ohlo St) Margaret Gamble (PV) Michelle Stewart (UNLV) Sherri Funn (Ms Int) Wanda Trent (Ms Int) Adrianne Dlamond (Ind) Inger Peterson (UNLV) Ella Smith (Un) Gail Bryant (Va) Ingrid Boyce (E Mich) Karen Hatchett (Va) Maxine McMillan (TSU) Lisa Golemb (Wis) Edith Butler (Pitt) Karen Lackian (DuPage)	Fairfax Champaign New York Rosemont Gainesville Gainesville Lincoln Flagstaff Fairfax Baton Rouge Charleston Kansas City Syracuse Fairfax Bloomington Flagstaff Dallas Galnesville Ypsilanti Fairfax Lafayette Champaign Syracuse Rosemont	2-26 3-03 2-24 1-29 2-11 2-25 3-03 1-28 2-19 1-28 1-28 1-28 1-28 1-28 1-28 1-29 1-28 1-29 1-28 1-29 1-28 1-29 1-28 1-29
39.88 (2) Harris (Bell CC) 39.89 (1) Marcelle Kendall (Mich St) 39.89 (2) Lana Rice (TH TC) 39.90 (1) Dawn Sowell (Va HS) 39.90 (1) Jackle Malone (Wis) 39.96 (2) Darlene Jefferson (Ms Int) 40.07 (1) Sandra Williams (G Mason) 40.16 (1) Henderson (Penn) 40.19 (2) Davera Taylor (Iowa) 40.24 (3) Caren Askew (Gaz Int) 40.25 (4) Wanda Trent (Ms Int) 40.34* (4) Ramona Riley (Morg St) 40.34* (1) Michelle Thompson (Ohio St) 40.34* (3) Josephine Williams (W Mich) 40.44* (5) Eldice Clark (Hampt Inst) 40.44* (1) Connie Kelly (Weber St) 40.52 (4) Melanie Tillman (W Mich)	Windsor Ypsilanti Fairfax Madison Fairfax Fairfax Morgantown Madison Princeton Saskatoon Fairfax Columbus Kalamazoo Fairfax Bozeman Kalamazoo	1-28 2-18 12-11 2-18 2-19 2-26 1-28 2-18 12-31 12-30 12-04 1-21 2-24 12-04 2-11 2-24	500 YARE 1:04.14* 1:04.33 1:05.04* 1:05.54* 1:05.86 1:06.24* 1:07.24* 1:07.24* 1:07.44* 1:08.02 1:08.36	OS (*= (1) (1) (2) (4) (3) (3) (4) (1) (6) (1) (2)	Hand t me +0.14) Al ce Jackson (Ms Int) Gwen Gardner (LAM) Charmaine Crookst (UTEP/Can) Arlise Emerson (WCAC) LaTanya Sheffleld (S Di) Gervalse McCraw (SCC) Ruth Chambers (S DI) M[chelle Taylor (Cal HS) Gayle Kellon (UCLA) Sandra Farmert (CSLA/Jam) Cabell (Un)	Inglewood Los Angeles . Inglewood Inglewood Los Angeles San Diego Los Angeles San Diego Los Angeles Los Angeles Los Angeles	2-10 1-20 2-10 2-10 1-20 2-17 1-20 2-17 1-20 1-20
40.54* (1) Dubonna Mosley (Ohlo St) 40.57 (5) Selina Blakeney (Toledo) 40.59 (4) Dorothy Best (BOHAA) 40.64* (2) Chinita Ross (Ohlo St) 40.66 (3) Mary Gardin (St Aug) 40.69 (2) Filipa Smith (Saginaw Vly) 40.77 (6) Rose Johnson (Kent St) 40.83 (3) Josephine Hobbs (Ms Int) 40.84* (1) Lisa George (Syr) 40.85 (4) Pam Hudson (Md) 40.94*t (8) Krystal Sheets (Morg St) 40.94*t (8) Sharon Johnson (Ms Int)	Columbus Kalamazoo Princeton Columbus Columbus Fairfax Windsor Kalamazoo Fairfax Piscataway Fairfax Fairfax Fairfax Fairfax	2-17 2-24 12-31 1-21 2-17 2-19 1-28 2-24 12-09 1-29 2-19 12-04 12-04	500 METE 1:09.38 1:11.07 1:11.15 1:11.24* 1:11.49h 1:11.50h 1:11.53 1:11.80 1:12.24 1:12.27	(1) (1) (2) (1) (1) (3) (2) (4) (2) (2) (7)	C=Hand time +0,14) Cathy Rattray† (Tn/Jam) Gail Conway (Air Force) Ruth Waithera† (Az/Ken) Edna Brown (Atoms) Lorraine Dortch (Del St) Marcia Tate† (Nb/Jam) Annette Campbell (Ok) Mary Parrott (Ind) Piper Bressant (FI) Ovril Brown† (FI St/Jam) Nicole Ali† (Nb/Can)	Gainesville Flagstaff Flagstaff Hanover Syracuse Syracuse Syracuse Galnesville Gainesville Syracuse	2-11 2-11 1-08 3-09 3-10 3-09 3-10 2-11 3-02 3-10


1984 USA INDOOR LIST

1:12.54*	(1)	Kathy Freeman (Sth)	Jackson	2-27
1:12.64*	(2)	Mary Jones (FI A&M)	Jackson	2-27
1:12.67	(1)	Tammle Hart (Penn St)	Fairfax	2-19
1:12.71	(2)	Debble Grant (VII)	New Haven	
1:12.73	(1)	Terr! Turner (Tx) Teresa Barr (Ark)	Fayetteville Fayetteville	2-28
1:12.85	(3)	Shannon Vessup (NM)	Flagstaff	2-11
1:13.04*	(1)	Donithy Jones (Ohio St)	Columbus	2-17
1:13.14*	(1)	Veronica McIntosh (VII)	Fairfax	1-15
1:13.14*	(3)	Angle Wright (Bud)	Galnesville	3-02
1:13.15	(1)	Alice Jackson† (Atoms/Jam)		12-31
1:13.17	(2)	Patty Bradley (VII)	Syracuse Fairfax	2-18
1:13.19	(2)	Gail Bryant (Va) Joyce Wilson (Mich)	Ann Arbor	2-11
1:13.32	(2)		Ann Arbor	2-11
1:13.34*		Marla Shoup (W Mich)	Kalamazoo	2-24
1:13.44*	(4)	Rachel Clary (Hst)	Fairfax	1-15
1:13.54*	(3)	Yolanda Small (Gramb)	Hanover Flagstaff	1-08 3-03
1:13.65	(1)	Charlotte Reeves (N Az) Clady Kirby (Temple)	Fairfax	2-19
1:13.74*	(3)	Cynthia Green (Gramb)	Jackson	2-27
1:13.89h	(3)	Michelle Maxey (Kan St)	Syracuse	3-09
1:13.94*	(3)	Chris McKay† (Fl St/Can)	Gainesville	2-11
1:13.99	(3)	Sandra Sliver (Ok)	Fayetteville	2-28
1:14.01h	(1)	Atterton (Boston U)	New Haven	3-03
1:14.01 1:14.04	(4)	Ray (Del St) Karen Gascolgne (Howard)	New Haven Fairfax	3-04
1:14.04*	(1)	Mary Bradford (Idaho)	Moscow	3-04
1:14.04*	(4)	Janice Davis (AI)	Galnesville	2-11
1:14.24*	(4)	Wendy Truvillion (LSU)	Gainesville	3-02
1:14.31	(5)	Susan Seebers (Un)	Galnesville	3-02
1:14.34*	(1)	Cozzetto (Un)	Moscow Columbus	1-14 2-17
1:14.34*	(2)	Chinita Ross (Ohio St) April Cook (Tx)	Fayetteville	
1:14.52h	(7)	Gali Stephens (E III)	Syracuse	3-09
1:14.54	(3)	Janice Reto (Boston C)	Syracuse	2-18
1:14.63	(6)	Arcolor Harrison (Air Force)	Gainesville	3-02
1:14.64*	(4)	Joanna Kehs (Vil)		12-11
1:14.73 1:14.74*	(3)	Ann Hammond (Toledo) Tracey Edwards (G Mason)	Ann Arbor Fairfax	2-11
1:14.76	(3)	Robin Ogletree (Ohio St)	Bioomington	
1:14,79	(1)	Birge (Va HS)	Fairfax	1-11
1:14.82	(1)	Penny Sparks (Temple)	Fairafx	1-15
1:14.90	(4)	Phyllis Buber (Va)	Fairfax	2-19
1:14.94 1:14.97h	(4)	Lisa Golemb (Wis) Jackie Malon (Wis)	Bioomington Syracuse	1-28 3-09
1:15.24*	(4)	Karen Calvin (PV)	Jackson	2-27
1:15.29	(2)	Mobley (Md HS)	Fairfax	1-11
1:15.36	(5)	Dedra Bradley (Mich)	Ann Arbor	2-11
1:15.43	(7)	Kelly Houk (N Car)	Galnesville	3-02
1:15,44* 1:15,44	(5) (6)	Hyacinth McBean† (LIU/Jam) Kim Hatchett (Va)	Princeton Fairfax	12-11 2-19
1:15.45	(2)	Davis (AI)	Moscow	2-04
1:15,51	(3)	Watson (Un)	Moscow	2-04
1:15.56	(8)	Alice Murray (N Car)	Galnesville	3-02
1:15,62	(7)	Melanie Stone (Mass)	Hanover	1-08
1:15.64*	(3)	Selina Christian (Ohio U) Joanne Van Rensselaer (VII)	Kalamazoo Syracuse	2-24
1:15.74*		Helen Caffee (Wash St)	Moscow	3-04
1:15.94*	(4)	Cheri Laycock (C Mich)	Kalamazoo	2-24
1:15,94*	(5)	Lavonda Luckett (PV)	Jackson	2-27
1:16.00	(5)	Felicia Blake (Pitt)	Syracuse	2-18
1:16.04* 1:16.17	(3)	L sa Taylor (Idaho) Andrea Berry (Hst)	Moscow Fayetteville	1-28
1:16.21	(8)	Karen Woods (Temple)	Hanover	1-08
1:16.35	(3)	Edryl Parkinson (Temple)	Fairfax	1-15
1:16.64*	(6)	Beth Zarsyck! (St Johns)	Syracuse	2-18
600 YARE	OS (*:	=Hand time +0.14)		
1:19.03	(1)	Cathy Rattray† (Tn/Jam)	Baton Rouge	
1:20,06	(1)	Diane Dixon (Atoms)	Princeton	12-26
1:20.23	(1)	Marcla Tatet (Nb/Jam)	Lincoln	2-25
1:20.83	(2)	Debble Roberson (Ms Int)	Princeton Champaign	12-26 3-03
1:20.83	(1)	Tina Parrott (Ind) Annette Campbell (Ok)	Lincoln	2-25
1:20.98	(3)	Michelle Maxey (Kan St)	Lincoln	2-25
1:21.00	(4)	Nicole Ali† (Nb/Can)	Lincoln	2-25
1:21.04	(2)	Piper Bressant (FI)	Baton Rouge	
1:21.35	(2)	Justin Craig (Rice)	Ok City	2-11
1:21.58 1:21.60	(1)	Tam! Hart (Penn St) Gall Stephens (E III)	Champalgn Cedar Falls	2-24
1:21.66	(2)	Debra Ross† (Drake/???)	Cedar Falls	2-24
1:21.67	(1)	Ifrey Offvert (Tn/Jam)	Bloomington	2-17
1:21.78	(1)	Julie Jenkins (Adams St)	Kansas City	2-26
1:21.88	(2)	Donithy Jones (Ohio St)	Champaign Bloomington	3-03 2-17
1:21.93	(2)	Sharrieffa Barksdale (Tn) Birge (Va HS)	Bloomington Aliston	3-03
1:22.16	(1)	Loretta Edwards (Tig Int)	Baton Rouge	
1:22.34	(1)	KIm Barnes (PAL)	Boston	1-22
1:22.35	(3)	Wendy Truvillion (LSU)	Baton Rouge	2-26

1.22.88 (2)	
1:22.80 (1) Janice Reld (Boston C)	0.0
1:22.86	
1:22.85 (5) Sandra Silvera (OK) Lincolm 2-21 1:22.91 (1) Galt Conway (Air Force) Cot Springs 2-17 1:23.67 (3) Held* Hacker (Purdue) Champainn 3-08 1:23.71 (1) Jackje Malone (Wis) Madison 2-21 1:23.89 (3) Celile Watson (Will) Cedar Fails 2-22 1:23.93 (3) Celile Watson (Will) Cedar Fails 2-22 1:23.93 (2) Florence Walker (Tx) Boston 1:24.10 (4) Stephanle Hines (Ga) Baton Rouge 2-26 1:24.12 (4) Stephanle Hines (Ga) Baton Rouge 2-26 1:24.12 (2) Lisa Golemb (Wis) Madison 2-21 1:24.12 (4) Norrie McAfee (PV) Baton Rouge 1-24 1:24.12 (2) Simpson (PAL) Boston 1-24 1:24.24 (2) Simpson (PAL) Boston 1-24 1:24.24 (2) Simpson (PAL) Boston 1-24 1:24.24 (2) Simpson (PAL) Boston 1-24 1:24.39h (1) Lelsa Davis (Un) Ok C tty 2-11 1:24.41 (2) Sybli Perry (Purdue) Ok C tty 2-11 1:24.42 (1) Shella Montgomery (Ind) Ok C tty 2-12 1:24.44 (2) Sybli Perry (Purdue) Iowa C tty 1-21 1:24.64h (4) Kris Vickers (Coi) Saiston 2-26 600 METERS (**Hand time + 0.14) Saiskaton 1-33 1:30.04* (4) Diane Richburg (Gaz Int) Sound C tty 1-21 1:30.06 (3) Debbie Roberson (Ms Int) Saiskaton 1-34 1:33.04* (1) Lorraine Dortch (Del St) Fairfax 1-2-04 1:33.304* (2) Jeannette Paimer (Hamp Inist) Fairfax 1-2-04 1:33.34* (3) Debbie Grant (Vil) Fairfax 1-2-04 1:33.45* (1) Maria Shoup (W Mich) Kalamazoo 1-2-16 1:33.45* (2) Debbie Grant (Vil) Fairfax 1-2-04 1:33.45* (2) Debbie Grant (Vil) New York 2-11 2:06.66 (1) Sue Spaitholiz (Un) New York 2-11 2:06.66 (1) Sue Spaitholiz (Un) New York 2-12 2:06.67 (2) Clouds Romon (Gal) New York 2-12 2:06.68 (2) Louise Romon (Gal) New York 2-12 2:06.68 (2) Louise Romon (Gal) New York 2-12 2:08.66 (2) Louise Romon (Gal) New York 2-12 2:08.66 (3) New Poly Remser (Wis Un) New York 2-12 2:08.66 (2) Louise Romon (
1:22.98	
123.67 3 Heid-Hacker (Purdue)	
123.67 3 Heid-Hacker (Purdue)	
1:23.71	
1:23.71	
1.23,99 (3) Ceitle Watson (W Iii) Cedar Fails 2-22 123,99 (2) Fiorence Walker (Tx) Ft Worth 2-17 124,04* (1) Maxiline Underwood (PAL) Boston Cedar Fails 2-24 124,10 (4) Stephanie Hines (Ga) Baton Rouge 2-26 Mad son 2-27 124,12 (2) Lisa Goiemb (Ws) Baton Rouge 2-26 Mad son 2-27 124,12 (2) Norrie McAfee (PV) Baton Rouge 1-28 124,12 (3) Grace Jackson* (Atoms/Jam) Baton Rouge 1-28 Baton Rouge	
1:24,04* (1) Max ne Underwood (PAL) Boston Rouge 1:24,11 (2) Lisa Goiemb (Wis) Mad son 2:21 1:24,12 (3) Grace Jackson* (Atoms/Jam) Princeton 12:24 1:24,22 (3) Grace Jackson* (Atoms/Jam) Baton Rouge 1:24,22 (5) Kathy Freeman (Sth) Baton Rouge 1:24,22 (6) April Cook (Tx) Baton Rouge 1:24,22 (7) Ghapril Cook (Tx) Baton Rouge 1:24,22 (8) Shejia Montgomery (Ind) Ok City 2:11 1:24,28 (1) Shejia Montgomery (Ind) Ok City 2:11 1:24,42 (2) Shejia Montgomery (Ind) ULafayette 2:16 1:24,41 (2) Sybi Perry (Pudue) Iowa City 2:12 1:24,64h (4) Kris V Ckers (Gol) U. n.coin 2:25 1:24,64h (4) Kris V Ckers (Gol) U. n.coin 2:25 1:24,64h (4) Kris V Ckers (Gol) U. n.coin 2:25 1:24,64h (4) Kris V Ckers (Gol) U. n.coin 2:26 1:24,64h (5) Campibel (Un) Saskatoon 1:23 1:30,34* (2) Charmaine Crooks† (UTEP/Can) Toronto 2:17 1:30,304* (4) Djane R-ribburg (Gaz Int) Saskatoon 12:30 1:31,113 Wanda Trent (Ms Int) Saskatoon 12:30 1:32,14* (5) June Griff tht (PE/Guy) Toronto 2:17 1:33,04* (1) Lorrajne Dortch (Del St) Fajrfax 12:04 1:33,44* (3) Debbie Grant (Vil) Fajrfax 12:04 1:33,44* (3) Debbie Grant (Vil) Fajrfax 12:04 1:34,94* (6) Deanne Gutowsk: (LAM) Toronto 2:17 1:34,94* (6) Deanne Gutowsk: (LAM) Toronto 2:17 1:34,94* (6) Deanne Gutowsk: (LAM) Toronto 2:17 1:34,94* (6) Deanne Richburg (Gaz Int) New York 2:17 1:36,64 (2) Djane Richburg (Gaz Int) New York 2:17 1:36,64 (2) Djane Richburg (Gaz Int) New York 2:17 1:36,64 (2) Djane Richburg (Gaz Int) New York 2:17 1:36,64 (2) Djane Richburg (Gaz Int) New York 2:17 1:36,64 (2) Djane Richburg (Gaz Int) New York 2:17 1:36,64 (2) Djane Djane (Ms Int) Soston 2:16 1:36,64 (2) Djane Djane (Ms Int) Soston 2:16 1:36,64 (2) Djane Djane (Ms Int) Soston 2:16 1:36,64 (2) Djane Djane (Ms Int) Soston 2:17 1:36,64 (2) Djane Djane (Ms In	25
1:24,04* (1) Max ne Underwood (PAL) Boston Rouge 1:24,11 (2) Lisa Goiemb (Wis) Mad son 2:21 1:24,12 (3) Grace Jackson* (Atoms/Jam) Princeton 12:24 1:24,22 (3) Grace Jackson* (Atoms/Jam) Baton Rouge 1:24,22 (5) Kathy Freeman (Sth) Baton Rouge 1:24,22 (6) April Cook (Tx) Baton Rouge 1:24,22 (7) Ghapril Cook (Tx) Baton Rouge 1:24,22 (8) Shejia Montgomery (Ind) Ok City 2:11 1:24,28 (1) Shejia Montgomery (Ind) Ok City 2:11 1:24,42 (2) Shejia Montgomery (Ind) ULafayette 2:16 1:24,41 (2) Sybi Perry (Pudue) Iowa City 2:12 1:24,64h (4) Kris V Ckers (Gol) U. n.coin 2:25 1:24,64h (4) Kris V Ckers (Gol) U. n.coin 2:25 1:24,64h (4) Kris V Ckers (Gol) U. n.coin 2:25 1:24,64h (4) Kris V Ckers (Gol) U. n.coin 2:26 1:24,64h (5) Campibel (Un) Saskatoon 1:23 1:30,34* (2) Charmaine Crooks† (UTEP/Can) Toronto 2:17 1:30,304* (4) Djane R-ribburg (Gaz Int) Saskatoon 12:30 1:31,113 Wanda Trent (Ms Int) Saskatoon 12:30 1:32,14* (5) June Griff tht (PE/Guy) Toronto 2:17 1:33,04* (1) Lorrajne Dortch (Del St) Fajrfax 12:04 1:33,44* (3) Debbie Grant (Vil) Fajrfax 12:04 1:33,44* (3) Debbie Grant (Vil) Fajrfax 12:04 1:34,94* (6) Deanne Gutowsk: (LAM) Toronto 2:17 1:34,94* (6) Deanne Gutowsk: (LAM) Toronto 2:17 1:34,94* (6) Deanne Gutowsk: (LAM) Toronto 2:17 1:34,94* (6) Deanne Richburg (Gaz Int) New York 2:17 1:36,64 (2) Djane Richburg (Gaz Int) New York 2:17 1:36,64 (2) Djane Richburg (Gaz Int) New York 2:17 1:36,64 (2) Djane Richburg (Gaz Int) New York 2:17 1:36,64 (2) Djane Richburg (Gaz Int) New York 2:17 1:36,64 (2) Djane Richburg (Gaz Int) New York 2:17 1:36,64 (2) Djane Djane (Ms Int) Soston 2:16 1:36,64 (2) Djane Djane (Ms Int) Soston 2:16 1:36,64 (2) Djane Djane (Ms Int) Soston 2:16 1:36,64 (2) Djane Djane (Ms Int) Soston 2:17 1:36,64 (2) Djane Djane (Ms In	24
1:24,04* (1) Max ne Underwood (PAL) Boston Rouge 1:24,11 (2) Lisa Goiemb (Wis) Mad son 2:21 1:24,12 (3) Grace Jackson* (Atoms/Jam) Princeton 12:24 1:24,22 (3) Grace Jackson* (Atoms/Jam) Baton Rouge 1:24,22 (5) Kathy Freeman (Sth) Baton Rouge 1:24,22 (6) April Cook (Tx) Baton Rouge 1:24,22 (7) Ghapril Cook (Tx) Baton Rouge 1:24,22 (8) Shejia Montgomery (Ind) Ok City 2:11 1:24,28 (1) Shejia Montgomery (Ind) Ok City 2:11 1:24,42 (2) Shejia Montgomery (Ind) ULafayette 2:16 1:24,41 (2) Sybi Perry (Pudue) Iowa City 2:12 1:24,64h (4) Kris V Ckers (Gol) U. n.coin 2:25 1:24,64h (4) Kris V Ckers (Gol) U. n.coin 2:25 1:24,64h (4) Kris V Ckers (Gol) U. n.coin 2:25 1:24,64h (4) Kris V Ckers (Gol) U. n.coin 2:26 1:24,64h (5) Campibel (Un) Saskatoon 1:23 1:30,34* (2) Charmaine Crooks† (UTEP/Can) Toronto 2:17 1:30,304* (4) Djane R-ribburg (Gaz Int) Saskatoon 12:30 1:31,113 Wanda Trent (Ms Int) Saskatoon 12:30 1:32,14* (5) June Griff tht (PE/Guy) Toronto 2:17 1:33,04* (1) Lorrajne Dortch (Del St) Fajrfax 12:04 1:33,44* (3) Debbie Grant (Vil) Fajrfax 12:04 1:33,44* (3) Debbie Grant (Vil) Fajrfax 12:04 1:34,94* (6) Deanne Gutowsk: (LAM) Toronto 2:17 1:34,94* (6) Deanne Gutowsk: (LAM) Toronto 2:17 1:34,94* (6) Deanne Gutowsk: (LAM) Toronto 2:17 1:34,94* (6) Deanne Richburg (Gaz Int) New York 2:17 1:36,64 (2) Djane Richburg (Gaz Int) New York 2:17 1:36,64 (2) Djane Richburg (Gaz Int) New York 2:17 1:36,64 (2) Djane Richburg (Gaz Int) New York 2:17 1:36,64 (2) Djane Richburg (Gaz Int) New York 2:17 1:36,64 (2) Djane Richburg (Gaz Int) New York 2:17 1:36,64 (2) Djane Djane (Ms Int) Soston 2:16 1:36,64 (2) Djane Djane (Ms Int) Soston 2:16 1:36,64 (2) Djane Djane (Ms Int) Soston 2:16 1:36,64 (2) Djane Djane (Ms Int) Soston 2:17 1:36,64 (2) Djane Djane (Ms In	7
1:24,10 (4) Stephanie Hines (Ga) Baton Rouge 2:26 1:24,12 (2) Lisa Goiemb (Wis) Mad son 2:26 1:24,21 (3) Grace Jacksonf (Atoms/Jam) Princeton 1:23 1:24,22 (5) Kathy Freeman (Sth) Buton Rouge 1:25 1:24,24 (2) Simpson (PAL) Buton Rouge 1:25 1:24,24 (2) Simpson (PAL) Buton Rouge 1:25 1:24,24 (2) Simpson (PAL) Buton Rouge 1:25 1:24,24 (3) April Cook (Tx) Baton Rouge 1:25 1:24,23 (1) Sheija Montgomery (Ind) W Lafayette 2:16 1:24,24 (2) Sybir Perry (Purdue) W Lafayette 2:16 1:24,24 (2) Sybir Perry (Purdue) W Lafayette 2:16 1:24,24 (2) Sybir Perry (Purdue) Diwa City 1:21 1:24,26 (4) Kris V ckers (Goi) Lincoin 2:25 600 METERS (*=Hand time +0.14) 1:28,11 (1) Robin Campbeil (Un) Sheibrooke 1:15 1:30,61 Gardin Sheibrooke California	
1:24.12 (2)	26
1:24,12	
1:24.22 (3) Grace Jackson† (Atoms/Jam) Princeton 12-26 (5) Kathy Freeman (Sth) Boston Rose 1-28 (124.24* (2) Simpson (PAL) Boston Rose 1-28 (124.24* (2) Simpson (PAL) Boston Rose 1-28 (124.29* (1) Shelja Montgomery (Ind) W Lafavette 2-16 (124.39* (1) Lelsa Davis (Un) W Lafavette 2-16 (124.41* (2) Sybir Perry (Purdue) lowa C ty 1-21 (124.64* (4) Kris V tekers (Coi) W Lafavette 2-16 (124.64* (4) Kris V tekers (Coi) W Lafavette 2-17 (124.64* (4) Kris V tekers (Coi) W Lafavette 2-18 (124.64* (2) Charmaine Crooks* (UTEP/Can) Toronto 2-17 (130.61* (3) Debble Roberson (Ms Int) Saskatoon 12-36 (133.04* (4) Diane R chburg (Gaz Int) Toronto 2-17 (131.13* (4) Wanda Trent (Ms Int) Saskatoon 12-36 (131.31.14* (5) June Griffith* (PE/Guy) Toronto 2-17 (133.14* (1) Shola Lynch (NY HS) Brooklyn 12-18 (133.04* (2) Jeannette Palmer (Hamp Inst) Fairfax 12-04 (133.44* (3) Debble Grant (Vii) Fairfax 12-04 (133.49* (6) Deanne Gutowsk (LAM) Toronto 2-17 (134.94* (6) Deanne Gutowsk (LAM) Toronto 2-17 (134.94* (6) Deanne Gutowsk (LAM) Toronto 2-17 (136.63* (1) Robin Campbeil (PE) New York 2-11 (136.64* (2) Diane Richburg (Gaz Int) New York 2-11 (136.65* (2) Louise Romo (Cai) New York 2-11 (206.65* (2) Louise Romo (Cai) New York 2-11 (206.65* (2) Louise Romo (Cai) New York 2-12 (207.71* (2) Cindy Bremser (Wis Un) Boston 2-16 (207.71* (2) Cindy Bremser (Wis Un) Boston 2-16 (208.26* (2) Louise Romo (Cai) New York 2-12 (208.26* (2) Louise Romo (Cai) New York 2-12 (208.26* (2) Edna Brown (Atoms) Hanover 1-0 (208.65* (2) Bobbie McGee (Md) New York 2-12 (208.36* (1) Gina Proccaclo (FI) Gainesville 2-10 (208.66* (1) Gina Proccaclo (FI) Gainesville 2-10 (209.04* (1) Deptil (Kans St) Manhattan 2-15 (209.04* (2) Diane Richburg (Gaz Int) New York 2-12 (208.36* (1) Gina Proccaclo (FI) Gainesville 2-10 (209.04* (1) Deptil (Kans St) Manhattan 2-15 (209.04* (2) Jacqui Sedwick (Mich St) Gainesville 2-10 (209.04* (1) Deptil (Kans St) Manhattan 2-15 (209.04* (2) Jacqui Sedwick (Mich St) Gainesville 2-10 (209.04* (2) Jacqui Sedwick (Mich St) Gainesville 2-	
1:24.24	
1:24.24	
1:24.27 (6)	. 0
1:24,39h	0.0
1:24,28	
1:24.43	
1:24,64h	
1:24,64h	
1:28.11 (1) Robin Campbell (Un) Sherbrooke 1-15 1:30.34* (2) Charmaine Crookst (UTEP/Can) Toronto 2-17 1:30.61 (3) Debbie Roberson (Ms int) Saskatoon 12-30 1:30.94* (4) Diane Richburg (Gaz Int) Toronto 2-17 1:31.13 (4) Wanda Trent (Ms Int) Saskatoon 12-30 1:31.14* (5) June Griff!tht (PE/Guy) Toronto 2-17 1:32.14* (1) Shoia Lynch (NY HS) Brooklyn 12-18 1:33.04* (1) Lorraine Dortch (Del St) Fairfax 12-04 1:33.04* (2) Jeannette Palmer (Hamp Inst) Fairfax 12-04 1:33.74* (4) Joanne Kehs (VII) Fairfax 12-04 1:34.54* (1) Maria Shoup (W Mich) Kalamazoo 12-06 1:34.94* (6) Deanne Gutowsk: (LAM) Toronto 2-17 1:34.94* (1) Maria Shoup (W Mich) Kalamazoo 12-06 1:34.94* (2) Tina Krebs (Clemson/Den) Boston 2-16 2:00.36* (1) Robin Campbell (PE) New York 2-17 2:00.36* (2) Diane Richburg (Gaz Int) New York 2-17 2:00.38* (4) Debble Roberson (Ms Int) Boston 2-16 2:06.38* (4) Debble Roberson (Ms Int) Boston 2-16 2:06.39* (3) Cynthia Warner (LAM) New York 2-17 2:06.50* (2) Louise Romo (Cal) New York 2-17 2:06.61* (4) Patty Bradley (VII) New York 2-17 2:06.82* (2) Louise Romo (Cal) New York 2-17 2:07.31* (5) Sally Anderson (Un) Boston 2-16 2:07.31* (5) Sally Anderson (Un) Boston 2-16 2:08.34* (1) Gina Procacio (FI) Gainesville 3-02 2:08.34* (1) Shejia Montgomery (Ind) Champaign 3-02 2:08.34* (2) Bobble McGee (Md) New Haven 3-02 2:08.34* (1) Shejia Montgomery (Ind) Champaign 3-02 2:08.36* (2) Bobble McGee (Md) New Haven 3-02 2:08.36* (2) Lone Brown (Atoms) Hannover 1-02 2:08.36* (1) Veronica Michalson (Purdue) Champaign 3-02 2:08.36* (2) Bobble McGee (Md) Rosemont 2-22 2:09.38* (1) Regional Regional (Purdue) Champaign 3-02 2:09.30* (2) Religional (Purdue) Champaign 3-02 2:09.30* (2) Religional (Pur	:4
1:30.94* (4) Diane R chburg (Gaz Int)	
1:31.13 (4) Wanda Trent (Ms Int) Saskatoon 1:2-31.14* (5) June Griff(Itht (PE/Guy) Toronto 2-17 1:32.14* (1) Shoia Lynch (NY HS) Brooklyn 12-18 1:33.04* (1) Lorraine Dortch (Det St) Fairfax 12-04 1:33.44* (3) Debbie Grant (Vii) Fairfax 12-04 1:33.74* (4) Joanne Kehs (Vii) Fairfax 12-04 1:34.94* (6) Deanne Gutowski (LAM) Toronto 2-17 800 METERS (*=Hand time +0.14; @=880y -0.70) Cale (2) Tina Krebs (Clemson/Den) Boston 2-10 2:02.64* (2) Tina Krebs (Clemson/Den) Boston 2-17 2:03.36 (1) Robin Campbell (PE) New York 2-11 2:06.38 (4) Debble Roberson (Ms Int) Boston 2-16 2:06.36 (1) Joetta Clark (Tn) Bloomington 2-17 2:06.36 (1) Joetta Clark (Tn) Boston 2-12 2:06.38 (4) Debble Roberson (Ms Int) Row York 2-13 2:06.51 <td< td=""><td>0</td></td<>	0
1:31.13 (4) Wanda Trent (Ms Int) Saskatoon 1:2-31.14* (5) June Griff(Itht (PE/Guy) Toronto 2-17 1:32.14* (1) Shoia Lynch (NY HS) Brooklyn 12-18 1:33.04* (1) Lorraine Dortch (Det St) Fairfax 12-04 1:33.44* (3) Debbie Grant (Vii) Fairfax 12-04 1:33.74* (4) Joanne Kehs (Vii) Fairfax 12-04 1:34.94* (6) Deanne Gutowski (LAM) Toronto 2-17 800 METERS (*=Hand time +0.14; @=880y -0.70) Cale (2) Tina Krebs (Clemson/Den) Boston 2-10 2:02.64* (2) Tina Krebs (Clemson/Den) Boston 2-17 2:03.36 (1) Robin Campbell (PE) New York 2-11 2:06.38 (4) Debble Roberson (Ms Int) Boston 2-16 2:06.36 (1) Joetta Clark (Tn) Bloomington 2-17 2:06.36 (1) Joetta Clark (Tn) Boston 2-12 2:06.38 (4) Debble Roberson (Ms Int) Row York 2-13 2:06.51 <td< td=""><td>7</td></td<>	7
1:31.14* (1) Shoia Lynch (NY HS) Brooklyn 12-18 1:33.04* (1) Lorraine Dortch (Dei St) Fairfax 12-04 1:33.04* (2) Jeannette Paimer (Hamp Inst) Fairfax 12-04 1:33.44* (3) Debbie Grant (Vii) Fairfax 12-04 1:33.74* (4) Joanne Kehs (Vii) Fairfax 12-04 1:34.54* (1) Maria Shoup (W Mich) Fairfax 12-04 1:34.94* (6) Deanne Gutowsk (LAM) Toronto 2-17 1:34.94* (6) Deanne Gutowsk (LAM) Toronto 2-17 1:34.94* (6) Deanne Gutowsk (LAM) Toronto 2-17 1:34.94* (7) Toronto 2-18 1:34.94* (8) Deanne Gutowsk (LAM) Toronto 2-18 1:34.94* (9) Deanne Richburg (Gaz Int) New York 2-18 1:30.3.64 (2) Diane Richburg (Gaz Int) New York 2-18 1:30.3.64 (2) Diane Richburg (Gaz Int) New York 2-18 1:30.3.64 (2) Diane Richburg (Gaz Int) New York 2-18 1:30.3.64 (2) Diane Richburg (Gaz Int) New York 2-18 1:30.3.64 (2) Diane Richburg (Gaz Int) New York 2-18 1:30.3.64 (2) Diane Richburg (Gaz Int) New York 2-18 1:30.3.64 (2) Diane Richburg (Gaz Int) New York 2-18 1:30.3.64 (2) Diane Richburg (Gaz Int) New York 2-18 1:30.3.64 (2) Diane Richburg (Gaz Int) New York 2-18 1:30.3.64 (2) Diane Diane Richburg (Gaz Int) New York 2-18 1:30.3.64 (2) Diane Diane Richburg (Mich St) New York 2-18 1:30.3.64 (2) Diane Diane Richburg (Mich St) New York 2-18 1:30.3.64 (2) Diane Diane Richburg (Mich St) Diane Diane Richburg (Mich S	
1:32.14* (1) Shoia Lynch (NYHS) Brooklyn 12-18 1:33.04* (1) Lorraine Dortch (Del St) Fairfax 12-04 1:33.04* (2) Jeannette Paimer (Hamp Inst) Fairfax 12-04 1:33.44* (3) Debble Grant (VII) Fairfax 12-04 1:33.74* (4) Joanne Kehs (VII) Fairfax 12-04 1:34.54* (1) Maria Shoup (W Mich) Kalamazoo 12-06 1:34.94* (6) Deanne Gutowski (LAM) Toronto 2-17 800 METERS (*=Hand time +0.14; @=880y -0.70) 2:02.64* (2) Tina Krebs (Clemson/Den) Boston 2-16 2:03.36 (1) Robin Campbell (PE) New York 2-11 2:03.64 (2) Djane Richburg (Gaz Int) New York 2-11 2:04.36 (1) Sue Spaitholtz (Un) Madison 2-16 2:06.38 (4) Debble Roberson (Ms Int) Boston 2-16 2:06.40 (1) Joetta Clark (Tn) Bloomington 2-17 2:06.53 (3) Cynthia Warner (LAM) New York 2-11 2:06.51 (2) Cindy Bremser (Wis Un) Madison 2-18 2:06.82 (2) Louise Romo (Cal) New York 2-11 2:06.82 (2) Louise Romo (Cal) New York 1-22 2:06.82 (1) Veronica McIntosh (VII) Syracuse 3-16 2:07.71 (1) Linda Detiefsen (Ga) Hanover 1-07 2:07.91 (2) Alicia Harvey (Ind) Bloomington 2-17 2:08.16 (1) Gjna Proccacio (FI) Gainesville 3-02 2:08.26 (2) Edna Brown (Atoms) Hanover 1-07 2:08.36 (2) Bobble McGee (Md) New York 2-12 2:08.36 (2) Bobble McGee (Md) New York 2-12 2:08.36 (2) Bobble McGee (Md) New Haven 3-04 2:08.86 (1) Karol Davidson (Tn) Gainesville 1-2 2:08.86 (1) Karol Davidson (Tn) Gainesville 2-1 2:08.86 (1) Karol Davidson (Tn) Gainesville 2-1 2:09.87 (2) Lincoln 2-2 2:09.91 (2) Lynn Bigs (Mo) Lincoln 2-2 2:09.91 (2) Lynn Bigs (Mo) Lincoln 2-2 2:09.94 (1) Deb Pih (Kan St) Manhattan 2-19 2:09.956 (3) Ann Stadler (Kan St) Lincoln 2-2 2:09.96 (3) Ann Stadler (Kan St) Lincoln 2-2 2:09.96 (3) Kate O'Hearn (Penn) New Haven 3-04 2:09.96 (3) Kate O'Hearn (Penn) New Haven 3-04	
1:33.04* (1) Lorraine Dortch (Del St) Fairfax 12-04 1:33.04* (2) Jeannette Palmer (Hamp Inst) Fairfax 12-04 1:33.44* (3) Debbie Grant (Vii) Fairfax 12-04 1:34.54* (1) Maria Shoup (W Mich) Fairfax 12-04 1:34.94* (6) Deanne Gutowsk (LAM) Toronto 2-17 800 METERS (*=Hand time +0.14; @=880y -0.70) 2:02.64* (2) Tina Krebs (Clemson/Den) Boston 2-16 2:03.36 (1) Robin Campbell (PE) New York 2-11 2:03.364 (2) Diane Richburg (Gaz Int) New York 2-11 2:06.36 (1) Sue Spaitholtz (Un) Madison 2-18 2:06.38 (4) Debbie Roberson (Ms Int) Boston 2-16 2:06.38 (4) Debbie Roberson (Ms Int) Boston 2-16 2:06.53 (3) Cynthia Warner (LAM) New York 2-11 2:06.65 (4) Patty Bradley (Vii) New York 2-12 2:06.82 (2) Louise Romo (Cal) New York 2-12 2:06.82 (2) Louise Romo (Cal) New York 2-12 2:06.82 (2) Louise Romo (Cal) New York 2-12 2:07.31 (5) Sally Anderson (Un) Boston 2-16 2:07.71 (1) Linda Detjefsen (Ga) Hanover 1-07 2:07.71 (2) Alicia Harvey (Ind) Bloomington 2-17 2:08.16 (1) Gina Proccacio (FI) Gainesville 3-02 2:08.26 (2) Edna Brown (Atoms) Hannover 1-07 2:08.34 (1) Shelja Montgomery (Ind) Champaign 3-03 2:08.85 (2) Bobbie McGee (Md) New Haven 3-04 2:08.84 (2) Jacqui Sedwick (Mich St) Champaign 3-03 2:08.85 (1) Karol Davidson (Tn) Gainesville 2-12 2:08.85 (1) Karol Davidson (Tn) Gainesville 2-12 2:08.85 (1) Karol Davidson (Tn) Gainesville 2-12 2:09.91 (1) Tina Parrott (Ind) Moscow 2-02 2:09.91 (2) Lynn Biggs (Mo) Lincoln 2-22 2:09.91 (2) Lincoln (2-22 2:09.91 (2) Lincoln 2-23 2:09.956 (3) Ann Stadler (Kan St) Lincoln 2-23 2:09.962 (3) Kate O'Hearn (Penn) New Haven 3-04	
1:33.04* (2) Jeannette Paimer (Hamp Inst) Fairfax 12-04 1:33.74* (4) Joanne Kehs (VII) Fairfax 12-04 1:34.54* (1) Maria Shoup (W Mich) Kaiamazoo 12-06 1:34.94* (6) Deanne Gutowsk. (LAM) Toronto 2-17 800 METERS (*=Hand time +0.14; @=880y -0.70) 202.64* (2) Tina Krebs (Clemson/Den) Boston 2-10 2:03.36 (1) Robin Campbell (PE) New York 2-11 2:03.64 (2) Diane Richburg (Gaz Int) New York 2-12 2:06.36 (1) Sue Spaitholtz (Un) Madison 2-16 2:06.36 (1) Joetta Clark (Tn) Bioomington 2-17 2:06.36 (1) Joetta Clark (Tn) Bioomington 2-17 2:06.37 (2) Cynthja Warner (LAM) New York 2-13 2:06.640 (1) Joetta Clark (Tn) Bioomington 2-17 2:06.671 (2) Cindy Bremser (Wis Un) Madison 2-18 2:06.82 (2) Louise Romo (Cai) New York 2-12 2:07.71 (2) Cindy Bremser (Wis Un) Madison 2-18 2:07.72 (2) Alicia Harvey (Ind) <td></td>	
1:33.44* (3) Debble Grant (VII) Fairfax 12-04 1:34.54* (1) Maria Shoup (W Mich) Kaiamazoo 12-06 1:34.94* (6) Deanne Gutowsk: (LAM) Toronto 2-17 800 METERS (*=Hand time +0.14; @=880y -0.70) 2:02.64* (2) Tina Krebs (Clemson/Den) Boston 2-16 2:03.36 (1) Robin Campbell (PE) New York 2-11 2:03.364 (2) Diane Richburg (Gaz Int) New York 2-11 2:06.36 (1) Sue Spatholtz (Un) Madison 2-18 2:06.38 (4) Debble Roberson (Ms Int) Boston 2-16 2:06.38 (4) Debble Roberson (Ms Int) Boston 2-16 2:06.53 (3) Cynthia Warner (LAM) New York 2-11 2:06.61 (4) Patty Bradley (VII) New York 2-12 2:06.61 (4) Patty Bradley (VII) New York 2-12 2:06.82 (2) Louise Romo (Cai) New York 1-27 2:06.82 (2) Louise Romo (Cai) New York 1-27 2:07.31 (5) Saily Anderson (Un) Boston 2-16 2:07.91 (2) Alicia Harvey (Ind) Boston 2-17 2:08.04 (5) Shola Lynch (NY HS) New York 2-17 2:08.16 (1) Gjna Procacio (FI) Gainesville 3-0 2:08.34@* (1) Shelja Montgomery (Ind) Champaign 3-03 2:08.35 (2) Edna Brown (Atoms) Hannover 1-07 2:08.34 (4) Hanover 1-07 2:08.34 (5) Shola Cynch (Mich St) Champaign 3-03 2:08.85 (2) Edna Brown (Atoms) Hannover 1-07 2:08.84 (1) Shelja Montgomery (Ind) Champaign 3-03 2:08.86 (1) Wendy Knudson (Bud) Gainesville 1-22 2:08.85 (1) Karol Davidson (Tn) Gainesville 2-17 2:08.91 (1) Annette Campbell (Ok) Lincoln 2-22 2:09.11 (1) Tina Parrott (Ind) Roscow 2-04 2:09.14 (4) Essle Washington (AW) Rosemon 1-22 2:09.14 (4) Essle Washington (AW) Rosemon 1-22 2:09.44 (4) (2) Djane Dixon (Atoms) Hannover 1-07 2:09.944 (4) (3) Jeanle Molohon (Purdue) Champaign 3-03 2:09.956@ (3) Ann Stadler (Kan St) Lincoln 2-22 2:09.961 (2) Djane Dixon (Atoms) West Point 2-19 2:09.962 (3) Kate O'Hearn (Penn) New Haven 3-04	
1:34,54* (1) Maria Shoup (W Mich) Toronto 2:07 800 METERS (*=Hand time +0.14; @=880y -0.70) 2:02.64* (2) Tina Krebs (Clemson/Den) Boston 2:16 2:03.36 (1) Robin Campbell (PE) New York 2:11 2:06.36 (1) Sue Spaitholtz (Un) Madison 2:18 2:06.38 (4) Debble Roberson (Ms Int) Boston 2:16 2:06.38 (4) Debble Roberson (Ms Int) Boston 2:18 2:06.38 (4) Debble Roberson (Ms Int) Boston 2:18 2:06.38 (4) Debble Roberson (Ms Int) Boston 2:18 2:06.38 (3) Cynthia Warner (LAM) New York 2:11 2:06.53 (3) Cynthia Warner (LAM) New York 2:11 2:06.51 (4) Patty Bradley (Vil) New York 2:11 2:06.71 (2) Cindy Bremser (Wis Un) Madison 2:18 2:06.82 (2) Louise Romo (Cal) New York 1:27 2:06.82 (1) Veronica McIntosh (Vil) Syracuse 3:16 2:07,71 (1) Linda Detjefsen (Ga) Hanover 1:07 2:07,71 (1) Linda Detjefsen (Ga) Hanover 1:07 2:08.04 (5) Shola Lynch (NY HS) New York 2:11 2:08.16 (1) Gina Proccacjo (Fi) Gainesville 3:02 2:08.26 (2) Edna Brown (Atoms) Hannover 1:07 2:08.34@* (1) Shejla Montgomery (Ind) Champaign 3:03 2:08.36 (1) Wendy Knudson (Bud) Gainesville 1:02 2:08.34@* (1) Shejla Montgomery (Ind) Champaign 3:03 2:08.86 (1) Wendy Knudson (Bud) Gainesville 1:02 2:08.86 (1) Karol Davidson (Tn) Gainesville 2:08 2:08.86 (1) Karol Davidson (Tn) Gainesville 1:02 2:08.91@ (1) Annette Campbell (Ok) Lincoin 2:02 2:09.03 (2) Kelly Hackler (Fi St) Gainesville 2:10 2:09.11 (1) Tina Parrott (Ind) Moscow 2:04 2:09.44@* (3) Jeanie Molohon (Purdue) Champaign 3:03 2:09.56@ (3) Ann Stadler (Kan St) Lincoin 2:09 2:09.44@* (3) Jeanie Molohon (Purdue) Champaign 3:03 2:09.56@ (3) Ann Stadler (Kan St) Lincoin 2:09 2:09.61 (2) Djane Dixon (Atoms) Wew Haven 3:04	
1:34,54* (1) Maria Shoup (W Mich) Toronto 2:07 800 METERS (*=Hand time +0.14; @=880y -0.70) 2:02.64* (2) Tina Krebs (Clemson/Den) Boston 2:16 2:03.36 (1) Robin Campbell (PE) New York 2:11 2:06.36 (1) Sue Spaitholtz (Un) Madison 2:18 2:06.38 (4) Debble Roberson (Ms Int) Boston 2:16 2:06.38 (4) Debble Roberson (Ms Int) Boston 2:18 2:06.38 (4) Debble Roberson (Ms Int) Boston 2:18 2:06.38 (4) Debble Roberson (Ms Int) Boston 2:18 2:06.38 (3) Cynthia Warner (LAM) New York 2:11 2:06.53 (3) Cynthia Warner (LAM) New York 2:11 2:06.51 (4) Patty Bradley (Vil) New York 2:11 2:06.71 (2) Cindy Bremser (Wis Un) Madison 2:18 2:06.82 (2) Louise Romo (Cal) New York 1:27 2:06.82 (1) Veronica McIntosh (Vil) Syracuse 3:16 2:07,71 (1) Linda Detjefsen (Ga) Hanover 1:07 2:07,71 (1) Linda Detjefsen (Ga) Hanover 1:07 2:08.04 (5) Shola Lynch (NY HS) New York 2:11 2:08.16 (1) Gina Proccacjo (Fi) Gainesville 3:02 2:08.26 (2) Edna Brown (Atoms) Hannover 1:07 2:08.34@* (1) Shejla Montgomery (Ind) Champaign 3:03 2:08.36 (1) Wendy Knudson (Bud) Gainesville 1:02 2:08.34@* (1) Shejla Montgomery (Ind) Champaign 3:03 2:08.86 (1) Wendy Knudson (Bud) Gainesville 1:02 2:08.86 (1) Karol Davidson (Tn) Gainesville 2:08 2:08.86 (1) Karol Davidson (Tn) Gainesville 1:02 2:08.91@ (1) Annette Campbell (Ok) Lincoin 2:02 2:09.03 (2) Kelly Hackler (Fi St) Gainesville 2:10 2:09.11 (1) Tina Parrott (Ind) Moscow 2:04 2:09.44@* (3) Jeanie Molohon (Purdue) Champaign 3:03 2:09.56@ (3) Ann Stadler (Kan St) Lincoin 2:09 2:09.44@* (3) Jeanie Molohon (Purdue) Champaign 3:03 2:09.56@ (3) Ann Stadler (Kan St) Lincoin 2:09 2:09.61 (2) Djane Dixon (Atoms) Wew Haven 3:04	14
1:34,94* (6) Deanne Gutowsk: (LAM) Toronto 2-17	
800 METERS (*=Hand time +0.14; @=880y -0.70) 2:02.64* (2) Tina Krebs (Clemson/Den) Boston 2-10 2:03.364 (2) Diane Richburg (Gaz Int) New York 2-11 2:06.36 (1) Sue Spaitholtz (Un) Madison 2-10 2:06.38 (4) Debble Roberson (Ms Int) Boston 2-10 2:06.53 (3) Cynthia Warner (LAM) New York 2-11 2:06.53 (3) Cynthia Warner (LAM) New York 2-11 2:06.65 (4) Patty Bradley (Vil) New York 2-11 2:06.67 (2) Cindy Bremser (Wis Un) Madison 2-18 2:06.82 (2) Louise Romo (Cal) New York 1-2 2:06.82 (1) Veronica McIntosh (Vil) Syracuse 3-10 2:07.71 (1) Linda Detlefsen (Ga) Hanover 1-0 2:07.71 (1) Linda Detlefsen (Ga) Hanover 1-0 2:08.04 (5) Shola Lynch (NY HS) New York 2-11 2:08.16 (1) Gina Proccacio (Fil) Gainesville 3-0 2:08.216 (2) Edna Brown (Atoms) Hannover 1-0 2:08.340 (4) Radious Guess (Col Fly) New York 2-2 2:08.340 (5) Bobble McGee (Md) New Haven 3-0 2:08.85 (2) Bobble McGee (Md) New Haven 3-0 2:08.86 (1) Wendy Knudson (Bud) Gainesville 2-1 2:08.89 (1) Karol Davidson (Tn) Gainesville 2-1 2:08.91 (1) Tina Parrott (Ind) Moscow 2-0 2:08.91 (1) Tina Parrott (Ind) Moscow 2-0 2:09.91 (2) Lynn Biggs (Mo) Lincoln 2-2 2:09.944 (4) Essie Washington (Aums) Rosemont 1-2 2:09.956 (3) Ann Stadler (Kan St) Lincoln 2-2 2:09.961 (2) Diane Dixon (Atoms) West Point 2-1 2:09.962 (3) Kate O'Hearn (Penn) New Haven 3-0 2:09.966 (2) Diane Dixon (Atoms) Hannosch 1-2 2:09.966 (3) Kate O'Hearn (Penn) New Haven 3-0 2:09.966 (3) Kate O'Hearn (Penn) New Haven 3-0 2:09.966 (3) Kate O'Hearn (Penn) New Haven 3-0 2:09.961 (2) Diane Dixon (Atoms) West Point 2-1 2:09.96 (3) Kate O'Hearn (Penn) New Haven 3-0 2:0	
2:02.64* (2) Tina Krebs (Clemson/Den) Boston 2:16 2:03.36 (1) Robin Campbell (PE) New York 2:11 2:03.36 (1) Sue Spaitholtz (Un) Madison 2:18 2:06.38 (4) Debble Roberson (Ms Int) Boston 2:16 2:06.40 (1) Joetta Clark (Tn) Bloomington 2:17 2:06.53 (3) Cynthia Warner (LAM) New York 2:11 2:06.53 (3) Cynthia Warner (LAM) New York 2:11 2:06.51 (4) Patty Bradley (Vil) New York 2:11 2:06.71 (2) Clndy Bremser (Wis Un) Madison 2:18 2:06.82 (2) Louise Romo (Cal) New York 2:11 2:06.82 (1) Veronica McIntosh (Vil) Syracuse 3:16 2:07,71 (1) Linda Detjefsen (Ga) Hanover 1:07 2:07,71 (1) Linda Detjefsen (Ga) Hanover 1:07 2:07,91 (2) Alicía Harvey (Ind) Bloomington 2:17 2:08.16 (1) Gjna Proccaclo (FI) Gainesville 3:02 2:08.26 (2) Edna Brown (Atoms) Hannover 1:07 2:08.34@* (1) Shejla Montgomery (Ind) Champaign 3:03 2:08.34@* (1) Shejla Montgomery (Ind) Champaign 3:03 2:08.856 (2) Bobble McGee (Md) New Haven 3:04 2:08.86 (1) Wendy Knudson (Bud) Gainesville 1:21 2:08.81@ (1) Fegina Jacobs (Stan) Flagstaff 3:03 2:08.91@ (1) Annette Campbell (Ok) Lincoin 2:21 2:09.18 (1) Tina Parrott (Ind) Moscow 2:04 2:09.18 (2) Lynn Biggs (Mo) Lincoin 2:21 2:09.44 (4) Essje Washington (AW) Rosemon 1:22 2:09.44 (2) Djane Dixon (Atoms) Hannover 1:21 2:09.56@ (3) Ann Stadler (Kan St) Lincoin 2:21 2:09.62 (3) Kate O'Hearn (Penn) New Haven 3:04	
2:09,73 (3) Beth Adkins (Fi) Gainesville 3-0; 2:09,74@** (4) Sonja Vinali† (NW/GB) Champaign 3-0; 2:09,88@** (1) Carol Davidson (Tn) Johnson City 1-2; 2:10,64** (4) Rostja Astrom (Al) Gajnesville 3-0; 2:10,84@** (4) Mjssy Vaughn (My) Johnson City 1-2; 2:11,33** (1) Dorlan McClįvet (AW/Swi) Ithaca 1-2; 2:11,34** (2) Tonya Bynes (Wagner) New York 1-16	11 18 10 17 11 11 11 11 11 11 11 11 11 11 11 11
2:11,35 (2) Wanda Trent (Ms Int) Fairfax 12-09	09
2:11.35 (1) Suzanne Sheffleld (Tx) Ft Worth 2-1	
2:11,48 (4) Ranza Clark† (Ore/Can) Saskatoon 12-30	
2:11.54* (1) Kathy Williams (Ohio Un) Kalamazoo 2-24	
2:11.54* (1) Cammile Rivard (Wash St) Moscow 3-04	
2:11.57 (3) Joanne Kehs (VII) Hanover 1-03	
2:11.67 (3) Grace Jackson† (Atoms/Jam) Princeton 12-3:	
2:11.84* (1) Judy Cassell (Penn St) Columbus 1-2:	
2:11.86 (1) Karel Jones (Atoms) New York 3-0:	
2:11.89 (3) Veronica Haberi (Va) Fairfax 2-1	
2:11.94* (1) Stefan Green (Navy) Annapolis 2-1	1/:

10	000 YAR	DS (*	=Hand time +0.14)			2:54.71	(2)	Vanessa Thompson (Ct HS)	New York	2-11
2:	29.79	(1)	Deb Pjhl (Kan St)	Lincoln	2-25	2:55.14*	(4)	Caroline Mitchell (Ct)	Syracuse	2-18
	31.05	(1)	Jody Eder (Minn)	Champaign	2-18	2:55.20	(3)	Nora Collas (Hst) Sandra Braasch (Munchkin TC)	Fayetteville Gainesville	1-28 1-21
	31.07	(1)	Sonia Vinali† (NW/GB)	Madison Ft Worth	1-14 2-17	2:55.64*	(1)	Bernadette John (Gramb)	Jackson	1-27
	31.36	(1) (1)	Tara Arnold (Tx) Chris Gregorich (AW)	Univ Park	2-25	2:55.80	(2)	Carmen Ylamouylannis (Oh St)	Bloomington	1-28
	31.97	(1)	Linda Detlefsen (Ga)	Baton Rouge		2:55.94*	(2)	Kaura Murphy (Bowling Green)	Kalamazoo	2-24
	32.25	(2)	Sabrina Dornhoefer (Mo)	Lincoln	2-25	2:55.95	(3)	Rose Barnhill (Ind)	Bloomington	
	32.46	(3)	Sue Nelson (Nb)	Lincoln	2-25	2:56.24*	(6)	Melissa Grubb (VII)	Fairfax	1-15 2-24
	32.56	(4)	Dawn Taylor (Col)	Lincoln	2-25	2:56.44*	(3)	Ann Simon (C Mich) E. Jones (Cornell)	Kalamazoo Ithaca	1-21
	32.67	(3)	Ragijn (E Ky)	Champaign Columbia	2-18 2-17	2:56.70	(3)	Ardythe Hope (Del HS)	New York	2-11
	32.76	(1)	Jiii Molohon (Purdue) Alisa Harvey (Tn)	Baton Rouge		2:56.74*	(1)	Rosalind Cassidy (III St)	Columbus	1-14
	33.28	(1)	Becky Cotta (Purdue)	W Lafayette	1-28	2:56.76	(4)	Tanya Bynes (NY HS)	New York	2-11
	33.30	(5)	Kelly Wood (Kan)	Lincoln	2-25	2:56.95h	(6)	Allcia Moss (Ok)	Syracuse	3-09
2:	34.15	(1)	Karol Davidson (Tn)	Bloomington		2:57.04* 2:57.04*	(4)	Jill Caddess (FI) Coleen Booms (Saginaw VIy)	Galnesville Windsor	1-21
	34.34	(2)	Nicole Landmann (Nb)	Lincoln	2-11	2:57.23	(1)	Bolvea (Yale)	New Haven	2-05
	34.44*	(2)	Cyd Thomas (Mo) Beth Adkins (FI)	Columbia Baton Rouge	2-17	2:57.34*	(4)	Susan Hammock (Wichita St)	Fayetteville	1-28
	:34.00 :34.70h	(2)	Alicia Moss (Ok)	Lincoln	2-24	2:57.34*	(1)	Elaine McGillian (St Joseph's)	Annapolis	2-04
	:34.86h	(3)	Paula Brackelsburg (la St)	Lincoln	2-24	2:57.54*	(1)	Marya Small (Gtn)	Fairfax	1-15
	:34.95	(1)	Rosalind Cassidy (III St)	Cedar Falls	2-24	2:57.84* 2:57.84*	(2)	Joanne Sincero 9gtn) Ann Begley (Gtn)	Fairfax Fairfax	1-15
	:35.00	(2)	Doreen Startare (Penn St)	Univ Park	2-25	2:57.84	(4)	Ellen Olsen (Wis)		1-28
	:35.05	(4)	Laura Wright† (Nb/GB) Missy Vaughn (Ky)	Lincoln Baton Rouge	2-11 2-26	2:57.88	(5)	Demarch Robertson (Va HS)	New York	2-11
	:35.10	(1)	Mary Herlihy (Lib AC)	Boston	1-22	2:58.24*	(1)	Jenny Pederson (Va HS)	Fairfax	12-11
	:35.58	(2)	Disa Lewis (Rice)	Ft Worth	2-17	2:58.24*	(1)	Kristi Rapp (New Mex)	Flagstaff	1-28
	:36.04h	(5)	Carol Nunnally (Nb)	Lincoln	2-24	2:58.24*	(5)	Dee Dee Galimore (Syracuse)	Syracuse	2-18
	:36.21	(2)	Hilda Perez (III St)	Cedar Falls	2-24	2:58.45	(2)	Humphries (W Va) Tonya Welch (Va HS)	Morgantown Fairfax	12-11
	:36.28	(3)	Beth Stever (Penn St)	Univ Park	2-25 2-24	2:58.54*	(4)	Allison Stanford (W Mich)	Kalamazoo	2-24
	:36.92h :37.15	(5)	Lauretta Miller (Kan St) Liz Natale (Tn)	Lincoln Bloomington		2:58.91	(6)	Carol Parletti (NY HS)	New York	2-11
	:37.16	(3)	Denise Lores (III St)	Columbia	1-28	2:58.94*	(4)	Kelly Toole (VII)	Columbus	1-15
	:37.24*	(1)	Stacy Bant (Minn)	Minneapolis		2:59.04*	(5)	Sjobahn Kavanaugh (Ark)	Fayetteville	1-28
	:37.25	(4)	Heldl Gerken (Penn St)	Univ Patk	2-25	2:59.14*	(3)	Jeanette Johnson (Va HS) Chris Sharp (W Mich)		12-11 12-06
	:37,33	(3)	Kelly Greenlee (Ind)	Bloomington		2:59.14*	(1)	Beth Stener (Penn St)	Columbus	1-21
	:37.53	(3)	Chris Sharpe (W Mich) Suzanne Shefield (Tx A&M)	Ann Arbor Baton Rouge	2-11	2:59.34*	(5)	Kelly Simpson G Mason)	Fairfax	1-15
	:37.58	(2)	Ann Pewe (Mich St)	Ann Arbor	2-11	2:59.35	(1)	Annette Hand (Mont St)	Bozeman	2-25
	:37.78	(3)	Theresa Dunn (Hst)	Ft Worth	2-17	2:59.54*	(5)	Pat Panchak (Bowling Green)	Kalamazoo	2-24
	:38.01	(5)	Holly Straight (Ky)	Baton Rouge	2-26					
	:38.85	(4)	Rebecca Allison (Tx Chr)	Ft Worth	2-17	1500 1157		(#-11		
	:38.87	(4)	Judy Cassell (Purdue)	W Lafayette	2-10 2-17	4:14.64*	(1)	(*=Hand time +0.14 suzanne Girard (Gtn)	New Haven	3-04
	:38.88	(4)	Shella Condon (Ind) Margaret England (Maine)	Bloomington Chestnut Hill		4:15.64*\$		Monica Joycet (Con/Ire)	Inglewood	2-10
	:39.06	(5)	Roseann Barnhill (Ind)	W Lafayette	2-10	4:15.88	(1)	Cindy Bremser (Wis Un)	Rosemont	1-29
	:39.44	(2)	Karol Jones (Atoms)		12-26	4:16.04*\$		Jan Merrill (AGAA)	Inglewood	2-10
	:39.45	(2)	Jill Noel (Nb)	Lincoln	1-21	4:18.34*\$		Angela Chalmerst (N Az/Can)	Inglewood	2-10
	:39,54	(5)	Patty Mileski (Tx A&M)	Ft Worth	2-17	4:18.82	(2)	Cathy Branta (Wis) Michele Bush (LAM)	Rosemont Rosemont	1-29
	:39.74	(6)	Stone (Hst)	Ft Worth Princeton	2-17 12-26	4:18.92	(1)	Shelly Steely (FI)	Gainesville	3-02
2	:39,83	(3)	Wanda Trent (Ms Int)	Princeton	12-20	4:21.21	(2)	Margaret Wynne (Yale)	New Haven	1-22
						4:21.24*\$	(3)	PattiSue Plumer (Stan)	Inglewood	2-10
			(*=Hand time +0.14) 1-15			4:21.32	(1)	Linda Detlefsen (Ga)	Syracuse	3-10
	:40.43	(1)	Diane Richburg (Gaz Int)	Sherbrooke	1-15	4:21.34* 4:21.46	(2)	Carolyn Forde (Md) Margaret Coomber† (Fl St/GB)	New Haven Galnesville	3-04
	:42.61	(1)	Linda Detlefsen (Ga) Joetta Clark (Tn)	Gainesville Gainesville	2-11 2-11	4:22.14*	(1)	Lorna Eddy (BUTC)	Boston	12-31
	:44.51	(3)	Gina Procaccio (FI)	Gainesville	2-11	4:22.34*	(2)	Judi St Hilaire (AW)	Boston	12-31
	:45.14*	(1)	Suzanne Girard (Gtn)	Syracuse	2-18	4:22.62	(1)	Doreen Startare (Penn St)	Fairfax	2-19
2	:45.80	(2)	Michele Bush (Un)	Sherbrooke	1-15	4:22.64*	(3)	Desiree Scott (Rutgers)	New Haven	3-04
	:46.41	(2)	Tara Arnold (Tx)	Syracuse	3-10	4:23.44*	(4)	Judy Ruff (Princeton)	New Haven Syracuse	3-04 3-10
	:46.44*	(4)	Alisa Harvey (Tn) Missy Vaughn (Ky)	Gainesville	2-11 3-02	4:23.72 4:24.01	(4)	Loren Searby (Vil) Ranza Clark† (Ore/Aus)	Toronto	2-17
	:46.61 :46.74*	(1) (5)	Beth Atkins (FI)	Gainesville Gainesville	2-11	4:24.24	(1)	Carla Borovicka (FI St)	Gainesville	1-21
	:46.74	(2)	Kim Kelly (Va)	Gainesville	3-02	4:24.64*\$		Michelle Hopper (PE)	Inglewood	2-10
	:46.80	(3)	Deb Pihl (Kan St)	Syracuse	3-10	4:24.74	(2)	Gina Procaccio (FI)	Galnesville	1-21
	:47.18	(3)	Cynthia Warner (Un)	Sherbrooke	1-15	4:24.84*\$		Amy Harper Avritt (CP/SLO)	Inglewood	2-10
	:47.26h	(2)	Bartha Molohon (Purdue)	Syracuse	3-09 3-10	4:25.09 4:25.14*	(4)	Becky Cotta (Purdue) Maureen Cogan (Ohio St)	Rosemont Columbus	1-29
	:47.32 :47.58	(4)	Jody Eder (Minn) Chris Gregorek (AW)	Syracuse Fairfax	2-19	4:25.14h	(4)	Marit Risant (UTEP/Nor)	Syracuse	3-09
	:47.63	(1)	Joanne Kehs (VII)	New Haven	3-04	4:25.56	(1)	Liz Natale (Tn)	Gainesville	2-11
	:47.67	(5)	Becky Cotta (Purdue)	Syracuse	3-10	4:25.57h	(5)	Jill Hollday (BYU)	Syracuse	3-09
	:47.94	(1)	Sue Schroder (Mich)	Ypsilanti	2-18	4:25.64	(3)	Michelle Rowen (Va)	Gainesville	3-02
	:48.18	(2)	Adamoli (Boston U)	New Haven	3-04	4:25.65	(5)		Rosemont . Windsor	1-29
	:48.34*	(1)	Patty Bradley (Vil) Debble Roberson (Ms Int)	Fairfax Sherbrooke	1-15 1-15	4:25.94* 4:26.05	(1)		Moscow	2-03
	:48,39	(4)	Nicole Landmann (Nb)	Gainesville	3-02	4:26.37	(2)		Gajnesville	2-11
	:48,63h	(4)	Jeanette Kelly (Va)	Syracuse	3-09	4:26.44*\$			Inglewood	2-10
	:49,16	(3)	Mary Ellen McGowan (VII)	New Haven	3-04	4:26.64*	(1)		Fairfax	12-04
	:49.18h	(3)	Sonja Vinalit (NW/GB)	Syracuse	3-09	4:26.94*	(5)		New Haven	3-04
	:49.55	(1)	Annette Campbell (Ok)	Fayetteville Syracuse	1-28 3-09	4:26.96 4:27.64*	(2)		Moscow Windsor	2-03 1-28
	:49,68h :49,88	(4)	Dawn Taylor (Col) Renee Harbaugh (Pa HS)	New York	2-11	4:27.64*	(1)		Saskatoon	12-30
	:49.95	(4)	Beth Stever (Penn St)	New Haven	3-04	4:27.84*	(3)		Fairfax	2-19
	:50.30	(1)	Cathy Branta (Wis)	Bloomington		4:27.94*	(2)		Columbus	1-13
2	:50.63h	(3)	Sue Nelson (Nb)	Syracuse	3-09	4:29.75	(3)	Birgit Peterson† (Ore/FRG)	Moscow	2-03
	:50.86	(2)	Margaret Coombert (FI St/GB)	Galnesville	1-21	4:30.04*	(3)		Windsor	1-28
	:51,08h		Pamela Raglin (E Ky)	Syracuse	3-09 2-19	4:30.14*	(1)		New York Chestnut Hil	1-16
	:51.72 :51.94*	(3)	Bobbje McGee (Md) Coleen Gallagher (Vil)	Fairfax Syracuse	2-19	4:31.14*	(1)		New York	1-16
	:52.03h	(6)	Theresa Dunn (Hst)	Syracuse	3-09	4:31.94*	(5)		Gainesville	3-02
	:52.44*	(4)	Carolyn Forde (Md)	Fairfax	1-15	4:32.14*	(1)	Cheryl Scheffer (E Mich)	Kalamazoo	2-24
2	:52,84*	(1)	Nancy Shafer (Un)	Louisville	2-03	4:32.24*	(6)		Galnesville	3-02
	:51.90	(1)	Davis (Weber St)	Pocatello	1-21	4:32.41	(4)		New Haven	1-22
	:53.34*	(5)	Veronica Haberi (Va)	Fairfax Morgantown	1-15 1-28	4:32.61	(6) (4)		Rosemont Saskatoon	1-29 12-30
	:53.57	(1)	Doreen Startare (Penn St) Cheryl Ward (III)	Moscow	2-04	4:32.84*	(3)		Boston	12-27
	:54.44*	(1)	Cheryl Scheffer (E Mich)	Kalamazoo	2-24	4:33.64*	(3)		Galnesville	1-21
	The state of the s		The same of the sa							

4:33.64* (4) Mellssa LaCasse (SUNY/Cort) 4:33.82 (1) Kate Wiley† (Harvard/Can) 4:33.87 (2) Debra Simecek (Ohio St)	Fairfax 2-19 Providence 2-11 Bioomington 1-28	TWO MILES (*=Hand time +0.14) 9:46.14* (1) Brenda Webb (AW) Johnson City 1-20 9:49.39 (1) Cathy Branta (Wis) New York 2-24
ONE MILE (*=Hand time +0.14) 4:33.54* (1) Monica Joycet (Con/Ire) 4:33.54* (2) Jan Merrilli (AGAA) 4:35.14* (3) Angela Chaimerst (N Az/Can) 4:35.81 (1) Cindy Bremser (Wis Un) 4:38.83 (4) Michelle Hopper (PE) 4:39.66 (1) Deb Pihi (Kan St) 4:39.72 (3) Sue Addison (AW) 4:40.38 (1) Brenda Webb (AW) 4:40.80 (3) Linda Detlefsen (Ga) 4:41.00 (2) Sabrina Dornhoefer (Mo) 4:41.07 (5) Julie Lantis (III) 4:41.12 (2) Jody Eder (Mn) 4:41.14* (3) PattiSue Plumer (Stanford) 4:41.16 (5) Jili Holiday (BYU) 4:43.15 (7) Marit Risen† (UTEP/Nor) 4:43.36 (2) Jili Haworth (AW) 4:44.19 (7) Mary Herlihy (Lib AC) 4:44.74* (4) Amy Harper Avritt (CP/SLO) 4:45.54* (2) Desiree Scott (Rutgers)	Inglewood 2-10 Inglewood 2-10 Inglewood 2-10 San Diego 2-17 New York 1-27 Champaign 3-03 New York 2-24 Champaign 2-11 New York 2-11 Johnson City 1-21 New York 1-27 Champaign 2-11 New York 2-24 Champaign 3-03 San Diego 2-17 Champaign 3-03 San Diego 2-17 Champaign 3-03 San Diego 2-17 Champaign 3-03 New York 2-24 New York 2-24 New York 2-24 Los Angeles 1-20 New York 2-11 Inglewood 2-10 New York 1-27 Boston 1-22	9:54.76 (2) Doreen Startare (Penn St) Champaign 2-11 9:56.43 (2) Katle Ishmaei (Wis) Champaign 3-03 9:57.57 (1) Cindy Bremser (Wis Un) Mad son 1-14 10:00.24 (1) Sabrina Dornhoefer (Mo) Lincoin 2-25 10:00.52 (3) Karen Campbeli (Mich St) Champaign 3-03 10:01.48 (1) Wendy Van Mierlof (III St/Can) Columbia 1-28 10:02.23 (3) Andrea Fischer (Mo) Champaign 2-11 10:03.37 (1) Becky Cotta (Purdue) Champaign 2-18 10:03.58 (2) Jacque Struckhoff (Kan St) Lincoin 2-25 10:05.74* (2) Alison Queichf (Tn/Aus) Johnson City 1-20 10:06.24* (3) Monica O'Reiliy (Tn) Johnson City 1-20 10:07.14* (4) Heidi Olafadottirf (Al/Le) Johnson City 1-20 10:07.34* (1) Ann Pewe (Mich St) E Lansing 1-13 10:07.70 (4) Maureen Cogan (Oh o St) Champaign 3-03 10:11.89 (2) Sarah Schumacher (III St) Champaign 2-18 10:16.45 (5) Doreen Schwartz (Warren St) New York 2-24 10:16.83 (3) Sarah Hanson (Coi) Lincoin 2-25 10:22.46 (1) Bonnie Sons (Iowa St) Lincoin 2-25 10:23.41 (3) Sheily Steely (Fi) Baton Rouge 1-28 10:26.74* (1) Eder Hackett (Ark) Intoin 2-17
4:45.56 (6) Michele Bush (LAM) 4:45.79 (2) Margaret Coombert (Fi St/GB) 4:46.01 (1) Ann Pewe (Mich St) 4:46.47 (1) Allison Quelcht (Tn/Aus) 4:47.71 (1) Wendy Van Mieriot (III St/Can) 4:47.95 (1) Carolyn Forde (Md) 4:48.04 (2) Margaret Cogan (Ohio St) 4:48.04* (2) Margaret Cogan (Ohio St) 4:48.24* (6) Dorlane McClivet (AW/Swi) 4:48.36 (2) Mary Rapp (AIA) 4:48.36 (2) Bobble McGee (Md) 4:48.36 (2) Liz Natale (Tn) 4:49.03 (3) Missy Vaughn (Ky) 4:49.04* (6) Giadees Prieuer (CP/SLO) 4:49.98 (4) Gina Procaccio (Fi)	Dallas 2-04	THREE MILES (*=Hand t me +0.14) 15:19.17 (1) Kate isnmael (W s) Champa gn 3-03 15:22.24* (1) Beth Farmel (FI) Baton Rouge 1-28 15:27.59 (2) Karen Campbell (M ch St) Champaign 3-03 15:38.59 (1) Wendy Van M erlof (II St/Can) Champaign 3-03 15:39.14* (3) Becky Cotta (Purdue) Champaign 3-03 15:41.64* (1) Chris McMiken (Ok St) Lincoln 2-25 15:43.59 (3) Bernadette Madigant (Un/GB) Champaign 2-18 15:57.64* (2) Betsy Silzer (Kan St) Lincoln 2-25 15:59.34* (4) Julie Lantis (III) Champaign 3-03 16:00.60 (4) Bosch (Purdue) Champaign 3-03 16:01.64* (3) Karlene Erickson (Nb) Lincoln 2-25 16:17.94* (4) Bonnie Sons (Iowa St) Lincoln 2-25 16:17.94* (4) Bosnie Sons (Iowa St) Lincoln 2-25 16:22.96 (2) Sarah Schumacher (III St) Cedar Falis 2-24
3000 METERS (*=Hand time +0.14) 9:01.74* (1) Lesiey Weich (BUTC) 9:04.81 (1) Cathy Branta (Wis) 9:06.39 (2) Sabrina Dornhoefer (Mo) 9:06.86 (1) Susan Girard (Gtn) 9:06.99 (2) Joan Benoit (AW) 9:07.20 (3) PattISue Plumer (Stan) 9:12.18 (4) Joan Nesbit (N Car) 9:13.69 (5) Katje Ishmael (Wis) 9:13.69 (5) Katje Ishmael (Wis) 9:13.84 (6) Christine McMjkent (Ok St/???) 9:14.07 (1) Aljson Queicht (Tn/Aus) 9:15.91 (2) Shelly Steeley (FI) 9:16.29h (2) Karen Campbell (Mich St) 9:17.05 (1) Wendy Van Mirelot (III St/Can) 9:18.26 (1) Maureen Searby (VII) 9:18.37h (4) Beth Farmer (FI)	Boston 2-10 Syracuse 3-10 Syracuse 3-10 New York 2-11 New York 2-11 New York 2-11 Syracuse 3-10 Syracuse 3-10 Gainesville 2-11 Gainesville 2-11 Gainesville 2-11 Gainesville 3-02 New Haven 3-04 Syracuse 3-09	16:22.96 (2) Sarah Schumacher (III St) Cedar Falis 2-24 16:27.34* (5) Sheryl Maahs (Iowa St) Lincoln 2-25 16:28.54* (1) Cathy Schmidt (Un) Ann Arbor 1-20 16:36.04* (6) Renee Williams (Kan St) Lincoln 2-25 16:37.29 (3) Mary Eksberry (N Iowa) Cedar Falls 2-24 16:38.24* (7) Laura Nooter (Mo) Lincoln 2-25 16:42.44 (2) Sabrina Horne (Ga) Baton Rouge 2-26 16:42.57 (4) Jenny Upp (III St) Cedar Falls 2-24 16:47.54* (9) Nancy Reynolds (Col) Lincoln 2-25 16:50.74 (3) Kathy Box (Al) Baton Rouge 2-26 16:57.21 (4) Elajne Gomez (LSU) Baton Rouge 2-26 16:58.81 (5) Suzie Scheer (N Iowa) Cedar Falls 2-24
9:18.37h (4) Beth Farmer (FI) 9:18.74* (2) Michele Bush (LAM) 9:18.92h (5) Maureen Cogan (Ohio St) 9:18.59h (6) Kimberly Bird (E Tn) 9:19.80 (1) Sue Foster (Nike) 9:20.04 (2) Margaret Wynne (Yale) 9:20.92 (5) Carolyn Forde (Md) 9:22.24* (1) Judy St Hliaire (AW) 9:22.30 (2) Sue Schroeder (Mich) 9:23.24 (3) Sara Schumacher (III St) 9:23.40 (1) Kate Wiley† (Harv/Can) 9:23.62h (7) Paula Renzi (Penn St) 9:25.64* (1) Missy Kane (Adidas) 9:26.34* (4) Eva Guevara (FI Int) 9:29.14* (2) Martha White (Lib AC) 9:31.02h (9) Jacque Struckhoff (Kan St) 9:32.22h (8) Monica O'Relily (Tn) 9:36.74h (10) Andrea Fisher (Mo) 9:37.04* (3) Kristin Perini (Mass HS) 9:37.26 (3) Melanle Weaver (Nike) 9:38.54* (3) Jill Haworth (AW) 9:38.55 (4) Kaya Skelly (W Mich) 9:40.95 (5) O'Neal (Dartmouth) 9:41.44* (1) Patsy Sharples† (Id/RSA) 9:42.24* (2) Karen Dunn (NBTC) 9:42.89 (1) Warld (Un) 9:44.64* (3) Lauren Searby (VII) 9:44.64* (1) Melissa Lacasse (Cortland)	Syracuse 3-09	5000 METERS (*=Hand time +0.14) 16:04.63 (1) Judi St. Hilaire (AW) Hanover 16:21.54* (1) Mary Ellen McGowan (Vil) New Haven 16:23.54* (2) Lauren Searby (Vil) New Haven 16:30.14* (3) Natalie Updegrove (Penn St) New Haven 16:31.17 (1) Kate Wiley† (Har/Can) Princeton 16:31.29 (1) Kate Ishmael (Wis) Madison 16:35.24* (3) Karen Dunn (NBTC) Hanover 16:43.34* (1) Kim Bird† (E Tn/Can) Blacksburg 1-27 16:44.44* (4) Marian Teitsch (Cornell) New Haven 16:45.44* (4) Martha White (Lib AC) Hanover 16:55.04* (1) Suzanne Shea (Bos U) Aliston 16:55.12 (1) Sue Eckel (Penn St) New Haven 17:00.24* (5) Ellie McEvily (Wstchst TC) Hanover 17:01.23 (3) Marya Small (GTN) Syracuse 17:05.84* (7) Cathy Schiro (NH HS) Hanover 17:05.84* (1) Kaya Skelly (W Mich) Kalamazoo 17:05.84* (2) Sue Schafer (Penn St) Morgantown 17:15.74* (1) Kathy Goode (Harvard) Cambridge 12-10 17:15.84* (2) Sue Schafer (Penn St) Morgantown 17:20.83 (6) Fidelma Burke (Princeton) Princeton 17:23.04* (1) Cathy Wilch) Chestnut Hill 17:25.04* (2) Marti Shea (Bost U) Chestnut Hill 17:23.04* (1) Canha Burke (Princeton) Princeton 17:23.04* (1) Marti Shea (Bost U) Chestnut Hill 17:25.01 (3) Ann Miller (NH) Chestnut Hill 17:25.01





SOME RUNNERS NEED A LITTLE EXTRA PROTECTION.

In the end, it is a question of anatomy. Not ability. Only when you come to terms with the structure of your own body—and how it reacts under stress—can you hope to live up to your potential. The Odyssey is an Air shoe. It comes in models for both men and women who, if they want to avoid a world of hurt, had better control that inward roll that occurs

on footstrike.

Beaverton, Oregon

One thing is certain. If anatomy is destiny, you never had so much to look forward to.

Women's Odyssey

Odyssey