
1997




LINA BIBER-FERRO (11) CCS 800 Champion '96 #2 All-Time 800 School Record 4x400 Relay





STEVE BARTH "Our New Head Coach"



PETER CARTER (12) 3-Year Cross Country MVP F/S Mile School Record '95 3-Time Mile CCS Finalist






STEPHANIE CHAVEZ (12) CCS 100 and 200 Champion '95 School Record 200, 4x100 4x400 Relays



HIGHLIGHTS OF 1996




ALLI LOMBARDI 2:15.5-10th in State League 800 Champ 2nd CCS, #3 All-Time

TOM NEWMAN 1:53.9-6th in State 3rd in CCS #3 All-Time 800 COACH WILLIE HARMATZ 1:50.6-1973 BEEBE RUTLEDGE 1:51.6-School Record League Mile/800 Champ 2nd in CCS, #8 in USA


LINA BIBER-FERRO 2:15.1-CCS Champ League Mile Champ #2 All-Time 800



Beebe and Tom finishing 2-3 in the CCS 800



2nd in CCS, #3 All-Time 1600 Relay - 3:20.35 Craig Conley, Manny Austin, Beebe Rutledge, Tom Newman



Lina and Ally finishing 1-2 in the CCS 800




School Record 1600 Relay - 3:51.84 2nd in CCS and State Finalists Ally Lombardi, Lina Biber-Ferro, Stephanie Chavez, Rose Sczawinski 4th in CCS 100 2nd in CCS 400



BEN MARTIN (12) 1996 Co-MVP X-C 4th in League 2mile 6th in League X-C Best 2mile: 10:21.7



SARAH HIGH (11) CCS Champions X-C '96 2nd-League X-C '95 5th-League 2mile, 9th-CCS XC Best 2mile: 12:25.7c




MIKE MANSON (11) Shot Put/Discus


OUR TOP RETURNING EVENT LEADERS



JEANNE FISHBACK (12) CCS Champions X-C '96 7th-CCS 3200; 8th-CCS X-C #8 All-Time 2mile: 11:32.9 2nd-League 2mile; 3rd-League X-C Best Mile-5:25.0




CHRIS LIPP (12) Our Top Sprinter 4th in League 400 Best 400: 51.2



JEDD MARTIN (10) X-C State Finalist 3rd in League 2mile 6th in CCS X-C Best 2mile: 10:18.2



AMY LaPINE (10) CCs Champions X-C '96 Co-MVP X-C '95 #1 Frosh CCS 800 '96-2:23.5 Best 400-60.4; Mile-5:38.4



MIKE PUGH (12) Shot Put/Discus



1996 VARSITY TRACK & FIELD



1996 GIRLS TRACK & FIELD



1996 F-S TRACK & FIELD

1997 LOS GATOS WILDCAT TRACK AND FIELD RECORD BOOK

(Plus Cross Country)

Cover-	Present School Record Holders & CCS Champions
Inside Cover-	Highlights of 1996
#3 Picture Page-	Our Top Returnees Event Leaders
#4 Picture Page-	1996 Varsity Boys & Girls, F/S Team Pictures

TABLE OF CONTENTS

Page	TABLE OF CONTENTS
1	1997 Track & Field Meet Schedule 1997 Track & Field Team Roster
2 3	1997 Los Gatos Track & Field Coaching Staff
4	Varsity Boys Track & Field School Records
5	Varsity Girls Track & Field School Records
6	F/S Boys Track & Field School Records and Field Records
7	1996 Top Marks List in the 400-800-Mile-2 Mile-Relays
8	League Track & Field Team Championships
9-10	1996 DeAnza League Track & Field Finals Results
11-12	
13	1996 CCS Track & Field Results
14	Los Gatos History of CCS Champions
15 16	Los Gatos History of State Meet Entrants Los Gatos History of Relays at the State Meet
17	MVP Track & Field Awards
18	All-Time Single Season Scorers
19	Varsity Boys and Varsity Girls Helm Field Records
20	Los Gatos College & Open Field Records
21	What Makes A Champion
22	Developing Confidence
23	10 Ways to Peak Performance
24	Pyramid of Success
25-33 34-37	All-Time Top 10 Performances In Each Event In LG History All-Time Top Relay Teams in Los Gatos History
38	Cross Country Section Cover Page
39	Los Gatos Cross Country Team & Individual School Records
40	League Cross Country Team Championships
41	1996 Top Cross Country Times of the Season
42	1996 League-CCS-State Meet Cross Country Results
43	MVP Cross Country Awards & All-Time Fresno (State) Times
44 45	All-Time Top Performances at Crystal Springs All-Time Top Performances on our Home School Course
45	Los Gatos Hall Of Fame Top Teams - Ranked in Order
-10	bob outob harr of rame rop round hanked in order
Picture	Page- 1996 Cross Country Hawaii Trip
Inside	Cover- 1996 JV Boys, JV Girls, F/S Boys X-C Team Pictures
Back Co	ver- 1996 Varsity Girls CCS Cross Country Champions
	1996 Fastest Varsity Girl & Boy at Crystal Springs
	1996 Varsity Boys League Cross Country Champions

1997 Los Gatos Record Book Made By Willie Harmatz

Los Gatos High School 1997 Track and Field Schedule

Date Thursday February 27

Thursday March 6

Saturday March 15

Thursday March 20

Saturday March 22

Wednesday March 26

Fri/Sat March 28/29

Thursday April 3

Saturday April 5

Friday April 11

Saturday April 12

Thursday April 17

Saturday April 19

Wednesday April 23

Friday April 25

Thursday May 1

Tue/Thur May 6/8

Saturday May 17

Saturday May 24

Thursday May 29

Fri/Sat June 6/7 St. Francis

Meet

Del Mar

K-Bell Classic

Los Altos

Stanford Invitational

Milpitas

West Valley Relays

Cupertino

St. Francis Invitational

CCS F/S Classic

Arcadia Invitational

Gunn

Hampton-Phillips Meet Mt. Sac Relays

Palo Alto

CCS Top 8 Meet

Saratoga

League Trials/Finals

CCS Qualifying (North)

CCS Semi-Finals

CCS Finals

State Finals

Place Los Gatos H.S. 3:30pm

Los Gatos H.S 3:15pm

Los Gatos H.S. 8:00am

Los Gatos H.S. *** 3:15pm

Stanford 8:30am

Milpitas H.S *** 3:15pm

West ValleyCollege 3:00pm/9:00am

Los Gatos H.S. *** 3:15pm

St. Francis H.S. 8:30am

Los Gatos H.S. 4:00pm

Arcadia (Los Angeles)

Gunn H.S. ** 3:15pm

San Jose City College Mt. Sac (Los Angeles)

Palo Alto H.S. *** 3:15pm

Los Gatos H.S. 4:00pm

Saratoga H.S. *** 3:15pm

De Anza College *** TBA

Los Gatos H.S. 12:00pm

San Jose City College TBA

San Jose City College TBA

Sacramento TBA

*** = Required Meet BOLD = League Meet

Los Gatos High School **1997 Track and Field Roster**

BOYS

Peter Carter (12) Chris Lipp (12) Ben Martin (12 Greg Parker (12) Mike Pugh (12) Nick Wilson (12) Joe Cintas (11)Laura Destro (11)Cody Darwin (11)Sarah High (11)Anthoney Fitzgerald (11)Sara Hiltgen (11)Sam Johnson (11)Kristin Hoeft (11)David Landers (11)Laura Sund (11)Tim Lee (11)Kristin Young (11) Mike Manson (11)Amy LaPine (10)Casey Schultheiss (11)Emy Baer (10)Clint Smith (11)Stacy Caro (10) Clint Smith (11) Joseph Carter (10) Daniel Grin (10) Todd Fisher (10) Tony Aranda (10) Paul Piasecki (10) Aaron Kerlin (10) Matts Greiner (10) David Hembry (10) Zack Knipe (10) Jedd Martin (10) Adnan Safadi (10) Scott Safadi (10) Ryan Smith (10) Jordan Stulmueller (10) Pat Sullivan (10) Ruby Alkman (10) Suzanne Nguyen (Pat Sullivan (10) Morgan Bennett (10) Jack Arnold (9) Daniel Brenner (9) Robert Brooks (9) Darren Buss (9) Kevin Carney (9) Ian Carpenter (9) Tim Chen (9) Nick Cisowski (9) Ryan Donovan (9) Jason Drew (9) Jon Edwards (9) Corey Horgan (9) Jason Marr (9) Stone Hsu (9) Waleed Mohsen (9) Ivan Jorgenson (9) Dae-Jin Joseph (9) Joel Key (9) Brian Penkoff (9) Daniel Kramer (9) Zack Regner (9) Ben Emmons (9) Seamus Ryan (9) Rick Esparza (9) Phil Smith (9) Ben Frazier (9) Steve Smith (9) Bill Stanton (9) Cristian Gove (9) James Graves (9) Erick Sturm (9) Caleb Hayashi (9) Alex Toy (9) Brian Heisman (9) Steve Prouty (9) Don Hilliker (9) Travis Witten (9)

GIRLS

Stephanie Chavez (12) Carol Chen (12) Jeanne Fishback (12) Angie Wendell (12) Lina Biber-Ferro (11) Annita Bruna (11) Stacy Caro (10) Nicki Cohn (10) Elizabeth Espe (10) Kathy Falkenhagen (10) Sarah McAleer (10) Erin Peebles (10) Erin Peebles (10) Shannon Hart (10) Trina Mills (10) Tamsin McEwen-Asker (10) Elizabeth Obermeier (10) Elizabeth Oberme Stephanie Pearso Katie Reich (10) Stephanie Pearson (10) Giselle Sylvester (10) Ashley Weger (10) Suzanne Nguyen (9) Kea Loewen (9) Becca Bradley (9) Alana Busi (9) Mika Clark (9) Alyson Coler (9) Katya Dara (9) Mary Demblewski (9) Annmarie Farnady (9) Rebecca Fong (9) Gretchen Halldin (9) Katie Johnson (9) Courtney Kelly (9) Andie Knudsen (9) Heather Kottmeier (9) Forrest O'Leary (9) Karisse Leis (9) Tim Odell (9) Georgeann O'Brien (9) Meghan O'Brien (9) Allie Parker (9) Dominique Schweighofer (9) Zoe Segnitz (9) Maya Stevens (9) Leigha Tatro (9) Amanda Vellejo (9) Jane Wilson (9) Heidi Zoellner (9) Katy Castaneda (9)

1997 TRACK AND FIELD COACHING STAFF

- STEVE BARTH 1st Year Head Track Coach and 2 years Head Cross Country Coach. Has two Varsity Boys League Cross Country championships already, plus 3 Frosh/Soph X-C titles. Former varsity X-C distance runner and 800/ miler in track here at Los Gatos. Steve coaches the boys distance runners and coordinates all other event training groups with the assistants. Organizes all aspects of the program and will guide Los Gatos track and cross country to new heights in the future.
- WILLIE HARMATZ 19th year at Los Gatos. Former Head Coach for 17 years in Cross Country and Track. Has 13 CCS team championships and over 70 league team titles. Coached 21 individual CCS champions, 21 unbeaten track teams, had an 11-year girls win streak (1980-91), a 5-year boys win streak (1989-93), 19 state-ranked X-C teams, 1 state X-C title, and honored "Coach of the Year" 7 times. The CCS "Top 8" Track Classic meet director. Coaches the girls 400-800-Mile-2 Mile-Mile Relay.
- DAVE HAY 2nd year coach at Los Gatos in Cross Country & Track. Also coached the Fisher Jr. High sprinters last year. Is an outstanding sprint coach with great enthusiam. Has an outstanding future in coaching. Competed in HS & College. Coaches the boys & girls sprints & relays.
- RUSS PUGH 10th year coaching at Los Gatos. Has developed many fine throwers here at Los Gatos. Has great knowledge for the events and has a solid young group this year. Has 17 individual league champions & 16 CCS finalists to his credit. Competed at San Jose State. Coaches all the boys and girls Shot Put and Discus throwers.
- MICHAEL MATTHEWS 1st year coach at Los Gatos. Former middle distance runner at Santa Clara H.S. and San Jose St. Will assist in the boys & girls sprints and relays. Has a key role in our sprint program development.
- TOM McGRAW 9th year coaching at Los Gatos. Has coached hurdles, jumps, throws, and pole vault for our program. Former record holder here at Los Gatos. Tom was the best decathlete in Los Gatos history. Competed at San Jose State. Now coaches Long Jump, Triple Jump, & P. Vault.
- STACY KUEHNIS 2nd year coaching at Los Gatos Former sprint and hurdle great at Los Gatos. Held 4 school records here at one time. Still has both our hurdle school records. Competed at Cal Poly. Coaches our 100 and 300 hurdlers.
- ED LANDEROS 2nd year coaching at Los Gatos. Coached all 3 jumps last year. Athletic Director and Head Track Coach at Fisher. Has been a tremendous help in getting a large turn-out of athletes in our track program. Will coach coach the high jumpers this season.

	Special Thanks to Our Programs	3]	Main Supporters:
*	Ted Simonson (Principal)	*	Ralf Horn (Official)
*	Al Simon (Vice-Principal)	*	Dave Conragen (Weights)
*	Bruce Springbett (LGAA)	*	Lee Smith (Finish Line)
*	Joel Newman (LG Booster Club)	*	Bob Hughey (Starter)

Los Gatos High School Varsity Boys Track and Field School Records

	and the second		
100 Meters	JASON ISAAC	10.47	1994
200 Meters	JASON ISAAC	21.28	1994
400 Meters	PETER CIFELLI	49.16	1995
800 Meters		L:51.59	1996
1500 Meters	SCOTT LAFORCE	3:55.9	1986
MILE	PAUL COX	4:13.4	1981
2 MILES	SCOTT LAFORCE	9:06.8	1986
3 MILES		15:22.0	1981
		15:51.3	1981
5000	MITCH MANDITCH		
110 High Hurdles		14.4	1966
300 Inter.Hurdles	GREG FRY	39.11	1989
300 Low Hurdles	JOE SORDI	38.1	1983
SHOT PUT	BRET MANNON	63'11 1/2"	1972
DISCUS	GARY BERSANO	181'10"	1974
HIGH JUMP	BRETT WOODS	6'7"	1977
LONG JUMP	BRETT WOODS	23'10 1/2"	1977
TRIPLE JUMP	NATHAN SASO	47'5 3/4"	1995
POLE VAULT	BRANDON VANCE	16'3"	1993
400 Relay (4x100)	SORICH-ISAAC-		
	CIFELLI-CONLEY	42.04	1994
1600 Relay (4x400)	CONLEY-JONES-		
_	RUTLEDGE-CIFELLI	3:18.65	1995
2 Mile Relay (4x800)	BAIKO (1:58.7)		
-9661 - 9661	HASTINGS (2:00.3)		
	LAFORCE (1:56.7)		
	WENDLING (1:55.6)		1986
DISTANCE MEDLEY	WENDLING (3:11.4)		
(1320-400-800-Mile)	R.McCORMICK (52.0		
(,	BAIKO (1:59.3)	YELLEY S	
	LAFORCE (4:18.4)	10:23.32	1986
800 Relay (4x200)	ULLRICH-RAPPORT-	10110101	1900
ooo nordy (indo)	DADGAR-R.McCORMIC	CK 1:33.6	1986
SPRINT MEDLEY	KNOTT (51.2)	1.00.0	1900
(400-200-200-800)	NEUBAUER		
(400-200-200-800)	BUTLER		
	OLIVER (1:54.7)	3:32.0	1980
4 Mile Relay (4xMile)		5:52.0	1960
4 Mile Relay (42Mile)	BERGSTROM (4:26.4	nilbhai vaíai	
	MELLEMA (4:33.9)	()	
		17.46.0	1001
	P.COX (4:15.9)	17:46.0	TART
	TOM MCCDAW	6071 Deint	1001
DECATHLON	TOM MCGRAW	6971 Points	
MARATHON	STEVE KROTOSKI	2:42.42	1980
INDOOR 1500	JIM MELLEMA	4:15.0	1981
INDOOR 2 Mile	SCOTT LAFORCE	9:32.8	1986

In 1975, Holden Smith ran 100 yards in 9.6, which equals 10.5 100 meters. He competed in a AAU meet, not for Los Gatos H.S.

Los Gatos High School Varsity Girls Track and Field School Records

100 Meters 200 Meters 400 Meters 800 Meters 1500 Meters 1500 Meters 2 MILE 100 Hurdles (30") 100 Hurdles (33") 300 Low Hurldes LONG JUMP HIGH JUMP TRIPLE JUMP	STACY KUEHNIS LEZLI JENSEN TINA FARNADY LEZLI JENSEN	1992 1986 1994 1985 1987 1993 1986	11.9624.6456.162:14.74:45.65:05.210:21.311:05.313.9715.0743.6819'2"5'7"37'5"145'7"
DISCUS	HEIDEE RUIZ	1988	
SHOT PUT	HEIDEE RUIZ	1988	44'9"
400 Relay (4x100)	LOMBARDI-CHAVEZ- LUMBY-SCZAWINSKI	1996	48.19
1600 Relay (4x400)	LOMBARDI (57.6)		
	BIBER/FERRO (59.2) CHAVEZ (56.6)	1000	2.51.04
2 MILE Relay (4x800)	SCZAWINSKI (58.1) C.LANDERS (2:24.9) MIDDLECOFF (2:19.6) MALANDER (2:23.7)	1996	
DISTANCE MEDLEY (1320-400-800-Mile)	M.VEEDER (2:20.1) MALANDER (3:56.0) FARNADY (59.7)	1992	9:29.44
800 Relay (4x200)	M.VEEDER (5:14.0) SCZAWINSKI-LUMBY-	1992	12:42.0
• • • • • • • • • • • • • • • • • • •	LOMBARDI-CHAVEZ	1995	1:44.06
SPRINT MEDLEY (400-200-200-800)	KUEHNIS (59.9) RUIZ (26.5)		
	JENSEN (25.5)		
4 MILE Relay (4xMile)	HARTMAN (5:23.7)	1986	4:17.1
	HARTMAN $(5:28.0)$	1006	21.46 5
HEPTATHLON	DALEY (5:23.6) HEIDEE RUIZ	1986	21:46.5 4157 points

In 1973, Cindy Sandberg high jumped 5'8", and Valerie Eberly in 1973, ran the mile in 5:00.3 (4:38.1-1500), plus the 2 Mile in 10:40.0 (10:10.2-3000). They competed in AAU meets for the San Jose Cindergals Club, without Los Gatos H.S. affiliation. Girls track officially started in 1976 in CCS and State.

F/S Boys Track and Field School Records

100 Meters	EMERSON DELUCIA	10.9	1980
	JASON ISAAC	10.92	1992
	CRAIG CONLEY	10.92	1994
200 Meters	JASON ISAAC	22.24	1992
400 Meters	PETER CIFELLI	50.69	1993
800 Meters	JON MANN	1:57.0	1980
1500 Meters	BRIAN BERGSTROM	4:07.8	1980
1600 Meters	PETER CARTER	4:24.9	1994
MILE	BEEBE RUTLEDGE	4:26.3	1994
2 MILE	JAMES METCALF	9:47.0	1987
	RICK YABROFF	9.0	1975
330 Low Hurdles	RAY STAFFORD	39.5	1979
330 Inter Hurdles	CRAIG McCORMICK	42.20	1987
SHOT PUT	GARY BERSANO	63'3"	1973
DISCUS	GARY BERSANO	173'2"	1973
HIGH JUMP	KEVIN MATLOCK	6'4"	1974
LONG JUMP	ANDY SYTHE	22'2"	1980
TRIPLE JUMP	BARRETT TRULUCK	44'0"	1984
POLE VAULT	ANDY SYTHE	13'7"	1980
	Contes served and all all		
400 Relay (4x100)	WEDEMEYER-FIELD-		
, (ULLRICH-RAPPORT	44.3	1985
	arne Ffahback 5:25	e6 0 81 5	is foil birth
1600 Relay (4x400)	OLIVER-HERALD-		
1000 more, (m.100)	E.COMEAU-KNOTT	3:31.6	1978

F/S Boys Helm Field Records

100 Meters	Anthoney Pacheco (Milpitas)	10.87	1987	
200 Meters	Felton Charles (Westmoor)	22.10	1994	
400 Meters	Felton Charles (Westmoor)	48.81	1994	
800 Meters	Scott Cervelli (Santa Teresa)	1:55.2	1992	
MILE	Sean Crowley (Overfelt)	4:24.3	1982	
2 MILE	Chris Craig (Leigh)	9:36.2	1982	
400 Relay	Silver Creek	43.5	1978	
-	Westmoor	43.67	1994	
MILE Relay	Overfelt	3:22.8	1982	
70 Hurdles	Don Powell (Palo Alto)	8.80	1984	
	Joel Castillo (N. Monterey)	8.6	1990	
300 Int.Hurdles	Joe Naivalu (Fremont)	39.65	1994	
POLE VAULT	Andy Sythe (Los Gatos)	13'7"	1980	
TRIPLE JUMP	Allen Picchi (St.Francis)	48'6±"	1981	
LONG JUMP	Mark Montgomery (Indep.)	22'5'	1981	
HIGH JUMP	Jeff Rodgers (Overfelt)	6'6"	1983	
SHOT PUT	Davis (Camden)	59'6"	1972	
DISCUS	Gary Bersano (Los Gatos)	173'2"	1974	

1996 LOS GATOS DISTANCE RUNNERS TOP MARKS LIST (400-800-Mile-2 Mile-Relays)

			-	
400		400		@4x400 Relay **3:51.84***
Beebe Rutledge	*48.6r	Rose Sczawinski *	56.59***	Chavez/Biber-Ferro/
Tom Newman	*49.2r	Stephanie Chavez	56.6r*	Lombardi/Sczawinski
Manny Austin	50.4r	Ally Lombardi	57.6r*	
Craig Conley	50.6r	Lina Biber-Ferro	59.2r*	
Chris Lipp	51.2r	Amy LaPine	60.4r	
Nick Sorich	52.1	Kelly Lumby	65.3r	Conley-Austin-
Ben Abeln	54.3r	Liz Pegram	65.4	Newman-Rutledge 3:20.35
Dustin Kicinski		Jeanne Fishback		
Peter Carter	55.3	Laura Sund	71.9r	
Pat Sullivan	56.4r	Andrea Rutledege	Table 18 State Trees	4x800 Relay 9:47.6*
Cody Darwin	56.9r	Androu Aderodogo	/0.01	Lombardi/LaPine/
David Landers	59.1	800		Fishback/Biber-Ferro
Joseph Carter	59.1r	Lina Biber-Ferro	*2:15.15	
Ryan Smith		@Ally Lombardi	*2:15.53	
Ryan Dinien	01.0	Amy LaPine	2:23.5	asibraili wed 080 .
800		Jeanne Fishback	2:23.3	A v POO Polov *
@ Beebe Rutledge*	*1.51 6***			4 x 800 Relay *
Tom Newman	*1:58.1***		2:40.0	Newman-Lipp-
Peter Carter	2:00.6	the all vall trevel v	2:42.9	Carter-Rutledge 8:00.2
	2:05.5	Andrea Rutledge	2:44.7	
Ben Abeln		Sarah High	2:47.9	F/S Mile Relay
Chris Lipp	2:06.5	D. Patterson	2:55.3	
Ben Martin	2:14.5	Katie Reich	3:07.3	Landers-Darwin 3:48.0
Jedd Martin	2:15.5			the second s
Cody Darwin	2:15.6	MILE	E 04 4	F/S Distance Medley
Pat Sullivan		DLina Biber-Ferro	5:24.4	Constant I constant
David Landers	2:18.0	Jeanne Fishback	5:25.0	Chilling Marchine Ad Ad A
Joseph Carter	2:21.1	Amy LaPine	5:40.0	Sarrivan Marcin 11.41.4
Knowlton Shore	2:24.9	Sarah High	5:56.0	
Brian Toy	2:27.2	Laura Sund	5:57.5	
David Aidi	2:28.4	Andrea Rutledge	6:23.2	
Paul Piasecki	2:29.8	Kristin Hoeft	6:25.1	
Myles Heinsoth	2:37.5	Danielle Patters		Fishback-BiberFerro
Tim Fong	2:40.8	Shannon Price	7:00.0	
David Hembry	2:44.2	Skye Standish	7:04.9	
Joe Cintas	2:50.2	-		Distance Medley *
		2 MILE		*Newman(3:11.1-1200)
MILE		Jeanne Fishback	*11:32.9*	*** Conley-Abeln-Rutledge
Beebe Rutledge	*4:19.7***	Sarah High 11:45	5.7-3000=	10:34.5
Tom Newman	*4:23.4***	and and the group and the	7 2-mile	
Peter Carter	4:28.3	Andrea Rutledge	14:11.3	
Ben Abeln	4:42.8	Skye Standish	16:22.0	
Jedd Martin	4:51.2	brye beanaibh	10.22.0	
Ben Martin	4:54.6	2 MILE		
Joseph Carter	4:58.4	2 MILE	10.10 2	
Pat Sullivan	5:03.2	Jedd Martin	10:18.2	
Ryan Smith	5:05.6	Ben Martin	10:21.7	
-		Peter Carter	10:29.7	
David Aidi	5:16.9	Ben Abeln	10:43.6	5000
David Landers	5:17.2	Ryan Smith	11:09.9c	Ben Martin 17:04.0
Roy Skinner	5:22.5	Pat Sullivan	11:20.8	
David Hembry	5:32.0	David Aidi	11:34.2	
Cody Darwin	5:33.0	David Landers	11:38.7	
Tim Fong	5:37.5	Cody Darwin	11:43.5	
Brian Toy	5:40.4	Joseph Carter	11:41.3	
Knowlton Shore	5:40.7	David Hembry	12:07.8	* All-Time List
Steve Todd	5:44.5	Steve Todd	12:32.2	
Joe Cintas	6:02.8	Tim Fong	12:35.2	Demoor Record
Myles Heimsoth	6:08.2	Myles Heimsoth	12:41.8	
Paul Piasecki	6:10.8	Paul Piasecki	13:43.2	🕲 League Champion
7				

League Track and Field Team Championships

VAR	SITY BOYS	VARS	ITY GIRLS	F/S	BOYS
1978 1979 1980 1981 1982 1983	WESTMONT WESTMONT LOS GATOS LOS GATOS LEIGH LOS GATOS	1978 1979 1980 1981 1982 1983	CAMDEN LOS GATOS LOS GATOS LOS GATOS LOS GATOS DEL MAD	1978 1979 1980 1981 1982 1983	LOS GATOS LOS GATOS LOS GATOS LOS GATOS PROSPECT
1984 1985 1986 1987 1988 1989 1990 1991	WESTMONT DEL MAR LOS GATOS LOS GATOS LOS GATOS LEIGH LOS GATOS HOMESTEAD LOS GATOS	1984 1985 1986 1987 1988 1989 1990 1991	DEL MAR LOS GATOS LOS GATOS LOS GATOS LOS GATOS LOS GATOS ST. FRANCIS LOS GATOS	1984 1985 1986 1987 1988 1989 1990 1991 1992	BRANHAM LOS GATOS LEIGH LOS GATOS HOMESTEAD LOS GATOS FREMONT HOMESTEAD
1991 1992 1993 1994 1995 1996	FREMONT LOS GATOS LOS GATOS LOS GATOS LOS ALTOS	1991 1992 1993 1994 1995	ST. FRANCIS LOS GATOS LOS GATOS LOS GATOS ST. FRANCIS ST. FRANCIS	1992 1993 1994 1995 1996	LOS GATOS FREMONT MILPITAS GUNN

LOS GATOS TRACK AND FIELD DUAL MEET RECORD Girls Varsity F/S 1978 7-7 9-5 14 - 09 - 19 - 110 - 01979 10-0 1980 9-1 10 - 01981 7-1 8 - 06 - 1 - 11982 4-3 8-0 7-0 1983 5-2 8-0 6-1 1984 5 - 28-0 3-2-2 1985 6 - 17 - 17-0 1986 9 - 010 - 06-3 1987 8-0 9-0 7 - 14-4 9-0 6-2 1988 1989 7 - 07 - 17-0 1990 8-0 8-1 4-3-1 1991 9-0 9-1 7-1-1 1992 8-0 8-1 7-1

134-24 151-19 123-27-5

Overall 408-70-5

1993

1994

1995

1996

40 League Team Championships with 4-way League Sweep Years in 1980, 1981, 1985, and 1993.

JV GIRLS

1989	LOS	GATOS
1990	LOS	GATOS
1991	LOS	GATOS
1992	LOS	GATOS
1993	LOS	GATOS
1994	ST.	FRANCIS
1995	ST.	FRANCIS
	GUNN	1
1996	ST.	FRANCIS

The Los Gatos Varsity Girls had a 11-year dual meet win streak at home from 1980-1990, which was 75 straight wins. An 11-year league championship win streak as well, plus 7 unbeaten teams in the 1980's.

The Los Gatos Varsity Boys had 8 unbeaten teams since 1980 with a 5 years-in-a-row unbeaten win streak from 1989-1994. 44 straight wins during the streak.

1996 was the only year that Los Gatos had no championship team.

1996 DeAnza League Track and Field Finals Results

400 RELAY VARSITY GIRLS - 1) St. Francis 48.4 2) Los Gatos 49.7 3) Gunn 50.4 4) Los Altos 50.5 400 RELAY VARSITY BOYS - 1) Milpitas 44.2 2) Los Altos 44.9 3) Palo Alto 46.5 4) Gunn 56.1 400 RELAY JV GIRLS - 1) Gunn 53.4 2) Los Altos 53.9 3) P.Alto 54.9 4) St. Francis 55.3 <u>5) Los Gatos 55.7</u> 400 RELAY F/S BOYS - 1) Los Altos 2) Milpitas 47.0 3) Palo Alto 47.5 4) Gunn 51.5 MILE VARSITY GIRLS - 1) Biber-Ferro (LG) 5:27.0 2) Lucido (Hom) $\frac{11222}{5:29.1} \text{ (Interference of the section of the section$ MILE JV GIRLS - 1) Nebeker (Mil) 5:46.3 2) Schlegmich (LA) 5:56

 3) Ahmad (Mil) 6:01.0
 4) Carcoran (SF) 6:02.6

 MILE F/S BOYS - 1) Allen (Gunn) 4:43.2
 2) Hovik (Hom) 4:44.5

 3) Bratman (Gunn) 4:49.5
 4) Stanjovel (Mil) 4:54.6

 100 HURDLES VARSITY GIRLS - 1) Steingart (SF) 15.3 2) Saenz (LA) $\frac{15.6 \ 3) \ \text{Downey (LA) 15.7}}{110 \ \text{HURDLES}} \ \text{VARSITY BOYS} - \frac{1) \ \text{Austin (LG) 15.7}}{15.8 \ 3) \ \text{Chen (LA) 16.2}} \ 2) \ \text{Nakarma (G)}$ 15.6 3) Downey (LA) 15.7 4) Shih (Gunn) 15.8 100 HURDLES JV GIRLS - 1) Enzmann (Gunn) 17.5 2) Ng (Gunn) 17.8
 3) Turner (SF) 17.9
 6) Cohn (LG) 19.5

 65 HURDLES
 F/S BOYS - 1) Cuento (Mil) 10.1
 2) Ware (LA) 10.2
 3) Lee (Gunn) 10.3 4) Holdship (Gunn) 10.7 400 VARISTY GIRLS - 1) Sczawinski (LG) 58.5 2) Coleman (Gunn) 59.2 3) Wrenn (PA) 59.6 4) McDevitt (Gunn) 62.7 <u>400</u> VARSITY BOYS - 1) Carson (Gunn) 51.5 2) Gugliemilli (Mil) 51.7 3) Lee (LA) 52.5 <u>4) Lipp (LG) 52.7</u> 400 JV GIRLS - 1) Lee (PA) 65.5 2) Stefic (SF) 66.2 3) Zweng (SF) 66.2 4) Gordon (SF) 66.4 400 F/S BOYS - 1) Mancini (Mil) 54.0 2) Smith (PA) 54.1 3)Greco (LA) 55.3 4) Kicinski (LG) 55.8

 100
 JV GIRLS - 1)
 Milo (Gunn) 13.1
 2)
 Rippetoe (LA) 13.4

 3)
 Whittell (SF) 13.6
 5)
 Weinberg (LG) 13.6

 100
 F/S BOYS - 1)
 Rosales (PA) 11.4
 2)
 Kuo (LA) 11.7

 3) Stevenson (Mil) 11.7 4) Mirador (Mil) 11.8 2 MILE VARSITY GIRLS - 1) Lucido (Hom) 12:11.3 2) Fishback (LG) 12:16.5 3) Nadaner (Gunn) 12:20.4 4) Tuescher

 12:10.5

 (SF) 12:22

 (SF) 12:22

 5) High (LG) 12:28.8

 2 MILE VARSITY BOYS - 1) Hill (LA) 9:58.5 2) Boyd (Gunn) 10:20.6

 3) J. Martin (LG) 10:30.8

 4) B. Martin (LG) 10:33.5

 2 MILE JV GIRLS - 1) Ahmad (Mil) 2) Kazokova (Gunn)

 3) Beard (LA) 4) Kellegg (Mil)

 2 MILE F/S BOYS - 1) Hovik (Hom) 2) Bratman (Gunn) 3) Allen (G) 4) Jahn (LA) 5) Juel (G) 6) Smith (LG) 11:12 800 VARSITY GIRLS - 1) Lombardi (LG) 2:22.5 5 - <u>1) Lombardi (LG) 2:22.5</u> <u>2) Biber-Ferro (LG)</u> <u>2:24.4</u> 3) V.Brown (SF) 2:25.3 4) Rippetoe (LA)

 2:27.6
 5)
 LaPine
 (LG)
 2:27.8

 800
 VARSITY BOYS - 1)
 Rutledge
 (LG)
 1:56.1
 2)
 Newman
 (LG)
 1:58.7

 3)
 Carter
 (LG)
 2:03.3
 4)
 Rudolph
 (PA)
 2:05.1

 800
 JV GIRLS - 1)
 Mebeker
 (Mil)
 2:36.8
 2)
 Sund
 (LG)
 2:40.7

 3)
 Tso
 (Gunn)
 2:42.1
 4)
 Schlegel
 (LA)
 2:46.2

 800
 F/S
 Boys - 1)
 Zhisa
 (Gunn)
 2:07.5
 2)
 Burnham
 (LA)
 2:07.9

 3) Bratman (Gunn) 2:12.2 5) Darwin (LG) 2:15.5

 200
 VARSITY GIRLS - 1) Craig (SF) 24.4
 2) Blashke (SF) 25.1

 3)
 Chavez (LG) 25.3
 4) Sczawinski (LG) 26.1

 200
 VARSITY BOYS - 1) Hamm (Mil) 21.9
 2) Gugliemelli (Mil) 22.6

 3)
 Conley (LG) 22.7
 4) Alvarez (LA) 22.8

League Track Finals Continued

 200
 JV GIRLS - 1)
 Milo (Gunn) 27.5
 2)
 Ringer (SF) 27.7

 3)
 Weinberg (LG) 28.3
 4)
 Whittel (SF) 28

 200
 F/S BOYS - 1)
 Murphy (LA) 23.9
 2)
 Zhang (Gunn) 24.4

 3)
 Kuo (LA) 24.7
 4)
 Kicinski (LG) 24.7

 4) Whittel (SF) 28.5 300 HURDLES VARISTY GIRLS - 1) Steingart (SF) 45.2 2) Clemm (SF) 47.5 3) Khara (PA) 49.5 4) Alferson (G) 50.7 300 HURDLES VARSITY BOYS - 1) Austin (LG) 40.1 2) Ahan (H) 41.1 3) Nakajima (Gunn) 42.5 4) Hu (H) 44.0
 300 HURDLES
 JV GIRLS - 1)
 Dillon (Gunn)
 51.8
 2)
 Abrishami (SF)

 54.4
 3)
 Turner (SF)
 54.7
 4)
 Chaudhry (LA)
 54.9

 300 HURDLES
 F/S
 BOYS - 1)
 Smith (PA)
 45.1
 2)
 Depold (Mil)
 46.2

 3)
 Nichols (Hom)
 46.2
 4)
 Ware (LA)
 47.2
 MILE RELAY VARSITY GIRLS - 1) St. Francis 4:00.7 2) Los Gatos MILE RELAY F/S BOYS - 1) Los Altos 3:48.2 2) Gunn 3:49.0 3) Milpitas 3:50.8 4) Palo Alto 3:51.0 TRIPLE JUMP VARSITY GIRLS - 1) Shih (Gunn) 36'8 " 2) Burnham (LA) 36'1 " 3) Saenz (LA) 35'10" TRIPLE JUMP VARSITY BOYS - 1) Quarels (LA) 43'4" 2) Weameier (H) 42'4" 3) Hu (Hom) 41'11 " TRIPLE JUMP JV GIRLS - 1) Lin (SF) 32'4" 2) Salmon (LA) 31'10" 3) Tanaka (LA) 31'7" 4) Whetstone (PA) 31'6" <u>TRIPLE JUMP</u> F/S BOYS - 1) Fletcher (Gunn) 39'2" 2) Turaids (LA) 38'8 " 3) Chang (Hom) 38'1 " LONG JUMP VARSITY GIRLS - 1) Shih (Gunn) 16'8" 2) Burnham (LA) 3) Wu (SF) 14'6 " <u>6) Sylvester (LG) 14'3[‡]</u> LONG JUMP F/S BOYS - 1) Turaids (LA) 19'6" 2) Laeazuong (M) 18'9 3) Fletcher (Gunn) 17'7" 6) Parsons (LG) 17'1" SHOT PUT VARSITY GIRLS - 1) Pradad (M) 33'7" 2) DeAmero (LA)32'1 3) Hootnick (Gunn) 31'6" 4) Hu (PA) 30'9" SHOT PUT VARSITY BOYS - 1) Howard (LA) 52'10" 2) Giraurd (LA) 48'11" 3) Bjorklund (LA) 47'9" 4) Ajagu (Gunn) 47'1" 5) McGilvray (LG) 45'0" SHOT PUT JV GIRLS - 1) Presberry (Mil) 30'9 " 2) Prichard (Gunn) 28'11" 3) Evans (Mil) 27'11" SHOT PUT F/S BOYS - 1) Snyder (Gunn) 47'1" 2) Eaves (Mil) 41'1" 3) Goins (LA) 39'5¹ 4) Burkhart (G) 39'4" DISCUS VARSITY BOYS - 1) Howard (LA) 150'10" 2) McGilvery (LG) 150'3" 3) Bower (Gunn) 135'6" DISCUS VARSITY GIRLS - 1) DeAmero (LA) 137'1" 2) Prasad (M) 103' 3) Hu (PA) 103'0" 4) Miloglan (SF) 97'11"

 DISCUS
 JV GIRLS - 1)
 Presberry (M) 108'0"
 2)
 Pritchard (G) 90'4"

 3)
 Beurbeau (PA) 88'9"
 4)
 Evans (M) 85'7"

 DISCUS
 F/S BOYS - 1)
 Evans (Mil) 109'1"
 2)
 Burkhart (G) 97'11"

 3)
 Wyatt (Hom) 97'7"
 4)
 Burns (PA) 91'1"

 HIGH JUMP VARSITY BOYS - 1) Marble (LA) 6'2" 2) Gaston (M) 6'0" 3) Jones (PA) 6'0" 4) Alvarado (M) 6'0" HIGH JUMP VARSITY GIRLS - 1) McClain (M) 5'2" 2) Owen (SF) 5'2" 3) Demeter (LA) 5'2" 4) Lindsey (PA) 5'0" HIGH JUMP JV GIRLS - 1) Mallory (Mil) 5'0" 2) Smith (Hom) 4'10" HIGH JUMPF/SBOYSI)Martory(HII)2)Smitch (Hom)4HIGH JUMPF/SBOYS-1)Rosales(PA)5'9"2)Farel1(PA)5'4" 3) Parsons (LG) 5'4" 6) Stuhmuller (LG) 5'2"

De Anza League Track & Field Records

Varsity Girls

Event Mark Year School Name 100 M 1198 1993 Los Gatos Hay, K. 200 M 24.78 1990 St. Francis Nurisso, A. 2207 25.0 1981 Saratoga Chewning, L. 200M 25.0 1981 Saratoga Chewning, L. 800M 2:17.72 1990 Fremont Bartholomew, B. Mile 5:01.26 1993 Ex Francis Midcoff, R. 2000M 5:12.6 1993 St. Francis Torrens, D. 400M Relay 48.2 1978 Lynbrook Gleason 3200M 11:05.1 1993 St. Francis Oceguera, G. 100MH2 48.2 1978 Lynbrook Costello, K 100MH4 44.94 1992 Los Gatos Veeder, K. Shot Put 42:21/2 1989 St. Francis Oceguera, G. 00M 1H 44.94 1992 Los Gatos Isaac, J. 100M <t< th=""><th></th><th></th><th></th><th></th><th></th></t<>					
100M 11.98 1993 Los Gatos Hay, K. 200M 24.78 1996 St. Francis Craig.D. 200M 24.78 1996 St. Francis Nurisso,A. 200Y 25.0 1981 Saratoga Chewning, L. 400M 55.89 1980 St. Francis Mack, R. 800M 21.7.72 1990 Fremont Bartholomew, B. 1600M 51.2.6 1993 Los Gatos Middleoff, M 200M 11.05.1 1993 St. Francis Torrens, D. 1600M 44.82 1978 Lynbrook Geguera, G. 100MH 14.1 1978 Lynbrook Costello, K 100MH 14.49 1992 Los Gatos Veeder, K. Shot Put 42.2 1979 Cupertino Woodbeck,K. Long Jump 18'3.1 1982 Homestead Ruden, M. High Jump 5'8.3/4 1980 Fremont Robinson,K. Pole Vault	Event	Mark	Year	School	Name
11.7 1996 St. Francis Craig.D. 200M 24.78 1990 St. Francis Nurisso.A. 220Y 25.0 1981 Saratoga Chewning, L. 400M 55.89 1989 St. Francis Mack, R. 800M 2:17.72 1990 Fremont Bartholomew, B. Mile 5:01.26 1993 Los Gatos Middlecoff, M 200M 5:12.6 1993 St. Francis Torrens, D. 400M Relay 45.5 1993 St. Francis Torrens, D. 400M Relay 45.5 1993 St. Francis Oceguera, G. 100MLH 14.1 1978 Lynbrook Costello, K 100MLH 44.2 1979 Lynbrook Keeder, K. Shot Put 42.21/2 </td <td>100 M</td> <td>11.98</td> <td>1993</td> <td>Los Gatos</td> <td>Hay, K.</td>	100 M	11.98	1993	Los Gatos	Hay, K.
200M 24.78 1990 St. Francis Nurisso.A. Craig, D. 220Y 25.0 1981 Saratoga Chewning, L. 400M 55.89 1989 St. Francis Mack, R. 800M 2:17.72 1990 Fremont Bartholomew, B. Mile 501.26 1990 Fremont Bartholomew, B. 1600M 2:12.6 1993 Fremont Bartholomew, B. 200M 11:05.1 1993 St. Francis Torrens, D. 400M Relay 462.1 1978 Lynbrook Gostason 1000MLH 14.1 1978 Lynbrook Costello, K 100MLH 14.1 1978 Lynbrook Costello, K 100MLH 44.1 1978 Lynbrook Costello, K 100MLH 44.94 1992 Los Gatos Veeder, K. Shot Put 42?1/2 1989 St. Francis Lawson, K. Tripie Jump 38'3 1982 Homestead Ruden, M. <	102-50				
24.4 1996 St. Francis Craig, D. 220Y 25.0 1981 Saratoga Chewning, L. 400M 55.89 1989 St. Francis Mack, R. 800M 2:17.72 1990 Fremont Bartholomew, B. 1600M 5:12.6 1993 Los Gatos Middlecoff, M 200M 11:05.1 1993 St. Francis Torrens, D. 400M Relay 48.2 1978 Lynbrook Gleason 100MLH 14.1 1978 Lynbrook Costello, K 100MLH 14.1 1978 Lynbrook Costello, K 00MLH 44.94 1992 Los Gatos Veeder, K. 10MLH 14.89 1995 St. Francis Dawon, K. 7triple Jump 1873/4 1980 St rancis Costello, K 10m 1066 1993 Los Gatos Isaac, J. 200M 21.79 1994 Los Gatos Isaac, J. 200M 21.79 <td< td=""><td>200M</td><td></td><td></td><td>St. Francis</td><td></td></td<>	200M			St. Francis	
220Y 25.0 1981 Saratoga Chewning, L. 400M 55.89 1989 St. Francis Mack, R. 600M 2:17.72 1990 Fremont Bartholomew, B. Mile 501.26 1990 Fremont Bartholomew, B. 1600M Stil2.6 1993 Los Gatos Middlecoff, M 2 Mile 11:12.0 1981 Lynbrook Gleason 3200M 11:05.1 1993 St. Francis Torrens, D. 1400M Relay 482. 1978 Lynbrook Costello, K 100MLH 14.1 1978 Lynbrook Costello, K 100MLH 44.1 1995 St. Francis Occeguera, G. 100MLH 44.1 1992 Los Gatos Veeder, K. Shot Put 422.1/2 1989 St. Francis Lawson, K. Triple jump 38'3 1982 Homestead Ruden, M. High Jump 5'8 3/4 1980 Fremont Robinson, K.	(16) - 64 - 6			St. Francis	
$\begin{array}{cccccccccccccccccccccccccccccccccccc$	220Y				
800M 2:17.72 1990 Fremont Bartholomew, B. Mile \$501.26 1990 Fremont Bartholomew, B. 1600M 5:12.6 1993 Los Gatos Middlecoff, M 2 Mile 11:05.1 1993 St. Francis Torrens, D. 3200M 11:05.1 1993 St. Francis Torrens, D. Mile Relay 357.90 1989 St. Francis Coceguera, G. 1600M Relay 48.2 1978 Lynbrook Costello, K 100MLH 14.1 1978 Lynbrook Coceguera, G. 100M 148 44.94 1992 Los Gatos Veeder, K. Shot Put 42'21/2 1989 St. Francis Derektro, M. Discus 142'3 1979 Cupertino Woodbeck,K. Long Jump 18'03/4 1982 Homestead Ruden, M. High Jump 5'8 3/4 1980 Fremont Robinson,K. Pole Vault 9'6 1995 St. Francis Consorti,A.<					0.
Mile 5:01.26 1990 Fremont Bartholomew, B. 1600M 5:12.6 1993 Los Gatos Middlecoff, M 2Mile 11:12.0 1981 Lynbrook Gleason 3200M 11:05.1 1993 St. Francis Torrens, D. 400M Relay 48.2 1978 Lynbrook Torrens, D. 400M Relay 3:57.90 1989 St. Francis Torrens, D. 100MLH 14.1 1978 Lynbrook Coseguera, G. 00MLH 44.94 1992 Los Gatos Veeder, K. Shot Put 42?2 1/2 1989 St. Francis Lawson, K. Triple Jump 38'3 1982 Homestead Ruden, M. High Jump 5'8 3/4 1980 Fremont Robinson, K. Pole Vault 9'6 1995 St. Francis Consorti, A. Varsity Boys Los Gatos Isaac, J. Consorti, A. Varsity Boys Lynbrook Mitchell 000M 10.66					
$\begin{array}{cccccccccccccccccccccccccccccccccccc$					
$\begin{array}{cccccccccccccccccccccccccccccccccccc$					
$\begin{array}{c ccccccccccccccccccccccccccccccccccc$					
$\begin{array}{cccccccccccccccccccccccccccccccccccc$					NAME AND ADDRESS OF A DREAM AND A DREAM AND ADDRESS OF ADDRESS OF A DREAM AND ADDRESS OF A DREAM AND ADDRESS OF A DREAM AND ADDREAM AND
Mile Relay $3:57.90$ 1989 St. Francis $1600M$ Relay 405.5 1993 Lynbrook Costello, K $100MIH$ 14.1 1978 Lynbrook Costello, K $100MIH$ 14.1 1978 Lynbrook Coceguera, G. 14.89 1995 St. Francis Oceguera, G. $300M$ 14.494 1992 Los Gatos Veeder, K. Shot Put $42'2 1/2$ 1989 St. Francis Parker, S Discus $142'3$ 1979 Cupertino Woodbeck,K. Triple Jump $8'3$ 1982 Homestead Ruden, M. High Jump $5'8 3/4$ 1980 Fremont Robinson,K. Pole Vault $9'6$ 1995 St. Francis Consorti,A. Varsity Boys Lynbrook Isaac, J. $200M$ 21.79 1994 Los Gatos Isaac, J. $200M$ 21.79 1994 Los Gatos Isaac, J. $200M$ 21.79 1944 106.6 1950 150.6 156.3 1960 19					Torrens, D.
$\begin{array}{cccccccccccccccccccccccccccccccccccc$					
$\begin{array}{cccccccccccccccccccccccccccccccccccc$					
$\begin{array}{cccccccccccccccccccccccccccccccccccc$					- 이상한테 같은 이상수 다섯 개요?
$\begin{array}{c ccccccccccccccccccccccccccccccccccc$					
$\begin{array}{cccccccccccccccccccccccccccccccccccc$	100 M 33"	15.20	1994	St. Francis	
$\begin{array}{cccccccccccccccccccccccccccccccccccc$		14.89	1995	St. Francis	Oceguera, G.
$\begin{array}{cccccccccccccccccccccccccccccccccccc$	300M LH	44.94	1992	Los Gatos	Veeder, K.
$\begin{array}{c ccccccccccccccccccccccccccccccccccc$				St. Francis	
$\begin{array}{c ccccccccccccccccccccccccccccccccccc$					
$\begin{array}{c ccccccccccccccccccccccccccccccccccc$					
High Jump $5'8 3/4$ 1980FremontRobinson,K. Consorti,A.Pole Vault9'61995St. FrancisConsorti,A.Varsity Boys100M10.661993Los GatosIsaac, J.200M21.791994Los GatosIsaac, J.220 Y21.81979LynbrookMitchell400M48.661990HomesteadDawkins,S.440Y49.7LynbrookSeeley800M1:57.381990HomesteadRinger,M.1:56.11996Los GatosRutledge,B880Y1:55.01975SunnyvaleVargusMile4:17.41995GunnRiddle, J1600M4:21.151993LynbrookBalkman, J2 Mile9:29.91975SaratogaBurns, S.3200M9:28.81993LynbrookBalkman, J.440Y Relay43.021991HomesteadHomesteadMile Relay3:26.61990HomesteadIsacs1000M HH14.561978LynbrookKolotouros120HH14.21975CupertinoFinley300M IH39.091994FremontNaivaluShotput57'7 1/21975SunnyvaleComer000M IH39.091994FremontNaivaluShotput57'7 1/21975CupertinoFinley300M IH39.091994FremontNaivaluShotput<					-
Pole Vault 9'6 1995 St. Francis Consorti,Å. Varsity Boys					
Varsity Boys100M10.661993Los GatosIsaac, J.200M21.791994Los GatosIsaac, J.220 Y21.81979LynbrookMitchell400M48.661990HomesteadDawkins,S.440Y49.7LynbrookSeeley800M1.57.381990HomesteadRinger,M.156.11996Los GatosRutledge,B880Y1.55.01975SunnyvaleVargusMile4:19.871989HomesteadRinger, M.4:17.41995GunnRiddle, J1600M4:21.151993LynbrookBalkman, J2 Mile9:29.91975SaratogaBurns, S.3200M9:28.81993LynbrookBalkman, J.440Y Relay43.021991HomesteadHomesteadMile Relay3:26.61990HomesteadJonga100M HH14.561978LynbrookKolotouros100M HH14.561978LynbrookKolotouros120HH14.21975CupertinoFinley300M IH39.091994FremontNaivaluShotput5771/21975SunnyvaleComerDiscus17951976Monta VistaDuggarLong Jump2331975CupertinoFinleyHigh Jump661/21982HomesteadSampsonFriple Jump4811975Cupertino<					
$\begin{array}{c ccccccccccccccccccccccccccccccccccc$	Pole vault	96	1995	St. Francis	Collsol U,A.
$\begin{array}{c ccccccccccccccccccccccccccccccccccc$					
$\begin{array}{cccccccccccccccccccccccccccccccccccc$	Varsity Boy	<u>vs</u>			
$\begin{array}{cccccccccccccccccccccccccccccccccccc$					
$\begin{array}{cccccccccccccccccccccccccccccccccccc$	100M	10.66	1993	Los Gatos	Isaac,J.
$\begin{array}{cccccccccccccccccccccccccccccccccccc$	200M	21.79	1994	Los Gatos	Isaac, J.
$\begin{array}{cccccccccccccccccccccccccccccccccccc$	220 Y	21.8	1979	Lynbrook	
440Y49.7LynbrookSeeley800M1:57.381990HomesteadRinger, M.1:56.11996Los GatosRutledge, B880Y1:55.01975SunnyvaleVargusMile4:19.871989HomesteadRinger, M.4:17.41995GunnRiddle, J1600M4:21.151993LynbrookBalkman, J2 Mile9:29.91975SaratogaBurns, S.3200M9:28.81993LynbrookBalkman, J.440Y Relay42.81977SaratogaSaratoga440M Relay43.021991Homestead					
800M 1:57.38 1990 Homestead Ringer,M. 1:56.1 1996 Los Gatos Rutledge,B 880Y 1:55.0 1975 Sunnyvale Vargus Mile 4:19.87 1989 Homestead Ringer, M. 4:17.4 1995 Gunn Riddle, J 1600M 4:21.15 1993 Lynbrook Balkman, J 2 Mile 9:29.9 1975 Saratoga Burns, S. 3200M 9:28.8 1993 Lynbrook Balkman, J. 440Y Relay 42.8 1977 Saratoga Burns, S. 3200M 9:28.8 1993 Lynbrook Balkman, J. 440Y Relay 43.02 1991 Homestead Homestead Mile Relay 3:26.6 1990 Homestead Isiz5.7 1996 Los Gatos 100M HH 14.56 1978 Lynbrook Kolotouros Isiz5.7 1996 Los Gatos 100M HH 14.2 1975 Cupertino Finley Solotouros Isiz5.7 Isiz5.7 Isiz5.7 Sunnyvale			17 68 0		
1:56.1 1996 Los Gatos Rutledge,B 880Y 1:55.0 1975 Sunnyvale Vargus Mile 4:19.87 1989 Homestead Ringer, M. 4:17.4 1995 Gunn Riddle, J 1600M 4:21.15 1993 Lynbrook Balkman, J 2 Mile 9:29.9 1975 Saratoga Burns, S. 3200M 9:28.8 1993 Lynbrook Balkman, J. 440Y Relay 42.8 1977 Saratoga Burns, S. 3200M 9:28.8 1993 Lynbrook Balkman, J. 440M Relay 43.02 1991 Homestead			1990		
880Y 1:55.0 1975 Sunnyvale Vargus Mile 4:19.87 1989 Homestead Ringer, M. 4:17.4 1995 Gunn Riddle, J 1600M 4:21.15 1993 Lynbrook Balkman, J 2 Mile 9:29.9 1975 Saratoga Burns, S. 3200M 9:28.8 1993 Lynbrook Balkman, J. 440Y Relay 42.8 1977 Saratoga Burns, S. 3200M 9:28.8 1993 Lynbrook Balkman, J. 440Y Relay 42.8 1977 Saratoga Burns, S. 3200M 9:28.8 1991 Homestead Image: Saratoga 440M Relay 43.02 1991 Homestead Image: Saratoga Mile Relay 3:25.7 1996 Los Gatos Image: Saratoga 1600M Relay 3:27.10 1994 Los Gatos Image: Saratoga 100M HH 14.2 1975 Cupertino Finley 300M IH 39.09 1994 Fremont Naivalu Shotput	00011				
Mile 4:19.87 1989 Homestead Ringer, M. 4:17.4 1995 Gunn Riddle, J 1600M 4:21.15 1993 Lynbrook Balkman, J 2 Mile 9:29.9 1975 Saratoga Burns, S. 3200M 9:28.8 1993 Lynbrook Balkman, J. 440Y Relay 42.8 1977 Saratoga Balkman, J. 440M Relay 43.02 1991 Homestead Mile Mile Relay 3:26.6 1990 Homestead Sizs.7 1600M Relay 3:27.10 1994 Los Gatos Ios Gatos 1600M HH 14.56 1978 Lynbrook Kolotouros 120HH 14.2 1975 Cupertino Finley 300M IH 39.09 1994 Fremont Naivalu Shotput 57'7 1/2 1975 Sunnyvale Comer Discus 179'5 1976 Monta Vista Duggar Long Jump 23'3 1975 Cupertino Finley High Jump 6'6 1/2 1982 </td <td>880V</td> <td></td> <td></td> <td></td> <td></td>	880V				
4:17.4 1995 Gunn Riddle, J 1600M 4:21.15 1993 Lynbrook Balkman, J 2 Mile 9:29.9 1975 Saratoga Burns, S. 3200M 9:28.8 1993 Lynbrook Balkman, J. 440Y Relay 42.8 1977 Saratoga Balkman, J. 440M Relay 43.02 1991 Homestead Image: Second Se					
1600M4:21.151993LynbrookBalkman, J2 Mile9:29.91975SaratogaBurns, S.3200M9:28.81993LynbrookBalkman, J.440Y Relay42.81977Saratoga440M Relay43.021991HomesteadMile Relay3:26.61990Homestead3:25.71996Los Gatos1600M Relay3:27.101994Los Gatos100M HH14.561978LynbrookKolotouros120HH14.21975CupertinoFinley300M IH39.091994FremontNaivaluShotput57'7 1/21975SunnyvaleComerDiscus179'51976Monta VistaDuggarLong Jump23'31975CupertinoFinleyHigh Jump6'6 1/21982HomesteadSampsonTriple Jump48'11975CupertinoFinlay	Mille				
2 Mile9:29.91975SaratogaBurns, S.3200M9:28.81993LynbrookBalkman, J.440Y Relay42.81977Saratoga440M Relay43.021991HomesteadMile Relay3:26.61990Homestead3:25.71996Los Gatos1600M Relay3:27.101994Los Gatos100M HH14.561978LynbrookKolotouros120HH14.21975CupertinoFinley300M IH39.091994FremontNaivaluShotput57'7 1/21975SunnyvaleComerDiscus179'51976Monta VistaDuggarLong Jump23'31975CupertinoFinleyHigh Jump6'6 1/21982HomesteadSampsonTriple Jump48'11975CupertinoFinlay	1(00)(
3200M9:28.81993LynbrookBalkman, J.440Y Relay42.81977Saratoga440M Relay43.021991HomesteadMile Relay3:26.61990Homestead3:25.71996Los Gatos1600M Relay3:27.101994Los Gatos100M HH14.561978LynbrookKolotouros120HH14.21975CupertinoFinley300M IH39.091994FremontNaivaluShotput57'7 1/21975SunnyvaleComerDiscus179'51976Monta VistaDuggarLong Jump23'31975CupertinoFinleyHigh Jump6'6 1/21982HomesteadSampsonTriple Jump48'11975CupertinoFinlay				-	
440Y Relay42.81977Saratoga440M Relay43.021991HomesteadMile Relay3:26.61990Homestead3:25.71996Los Gatos1600M Relay3:27.101994Los Gatos100M HH14.561978LynbrookKolotouros120HH14.21975CupertinoFinley300M IH39.091994FremontNaivaluShotput57'7 1/21975SunnyvaleComerDiscus179'51976Monta VistaDuggarLong Jump23'31975CupertinoFinleyHigh Jump6'6 1/21982HomesteadSampsonTriple Jump48'11975CupertinoFinlay					
440M Relay 43.02 1991 Homestead Mile Relay 3:26.6 1990 Homestead 3:25.7 1996 Los Gatos 1600M Relay 3:27.10 1994 Los Gatos 100M HH 14.56 1978 Lynbrook Kolotouros 120HH 14.2 1975 Cupertino Finley 300M IH 39.09 1994 Fremont Naivalu Shotput 57'7 1/2 1975 Sunnyvale Comer Discus 179'5 1976 Monta Vista Duggar Long Jump 23'3 1975 Cupertino Finley High Jump 6'6 1/2 1982 Homestead Sampson Triple Jump 48'1 1975 Cupertino Finlay					Balkman, J.
Mile Relay 3:26.6 1990 Homestead 3:25.7 1996 Los Gatos 1600M Relay 3:27.10 1994 Los Gatos 100M HH 14.56 1978 Lynbrook Kolotouros 120HH 14.2 1975 Cupertino Finley 300M IH 39.09 1994 Fremont Naivalu Shotput 57'7 1/2 1975 Sunnyvale Comer Discus 179'5 1976 Monta Vista Duggar Long Jump 23'3 1975 Cupertino Finley High Jump 6'6 1/2 1982 Homestead Sampson Triple Jump 48'1 1975 Cupertino Finlay	440Y Relay	42.8	1977	Saratoga	
3:25.71996Los Gatos1600M Relay3:27.101994Los Gatos100M HH14.561978LynbrookKolotouros120HH14.21975CupertinoFinley300M IH39.091994FremontNaivaluShotput57'7 1/21975SunnyvaleComerDiscus179'51976Monta VistaDuggarLong Jump23'31975CupertinoFinleyHigh Jump6'6 1/21982HomesteadSampsonTriple Jump48'11975CupertinoFinlay	440M Relay	43.02	1991	Homestead	
3:25.71996Los Gatos1600M Relay3:27.101994Los Gatos100M HH14.561978LynbrookKolotouros120HH14.21975CupertinoFinley300M IH39.091994FremontNaivaluShotput57'7 1/21975SunnyvaleComerDiscus179'51976Monta VistaDuggarLong Jump23'31975CupertinoFinleyHigh Jump6'6 1/21982HomesteadSampsonTriple Jump48'11975CupertinoFinlay	Mile Relay	3:26.6	1990	Homestead	
1600M Relay3:27.101994Los Gatos100M HH14.561978LynbrookKolotouros120HH14.21975CupertinoFinley300M IH39.091994FremontNaivaluShotput57'7 1/21975SunnyvaleComerDiscus179'51976Monta VistaDuggarLong Jump23'31975CupertinoFinleyHigh Jump6'6 1/21982HomesteadSampsonTriple Jump48'11975CupertinoFinlay					
100M HH14.561978LynbrookKolotouros120HH14.21975CupertinoFinley300M IH39.091994FremontNaivaluShotput57'7 1/21975SunnyvaleComerDiscus179'51976Monta VistaDuggarLong Jump23'31975CupertinoFinleyHigh Jump6'6 1/21982HomesteadSampsonTriple Jump48'11975CupertinoFinlay	1600M Relay				
120HH14.21975CupertinoFinley300M IH39.091994FremontNaivaluShotput57'7 1/21975SunnyvaleComerDiscus179'51976Monta VistaDuggarLong Jump23'31975CupertinoFinleyHigh Jump6'6 1/21982HomesteadSampsonTriple Jump48'11975CupertinoFinlay					Kolotouros
300M IH39.091994FremontNaivaluShotput57'7 1/21975SunnyvaleComerDiscus179'51976Monta VistaDuggarLong Jump23'31975CupertinoFinleyHigh Jump6'6 1/21982HomesteadSampsonTriple Jump48'11975CupertinoFinlay					
Shotput57'7 1/21975SunnyvaleComerDiscus179'51976Monta VistaDuggarLong Jump23'31975CupertinoFinleyHigh Jump6'6 1/21982HomesteadSampsonTriple Jump48'11975CupertinoFinlay				-	2
Discus179'51976Monta VistaDuggarLong Jump23'31975CupertinoFinleyHigh Jump6'6 1/21982HomesteadSampsonTriple Jump48'11975CupertinoFinlay					
Long Jump23'31975CupertinoFinleyHigh Jump6'6 1/21982HomesteadSampsonTriple Jump48'11975CupertinoFinlay					
High Jump6'61/21982HomesteadSampsonTriple Jump48'11975CupertinoFinlay					
High Jump6'61/21982HomesteadSampsonTriple Jump48'11975CupertinoFinlay					
Triple Jump 48'1 1975 Cupertino Finlay	High Jump		1982	Homestead	-
	Triple Jump	48'1	1975	Cupertino	
		15'61/2	1978		McAlexander

De Anza League Track & Field Records

JV Girls		Les mar A.		
Event	Mark	Year	School	Name
100M	12.88	1990	St. Francis	Foster, K.
200M	27.00	1990	Los Gatos	Fumia, M.
2200M	27.00	1979	Monta Vista	Johnson, J.
	61.6	1979		-
400M			Los Gatos	Morton,L.
440Y	62.4	1983	Fremont	Crank
800M	2:27.56	1990	Fremont	Ferrante,D.
Mile	5:29.1	1990	Fremont	Ferrante,D.
1600M	5:51.3	1993	Los Gatos	Edelman
2 Mile	12:31.8	1987	Fremont	Romero
3200M	and March 19	Australian States		
400M Relay	51.59	1990	St. Francis	
Mile Relay	4:22.1	1992	Los Gatos	
1600M Relay	4:24.3	1993	Los Gatos	
110Y LH	15.1	1978	Sunnyvale	Venable
100M33"H		1994	Gunn	
300M LH	49.24	1986	Monta Vista	Gabrielson
Shotput	31'61/2	1986	Fremont	Jae J.
Discus	107'1	1978	Homestead	Weakley,A.
Discus	107 1	1996	Milpitas	
Lene Luma				Presberry,I.
Long Jump	17'01/2	1981	Lynbrook	Kraus,S.
Triple Jump	35'51/2	1992	Homestead	Kempe,K.
i Sergi (S. Janziki	35'9	1994	Gunn	Shih,E.
High Jump	5'0	1980	Lynbrook	Vessley,D.
	5'0	1980	Monta Vista	Baron
	5'0	1988	Cupertino	Peters
	5'0	1996	Milpitas	Mallory,C
				Creating and an and a second
Frosh/Soph	Boys		and a second	1. (2006) (2007)
100M	11.33	1990	Lynbrook	Burlson
	11.03	1993	Milpitas	Hamm,D
200M	22.90	1992	Homestead	Williams
	23.33	1994	Milpitas	Hamm,D.
220Y	23.3	19480	Monta Vista	Ellis
400M	52.55	1990	Monta Vista	Boleda
440Y	53.5	1975	Lynbrook	Meilson
800M	2:04.81	1986	Cupertino	Bennett
880Y	2:06.0	1977	Saratoga	Watkins
Mile	4:30.7	1987	Homestead	Ringer
	4:45.5	1993	Fremont	
1600M				Conrad
2 Mile	10:04.5	1977	Fremont	Miller
3200M	10:26	1993	Cupertino	McDonough
440 Relay	44.7	1981	Fremont	
440M Relay	46.13	1993	Lynbrook	
Mile Relay	3:40.01	1989	Homestead	
1600M Relay	3:43.4	1993	Los Gatos	
70Y HH	9.2	1983	Lynbrook	Kolotouros
65MHH	10.30	1993	Saratoga	Но
	9.67	1994	Homestead	Но
330Y LH	40.0	1982	Fremont	Theodore
Shotput	52'01/2	1982	Homestead	Haug
Discus	142'9	1982	Monta Vista	Levy
			Homestead	
Long Jump	20'111/2	1982		Sampson
Triple Jump	43'41/2	1980	Monta Vista	Ellis
High Jump	6'31/2	1980	Monta Vista	Gates
Pole Vault	13'03/4	1980	Homestead	Kibort

1996 CCS FINALS RESULTS TRACK AND FIELD

AT SAN JOSE CITY COLLEGE

Boys

100 meters	
1. Damon Hamm, Milpitas	10.67
2. Joe Naivalu, Fremont	10.73
3. Aaron Bryant, Wilcox	
4. Alex Tinsley, Gilroy	10.79
5. Stave Harris, Del Mar	

meters	

6. Tonaga Banks, Lincoln

1. Damon Hamm, Milpitas	21.52
2. Curtis Napoleon, Del Mar	21.81
3. Jeff Hasse, Cupertino	21.82
4. LeRoy Jordan, Bellarmine	22.08
5. Kenny Slaton, Oak Grove	22.10
6. Alex Tinsley, Gilroy	22.18

11.04

400 meters

1. Curtis Napoleon, Del Mar	48.63
2. Jelani Hogg, Riordan	
3. Eric Stuart, St. Francis	50.23
4. Manuel Berg, Serra	50.75
5. Damien Gaines, Yerba Buena	
6 Mich Gualiamatii Milaitaa	51 27

800 meters

1. Kareem Morrell, San Jose	1:54.08
2. Beebe Rutledge, Los Gatos	1:54.37
3. Tom Newman, Los Gatos	1:54.48
4. Brendan Fitzgibbon, S.I	1:55.27
5. Greg Kaminakis, N. Mont. Cty	1:56.94
6. Jason Adkins, Wilcox	1:57.45

1,600 meters

1. Daniel Sikiric, Leland	4:14.16
2. Andrew Wulf, Bellarmine	4:14.20
3. Enrique Torres, Silver Creek	4:16.7
4. John Collin, St. Francis	
5. Chris D'Anjou, Live Oak	
6. Joma DeWald, Soquel	
	4.27.00

3.200 meters

1. Brad Hansen, St. Ignatius	9:17.22
2. Paul Wellman, St. Ignatius	9:23.25
3. Ricardo Dominguez, Overfeit	
4. Louie White, Half Moon Bay	9:28.99
5. Daniel Sikiric, Leland	9:30.64
6. George Jensen, Burlingame	9-33 38

110 hurdles

1.	Joe Naivalu, Fremont 1	3.65w	
2.	John Bull, Mountain View	14.53	
3.	Matua Mauga, Independence	14.81	
4.	Derek Seymour, S.L. Valley	14.96	
5.	Nguyen Vong, Silver Creek	14.98	
6.	Chase Armer, N. Mont. Cty	15.14	

300 hurdles

1. JOB NEIVERU, Fremont	37.17	
2. Guy McGowan, Leigh	38.90	
3. Brian Carroll, Saratoga	39.26	
4. Manuel Austin, Los Gatos	39.44	
5. Efrain Carrasco, Overfelt	39.59	
6. Thomas Hocker, Silver Creek	39.68	

400 meter relay

1. Del mai (Glave Harris, CODY Cill		
Jimmy Wiggins, Curtis Napoleon) .	42.00	
2. Milpitas	42.38	
3. St. Francis	42.87	
4. Yerba Buena	42.89	
5. Cupertino	43.09	
6. Bellarmine	43.19	

Team results

Team resurts Del Mar 57; 2 tie, Los Altos and St. Ignatius 30; 4, Milpitas 29; 5, Fremont 28; 6, Belammine 22; 9, St. Francis 21; 10, Mt. Pisesant 20; 11, Mountain View 18; 12, Silver Creek 17; 13, North Mon-terey County 15; 14, Piedmont Hills 14; 15, Leland 12; 16, San Jose 10.

1,600 meter relay 1. Del Mar (Coby Gillespie, Ray Uto-U-ko, Jimmy Wiggins, Curtis Napoleon) 3:19.43

2 Los Gatos 3:20.35

	Gunn 3:20.48
4.	St. Francis 3:21.31
5.	Bellarmine 3:22.17
6.	Gunderson 3:23.74

Long jump

1. Mike Nealy, Yerba Buena	23-61/2
2. Myron Washington, Mt. Pleasant	23-31/2
3. Bryan McMillan, Bellarmine	
4. Patrick McClintock, Lick	
5. Jeff Ray, Alisal	22-014
6. Kumi Rauf, Santa Cruz	

Triple jump

1. Myron Washington, Mt. Pleasa	nt 47-7
2. David Vargas, Palma	45-11
3. Mike Cordoba, N. Salinas	45-74W
4. Glen Stone, Yerba Buena	45-7w
5. Greg Fisher, N. Monterey Co	44-41/2
6. Bryan McMillan, Bellarmine	44-11/2W

e naffine Tenseelle	
1. John Bull, Mountain View	6-6
2. Darren Marble, Los Altos	6-4
3. Scott Portman, Burlingame	6-4
4. Tony Johnson, Del Mar	
5. Ryan Baily, Mt. Pleasant	
6. Jimmy Wiggins, Del Mar	
Shot put	

1.	Willie Howard, Los Altos 58-5	
2.	Josh Young, Piedmont Hills 55-5	
3.	Roscoe Jordan, Yerba Buena . 53-21/2	
4.	Matt Young, Salinas 51-111/2	
	Kevin Asher, Serra 51-814	
	Pete Bjorkland, Los Altos 51-3	
-	leave throw	

s unrow

1. Willie Howard, Los Altos 2. John Antonnini, St. Ignatius 3. Josh Young, Piedmont Hills 4. Jeff Passamani, M.V. Christian 171-1 156-0 151-7 tian 149-6 147-4 5 Adam Sanborn, S.L. Valley 6. Pete Bjorklund, Los Altos 139-1

Pole vault

16-0	. Steve Harris, Del Mar	1.
15-6	Nguyen Vong, Silver Creek	2.
15-0	Joey Lippman, N. Mont. Cty	3.
14-6	. David Grijalva, N. Mont. Cty	4.
13-6	Dan Bakke, Del Mar	5.
13-0	Partick Malone, St. Francis	6.
13-0	. Partick Malone, St. Francis	6.

Girls

100 meters

1. Damesha Craig, St. Francis	12.05
2. Kerry Blaschke, St. Francis	12.20
3. Enjoli Smith, Gilroy	12.32
4. Stephanie Chavez, Los Gatos	
5. Kristy Ostoja, Hollister	12.50
6. Amber Taylor, N. Mont. Cty	

200 meters

1. Damesha Craig, St. Francis 2	4.13-r
2. Kerry Blaschke, St. Francis	24.94
3. Enjoli Smith, Gilroy	25.02
4. Kathy Gross, Independence	25.58
5. Kristy Ostoja, Hollister	25.73
6. Brandy Jones, Westmoor	
AND DESCRIPTION OF A DE	

400 met 1.

1. Shavone Jennings, Woodside	56.36
2. Rose Sczawinski, Los Gatos	56.86
3. Kamilia Williams, SHC	56.97
4. Monica Coleman, Gunn	57.38
5. Colleen Wrenn, Palo Alto	58.18
6. Tamara Chellam, Mitty	58.82

800 meters

1. Lina Biber-Ferro, Los Gatos	2:15.39
2. Ally Lombardi, Los Gatos	2:15.77
3. Ashley Holt, Menio-Atherton	
4. Joanna Peshkoff, Salinas	2:18.52
5. Allyson Wallace, Notre Dame	2:21.16
6. Katle Rigney, Santa Catalina .	2:21.65

1.600 meters 1. Deborah Ble 2. Lansisha Mc

1. Deborah Bleisch, S. Creek 5:04.00 2. Lanelaha McPherson, S. Creek 5:07.13 3. Aahley Holt, Meric-Athenron 5:07.70 4. Katle Appenrodt, St. Ignetius	1. Tisha Ponder, 2. Mary Lou Bad 3. Evelyn Shih, G 4. Sienna Owens 5. Nilkki Gillott, N 6. Milah Jordan,

3.200 meters

1. Emily Allison, Leland 11:07.53
2. Nicole Portley, Aragon 11:10.50
3. Shana Driscoll, St. Ignatius 11:12.28
4. Laura Sandoval, St. Ignatius. 11:17.81
5. Mary Lucido, Homestead 11:26.78
6. Monica Topete, Silver Creek 11:30.13
100 intermediate hurdles
1. Tisha Ponder, Del Mar 14.17
2. Tamisha Allen, North Salinas 14.64
3. Michelle Steingart, St. Francis 14.88
4. Mandy Mazik, Capuchino 15.25
5. Leanne Slater, Pioneer 15.67
6. Shana Buchanan, Santa Clara 15.91.
300 low hurdles
1. Tisha Ponder, Del Mar 41.71-r
2. Michelle Steingart, St. Francis 43.88

2. Michelle Steingart, St. Francis	43.88
3. Leanne Slater, Pioneer	
4. Carey Carver, Harbor	45.14
5. Mandy Mazik, Capuchino	45.14

6. Tamisha Allen, North Salinas	
400 meter relay	
1. St. Francis (Michelle Steingart,	
Risschka Sarah Clamm Dan	neehe

Craig)	47.68
2. Los Gatos	
3. Gunn	
4. Independence	
5. Leigh	
6. St. Ignatius	

1,600 meter relay

1. St. Francis (Michelle Steingart, Neda Farzan, Sarah Clemm, Damesha Craig) 3.52.71

2.	Los Gatos	3:53.14
3.	Gunn	3:59.49
4.	St. Ignatius	3:59.98
5.	Silver Creek	4:02.42
6.	Independence	4:03.07

Long jump

1. Tisha Ponder, Del Mar 20-6w
2. Jessica Burnham, Los Altos . 18-0%w
3. Kameelah Elarms, Pied. Hills 18-01/2w
4. Tamra Livers, Independence 18-0w
5. Jennie Warfield, S.L. Valley 17-9w
6. Shana Buchanan, S. Clara 17-44w
7. Christin Chan, Mtn. View 17-134w
8. Lakeeja Roberts, St. Ignatius 16-51/w.

-

1.	Tisha Ponder, Del Mar 4	0-2%-r
2.	Mary Lou Badillo, Mt. Pleasant	38-1%
3.	Evelyn Shih, Gunn	37-91/2
4.	Sienna Owens, Independence.	36-4%
5.	Nikki Gillott, N. Mont. County	36-21/2
6.	Milah Jordan, Gilroy	35-41/2

High jump

1. Kim Stone, York	. 5-4
2. Loren Gualco, N.DBelmont	
3. Holly McClain, Milpitas	5-2
4. Lindsey Murray, King City	. 5-0
5. Kristen Owen, St. Francis	
6. Sandra Butler, Gunderson	4-10

Shot put

1. Darlene Tulua, Carmel	43-3
2. Sandra Sahourieh, Westmoor .	
3. Cami Nilmeyer, Burlingame	
4. Amy Thiel, Fremont Christian	
5. Dony Vico, Mt. Pleasant	37-81/2
6. Heather Hill, Sac. Heart Cath	37-0%

Discus throw

1. Dariene Tulua, Carmel 10	
2. Jackie Hotchkiss, Overfelt	126-9
3. Amy Thiel, Fremont Christian	123-2
4. Adaline Martinez, Live Oak	122-5
5. Carolyn Pese, Jefferson	120-7
6. Sandra Sahourieh, Westmoor	118-7

٦.	Mary	LOU	Badillo,	Mt.	Pleasant	10
41	2-1					

2. Jennifer Swanson, Gilroy 1	0-0
3. Iran Serrano, Gonzales	0-0
4. Kimberly Foxx, N.DS.J.	9-6
5. Breanna Haut, Harbor	9-6
6. Vanessa Yerba, Gonzales	

Team results St. Francis 72; 2, Los Gatos 46; 3, Del Mar 40; 4 (tie), Silver Creek and Gunn 22; 6, Gilroy 21; 7 (tie), Carmel and Mt. Pleasant 20; 9, St. ignatius 19; 10, In-depdence 17; 11, Notre Dame-Salinas 14; 12 (tie), Leland and Menio-Athenton 12; 14 (tie), Woodside, York, Fremont Christian and Westmoor 10.

Los Gatos History of CCS Champions

(Track & Field / Cross Country)

1944 1961 1964 1972 1973 1974 1975 1978 1978 1979 1980 1980 1980 1980	5 0 5 0 5 0 5 0 5 0 5 0 5 0 5 0 5 0 5 0	Bob Chambers Roger Werne Bob Brannen Bret Mannon Gary Bersano Gary Bersano Gary Bersano Matt Wool F/S Cross Country Team F/S Cross Country Team Var.Boys Cross Country Team Scott Oliver Brian Bergstrom Jon Mann	8 P S S S D F O S R 8 M 8
1983		Girls Cross Country Team	#
1984		Girls Cross Country Team	#
1984	*	Ivar Moen	P
1985		Girls Cross Country Team	#
1985 1 985		Scott LaForce Stacy Kuehnis	C: 1
1985		Girls Track Team	0
1986		Alisa Wade	H
1986		Kevin Rankin	P
1987		Heidee Ruiz	S
1987		Girls Mile Relay 1.33:	3
1988		Var.Boys Cross Country Team	#
1988		Girls Cross Country Team	#4
1988		Heidee Ruiz	S
1991		Nick Green	8
1991		Meg Veeder	8
1991		Miranda Middlecoff	C
1991 1992	*	Girls Cross Country Team Girls 4x800 Relay Team	#
1992	60	Miranda Middlecoff	#
1992		Miranda Middlecoff	Č
1992		Var.Boys Cross Country Team	
1992		Girls Cross Country Team	#4
1993		Girls 4x100 Relay	#
1993		Girls 4x400 Relay	#
1993		Beebe Rutledge	C
1994		Kim Hay	10
1994		Kim Veeder	3
1994		Girls Track Team	01
1995 1995		Stephanie Chavez Stephanie Chavez	10
1995		Ling Dibase Desses	8
1996		Girls 4x400 Relay Team	3
1996		Girls Cross Country Team	#
		0.01.000	

380 - 1:55.0Pole Vault- 12'10 " Class B Shot Put - 63'9" Shot Put - 62'6 " Shot Put - 61'6" (F/S)Shot Put - 59'5 " Discus - 179'2" 7/S Cross Country - 15:48 Our 1st CCS Team Title Set CCS F/S Record Ranked #1 in State 300 - 1:53.6 lile - 4:27.9 (F/S) 300 - 1:57.0 (F/S) 3 in State 4 in State Pole Vault - 16'0" 2 in State Cross Country - 14:52 00 hurdles - 14.19 Our 1st CCS Track Team Title ligh Jump - 5'2" ole Vault - 16'0" Shot Put - 42'9" 3:58.1 6 in State 4 in State Shot Put - 43'1" 00 - 1:54.900 - 2:17.1 Cross Country - 18:28 6 in State 1 in State (not a CCS event) Mile - 11:01.9 Cross Country - 18:42 9 in StateseV per 4 in State 8 in State - 48.48 10 in State - 3:58.95 ross Country - 15:20 00 - 12.1000 LH - 44.21 our 2nd CCS Track Team Title 00 - 12.2900 - 24.93 00 - 2:15.15:52.8 9 in State

* State Champions

Los Gatos History of State Meet Entrants (Athletes Who Placed in Top 3 in CCS) (Listed Below is Their Event, Time, & Place at State)

1944	Bob Chambers	880-1:54.4	State Champion
		State Meet during World	
1963	Bob Brannen	Shot Put-59'9"	4th Place
1964	Bob Brannen	Discus-172'0"	4th Place
1964	Bob Brannen	Shot Put-62'7 "	State Champion
1971	Bret Mannon	Shot Put-61'9 "	4th Place
1972	Bret Mannon	Shot Put-61'4 "	4th Place
1972	Bob Ray	180y Low Hurdles-19.3	
1974	Gary Bersano	Shot Put-60'10"	3rd Place
1975	Gary Bersano	SHot Put-55'2"	
1975	Gary Bersano	Discus-169'11"	3rd Place
1976	Tim Stafford	120y High Hurdles-14.6	
1980	Scott Oliver	880-1:56.5	
1981	Kelly Cummins	High Jump-5'3"	
1981		Mile-4:14.4	7th Place
			/th Flace
1981		Mile-5:08.0	
1981	Diane Oswalt	Discus-135'0"	
1982	Andy Sythe	Pole Vault-14'8"	5th Place
1983	*Joe Sordi	330 Low Hurdles-38.7	
1983	*Therese Fisher	Mile-DNR	
1984	*Laura Henry	800-Dropped it for M.R.	
1984	*Stacy Kuehnis	300 Low Hurdles-44.9	
	*(1983-84 had Nor.C	al. Finals instead of Sta	ate Trials)
1984	Ivar Moen	Pole Vault-16'2"	State Champion
1985	Heidee Ruiz	Shot Put-38'0"	A SELLA 5801
1985	Heidee Ruiz	Long Jump-17'5"	
1985	Stacy Kuehnis	100m Low Hurdles-14.5	
1985	Scott LaForce	Mile-4:26.1	
1986	Kevin Rankin	Pole Vault-No Height	7th Dises
1986	Scott LaForce	2 Mile-9:06.8c	7th Place
1986	Lezli Jensen	Long Jump-18'0"	
1986	Heidee Ruiz	Shot Put-39'11"	
1986	Alisa Wade	High Jump-5'2"	
1987	Heidee Ruiz	Shot Put-42'4"	3rd Place
1987	Lezli Jensen	Long Jump-17'11"	
1988	Genevieve Farnady	800-2:17.1	
1988	Heidee Ruiz	Shot Put-44'9"	2nd Place
1989	Kent Kappen	Pole Vault-14'0"	
1991		800-1:57.0	
1991	Meg Veeder	800-2:25.8	
1991	Jon Noble	300 Int. Hurdles-40.8	
1991	Tina Tyrchan	High Jump-5'0"	
1992	Kim Veeder	300 Low Hurdles-45.5	
1992	Brandon Vance	Pole Vault-14'8"	8th Place
1992	Miranda Middlecoff	3200-11:01.9	
1992	Miranda Middlecoff	1600-5:08.2	10th Place
1993	Kim Veeder	300 Low Hurdles-44.5	6th Place
1993	Brandon Vance	Pole Vault-15'0"	
1994	Jason Isaac	100-10.89	
1994	Jason Isaac	200-21.60	
1994	Tina Farnady	High Jump-5'3"	
1994	Kim Hay	100-12.20	
1994	Kim Veeder		6th Place
1994	Meg Veeder	800-2:18.9	oen ridee
1995	-		
1995	Stephanie Chavez	100-12.29	
	Stephanie Chavez	200-Dropped it for M.R.	
1995	Lina Biber-Ferro	800-2:20.1	
1996	Tom Newman	800-1:53.9	6th Place
1996	Beebe Rutledge	800-1:54.1	
1996	Lina Biber-Ferro	800-2:16.3	
1996	Allý Lombardi	800-2:15.5	10th Place
1996	Rose Sczawinski	400-57.9	

Los Gatos History of Relays at the State Meet

(Relays Had to Place in Top 3 in CCS to Qualify for State. If the team placed in the Finals, the time indicated is the time in the finals, otherwise the state trials time is listed)

VARSITY GIRLS

1984	1600	Relay-	Kuehnis-Jensen-Sherwood-Henry	3:57.8	- 8th
1985	1600	Relay-	Jensen-Ruiz-Rexford-Kuehnis	3:58.5	- 9th
1986	400	Relay-	Rexford-Jensen-Kuehnis-Ruiz	49.3	
1987	400	Relay-	Rexford-Hackett-Ruiz-Jensen	49.4	
1989	400	Relay-	Weinberg-Oosterkamp-Kane-Hackett	49.30	
1990 1990			Weinberg-Campbell-Brink-Hackett Brink-Hackett-Weinberg-Farnady	48.7 3:56.00	- 9th
1991 1991			Weinberg-McCoy-Hay-T.Farnady Hay-Weinberg-T.Farnady-K.Veeder	49.8 3:58.6	
1992	1600	Relay-	Nanez-Hay-T.Farnady-K.Veeder	3:58.8	
1993 1993		-	Lombardi-Hay-Morton-K.Veeder * Morton-Lombardi-Hay-K.Veeder *	48.48 3:59.68	- 8th
1994 1994			Lombardi-Hay-Lumby-K.Veeder Lombardi-Lumby-Hay-K.Veeder	48.51 3:59.8	
1995	1600 1	Relay-Ch	navez-BiberFerro-Lombardi-Sczawing	ski 3:55.8	3-10th
1996 1996			ombardi-Chavez-Lumby-Sczawinski ombardi-BiberFerro-Chavez-Sczawins	48.8 ski 3:51.) 9-7th

VARSITY BOYS

1994	1600	Relay-	Conley-Jones-Isaac-Cifelli		3:21.9
1995	1600	Relay-	Conley-Jones-Rutledge-Cifelli	*	3:22.75
1996	1600	Relay-	Conley-Austin-Newman-Rutledge		3:22.77

* CCS CHAMPIONS

AAVD Awarda

VARSITY BOYS MYPAWC	VARSITY BOYS
MOST VALUABLE TRACK ATHLETE	MOST VALUABLE FIELD ATHLETE
1996 - Tom Newman	1996 - Dan McGilvray
Beebe Rutledge	1995 - Matt Hazle
1995 - Peter Cifelli	Nathan Sazo
Craig Conley	Dan McGilvray
1994 - Jason Isaac	1994 - Matt Hazle
1993 - Jason Isaac	Nathan Sazo
1992 - Jason Isaac	1993 - Brandon Vance
Brent Hedgpeth	Mike Warren
1991 - Greg Yap	Ryan Marcos
Nick Green	1992 - Travis Rodgers
Jon Noble	Brandon Vance
1990 - Rudy Rucker	1991 - Travis Rodgers
Greg Yap	1990 - Andy Chu
Jon Noble	1989 - Kent Kappen
1989 - Greg Fry	1988 - Mark Magee
Craig McCormick	1987 - Dan Carlsson
1988 - Kale Wedemeyer	1986 - Kevin Rankin
1987 - Kale Wedemeyer	1985 - Aaron Reed
Kevin Baiko	Tom Hughes
1986 - Scott LaForce	1984 - Ivar Moen
Eric Wendling 1985 - Scott LaForce	1983 - Kevin Houg Tom Rocchio
Eric Wendling	
1984 - Lewis Isbell	1982 - Andy Sythe 1981 - Tom McGraw
Dave Gross	Andy Sythe
1983 - Joe Sordi	1980 – Tom McGraw
1982 - Brian Bergstrom	1979 - Rich Nemeth
1981 – Paul Cox	Keith Shafer
1980 - Scott Oliver, Brad Knott	1978 - Steve Mallery
1979 - Sean Daley	1970 Deeve Hullery
1978 - Dave Langlois, Pat Moreton	
Life Dave Bangroid, rat horeton	

995 - Matt Hazle Nathan Sazo Dan McGilvray 994 - Matt Hazle Nathan Sazo 993 - Brandon Vance Mike Warren Ryan Marcos 992 - Travis Rodgers Brandon Vance 991 - Travis Rodgers 990 - Andy Chu 989 - Kent Kappen 988 - Mark Magee 987 - Dan Carlsson 986 - Kevin Rankin 985 - Aaron Reed Tom Hughes 984 - Ivar Moen 983 - Kevin Houg Tom Rocchio 982 - Andy Sythe 981 - Tom McGraw Andy Sythe 80 - Tom McGraw 79 - Rich Nemeth

1978 - Steve Mallery

VARSITY GIRLS

VARSITY GIRLS

MOST VALUABLE TRACK ATHLETE

-		_	
	1996	-	Lina Biber-Ferro
			Ally Lombardi
			Rose Sczawinski
	1995	-	Stephanie Chavez
			Kim Hay
			Kim Veeder
	1993	-	Kim Hay
			Kim Veeder
			Miranda Middlecoff
			Holly Malander
	1 992	-	Miranda Middlecoff
			Kim Veeder
	1991	-	Kim Hay
			Kim and Meg Veeder
	1990	-	Heidi Brink
			Tiffany Hackett
			Genevieve Farnady
	1989	_	Heidi Brink, Julie Kane
			Genevieve Farnady
	1988	-	Genevieve Farnady
			Tiffany Hackett
	1987	-	Lezli Jensen
	1986	-	Lezli Jensen
			Stacy Kuehnis
	1985	-	Stacy Kuehnis
	1984	-	Laura Henry
			Stacy Kuehnis
			Renee Sherwood
			Renee James
			Debbie Morris
			Deirdra Donahue
	1979		Kathi Maino, Nan Hicks
	1978	-	Deirdra Donahue

MOST VALUABLE FIELD ATHLETE 1996 - No One 1995 - Caroline Schlosser 1994 - Tina Farnady Tamra Livers 1993 - Tina Farnady Dawn Talley 1992 - Ingrid Bekkers Tina Farnady Dawn Talley 1991 - Dawn Talley Tina Tyrchan 1990 - Alexis Feldman 1989 - Maike DeRiese Imma Oosterkamp 1988 - Heidee Ruiz 1987 - Heidee Ruiz 1986 - Heidee Ruiz Lezli Jensen 1985 - Heidee Ruiz Lezli Jensen 1984 - Kelly Cummins Lezli Jensen 1983 - Kathi Lakin 1982 - Kathi Lakin Debbie McKenzie 1981 - Diane Oswalt

1980 - Diane Oswalt Amy Shore 1979 - Diane Oswalt 1978 - Joanne Wolf

Los Gatos Track and Field All-Time Single Season Scorers

	YEAR PO	OINTS	oundo es a	ARSITY GIRLS	YEAR	DTC
VARSITY BOYS 1- Jason Isaac		181		Heidee Ruiz	1988	<u>PTS</u> 261
2- Tom McGraw		1744		Lezli Jensen	1986	238
3- Jon Noble		173		Kim Veeder	1992	204
4- Ivar Moen		169%		Stacy Kuehnis	1985	1997
5- Eric Wendling		163‡		Tina Tyrchan	1991	192 ±
6- Scott Oliver		142		Miranda Middlecoff	1992	180 \$
7- Greg Yap		142		Stephanie Chavez	1995	175
8- Beebe Rutledge		140		Caroline Schloesser	1995	159
9- Scott LaForce		138\$		Tiffany Hackett	1990	151\$
10-Greg Fry		1377		Imma Oosterkamp	1989	151,
11-Dave Langlois		136		Diane Oswalt	1989	150
12-Nick Green		1333		Genevieve Farnady	1988	147±
13-Kale Wedemeyer		127:		Renee Sherwood	1983	1474
14-Kevin Rankin		1271		Monica Daley	1985	14/ 4
15-Tom Newman		127		Kelly Cummins	1984	133 \$
16-Craig McCormick		1247		Kim Hay	1993	
		123		Meg Veeder	1995	127 ± 127
17-Andy Chu		107\$		Suza Patteri		
18-Brain Bergstron					1986	126
19-Andy Sythe		1074		Karrie Rexford	1986	123 \$
20-Paul Cox		101\$		Deirdra Donahue	1980	121
21-Travis Rodgers		101		Rosara Sczawinski	1995	120
22-Joe Sordi	1983	99		Lina Biber-Ferro	1996	120
			23-	Ally Lombardi	1996	119
F/S BOYS	YEAR	PTS			0.7644	0.02
	1 LIAN		H. / H	AND VAPSITY COMBI	VED DO	TNTC
1- Brad Knott		132 4		AND VARSITY COMBIN		
1- Brad Knott	1978	132 \$	1-	- Andy Sythe	1980	152 #
2-Dwain Christians	1978 sen 1980	132호 107분	1- 2-	– Andy Sythe – Matt Hazle	1980 1993	152 년 142 년
2-Dwain Christians 3- Emerson DeLucia	1978 sen 1980 1979	132≠ 107± 102	1- 2- 3-	– Andy Sythe – Matt Hazle – Jason Isaac	1980 1993 1992	152‡ 142± 131
2-Dwain Christians 3- Emerson DeLucia 4- Tom Havens	1978 sen 1980 1979 1979	132≠ 107± 102 95	1- 2- 3- 4-	- Andy Sythe - Matt Hazle - Jason Isaac - Jim Suits	1980 1993 1992 1991	152 / 142 / 131 123 /
2-Dwain Christians 3- Emerson DeLucia 4- Tom Havens 5- Jay Icaza	1978 sen 1980 1979 1979 1982	132↓ 107↓ 102 95 95	1- 2- 3- 4- 5-	- Andy Sythe - Matt Hazle - Jason Isaac - Jim Suits - Kevin Caruth	1980 1993 1992 1991 1981	152 142 131 123 117
2-Dwain Christians 3- Emerson DeLucia 4- Tom Havens 5- Jay Icaza 6- Kent Kappen	1978 sen 1980 1979 1979 1982 1987	132≠ 107± 102 95 95 95 94	1- 2- 3- 4- 5- 6-	- Andy Sythe - Matt Hazle - Jason Isaac - Jim Suits - Kevin Caruth - Peter Carter	1980 1993 1992 1991 1981 1994	152 ↓ 142 ↓ 131 123 ↓ 117 112
2-Dwain Christians 3- Emerson DeLucia 4- Tom Havens 5- Jay Icaza 6- Kent Kappen 7- Dan Davidson	1978 sen 1980 1979 1979 1982 1987 1978	132≠ 107 ± 102 95 95 94 92	1- 2- 3- 4- 5- 6- 7-	- Andy Sythe - Matt Hazle - Jason Isaac - Jim Suits - Kevin Caruth - Peter Carter - Keith Deisner	1980 1993 1992 1991 1981 1994 1986	152 ↓ 142 ↓ 131 123 ↓ 117 112 110 ↓
2-Dwain Christians 3- Emerson DeLucia 4- Tom Havens 5- Jay Icaza 6- Kent Kappen 7- Dan Davidson 8- Jon Mitzunaga	1978 sen 1980 1979 1979 1982 1987 1978 1978 1989	132↓ 107↓ 102 95 95 94 92 84↓	1- 2- 3- 5- 5- 7- 8-	- Andy Sythe - Matt Hazle - Jason Isaac - Jim Suits - Kevin Caruth - Peter Carter - Keith Deisner - Brian Bergstrom	1980 1993 1992 1991 1981 1994 1986 1980	$152 \neq 142 \pm 131$ 123 \pm 117 112 110 $\pm 110 \pm 1100 \pm 1100 \pm 100 \pm 100 \pm 100 \pm 100 \pm $
2-Dwain Christians 3- Emerson DeLucia 4- Tom Havens 5- Jay Icaza 6- Kent Kappen 7- Dan Davidson 8- Jon Mitzunaga 9- Lewis Isbell	1978 sen 1980 1979 1979 1982 1987 1978 1989 1982	132↓ 107↓ 102 95 95 95 94 92 84↓ 84	1- 2- 3- 5- 5- 7- 8- 9-	- Andy Sythe - Matt Hazle - Jason Isaac - Jim Suits - Kevin Caruth - Peter Carter - Keith Deisner - Brian Bergstrom - Tom Rocchio	1980 1993 1992 1991 1981 1994 1986 1980 1981	$152 \neq 142 \neq 131 \\ 123 \neq 117 \\ 112 \\ 110 \neq 110 \neq 106 \neq 1006 \neq 000$
2-Dwain Christians 3- Emerson DeLucia 4- Tom Havens 5- Jay Icaza 6- Kent Kappen 7- Dan Davidson 8- Jon Mitzunaga 9- Lewis Isbell 10-Jim Brodie	1978 sen 1980 1979 1979 1982 1987 1978 1989 1982 1979	132↓ 107↓ 102 95 95 95 94 92 84↓ 84 84 84	1- 2- 3- 5- 6- 7- 8- 9- 10-	- Andy Sythe - Matt Hazle - Jason Isaac - Jim Suits - Kevin Caruth - Peter Carter - Keith Deisner - Brian Bergstrom - Tom Rocchio - John Bastiani	1980 1993 1992 1991 1981 1984 1986 1980 1981 1992	$152 \neq 142 \neq 131 \\ 123 \neq 117 \\ 112 \\ 110 \neq 110 \neq 106 \neq 106 \neq 105 = 100000000000000000000000000000000$
2-Dwain Christians 3- Emerson DeLucia 4- Tom Havens 5- Jay Icaza 6- Kent Kappen 7- Dan Davidson 8- Jon Mitzunaga 9- Lewis Isbell 10-Jim Brodie 11-Aaron Foster	1978 sen 1980 1979 1979 1982 1987 1978 1989 1982 1979 1987	132↓ 107↓ 102 95 95 94 92 84↓ 84 84 84 83↓	1- 2- 3- 5- 6- 7- 8- 9- 10- 11-	- Andy Sythe - Matt Hazle - Jason Isaac - Jim Suits - Kevin Caruth - Peter Carter - Keith Deisner - Brian Bergstrom - Tom Rocchio - John Bastiani - Peter Cifelli	1980 1993 1992 1991 1981 1984 1986 1980 1981 1992 1993	$152 \neq 142 \neq 131 \\ 123 \neq 117 \\ 112 \\ 110 \neq 106 \neq 105 \neq 105 \neq 104 = 104 = 1000 = 1000 = 1000 = 10000000000$
2-Dwain Christians 3- Emerson DeLucia 4- Tom Havens 5- Jay Icaza 6- Kent Kappen 7- Dan Davidson 8- Jon Mitzunaga 9- Lewis Isbell 10-Jim Brodie 11-Aaron Foster 12-Keith Schafer	1978 sen 1980 1979 1979 1982 1987 1978 1982 1982 1979 1987 1978	132↓ 107↓ 102 95 95 94 92 84↓ 84 84 83↓ 82	1- 2- 3- 5- 6- 7- 8- 9- 10- 11- 12-	 Andy Sythe Matt Hazle Jason Isaac Jim Suits Kevin Caruth Peter Carter Keith Deisner Brian Bergstrom Tom Rocchio John Bastiani Peter Cifelli Jarod Pagan 	1980 1993 1992 1991 1981 1984 1986 1980 1981 1992 1993 1993	$152 \neq 142 \neq 131 \\ 123 \neq 117 \\ 112 \\ 110 \neq 106 \neq 105 \neq 105 \neq 104 \neq 94$
2-Dwain Christians 3- Emerson DeLucia 4- Tom Havens 5- Jay Icaza 6- Kent Kappen 7- Dan Davidson 8- Jon Mitzunaga 9- Lewis Isbell 10-Jim Brodie 11-Aaron Foster 12-Keith Schafer 13-Matt Henderson	1978 sen 1980 1979 1979 1982 1987 1978 1982 1979 1987 1978 1978 1978 1978	132↓ 107↓ 102 95 95 94 92 84 92 84 84 84 83↓ 82 79	1- 2- 3- 5- 6- 7- 8- 9- 10- 11- 12- 13-	- Andy Sythe - Matt Hazle - Jason Isaac - Jim Suits - Kevin Caruth - Peter Carter - Keith Deisner - Brian Bergstrom - Tom Rocchio - John Bastiani - Peter Cifelli - Jarod Pagan - Jim Suits	1980 1993 1992 1991 1981 1984 1986 1980 1981 1992 1993 1993 1990	$152 \neq 142 \neq 131 \\ 123 \neq 117 \\ 112 \neq 110 \neq 110 \neq 106 \neq 105 \neq 104 \neq 94 \\ 94 \\ 93 \neq 93$
2-Dwain Christians 3- Emerson DeLucia 4- Tom Havens 5- Jay Icaza 6- Kent Kappen 7- Dan Davidson 8- Jon Mitzunaga 9- Lewis Isbell 10-Jim Brodie 11-Aaron Foster 12-Keith Schafer 13-Matt Henderson 14-Paul Tumason	1978 sen 1980 1979 1979 1982 1987 1978 1989 1982 1979 1987 1978 1978 1989 1989	132↓ 107↓ 102 95 95 94 92 84↓ 84 84 83↓ 82 79 77↓	1- 2- 3- 5- 6- 7- 8- 9- 10- 11- 12- 13- 14-	 Andy Sythe Matt Hazle Jason Isaac Jim Suits Kevin Caruth Peter Carter Keith Deisner Brian Bergstrom Tom Rocchio John Bastiani Peter Cifelli Jarod Pagan Jim Suits Craig McCormick 	1980 1993 1992 1991 1981 1984 1986 1980 1981 1992 1993 1993 1990 1987	$152 \neq 142 = 131 + 123 = 117 + 112 = 110 = 110 = 110 = 110 = 1000 = 1000 = 100 = 100 = 100 = 100 = 100 = 100 = 100 = 100 = 10$
2-Dwain Christians 3- Emerson DeLucia 4- Tom Havens 5- Jay Icaza 6- Kent Kappen 7- Dan Davidson 8- Jon Mitzunaga 9- Lewis Isbell 10-Jim Brodie 11-Aaron Foster 12-Keith Schafer 13-Matt Henderson 14-Paul Tumason 15-Bart Stafford	1978 sen 1980 1979 1979 1982 1987 1978 1989 1982 1979 1987 1978 1989 1989 1989 1989	$ \begin{array}{c} 132 \neq \\ 107 \neq \\ 102 \\ 95 \\ 95 \\ 94 \\ 92 \\ 84 \\ 84 \\ 83 + \\ 82 \\ 79 \\ 77 + \\ 77 \\ 77 \\ \end{array} $	1- 2- 3- 4- 5- 6- 7- 8- 9- 10- 11- 12- 13- 14- 15-	 Andy Sythe Matt Hazle Jason Isaac Jim Suits Kevin Caruth Peter Carter Keith Deisner Brian Bergstrom Tom Rocchio John Bastiani Peter Cifelli Jarod Pagan Jim Suits Craig McCormick Dan McGilvray 	1980 1993 1992 1991 1981 1984 1986 1980 1981 1992 1993 1993 1993 1990 1987 1994	$152 \neq 142 \neq 131 \\ 123 \neq 117 \\ 112 \neq 110 \neq 110 \neq 106 \neq 105 \neq 104 \neq 94 \\ 93 \neq 92 \neq 92 = 91 \\ 91$
2-Dwain Christians 3- Emerson DeLucia 4- Tom Havens 5- Jay Icaza 6- Kent Kappen 7- Dan Davidson 8- Jon Mitzunaga 9- Lewis Isbell 10-Jim Brodie 11-Aaron Foster 12-Keith Schafer 13-Matt Henderson 14-Paul Tumason 15-Bart Stafford 16-Greg Yap	1978 sen 1980 1979 1979 1982 1987 1978 1989 1982 1979 1987 1978 1989 1989 1989 1989	$ \begin{array}{c} 132 \neq \\ 107 \neq \\ 95 \\ 95 \\ 94 \\ 92 \\ 84 \\ 84 \\ 83 \\ 77 \\ 77 \\ 76 \\ \end{array} $	1- 2- 3- 4- 5- 6- 7- 8- 9- 10- 11- 12- 13- 13- 15- 16-	 Andy Sythe Matt Hazle Jason Isaac Jim Suits Kevin Caruth Peter Carter Keith Deisner Brian Bergstrom Tom Rocchio John Bastiani Peter Cifelli Jarod Pagan Jim Suits Craig McCormick Dan McGilvray Barrett Truluck 	1980 1993 1992 1991 1981 1984 1986 1980 1981 1992 1993 1993 1993 1990 1987 1994 1984	$152 \neq 142 \neq 131 \\ 123 \neq 117 \\ 112 \\ 110 \\ 4 \\ 106 \\ 5 \\ 105 \\ 5 \\ 94 \\ 93 \\ 92 \\ 91 \\ 99 \\ 91 \\ 89$
2-Dwain Christians 3- Emerson DeLucia 4- Tom Havens 5- Jay Icaza 6- Kent Kappen 7- Dan Davidson 8- Jon Mitzunaga 9- Lewis Isbell 10-Jim Brodie 11-Aaron Foster 12-Keith Schafer 13-Matt Henderson 14-Paul Tumason 15-Bart Stafford 16-Greg Yap 17-Charles Copenha	1978 sen 1980 1979 1979 1982 1987 1978 1989 1982 1979 1987 1978 1989 1989 1989 1980 1988 1988	$\begin{array}{c} 132 \neq \\ 107 \neq \\ 102 \\ 95 \\ 95 \\ 92 \\ 92 \\ 92 \\ 84 \\ 83 \\ 82 \\ 777 \\ 777 \\ 75 \\ 75 \end{array}$	1- 2- 3- 4- 5- 6- 7- 8- 9- 10- 11- 12- 13- 14- 15- 16- 17-	 Andy Sythe Matt Hazle Jason Isaac Jim Suits Kevin Caruth Peter Carter Keith Deisner Brian Bergstrom Tom Rocchio John Bastiani Peter Cifelli Jarod Pagan Jim Suits Craig McCormick Dan McGilvray Barrett Truluck Kale Wedemeyer 	1980 1993 1992 1991 1981 1984 1986 1980 1981 1992 1993 1993 1993 1990 1987 1994 1984 1986	$\begin{array}{c} 152 \neq \\ 142 \pm \\ 131 \\ 123 \pm \\ 117 \\ 112 \\ 110 \\ \pm \\ 106 \\ \pm \\ 105 \\ \pm \\ 93 \\ 92 \\ 91 \\ 89 \\ 88 \\ \end{array}$
2-Dwain Christians 3- Emerson DeLucia 4- Tom Havens 5- Jay Icaza 6- Kent Kappen 7- Dan Davidson 8- Jon Mitzunaga 9- Lewis Isbell 10-Jim Brodie 11-Aaron Foster 12-Keith Schafer 13-Matt Henderson 14-Paul Tumason 15-Bart Stafford 16-Greg Yap 17-Charles Copenha 18-Kyle Hand	1978 sen 1980 1979 1979 1982 1987 1978 1989 1982 1979 1987 1978 1989 1989 1989 1980 1988 sver 1979	$ \begin{array}{c} 132 \neq \\ 107 \neq \\ 102 \\ 95 \\ 95 \\ 94 \\ 92 \\ 84 \\ 84 \\ 83 \\ 82 \\ 77 \\ 76 \\ 75 \\ 71 \\ \end{array} $	1- 2- 3- 4- 5- 6- 7- 8- 9- 10- 11- 12- 13- 14- 15- 16- 17- 18-	 Andy Sythe Matt Hazle Jason Isaac Jim Suits Kevin Caruth Peter Carter Keith Deisner Brian Bergstrom Tom Rocchio John Bastiani Peter Cifelli Jarod Pagan Jim Suits Craig McCormick Dan McGilvray Barrett Truluck Kale Wedemeyer Jon Mann 	1980 1993 1992 1991 1981 1984 1986 1980 1981 1992 1993 1993 1993 1990 1987 1994 1984 1986 1980	$\begin{array}{c} 152 \neq \\ 142 \pm \\ 131 \\ 123 \\ 117 \\ 112 \\ 110 \\ 4 \\ 5 \\ 5 \\ 92 \\ 91 \\ 92 \\ 91 \\ 92 \\ 91 \\ 88 \\ 81 \\ 81 \\ \end{array}$
2-Dwain Christians 3- Emerson DeLucia 4- Tom Havens 5- Jay Icaza 6- Kent Kappen 7- Dan Davidson 8- Jon Mitzunaga 9- Lewis Isbell 10-Jim Brodie 11-Aaron Foster 12-Keith Schafer 13-Matt Henderson 14-Paul Tumason 15-Bart Stafford 16-Greg Yap 17-Charles Copenha 18-Kyle Hand 19-Jeff Butler	1978 sen 1980 1979 1979 1982 1987 1978 1987 1978 1987 1978 1987 1978 1989 1989	$\begin{array}{c} 132 \neq \\ 107 \neq \\ 102 \\ 95 \\ 95 \\ 94 \\ 92 \\ 84 \\ 83 \\ 82 \\ 797 \\ 765 \\ 77 \\ 75 \\ 71 \\ 70 \\ \end{array}$	1- 2- 3- 4- 5- 6- 7- 8- 9- 10- 11- 12- 13- 14- 15- 16- 17- 18- 19-	 Andy Sythe Matt Hazle Jason Isaac Jim Suits Kevin Caruth Peter Carter Keith Deisner Brian Bergstrom Tom Rocchio John Bastiani Peter Cifelli Jarod Pagan Jim Suits Craig McCormick Dan McGilvray Barrett Truluck Kale Wedemeyer Jon Mann Ray Stafford 	1980 1993 1992 1991 1981 1984 1986 1980 1981 1993 1993 1993 1990 1987 1994 1984 1986 1980 1978	$\begin{array}{c} 152 \neq \\ 142 \pm \\ 131 \\ 1231 \\ 117 \\ 112 \\ 110 \\ \pm \\ 106 \\ \pm \\ 94 \\ 932 \\ 91 \\ 899 \\ 881 \\ 98 \\ 814 \\ 78 \end{array}$
2-Dwain Christians 3- Emerson DeLucia 4- Tom Havens 5- Jay Icaza 6- Kent Kappen 7- Dan Davidson 8- Jon Mitzunaga 9- Lewis Isbell 10-Jim Brodie 11-Aaron Foster 12-Keith Schafer 13-Matt Henderson 14-Paul Tumason 15-Bart Stafford 16-Greg Yap 17-Charles Copenha 18-Kyle Hand 19-Jeff Butler 20-Kevin Houg	1978 sen 1980 1979 1979 1982 1987 1978 1989 1982 1979 1987 1978 1989 1989 1989 1980 1988 1980 1988 1988	$\begin{array}{c} 132 \\ 107 \\ 102 \\ 95 \\ 94 \\ 92 \\ 844 \\ 832 \\ 777 \\ 755 \\ 770 \\ 771 \\ 59 \\ 69 \\ \end{array}$	1- 2- 3- 4- 5- 6- 7- 8- 9- 10- 11- 12- 13- 14- 15- 16- 17- 18- 19- 20-	 Andy Sythe Matt Hazle Jason Isaac Jim Suits Kevin Caruth Peter Carter Keith Deisner Brian Bergstrom Tom Rocchio John Bastiani Peter Cifelli Jarod Pagan Jim Suits Craig McCormick Dan McGilvray Barrett Truluck Kale Wedemeyer Jon Mann Ray Stafford Kale Wedemeyer 	1980 1993 1992 1991 1981 1984 1986 1980 1981 1993 1993 1993 1990 1987 1994 1984 1984 1986 1980 1978 1985	$\begin{array}{cccccccccccccccccccccccccccccccccccc$
2-Dwain Christians 3- Emerson DeLucia 4- Tom Havens 5- Jay Icaza 6- Kent Kappen 7- Dan Davidson 8- Jon Mitzunaga 9- Lewis Isbell 10-Jim Brodie 11-Aaron Foster 12-Keith Schafer 13-Matt Henderson 14-Paul Tumason 15-Bart Stafford 16-Greg Yap 17-Charles Copenha 18-Kyle Hand 19-Jeff Butler	1978 sen 1980 1979 1979 1982 1987 1978 1987 1978 1987 1978 1987 1978 1989 1989	$\begin{array}{c} 132 \neq \\ 107 \neq \\ 102 \\ 95 \\ 95 \\ 94 \\ 92 \\ 84 \\ 83 \\ 82 \\ 797 \\ 765 \\ 77 \\ 75 \\ 71 \\ 70 \\ \end{array}$	1- 2- 3- 4- 5- 6- 7- 8- 9- 10- 11- 12- 13- 14- 15- 16- 17- 18- 19- 20-	 Andy Sythe Matt Hazle Jason Isaac Jim Suits Kevin Caruth Peter Carter Keith Deisner Brian Bergstrom Tom Rocchio John Bastiani Peter Cifelli Jarod Pagan Jim Suits Craig McCormick Dan McGilvray Barrett Truluck Kale Wedemeyer Jon Mann Ray Stafford 	1980 1993 1992 1991 1981 1984 1986 1980 1981 1993 1993 1993 1990 1987 1994 1984 1986 1980 1978	$\begin{array}{c} 152 \neq \\ 142 \pm \\ 131 \\ 1231 \\ 117 \\ 112 \\ 110 \\ \pm \\ 106 \\ \pm \\ 94 \\ 932 \\ 91 \\ 899 \\ 881 \\ 98 \\ 814 \\ 78 \end{array}$

(Scoring is 5-3-1 for 1st-2nd-3rd in dual meets. Relays are 5-0 in dual meets. Invitationals, league, and CCS is 10-8-6-4-2-1 for 1st through 6th places, for individual events and relays).

Los Gatos Helm Field Records

VARSITY BOYS

100 Meters	Ato Bolden (Piedmont Hills)	10.4	1991
	Carl Montgomery (St.Fran)	10.4	1980
	Shon Lewis (Wilcox)	10.4	1992
	Tony Miller (Riordan)	10.59	1987
200 Meters	Tony Miller (Riordan)	21.1	1987
400 Meters	Calvin Harrison (N.Salinas)	46.32	1993
800 Meters	Dan Sikiric (Leland)	1:51.77	1996
Mile	Paul Cox (Los Gatos)	4:13.4	1981
2 Mile	Mike McCollum (Palo Alto)	9:01.8	1981
400 Relay	Mt. Pleasant	41.15	1992
Mile Relay	Independence	3:19.89	1991
110 Hurdles	Eric Montgomery (Independence)	13.7	1983
	Isaac Carson (Jefferson)	13.96	1991
330y Hurdles	John Montgomery (Independence)	37.75	1988
Pole Vault	Scott Slover (Leland)	16'7"	1993
Triple Jump	Alfonzo Davis (Fairchild)	49 ' 3 눈''	1982
Long Jump	Paul Bradford (Carlmont)	23'10"	1992
High Jump	Shot Put (Bret Mannon)	63'11'*"	1972
Discus	John Wirtz (Leland)	199'0"	1988

VARSITY GIRLS

100 Meters	Damesha Craig (St.Francis)	11.3	1996
200 Meters	Annette Coleman (Carlmont)	24.17	1989
400 Meters	Brenda Brewer (Hillsdale)	55.6	1986
800 Meters	Kristen Dowell (Santa Teresa)	2:09.4	1983
Mile	Cory Schubert (Del Mar)	4:51.1	1983
2 Mile	Cory Schubert (Del Mar)	10:11.3	1983
400 Relay	St. Francis	47.82	1986
Mile Relay	St. Francis	3:54.29	1986
100 Hurdles	Jennifer Odom (Independence)	13.88	1986
330y Hurdles	Leslie Maxie (Mills)	42.9	1985
	Effie Daetz (Leigh)	42.90	1987
Long Jump	Wendy Brown (Woodside)	19'11'4"	1984
High Jump	Beth Vidakowitz (St.Francis)	5'9"	1985
	Chi Johnson (M-A)	5'9"	1990
Triple Jump	Wendy Brown (Woodside)	42'11"	1984
Shot Put	Tina Etuale (Jefferson)	47'6'	1995
Discus	Cindy Durshlag (San Carlos)	149'2"	1982
Pole Vault	Breanna Haut (Harbor)	9'6"	1995
	Rosada Martin (Soquel)	9'6"	1996

SUPERIOR MARKS FORM ALL-COMER MEETS

VARSITY BOYS

100 Meters	Laynes (Oakland)	10.51	1989
200 Meters	Laynes (Oakland)	21.13	1989
Mile	Calvin Gaziano (Castro Valley)	4:08.8	1985
2 Mile	Calvin Gaziano (Castro Valley)	9:01.0	1985
Pole Vault	Scott Burns (Accalanes)	17'6"	1988
Long Jump	Prince (Logan)	24'0"	1989

VARSITY GIRLS

	Leslie Maxie (Mills)	40.8	1984
Mile	Cory Schubert (Del Mar)	4:50.5	1983
Long Jump	Wendy Brown (Woodside)	20'8"	1982

LOS GATOS FIELD RECORDS COLLEGE & OPEN DIVISIONS

MEN

	60 Yards	Bill Green	5.9	1985
	100 Meters	Ato Bolden	10.04	1994
	200 Meters	Ato Bolden	20.42	1994
	400 Meters	Andre Phillips	45.38	1988
	800 Meters	Rod Green	1:48.4	1987
	1.500 Meters	Andy Grifford	3:40.5	1982
	Mile	Tom Smith	3:59.2	1985
	2 Mile	Gary Bloom	8:41.6	1980
	5,000 Meters	John Moreno	13:54.5	1983
	10,000 Meters	Dan Gruber	29:56.4	
	65m Hurdles	Malcom Dixon	8.1	1984
	110 Hurdles	Duffy	13.7	1986
	330 Yard Hurldes		33") 36.6	1988
				1981
	400 Meter Hurdles			1984
	400 Relay	San Jose State		1985
	e maeulous hidden ins	Sacremento State		1993
	Mile Relay	Army	3:12.0	1984
	Shot Put	Greg Tafralis	72'1 "	1992
	Discus	Mike Bunsic	222'2"	1984
	35 lb. Weight	Gustafson	73'5 "	1988
	High Jump	Ruben Wallace	72' "	1984
	Long Jump	Mike McRae	26'7 "	1984
	Triple Jump	Tyler	53' "	1984
	Pole Vault	Tom Hintnaus	18'8"	1985
I	WOMEN			
	60 Yards	Wandy, Provin	6.9	1005
	60 Iarus	Wendy Brown	6.9	1985
	100 Meters	Linda Turing Linda Turing		1991
			11.6	1991
	200 Meters	Alice Brown	23.01	1988
	400 Meters	June Griffith	52.7	1984
	800 Meters	Robin Campbell	2:00.0	1984
	1,500 Meters	Patti Sue Plummer		1992
	Mile	Ceci St. Geme	4:33.2	1991
	3,000 Meters	Ceci St. Geme	9:05.2	1991
	2 Mile	Patti Sue Plummer		1985
	5,000 Meters	Nancy Ditz	16:08.0	1985
	10,000 Meters	Nancy Ditz	33:39.0	1989
	60 Meter Hurdles	Hypolite (Canada)	7.98	1988
	110 Meter Hurdles	Glynis Nunn	13.11	1984
	330 Yard Hurdles	Leslie Maxie	40.8	1989
	400 Meter Hurdles	Leslie Maxie	56.50	1988
	400 Relay	Whiz TC	48.64	1986
		g-Walker-Demorest-M		1983
	Shot Put	Pam Dukes	57'11"	1992
	Discus	Carol Cady	201'6"	1982
	High Jump	Klough	6'3"	1988
	Long Jump	Edwards	21'6 "	1993
	Triple Jump	Wendy Brown	42'11"	1984

WHAT MAKES A CHAMPION !

- 1 One has to want to be a champion. He or she has to want it with a deep-down driving ambition that will take him or her to the top despite a million obstacles that may get in the way. This doesn't mean the wish to win--we all wish to win--this means the will to win, the will to overcome handicaps of any kind. There are too many people in the world who could be champions, except they don't want it badly enough. Psychologists tell us that within all of us there are little gremlins who tell us to be satisfied with second, third, or fourth place, or be satisfied to make the team or appear in the team picture. They call this a willingness to fail. Don't listen to these gremlins, what is needed is an attitude that makes winning or excelling a habit. A coach can always expect the following from a group of beginners before their first season: "Coach, it's too hot today," "It's too cold," "I don't feel well," or "Could I be excused today?" Remember, a champion lets nothing bother him. Even when the athlete does not win his event, but performed to his total capacity regardless of the conditions, he is a champion. So, the first requisite for becoming a champion is to want to be a champion.
- 2 The second requisite is to set high goals. The psychological aid of having high goals always produces good results. To commit yourself to improve and to strive to set personal records in every big meet.
- 3 The third requisite is to have the ability to call on the tremendous hidden reserves we all have but don't realize. A champion has the ability to get keyed up, get his adrenalin to do the job at hand. A champion has the ability to get his adrenalin up and perform to his potential and beyond; to rise to the occasion when it's time. To compete to the best of your ability under all circumstances.
- 4 The fourth requisite of a champion is he/she must have a very positive, aggressive attitude toward the outcome of the performance. The athlete has to be very confident that he/she can do it--in advance of the effort. There is no room in the mind for fears, anxieties, doubts, worries or self-criticism. The champion will still get nervous to do well, it is part of getting keyed up, but there can not be any second guessing for what is expected of yourself to perform. It is a matter of realizing all the time the athlete put in, in order to get the opportunity to excel.
- 5 The fifth requisite for being a champion is to know winning, excelling, and improvement is largely in the mind. The positive attitude toward each action performed.
- 6 Like morale, the test of courage is defeat, not victory. One doesn't deserve to be called a champion until he gets up off the floor and comes from behind to win. The sixth requisite of a champion is courage.
- 7 The ability to concentrate is the seventh requisite of a champion. To concentrate means to focus all ones faculties on the job at hand. The only thoughts in the mind is the competition, tactics, and the goal.
- 8 The eighth requisite is coach-ability. Champions take advice, are eager to learn, strive for knowledge about their event, and are easy to coach. A champion listens to coaching, accepts new ideas, and likes to workout with others.
- 9 Most champions are great team athletes. They are leader, yet humble. They go out of their way to say nice things about their teammates to help them on their way to success. They are unselfish. This is the ninth requisite for becoming a champion.
- 10 The tenth requisite for being a champion is to be a competitor. A champion realizes what he/she is training for, therefore looks forward to competition. The tougher the competition, the better. It is the best way to produce, improve, and to succeed under these conditions.
- 11 The last requisite for being a champion is the ability to relax under major competition. The real champion is the one who can stay relaxed under any and all conditions. Being in control of yourself with your goal in mind. The athlete should be coolly confident before competition and performs with a smooth, relaxed manner that looks fluent during competition. One must fully concentrate on only oneself and no one else.

DEVELOPING CONFIDENCE

Confidence is the key to maximum performance in any endeavor. Everyone strives for the ability to perform in a relaxed, skillful and uninhibited manner. Confidence is merely the ability to limit nervousness, adrenalin, self-doubts and distractions to managable levels, thus allowing for a maximum performance.

There are several factors that work together to build mental security. Basically, it comes down to 2 questions: Have I done everything possible to prepare myself? Have I prepared correctly with 100% effort? These questions must be asked constantly, not just the day of the competition, but weeks and months in advance. If you can say yes to both questions, you have taken a big step toward performing with confidence.

- * 1. A sound training program is vital to top performance. If proper conditioning & technique isn't learned in training, it won't appear in competition. A consistent properly designed training program, peaking you for big competition is a major factor to establish competitive confidence.
- * 2. Competitive experience teaches you what to expect in meet conditions. It helps to know that even though nervousness can be unbearable before the meet starts, it immediately drops to a tolerable level after the action begins. Know this, then the tensions & self-doubts won't be so fearful. Everyone learns these lessons at their own pace through experience.
- * 3. Visualization and confidence go hand in hand. The greater the clarity with which you can visualize your performance, the greater your confidence and chances of success will be. Run the race or perform the event in your mind beforehand over and over. Know what to expect and see it happen. Cover all possibilities! Analyze the upcoming effort, see the track, the crowd, experience as much as possible in your mind's eye. Use this tool regularly to improve your performance.
- * 4. Make a time schedule for the day of competition. Know exactly when you'll get out of bed, what to eat, pack your bag, travel to the site, and when to start warm-ups. The important thing is to plan ahead so you are not rushed.
- * 5. Concentrate only on your performance. Don't worry about things out of your control. The weather, the crowd, the delays are all potential distractions. Concentration turns them into meaningless events outside your control and concern. You are ready to compete & nothing else matters.
- your control <u>and</u> concern. You are ready to compete & nothing else matters. * 6. Be calm and relaxed. All athletic performances is characterized by relaxation. There is no wasted energy. Tension and distractions are greatly reduced, allowing increased concentration. Practicing relaxation techniques as part of daily routine helps overcome the stress of training and prepares you for the competition.

Finally, you are ready for the competition to begin. You have trained well, your condident, your prepared, you know what to expect, there is nothing to worry about, everything is in its proper place. You are ready:

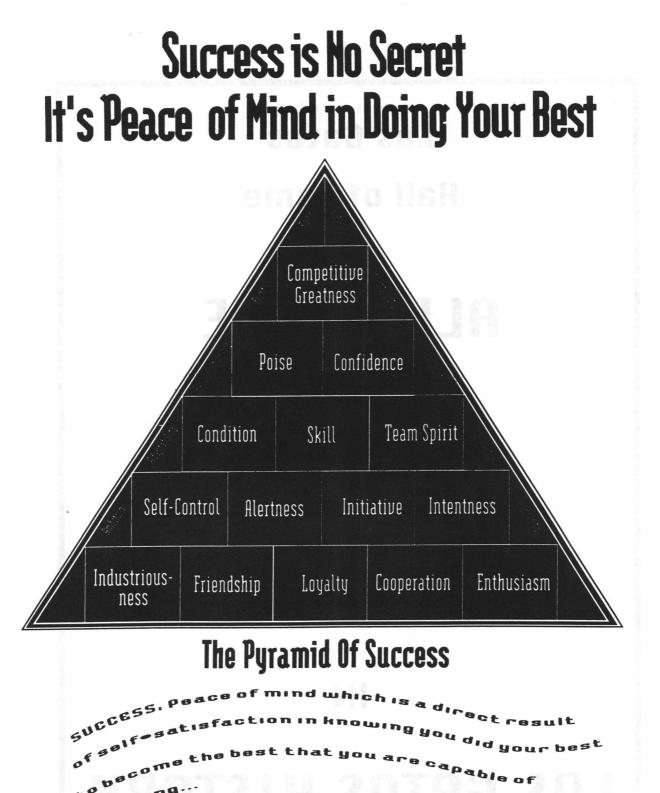
Now, enjoy the competition. If you were dedicated to prepare correctly, then there must be a basic love of the activity, of performing. Have fun, look forward to the meet. Anticipate the adrenalin and the challenge of the competition. The satisfaction of performing well is great. Increasing your awareness to enjoy what your doing will improve your performance.

In conclusion, successful preparation is the major factor in reducing fears and doubts. When you know you are ready, it's easier to relax and enjoy competing. You will appreciate other great performances as well. The combination of preparation, relaxation, and enjoyment yields maximum results which builds confidence. Nothing creates success like success.

10 WAYS TO PEAK PERFORMANCE


- 10. PREPARATION Planning your training throughout the season. Being consistent and following through staying on the training pattern. Proper diet, proper rest and sleep, weight training, etc.
- 9. DESIRE Wanting to be the best you can be. Wanting to reach your potential. Wanting to excel. Having a strong drive with a purpose.
- 8. GOALS Setting long term goal (what you want to accomplish in years to come). Setting short term goals that are seasonal. Race goals (following a certain strategy or setting P.R.'s)
- 7. VISION Seeing yourself actually doing the goal. Believing in yourself. Practicing it during your training.
- 6. DETERMINATION Pulls you through the tough times. When things are not going well, you pick yourself up to get back on the program. Always putting the goals first before getting down. Stay strong.
- 5. PLANNING Study the races. Know your weaknesses and your strengths. Plan each race with a purpose. Have different stages of the races in mind, knowing what to expect and what to do (making a move at a certain time in a race for example, running your your own race).
- 4. FOCUS Make running a priority. Don't let anything get in your way that can alter your goals, desire, & vision.
- 3. DISCIPLINE Keeping the pattern of a structured daily routine. Accepting the pain, embrace the pain or deal with the pain positively.
- 2. CONFIDENCE Understanding oneself. Being able to adjust while staying on course. Identifying positive things. Have a good athlete/coach understanding of one another to grow stronger toward competition. Believing in oneself toward accomplishment in competition.
- COURAGE #1 priority !!! Taking a risk to go somewhere you have never been before. Not to be afraid, confront fear. Don't hold back when it is time to put forth a top effort. Having nothing to lose attitude.

by Meredith Rainey America's #1 800 Runner



Many factors contribute to the strength of the Pyramid of Success, but the pinnacle, is competitive greatness. "Be at your best when your best is needed," and you will achieve success. "Do not feel that you are out there to beat somebody else. You should be out there to be the best you could be, by striving to continually improve oneself. No one, absolutely no one, can do better than that." But if you will climb that Pyramid of Success, "You have control of that, and no one else has."

victory is in the effort.



(Times in hundreths are converted hand times from accutrack) (Times in tenths are actual hand times)

(y = the race was run in yards and converted to meters)

(r = has a faster time in a relay split)

- (* = CCS Champion)
- (c = converted time, 1600 to Mile or 3200 to 2 Mile)

100 METERS

1.	Jason Isaac	1994	10.47	
2.	Kale Wedemeyer	1988	10.70	
з.	Bill Fairband	1963	10.7	(9.8y)
4.	Josh Ullrich	1987	10.80	
4.	Steve Neubauer	1980	10.8	
4.	Sandy Atwood	1963	10.8	(9.9y)
4.	Bob Brennen	1964	10.8	(9.9y)
8.	Craig Conley	1995	10.84	standsting
9.	Emerson DeLucia	1980	10.9	
9.	John Comeau	1976	10.9	(10.0y)
				is Wedensyer

(Holden Smith 1975 9.6y = 10.5 in AAU meet, not for Los Gatos HS)

GIRLS 100 METERS

1.	Kim Hay	1994	11.96	*
2.	Deirdra Donahue	1980	12.0	
З.	Stephanie Chavez	1995	12.03	*
4.	Lezli Jensen	1987	12.1	
5.	Renee Sherwood	1981,83	12.3	
5.	Renee James	1979,82	12.3	
7.	Tiffany Hackett	1988	12.34	
8.	Ally Lombardi	1995	12.37	
9.	Rose Sczawinski	1995	12.4	
9.	Heidee Ruiz	1988	12.4	
9.	Julie Kane	1989	12.40	

200 METERS

1.	Jason Isaac	1994	21.28	
2.	Kale Wedemeyer	1987	21.85	
з.	Bill Fairband	1963	21.6	straight-away
4.	Craig Conley	1995	22.19	boostra Reisen
5.	Brad Knott	1979,80	22.3	(22.4y)
6.	Dave Langlois	1978	22.3	(22.4y)
7.	Steve Neubauer	1980	22.4	(22.5y)
8.	Josh Ullrich	1987	22.45	6 - K.R. Ray 198
9.	Tom Havens	1981	22.5	(22.6y)
9.	Pat Weinert	1964	22.5	(22.6y)

(Ken Stryker 1955 22.4y straight-away = .5 added on turn)

GIRLS 200 METERS

1.	Stephanie Chavez	1995	24.64	*) codeal
2.	Ally Lombardi	1995	25.00	
2.	Deirdra Donahue	1980	25.0	(25.1y)
4.	Kim Hay	1994	25.19	
5.	Rose Sczawinski	1995	25.26	
6.	Tiffany Hackett	1990	25.39	
7.	Renee James	1982	25.4	(25.5y)
8.	Lezli Jensen	1987	25.55	
9.	Renee Sherwood	1982,83	25.6	(25.6y)
10	Lora Weinberg	1990	25.75	

400 METERS

1.	Peter Cifelli	1995	49.16	(48.4r)
2.	Eric Wendling	1986	49.23	
з.	Greg Yap	1991	49.51	
4.	Jason Isaac	1994	49.80	(48.1r)
5.	Kale Wedemeyer	1987	49.84	
6.	Brad Knott	1980	49.9	(50.0y)
7.	Joe Sordi	1983	50.2	(49.6r)
8.	Bob Smith	1973	50.2	
9.	Tom Havens	1981	50.4	(50.1r)
10.	Jim Vaughan	1972	50.4	

(OTHER NOTEABLE RELAY SPLITS FASTER THAN 50.4 - Beebe Rutledge 1996 48.6r); Tom Newman 1996 49.2r; Preban Sperling 1985 49.9r); Nick Green 1991 49.9r); Bart Stafford 1984 50.0r)

GIRLS 400 METERS

1.	Lezli Jensen	1987	56.16	(55.0r)
2.	Rose Sczawinski	1996	56.59	
З.	Ally Lombardi	1994	58.07	(57.6r)
4.	Lora Weinberg	1990	58.10	(57.3r)
5.	Genevieve Farnady	1988	58.69	
6.	Tina Farnady	1991	58.73	(58.6r)
7.	Laura Henry	1984	58.8	(57.9r)
8.	Karrie Rexford	1986	58.90	(58.8r)
9.	Stacy Kuehnis	1984	59.3	(57.5r)
9.	Renee Sherwood	1983	59.3	(58.2r)
9.	Kim Veeder	1993	59.33	(57.8r)

(OTHER NOTEABLE RELAY SPLITS FASTER THAN 59.3 - Stephanie Chavez 1996 56.6; Kim Hay 1992 58.7r; Tiffany Hackett 1988 58.8r; Lina Biber-Ferro 1996 59.2r)

800 METERS

Beebe Rutledge	1996	1:51.59	
Scott Oliver	1980	1:53.6	*
Tom Newman	1996	1:53.97	
Bob Chambers	1944	1:54.1	*
Eric Wendling	1987	1:54.6	
Nick Green	1991	1:54.94	*
Matt Tielemans	1960	1:55.8	
	1987	1:56.3	
Steve Britton	1981	1:56.7	
Gary Yokota	1983	1:56.9	
	Scott Oliver Tom Newman	Scott Oliver1980Tom Newman1996Bob Chambers1944Eric Wendling1987Nick Green1991Matt Tielemans1960Kevin Baiko1987Steve Britton1981	Scott Oliver19801:53.6Tom Newman19961:53.97Bob Chambers19441:54.1Eric Wendling19871:54.6Nick Green19911:54.94Matt Tielemans19601:55.8Kevin Baiko19871:56.3Steve Britton19811:56.7

(NOTEABLE RELAY SPLIT FASTER THAN 1:56.9 - Scott LaForce 1986 1:56.5r) (HONORABLE MENTION- Jon Mann 1980 1:57.0 as a Frosh, then moved to Boston and ran 1:49.5 in 1983)

GIRLS 800 METERS

1.	Laura Henry	1984	2:14.7	
2.	Lina Biber-Ferro	1996	2:15.15	*
з.	Ally Lombardi	1996	2:15.53	
4.	Therese Fisher	1982	2:16.9	
4.	Genevieve Farnady	1988	2:16.9	
6.	Meg Veeder	1991	2:17.1	*
7.	Gail Parker	1981	2:17.6	
8.	Miranda Middlecoff	1992	2:19.6	
9.	Debbie Morris	1980	2:19.9	
10.	Amy Flynn	1987	2:20.2	
10.	Tina Farnady	1991	2:20.2	

MILE

1.	Paul Cox	1981	4:13.4	
2.	Scott LaForce	1987	4:15.2c	(3:55.9 - 1500)
з.	Brian Bergstrom	1981	4:18.1	
4.	Tom Tatum	1974	4:19.6	
5.	Beebe Rutledge	1996	4:21.2c	
6.	Pat Moreton	1978	4:22.0	
7.	Jim Mellema	1981	4:23.0	
8.	Chris Castro	1976	4:24.8	
8.	Pete Franusich	1969	4:24.8	
10.	Tom Newman	1996	4:24.9c	

(Frosh Record-Peter Carter 1994 4:26.4c) (Eric Wendling 1986 4:02.0 1500=4:20 Mile) (c = 1.5 was added to 1600 to equal a Mile)

GIRLS MILE

1.	Debbie Morris	1981	5:05.2	
2.	Therese Fisher	1982	5:07.7c	
з.	Miranda Middlecoff	1992	5:08.2	
4.	Monica Daley	1986	5:13.5c	(4:47.9 - 1500)
5.	Holly Malander	1993	5:15.6c	
6.	Cathy Landers	1993	5:18.1c	
7.	Laura Henry	1984	5:19.8	(4:47.0-1500)
8.	Nan Hicks	1979	5:20.9	
9.	Heather Graesch	1990	5:21.9	
10.	Meg Veeder	1994	5:23.8	

(Genevieve Farnady 1988 4:59.1 1500 = 5:21.1 Mile) (Darcy Parker 1988 5:20.7cr)

(Valerie Eberly ran a 5:00.3-Mile and 4:38.1-1500 in 1973 before CCS Girls track officially started. She competed for the San Jose Cindergals Club, not for Los Gatos H.S., in AAU competition.) (c = 1.6 was added to 1600 to equal Mile)

2 MILE

1.	Scott LaForce	1986	9:06.6c
2.	Paul Cox	1980	9:10.0
з.	Brain Bergstrom	1982	9:20.6
4.	Darryl Grimm	1981	9:28.3
5.	John Clark	1981	9:32.8
6.	Tom Tatum	1974	9:37.2
7.	Pat Moreton	1978	9:39.1
8.	Phil Cox	1987	9:39.8
9.	Eric Wendling	1984	9:41.5
10.	Brain Stannard	1993	9:43.0

(c = 3.2 was added to 3200 to equal 2 Mile)

GIRLS 2 MILE

1.	Miranda Middlecoff	1992	11:05.3c	*
2.	Therese Fisher	1982	11:14.2	
з.	Monica Daley	1984	11:16.9	(10:35.7-3000)
4.	Debbie Morris	1981	11:27.9	
5.	Sara Hartman	1986	11:29.3c	
6.	Stephanie Hartman	1986	11:35.4c	
7.	Laura Henry	1983	11:36.2	
8.	Jeanne Fishback	1996	11:36.3c	
9.	Holly Malander	1992	11:40.8c	
10.	Gail Parker	1980	11:41.0	

(Valerie Eberly's 1973 10:40.0 2-mile for the AAU Club San Jose Cindergals, was not for Los Gatos HS. CCS Girls track started in 1976) (c = 3.4 was added to 3200 to equal 2 Mile)

Los Gatos Hall of Fame

110 METER HIGH HURDLES

1. 2. 3. 4. 5. 6. 7. 7.	Mitch Mandich Tim Stafford Tom McGraw Jon Noble Greg Fry Johan Ahlin Ray Stafford Kevin Rankin Sean Daley	1966 1976 1981 1991 1989 1982 1981 1986 1979	14.3 14.4 14.7 14.75 14.80 14.9 15.0 15.00 15.1
9. 9. 9.	Sean Daley Dick Harding	1980 1979 1960	15.1 15.1 15.1

GIRLS 100 METER HURDLES (30")

1.	Stacy Kuehnis	1986	13.97*
2.	Heidee Ruiz	1988	14.65
з.	Kim Veeder	1992	14.84
4.	Kathi Maino	1979	14.9
5.	Kelly Cummins	1984	14.94
6.	Heidi Brink	1988	14.95
7.	Tina Tyrchan	1991	15.07
8.	Julie Kane	1988	15.43
9.	Ester Chin	1992	15.91
10.	Cristi Tumason	1992	16.31
10.	Michelle Spomer	1984	16.4

300 METER INTERMEDIATE HURDLES

1.	Greg Fry	1989	39.11
2.	Manual Austin	1996	39.20
З.	Joe Sordi	1983	39.40
4.	Craig McCormick	1989	39.44
5.	Jon Noble	1991	39.64
6.	Jarrod Pagan	1994	41.80
7.	Brett Althoff	1987	42.20
8.	Aaron Reed	1985	42.2
9.	Scott Capifoni	1985	42.4
10.	Dave Gross	1984	42.6

(Intermediate height started in 1983)

GIRLS 300 METER LOW HURDLES

1.	Stacy Kuehnis	1985	43.68 *
2.	Kim Veeder	1994	44.21 *
з.	Suzi Davis	1983	45.6
4.	Heidi Brink	1990	45.70
5.	Kelly Cummins	1984	47.1
6.	Kathi Maino	1981	47.9
7.	Julie Kane	1989	48.00
8.	Ester Chin	1992	49.14
9.	Gail Parker	1981	49.1
10.	Jackie Wirz	1994	49.24

100 METER HURDLES (33")

1.	Kim Veeder	1994	15.07
2.	Caroline Schloesser	1995	15.77
З.	Ester Chin	1994	16.16
4.	Tamra Livers	1994	16.39
	Jackie Wirz	1994	16.45
6.	Cristi Tumason	1993	17.43

(33" hurdles started in 1993)

330 YARD LOW HURDLES

1.	Joe Sordi and	1983	38.1
2.	Sean Daley	1979	38.6
з.	Ray Stafford	1980	39.1
4.	Johan Ahlin	1982	39.5
5.	Scott Oliver	1980	39.6
6.	Ed Comeau	1979	39.8
7.	Rob Comeau	1976	39.9
8.	Tim Stafford	1976	40.0
9.	Charles Copenhavor	1980	40.0
10.	Hal Carroll	1974	41.2

LONG JUMP

1. 2. 3. 4. 5. 6. 8. 9. 10.	Bret Woods Andy Sythe Max Sparrer Manny Dias John Bastiani Greg Pond Vince Pluckebaum Bil Winkleman Nathan Saso Ted Abe	1977 1982 1962 1994 1994 1977 1970 1966 1995 1957	23'10 1/2" 22' 9 3/4" 22' 8 1/4" 22' 3 1/2" 22' 1 3/4" 22' 1 1/4" 22' 1 1/4" 22' 0 1/2" 21'10 1/4" 21' 8"	
	GIRLS LONG JUMP			
1. 2. 3. 4. 5. 6. 7. 8. 9. 10.	Lezli Jensen Heidi Ruiz Suza Patteri Tamra Livers Tina Trychan Caroline Schloesser LeAnne Sera Debbie McKenzie Rose Sczawinski Imma Oosterkamp	1987 1988 1986 1994 1991 1995 1981 1981 1994 1989	19' 2" 18' 9" 18' 3 1/2" 17'11 1/2" 17' 9 3/4" 17' 9" 17' 7" 17' 4" 17' 0 1/2" 16'11 1/2"	
	HIGH JUMP			
1. 2. 3. 4. 4. 7. 8. 8. 8.	Bret Woods Kevin Houg Erik Bekkers Tom Rocchio 1 Devin Matlock Pete Stoefen Jim Gee Barrett Truluck Eric Derylo Chris Griffith	1977 1983 1992 982,83 1975 1964 1963 1986 1993 1994	6' 7" 6' 5" 6' 4 1/2" 6' 4" 6' 4" 6' 4" 6' 3" 6' 2" 6' 2" 6' 2"	
	GIRLS HIGH JUMP			
1. 2. 3. 5. 6. 8. 9.	Lezli Jensen Maike DeRiese	1993 1984 1992 1991 982,83 1984 1989 986,87 1979 1995	5' 7" 5' 6" 5' 5" 5' 5" 5' 4" 5' 4" 5' 4" 5' 2" * 5' 2" *	
10-	ndu Gandhave 1072 540	5 C C C C C C C C C C C C C C C C C C C	ANL competit	ion not for log

(Cindy Sandberg 1973 5'8" was in AAU competition, not for Los Gatos H.S., CCS Girls track started in 1976)

Los Gatos Hall of Fame ALL-TIME TOP TIMES

TRIPLE JUMP

10.	Seth Jannofsky Bill Fowler Barrett Truluck	1995 1956 1977 1976 1974 1964 1984 1974 1979 1969 1975	47' 5 3/4" 44' 8" 44' 4" 44' 3 1/4" 44' 3 1/4" 44' 0 1/4" 44' 0" 43'11" 43'10" 43' 6" 43' 6"	
	GIRLS TRIPLE JUMP			
5. 6. 7. 8. 9.	Lezli Jensen Kim Veeder Suza Patteri Imma Oosterkamp Jackie Wirz Debbie McKenzie Maike DeRiese Lisa Nanez Jamie Ruiz Holly Malander	1986 1992 1986 1989 1994 1982 1989 1992 1991 1992	37' 5" 36' 3 3/4" 36' 0 1/2" 35' 9" 35' 4" 34'11 1/2" 34' 7" 34' 5 1/2" 33' 2" 32' 7 1/2"	
	SHOT PUT (12 1b	.)		
8. 9.	Bret Mannon Bob Brannen Gary Bersano Cline Armstrong Ryan Marcos Bill Erb Dave Palaniuk Mike Gaurino Rick Bergman Vince Pluckebaum	1972 1964 1974 1954 1993 1968 1985 1983 1967 1970	63'11 1/2" 63' 9" 61' 2" 54' 9" 53' 5" 53' 4" 53' 3" 52' 7 1/2" 51' 7" 50' 5"	* (8 * (8 * 1) * 1) * 1) * 1) * 1) * 1) * 1) * 1)
	F/S SHOT PUT (10	lb.)		
1.	Gary Bersano	1973	63' 3"	

1.	Gary Bersano	19/3	63. 3.
2.	Bret Mannon	1970	57' 5"
з.	Burt Prentice	1988	51' 3"
4.	Dan McGilvray	1994	50' 1"
5.	Darren Pugh	1991	
6.	Dave Palaniuk	1983	49' 4"
7.	Matt Hazle	1993	48' 8"
8.	Ryan Marcos	1991	47' 4 1/2"
9.	Jeff DeGrande	1988	46' 8"
10.	Glenn Barry	1,986	46' 3"
	(pending mark Bob	Brannen	1962 ?)

Los Gatos Hall of Fame ALL-TIME TOP TIMES

GIRLS SHOT PUT

1. 2. 3. 4. 5. 6. 7. 8. 9. 10.	Heidee Ruiz Amy Shore Diane Oswalt Caroline Schloesser Kathi Lakin Nina Sauer Shannon Sullivan Maike DeRiese Joanne Wolf Becky Slaght	1988 1981 1981 1995 1983 1985 1995 1989 1979	44' 9" * 39' 8" 39' 4 1/4" 36' 6 3/4" 35' 5 1/2" 34' 2" 33' 9" 33' 4" 32' 9 1/2" 32' 8 1/2"
	DISCUS		
1. 2. 3. 4. 5. 6. 7. 8. 9. 10.	Gary Bersano Bret Mannon Bob Brannen Travis Rodgers Steve Mallery Greg Retzer Tom McGraw Matt Hazle Eric Johnson Dan McGilvray	1974 1972 1964 1992 1979 1982 1981 1995 1972 1995	181'10" * 180' 1" 174' 0" 162' 2" 160' 4" 159'10" 158' 7" 158' 3" 157' 8" 156' 2"
	GIRLS DISCUS		
1. 2. 3. 4. 5. 6. 7. 8. 9. 10.	Heidee Ruiz Diane Oswalt Dawn Talley Kathi Lakin Alexis Feldman Shannon Sullivan Amy Shore Joanne Wolf Karen Smeltzer Laurie McCowan	1988 1981 1991 1982 1989 1995 1980 1980 1979 1984	145' 7" 143' 4" 116' 9" 115' 6" 114' 9" 110'10" 110' 2" 109' 3" 102' 1" 102' 0"
	POLE VAULT		
1. 2. 3. 4. 6. 6. 9. 10.	Brandon Vance Ivar Moen Kevin Rankin Pat Parker Andy Sythe Tom McGraw Rich Nemeth Bill Cotton Kent Kappen Tom Shuler	1993 1984 1986 1984 1982 1980,81 1979 1979 1989 1975	16' 3" 16' 2" * 16' 0" * 15' 0" 15' 0" 14' 6" 14' 6" 14' 4" 14' 0"

(Times in hundrenths are hand times converted from accutrack)
(Times in tenths are official hand times)
(y = the race was run in yards, then converted to meters)
(* = the fastest relay split in Los Gatos History)
(** = CCS Champions)

VARSITY BOYS 400 RELAY (4 x 100)

1.	Sorich-Isaac-Cifelli-Conley	1994	41.98	
2.	Sorich-Saso-Cifelli-Conley	1995	42.67	
з.	Nuebauer-DeLucia-Butler-Knott	1980	42.92	
4.	Ullrich-R.McCormick-Field-Wedemeyer	1987	42.96	
5.	Bastiani-Isaac-Shaw-Conley	1993	43.29	
6.	C.McCormick-Field-Magee-Wedemeyer	1988	43.46	
7.	McCormick-Ullrich-Dadgar-Wedemeyer	1986	43.48	
8.	O'Regan-Daley-Schell-Langlois	1978	43.5	(43.7y)
9.	E.Comeau-Butler-Fredricks-Knott	1979	43.7	(43.9y)
10.	Isaac-Maday-Anderson-Hedgpeth	1992	43.9	
	(1-55.6)	11-56.73	CE 20.	
GIR	LS 400 RELAY (4 x 100)			
1.	Lombardi-Chavez-Lumby-Sczawinski	1996	48.19	
2.	Lombardi-Hay-Morton-K.Veeder	1993	48.48	**
з.	Lombardi-Hay-Lumby-K.Veeder	1994	48.50	
4.	Rexford-Jensen-Kuehnis-Ruiz	1986	48.67	
5.	Sera-James-Sherwood-Donahue	1981	48.7	
6.	Weinberg-Campbell-Brink-Hackett	1990	49.79	
7.	Weinberg-McCoy-Hay-T.Farnady	1992	48.91	
8.	Sczawinski-Chavez-Lumby-Lombardi	1995	48.99	
9.	Rexford-Jensen-Kuehnis-Ruiz	1985	49.16	
10.	Rexford-Hackett-Ruiz-Jensen	1987	49.24	
10.	Sera-Maino-James-Donahue	1980	49.1	(49.4y)
				Mail and er-
VAR	SITY BOYS 1600 RELAY (4 x 400)			

1.	Conley-Jones-Rutledge-Cifelli	1995	3:18.65		
	(49.6) (50.2) (50.4) (48.4)				
2.	Conley-Jones-Cifelli-Isaac (*48.1)	1994	3:20.10		
З.	Conley-Austin-Newman-Rutledge	1996	3:20.35		
4.	Sperling-Lawrie-Reed-Wendling	1985	3:23.0	(3:24.2y)	
5.	Britton-Crompton-Oliver-Knott	1980	3:24.1	(3:25.3y)	
6.	Britton-Sythe-B.Stafford-Havens	1981	3:24.2	(3:25.4y)	
7.	Green-Fry-C.McCormick-Yap	1989	3:24.51	- April 1 etta -	
8.	Noble-Yap-Hamilton-Green	1991	3:25.1		
9.	Yokota-B.Stafford-Kimball-Sordi	1983	3:25.3	(3:26.5y)	
10.	Lawrie-Reed-Moen-Wendling	1984	3:25.4	(3:26.6y)	
11.	Ullrich-Dadgar-Field-R.McCormick	1987	3:26.45	-1 i so t -3	

GIRLS 1600 RELAY (4 x 400)

1.	Lombardi-Biber/Ferro-Chavez-Sczawinski	1996	3:51.84	
	(57.6) (59.2) (56.6) (58.1)			
2.	Kuehnis-Jensen-Sherwood-Henry	1984	3:54.93	
з.	Jensen-Ruiz-Rexford-Kuehnis	1986	3:55.29	
4.	Chavez-Biber/Ferro-Lombardi-Sczawinski	1995	3:55.65	
5.	Brink-Hackett-Weinberg-G.Farnady	1990	3:56.00	
6.	Jensen-Ruiz-Rexford-Kuehnis	1985	3:56.8	(3:58.2y)
7.	Lombardi-Lumby-Hay-K.Veeder	1994	3:57.9	
8.	Rexford-Hackett-Ruiz-Jensen (*55.0)	1987	3:58.10	**
9.	Hay-Weinberg-T.Farnady-K.Veeder	1991	3:58.6	
10.	Nanez-Hay-T.Farnady-K.Veeder	1992	3:58.89	
11.	Morton-Lombardi-Hay-K.Veeder	1993	3:58.95	0 * * 0

VARSITY BOYS 4 X 800 RELAY (2 MILE RELAY)

1.	Baiko-Hastings-LaForce-Wendlin		1986	7:51.99	State #1
	L:58.7) (2:00.3) (1:56.7) (1:55	.6)			
2.	Newman-Lipp-P.Carter-Rutledge		1996	8:00.2	
((1:57.5) (*1:53.7)				
з.	Bergstrom-Knott-Britton-Oliver		1980	8:02.1	(8:04.9y)
4.	Hanchey-Baiko-Metcalf-Backhous	e	1987	8:05.4	
5.	Sperling-Wendling-Barth-LaFord	e no be sV	1985	8:05.9	
6.	P.Carter-Abeln-Orrell-Rutledge		1994	8:06.0	
7.	Green-Gaskins-Metcalf-Blomquis	t sudano(1989	8:07.6	

GIRLS 4 X 800 RELAY (2 MILE RELAY)

1.	C.Landers-Middlecoff-Malander-M.Veeder	1992	9:29.44
	(2:24.9) (2:19.6) (2:23.7) (2:20.1)		
2.	Flynn-D.Parker-Roulo-G.Farnady(*2:18.9)	1988	9:32.76
з.	Malander-C.Landers-S.Landers-M.Veeder	1994	9:44.8
4.	Flynn-G.Farnady-Roulo-D.Parker (004 of 004)	1987	9:45.86
5.	Wyatt-Davis-Taylor-Henry	1983	9:46.3
6.	Lombardi(2:19.2)-LaPine-Fishback-BiberFerro	1996	9:47.6
7.	G.Parker-Stephens-Slivkoff-Morris	1981	9:50.8 (9:54.0y)

VARSITY BOYS DISTANCE MEDLEY (1320-400-800-Mile)

1.	Wendling-R.McCormick-Baiko-LaForce	1986	10:23.32	
	(3:11.4) (52.0) (1:59.3) (4:18.4)			
2.	Mellema-Havens-Bergstrom(*3:09.5)-Cox	1981	10:24.0	
З.	Wendling-Sperling-Barth-LaForce	1985	10:26.7	
4.	Newman(3:11.1)-Conley-Abeln-Rutledge	1996	10:34.5	
5.	P.Carter-Jones-Abeln-Rutledge	1994	10:41.3	
6.	Metcalf-Ovellette-Baiko-Cox	1987	10:50.9	
7.	Rucker-Green-Blomquist-Cribari	1989	10:55.4	

GIRLS DISTANCE MEDLEY (1320-400-800-Mile)

1.	Malander-T.Farnady-M.Veeder-Middlecoff (*3:56.0) (59.7) (2:28.9) (5:14.0)	1992	12:42.0
2.	Daley-Sherwood-Fisher-Henry	1984	12:48.0
ã.	G.Parker-Huddleston-Stephens-Morris	1981	12:50.9
4.	C.Landers-Morton-M.Veeder-Malander	1994	12:57.3
5.	Roulo-Brink-Meinhardt-Kalomiros	1988	13:09.8
6.	Graff-Greasch-Chang-Kalomiros	1990	13:13.6
0. 7.	LaPine-Lumby-Fishback-Biber/Ferro	1996	13:30.3
VARS	SITY BOYS 800 RELAY (4 × 200)		
1.	Ullrich-Field-Dadgar-R.McCormick (22.5) (22.9) (22.7) (22.4)	1987	1:31.21
2.	C.McCormick-Field-Magee-Wedemeyer (*21.7) 1988	1:32.49
3.	Sorich-Snyder-Jones-Bastiani	1994	1:33.4
4.	Ullrich-Rapport-Dadgar-R.McCormick	1986	1:33.60
5.	Isaac-Shaw-Anderson-Hedgpeth	1992	1:33.70
GIRI	LS 800 RELAY (4 x 200)		
1.	Sczawinski-Lumby-Lombardi-Chavez	1995	1:44.06
2.	Lombardi-Lumby-Sczawinski-Chavez (*24.8)	1996	1:44.7
3.	Weinberg-Campbell-G.Farnady-Hackett	1990	1:44.90
4.	Weinberg-Oosterkamp-Kane-Hackett	1989	1:44.91
5.	Hay-McCoy-Nanez-T.Farnady	1992	1:46.43
6.	Campbell-Etheridge-Kane-Hackett	1988	1:47.20
7.	Rexford-Jensen-Hackett-Ruiz	1987	1:47.4
VARS	SITY BOYS SPRINT MEDLEY (400-200-200-800	<u>)</u>	
1.	Knott-Neubauer-Butler-Oliver	1980	3:32.0
	(51.2) (22.7) (23.4) $(1:54.7)$		
2.		1986	3:34.7
з.		1991	3:35.7
GIRI	S SPRINT MEDLEY (400-200-200-800)		
1.	Kuehnis-Ruiz-Jensen-Daley	1986	4:17.1
1.	(59.9) (26.5) (25.5) (2:25.1)	2500	1.1/.1
2.		1989	4:18.7
2. 3.	그는 것 같은 것 같	1989	4:19.7
3. 4.		1992	4:20.3
4. 5.		1987	4:20.3
VARS	SITY BOYS 4 MILE RELAY (4 x MILE)		
1.	ne a recent se fi fai faire de la constituir de	1980	17:46.0
	4:29.8) (4:26.4) (4:33.9) (*4:15.9)	0.00	
2.	Baiko-Hastings-Wendling-LaForce	1986	17:52.1

3. Blomquist-Rucker-Metcalf-Cribari 1989 18:36.9

GIRLS 4 MILE RELAY (4 x Mile)

-			1.07.515.01
1.	D.Parker-Sa.Hartman-St.Hartman-Daley (5:30.6) (5:23.6) (5:28.0) (5:23.6)	1986	21:46.5
2.	C.Landers-Malander-M.Veeder-Middlecoff (*5:12.6)	1992	21:48.0
3. 4.	G.Farnady-Meinhardt-Flynn-D.Parker	1988	21:51.6 22:28.3
4. 5.	Flynn-Barnhart-Roulo-D.Parker Greasch-Amat-Musser-Kalomiras	1987 1989	22:28.3
F/S	BOYS 400 RELAY (4 X 100)		
1.	Wedemeyer-Field-Ullrich-Rapport	1985	44.3
2.	Lipp-Sorich-Robinson-Conley	1994	44.7
2.	Crawford-Havens-Moreton-DeLucia	1979	44.7
4.	E.Comeau-Knott-Crawford-A.Blaisdell	1978	45.0
5.	B.Stafford-Christensen-Plummer-DeLucia	1980	45.6
6.	Palmer-Upchurch-Tatsukawa-Lawrie	1983	45.7
7.	Haire-Ward-Kimball-K.Caruth	1981	45.8
8.	DeGruchy-Lawrie-S.Agnelli-Ward	1982	45.9
9.	Nunez-Warren-Gossen-D.Lombardi	1990	46.08
10.	Jamshahi-Henderson-G.Yap-Green	1989	46.37
F/S	BOYS 1600 RELAY (4 X 400)		
1.	Oliver-Herald-E.Comeau-Knott	1978	3:31.6
2.	Sythe-Christensen-B.Stafford-Mann	1980	3:33.0
<u>3</u> .	Haire-Ward-Sordi-B.Stafford	1981	3:33.9
4.	Britton-Copenhaver-R.Stafford-Havens	1979	3:34.9
5.		1989	3:35.9
	Henderson-J.Hamilton-G.Yap-Green		
6.	Carson-R.McCormick-Rapport-Baiko	1985	3:36.2
7.	Cifelli-Robinson-Bastiani-Jones	1993	3:38.4
8.	C.McCormick-Fry-Gaskins-Armstrong	1987	3:40.1
9.	Butler-Allen-Ward-DeGruchi	1982	3:41.3
10.	Palmer-Reed-Lawrie-Beatty	1983	3:43.0
JV	GIRLS 400 RELAY (4 x 100)		
1.	J.Ruiz-Nanez-Morton-Harris	1992	51.79
2.	Wilson-McCoy-Chang-Fumia	1990	51.90
3.	Lummis-C.Veeder-Fumia-Campbell	1989	52.71
4.	White-Brown-Stuhlmueller-Hardin	1994	53.00
5.	Rips-Fredrickson-White-Mitchell	1993	53.33
6.	Flanagan-Haaberg-E.Esparza-Harris	1991	53.90
0.	r ranagan-naaber g-E. Esparza-narr 15	1991	55.90
JV	GIRLS 1600 RELAY (4 × 400)		
1.	S.Landers-Johnson-Tavares-Peckler	1992	4:22.0
2.	Hansen-S.Landers-White-Braucht	1993	4:24.3
з.	Wilson-McCoy-Winsloev-Chang	1990	4:28.0
4.	Fumia-Anzinger-C.Veeder-Campbell	1991	4:29.9
5.	Haaberg-Sachs-Tavares-E.Esparza	1989	4:31.7
6.	Brown-White-Hardin-Stuhlmueller	1994	4:33.76

Los Gatos

Cross Country

School Records

and

All-Time Top 10 Performances

LOS GATOS CROSS COUNTRY

CRYSTAL SPRINGS TEAM TIME RECORDS

<u>Varsity Boys</u> - "State Champions"	Paul Cox Jim Mellema Darryl Grimm John Clark Brian Bergstrom	78:23	1980
<u>Varsity Girls</u> - "CCS Team Record"	Monica Daley Sara Hartman Darcy Parker Stephanie Hartman Ann Wimmer	95:23	1985
<u>F/S BOYS</u> - "CCS Team Record"	Brian Bergstrom Steve Wells Scott Martin Darryl Grimm Steve Krotoski	81:17	1979

CRYSTAL SPRINGS INDIVIDUAL RECORDS

BOYS	SENIOR JUNIOR SOPHOMORE FRESHMAN	DE O E	Scott LaForce Darryl Grimm Beebe Rutledge Ben Abeln	14:51 15:48 15:20 16:08	1985 1980 1993 1992
GIRLS	SENIOR JUNIOR SOPHO M ORE FRESH MA N	- - -	Monica Daley Monica Daley Monica Daley Miranda Middlecoff	18:06 18:48 18:21 18:28	1985 1984 1983 1991

CROSS COUNTRY 3 MILE AND 5K SCHOOL RECORDS

BOYS -	3 Miles 5K	Scott LaForce Scott LaForce	14:51 15:24	1985 1985
<u>GIRLS</u> -	3 Miles 5K	Monica Daley Monica Daley	17:49 18:40	1983 1983

LOS GATOS CROSS COUNTRY CCS CHAMPIONSHIP TEAMS

BOYS	-	1978	-	1979	 1980	_	1988	-	1992

<u>GIRLS</u> - 1983 - 1984 - 1985 - 1988 - 1991 - 1992 - 1996

CROSS COUNTRY LEAGUE TEAM CHAMPIONS

VARISTY GIRLS

VARSITY BOYS

1978 1979	LEIGH LOS GATOS
1980	LOS GATOS
1981	DEL MAR
1982	LOS GATOS, MITTY
1983	LOS GATOS
1984	LOS GATOS
1985	LOS GATOS
1986	LOS GATOS
1987	LOS GATOS, MITTY
1988	LOS GATOS
1989	LOS GATOS
1990	LOS GATOS
1991	LOS GATOS
1992	LOS GATOS
1993	LOS GATOS
1994	ST. FRANCIS
1995	LOS GATOS
1996	LOS GATOS

1978	LEIGH
1979	WESTMONT
1980	LOS GATOS
1981	LEIGH
1982	LEIGH
1983	LEIGH
1984	LEIGH
1985	LOS GATOS
1986	LOS GATOS
1987	LOS GATOS
1988	LOS GATOS
1989	LOS GATOS
1990	LOS GATOS
1991	LYNBROOK
1992	LOS GATOS
1993	LOS GATOS
1994	LOS GATOS
1995	LOS GATOS
1996	LOS GATOS

JV GIRLS

1988	LOS	GATOS	
1989	LOS	GATOS	
1990	LOS	GATOS	
1991	LOS	GATOS	
1992	LOS	GATOS	
1993	LOS	GATOS	
1994	ST.	FRANCIS	
1995	ST.	FRANCIS	
1996	LOS	GATOS	

F/S BOYS

1978	LOS GATOS
1979	LOS GATOS
1980	LOS GATOS
1981	LOS GATOS
1982	LOS GATOS
1983	LOS GATOS
1984	LOS GATOS
1985	LOS GATOS
1986	LOS GATOS
1987	LOS GATOS
1988	LOS GATOS
1989	FREMONT
1990	HOMESTEAD
1991	FREMONT
1992	HOMESTEAD
1993	LOS GATOS
1994	CUPERTINO
	the second s
1995	LOS GATOS
1996	LOS GATOS

1996 CROSS COUNTRY TOP TIMES OF THE SEASON VARSITY BOYS / JV-F/S BOYS

<u>CRYSTAL SPR</u> 1- Joseph Carte 2- Jedd Martin 3- Peter Carter 4- Ben Martin 5- Ryan Smith 6- David Lander 7- Pat Sullivan	r 15:57* 16:05* 16:12 16:29 17:21 s 17:26
<u>STANFORD</u> (1- Peter Carter 2- Joseph Carte 3- Jedd Martin 4- Ben Martin 5- Pat Sullivan 6- Jeff Ouellet 7- David Aidi	16:56 r 17:34 17:53 18:21
<u>CENTRAL PA</u> 1- Peter Carter 2- Jedd Martin 3- Joseph Carter 4- Ben Martin 5- Pat Sullivan 6- Ryan Smith 7- Jeff Ouellet	12:19 12:26 r 12:31 13:02

	HAWAII (3.0)	
1-	Joseph Carter	17:36
2-	Jedd Martin	17:49
3-	Peter Carter	17:59
4-	Ben Martin	18:20
5-	Pat Sullivan	19:14
6-	Ryan Smith	19:34
7–	David Landers	19:44

JV-F/S CRYSTAL SPRINGS

1- Jeff Ouellet	18:03
2- Zack Regner	18:04
3- Phil Smith	18:12
4- Cody Darwin	18:16
5- Chris Lipp	18:22
6- Brian Parker	18:23
7-Jordan Stuhlmueller	18:33
8- David Aidi	18:34
9- Peter Hoffman	19:28
10- Greg Parker	19:31

VARSITY GIRLS / JV GIRLS

<u>CRYSTAL SPRINGS</u> 1- Sarah McAleer 2- Jeanne Fishback 3- Lina Biber-Ferro 4- Sarah High 5- Amy LaPine 6- Andie Knudsen 7- Laura Sund	18:54* 19:30*		11* 08* 35 46 50
HAWAII (2.0)		STANFORD (3.1)	
1- Sarah McAleer	13:47	1- Jeanne Fishback 21:	19
2- Jeanne Fishback	14:00	2- Amy LaPine 21:	47
3- Sarah High 🛛 🖓	14:03	3- Sarah McAleer 21:	48
4- Lina Biber-Ferro	14:24	4- Lina Biber-Ferro 21:	
5- Amy LaPine	14:45	5- Sarah High 21:	
6- Andie Knudsen	15:03	6- Andy Knudsen 23:	
7- Krista Ellsworth	15:31	7- Laura Sund 24:	30
SCHOOL COURSE		JV GIRLS - CRYSTAL SPRIN	GS
1- Lina Biber-Ferro	16:30*		:02
2- Jeanne Fishback	16:41*	2- Krista Ellsworth 22	:07
3- Amy LaPine	16:42*	3- Stephanie Chavez 22	:12
4- Sarah High	17:50		:06
5- Andie Knudsen	18:15		:01
6- Laura Sund	18:26		:25
7- Krista Ellsworth	18:42	1	:35
			:40
			:45
* Made All-Time Top	List	2	:49
		11- Maya Stevens 26	:17

1996 **LEAGUE - CCS - STATE CROSS COUNTRY RESULTS**

		(R.+1) /	
	League Finals	e	LOS GATOS GIRLS CROSS COUNTRY RESULTS - LEAGUE FINALS - 11/5/96
	Crystal Springs		at Crystal Springs (3.0 Miles)
	Tuesday, November	r 5	Varsity 1- Sarah McAleer 2 19:05*** 1-Laura Sund 1 21.26**
			2- Joseph Bighhadh 2 10 20111 - 2
Varsity Boys			2- Seame Fishback 3 19:30*** 2-Carol Chen 3 22:02** 3- Lina Biber-Ferro 4 19:33** 3-Krista Ellsworth 4 22:07**
Name	Time Place	1. Los Gatos 37	4- Sarah High 5 20:01** 4-Stephanie Chavez 5 22:12**
1. Joseph Carter	15:57** 2	2. Homestead 59	5- Amy LaPine 9 20:36* 5-Jenny Uhrowczik 13 23:06**
2. Peter Carter	16:12* 3	3. Monta Vista 82	6- Andie Knudsen 13 21:03** 6-Georgeann OBrien 22 24:01** 7- Kristin Hoeft 39 24:25* 7-Elizabeth Esne 34 25:35*
3. Jedd Martin	16:28* 5		7- Kristin Hoeft 39 24:25* 7-Elizabeth Espe 34 25:35* 8-Katie Johnson 36 25:40**
4. Ben Martin	16:32** 6		TEAM SCORE 9-Allie Parker 37 25:45**
5. Big Dog Sullivan	17:38** 21	*	1- Los Gatos 22 10-Maya Stevens 43 26:17*
6. David Landers	18:20* 27	* good race	2- St. Francis 65 11-Sarah Hiltgen 44 26:19*
7. David Aidi	18:34* 32	** outstanding race *** League Champion	3- Monte Vista 89 12-Katie Reich 52 28:14* etc. 13-Sarah Kucklick 55 20:15*
		League champion	(9 Schools Competed)
Frosh/Soph Boys			(8 Schools Competed) 14-Gretchen Halldin 57 32:47* 15-Dierdre Ryan 58 33:00*
Name	Time Place	1. Los Gatos 31	*** Made All-Time 12 List
1. Ryan Smith	17:31*** 1	2. Saratoga 54	** Outstanding Race <u>TEAM SCORE</u> 1- Los Gatos 26
2. Zack Regner	18:04** 3	3. Monta Vista 59	* Good Race 2- St. Francis 32
3. Jeff Ouellet	18:18* 6		(8 Teams Competed)
4. Phil Smith	18:31* 10		
5. Jordan Stuhlmueller	18:39* 11		
6. Jon Edwards	19:34* 19		
7. David Hembry	19:35* 20		
8. Tim Chen	19:36* 22		
9. Caleb Hayashi	19:58 26	LOS	GATOS GIRLS CROSS COUNTRY RESULTS - CCS FINALS - NOV.16, 1996
			at Crystal Springs (3.0 Miles - Raining)
10. Tim Odell	20:01* 28		1960 - 200015 6400503
		16N	Varsity Girls - CCS CHAMPIONS Team Score
JV Boys	Time Diago		Sarah McAleer 4 18:56*** 1 - Los Gatos 35 Lina Biber-Ferro 7 19:49*** 2 - Aptos 71
Name	Time Place		Lina Biber-Ferro 7 19:49*** 2 - Aptos 71 Jeanne Fishback 8 19:53** 3 - St. Francis 105
1. Cody Darwin	18:16*** 1 18:22** 2		Sarah High 9 $19:58**$ 4 - Los Altos 126
2. Chris Lipp			Amy LaPine 16 20:21** 5 - N. Monterey 135
3. Brian Parker	18:54* 7		Laura Sund $31 \ 21:33^{**}$ $6 - Menlo-Atherton 145$
4. Greg Parker	19:36* 9		Andie Knudsen 35 21:46* 7 - Prospect 169
5. Peter Hoffman	19:39* 10		Cetc.
6. Travis Witten	20:03* 18	**	* CCS Top 7 Medalist
7. Kyle Stavis	20:06* 20	**	Outstanding Race State Meet: Sat. Nov.30 in Fresno
8. Stephen Chase	20:08** 21	*	Good Race
9. Nick Wilson	20:10* 24		
10. Joel Key	20:32** 31	-	OUR 7th GIRLS CCS X-C CHAMPIONSHIP - 1983,84,85,88,91,92,96
11. Anthony Richards	20:56* 37		(Boys CCS Championships - 1980,88,92 which makes 10 titles)
12. Jeff Peckler	21:02* 39		We won CCS by the widest margin in all our 10 championships.
13. Steven Todd	21:04 40		First time L.G. history, we had 4 runners in the CCS top 9.
14. Christian Gove	21:46* 52	-	We had the lowest score in L.G. history from our 10 titles.
15. Corey Horgan	21:47* 53		
16. Paul Piasecki	21:49* 54		M COMMENTS: The overall effort was truly outstanding. The 1st
17. Erik Olson	21:57* 55		le was run so smart, not being intimidated by the fast pace of
18. Ryan Donovan	22:10** 57		e leaders. The 2nd mile was absolutely beautiful to watch. The nfidence and strength, during our 2nd mile build-up phase was
19. Todd Fisher	22:18** 61	COL	devastating to all other teams. The 3rd mile really showed
20. Taran Barca-Hall	22:57 66	tre	emendous heart and concentration. I'm proud of all of you. I
21. George Halldin	23:22** 67		so impressed. We peaked just right. We have one more meet,
22. Nathan Lawrence	23:24* 68		e state meet!!! The weather made a 20 second difference to our
23. Aaron Kerlin	23:34* 69		R.'s, which means almost all of you had a P.R. effort.
24. Joe Cintas	23:49* 71		The second s
25. Tim Lee	25:13* 74		
26. Daniel Grin	29:20* 78		Providence of the second se
			LOS GATOS CROSS COUNTRY MEET RESULTS - 11/30/96

CALIFORNIA STATE CHAMPIONSHIPS - WOODWARD PARK IN FRESNO

	Varsity Grade	Overall	TeamPlace	Time
1-	Sarah McAleer (10)	36	21	19:45**
2-	Jeanne Fishback (12	() 49	30	20:08**
3-	Sarah High (11)	64	43	20:35**
4-	Laura Sund (11)	95	68	21:46**
5-	Carol Chen (12)	98	71	21:50**
6-	Andie Knudsen (9)	99	72	21:52*
7-	Amy LaPine (10)	129	98	24:17
	Team S			
	1- Caron		67	
	2- El Mo	dena	91	
	3- Place	r	92	
	4- Santa	na	104	
	5- St. L	ucy's	107	
	6- San G	orgonio	122	
	7- Dos P		208	
	8- Del O	ro	214	
	9- LOS G	ATOS	233	
	10-Pleas	.Valley	294	

SPECIAL ACCOMPLISHMENTS: *** This was the 10th Girls Varsity Team that finished in the top 10 in State in Los Gatos History or since 1983!

CCS Finals	
Crystal Springs	
Saturday, November	16

Results:	Varsity Boys					
nessares	Name	Time	Plac	e		
	1. Jedd Martin	16:05***	6	+ :19	1. Serra	94
	2. Ben Martin	16:29**	15	+ :03	2. Westmoor	100
	3. Joseph Carter	16:57*	40	-1:00	3. Leland	132
	4. Peter Carter	17:16*	55	-1:14	4. Watsonville	140
	5. Ryan Smith	17:21**	58	+ :10	5. Los Gatos	163
	6. David Landers	17:26**	64	+ :47		
	7. Pat Sullivan	17:29**	69	+ 09		

Team Comments: Just a bit of bad luck! What can I say? Normal circumstances would have made a difference of 80 points!!! This happens sometimes. The only thing we can do is look at the great things that happened today such as our 5 PR's and Jedd making it to State. As I said at the meet, this is not like last year. All of you gave your best effort, and I'm very proud of each one of you. Each person should take whatever lessons they can from this experience so that we can come back and win this race next year!!!

Most Valuable Cross Country Runner Award Most Outstanding Distance Runner

VARSITY BOYS

		where we are a set of the set of the
1969	-	Wayne Hopp
1970	-	Stu Hobbs
1971	-	Tom Zeiler
1972	-	Tom Tatum
1973	-	Mike Hargens
1974	-	Gregg Pujol
1975	-	Vance Eberly
1976	_	Vance Eberly
1977	2	Pat Moreton
1978	_	Alan O'Reilly
1979		Paul Cox
1980	2	
		Paul Cox
1981	-	Brian Bergstrom
1982	-	Gary Yokota
		Lewis Isbell
1983	-	Scott LaForce
1984	-	Eric Wendling
1985	-	Scott LaForce
1986	-	Kevin Baiko
1987	-	Keith Diesner
		James Metcalf
1988	_	James Metcalf
1989	_	Argot Carberry
1990	_	Erik Johnson
1991	_	Jack Middlebrooks
1992	_	Devin Avey
1992	_	
1000		Brian Stannard
1993	0	Beebe Rutledge
1994	-	Peter Carter
1995	-	Peter Carter
1996	-	Peter Carter
		Ben Martin

VARSITY GIRLS

		Gail Parker
1978	-	Carol Conley
		Debbie Morris
1980	-	Debbie Morris
1981	-	Lori Huddleston
		Carol Conley
1982	_	Melissa Foster
1983	-	Monica Daley
		Monica Daley
		Monica Daley
		Amy Flynn
		Genevieve Farnady
1988		
		Pippa Amat
1989	_	
1990	-	Amy Drew
1991	-	Miranda Middlecoff
1992	-	Miranda Middlecoff
		Holly Malander
1993		Holly Malander
		Cathy Landers
1994	-	Lina Biber-Ferro
1995	-	Lina Biber-Ferro
		Amy LaPine
1996		Sarah McAleer

FRESNO ALL-TIME TOP 10 LIST State Meet Course (3.1)

VARSITY BOYS

1-	Scott LaForce	15:25	1985
2-	Beebe Rutledge	16:09	1993
3-	Brian Bergstrom	16:10	1980
4-	Darryl Grimm	16:15	1980
5-	Ted Cribari	16:23	1988
6-	Kent Kappen	16:26	1988
7-	Argo Carberry	16:30	1989
8-	Peter Carter	16:31	1993
9-	James Metcalf	16:33	1987
9-	Eric Wendling	16:37	1984
11-	Brian Stannard	16:40	1992
12-	Cameron Watts	16:41	1994

VARSITY GIRLS

1-	Monica Daley	18:40	1985
2-	Miranda Middlecoff	18:50	1991
3-	Sarah McAleer	19:11	1996
4-	Holly Malander	19:19	1992
	Therese Fisher	19:29	1982
6-	Genevieve Farnady	19:37	1987
7-	Misty Kalomiros	19:47	1987
	Pippa Amat	20:00	1988
	Darcy Parker	20:06	1987
9-	Amy Flynn	20:06	1987
11-	Jeanne Fishback	20:08	1996
12-	Andrea Meinhardt	20:16	1987
	Cathy Landers	20:16	1993
	plants model and the second second second		

LOS GATOS CROSS COUNTRY ALL-TIME TOP PERFORMERS CRYSTAL SPRINGS, 3.0 MILES

VARSITY BOYS

1. 2. 3. 4. 5. 6. 8. 9. 10. 10. 12. 13. 14.	Beebe Rutledge Pat Moreton Darryl Grimm Jim Mellema	1975 1979 1988	14:51 15:16 15:20 15:31 15:34 15:36 15:40 15:42 15:46 15:46 15:46 15:47 15:48 15:48	(CCS Champion) (CCS Champion) * Soph
	VARSITY GIRL	<u>.s</u>		s sopn
1. 2. 3. 4. 5. 6. 7. 8. 9. 10. 11. 12. 12. 14. 14.	Monica Daley Miranda Middlecoff Sara Hartman Sarah McAleer Debbie Morris Holly Malander Therese Fisher Darcy Parker Genevieve Farnady Misty Kalomiros Gail Parker Stephanie Hartman Jeanne Fishback Amy Flynn Ann Wimmer	1985 1991 1985 1996 1980 1992 1983 1985 1987 1988 1980 1985 1996 1987 1985	18:06 18:28 18:47 18:56 18:57 19:09 19:15 19:25 19:28 19:29 19:30 19:31 19:31	(CCS Champion) ** Frosh Record
	F/S BOYS			
1. 2. 3. 4. 5. 6. 7. 8. 8. 10. 11. 12. 13.	Beebe Rutledge Matt Wool Brian Bergstrom Joseph Carter Scott LaForce Steve Wells Peter Carter Jedd Martin Ben Abeln Scott Martin Keith Deisner Kevin Hemen Jon Mann Ben Abeln	1993 1977 1979 1996 1983 1979 1994 1996 1993 1979 1985 1978 1980 1980	15:20 15:36 15:48 15:57 16:00 16:01 16:02 16:05 16:05 16:10 16:17 16:20 16:08	(F/S CCS Champ) ** Frosh Record

LOS GATOS CROSS COUNTRY ALL-TIME TOP PERFORMERS SCHOOL COURSE, 2.6 MILES

VARSITY BOYS

VARSITY GIRLS

1- Vance Eberly	1976	12:54	1-	Monica Daley	1983	16:04
2- Paul Cox	1980	12:56	2-	Therese Fisher	1992	16:24
3- Scott LaForce	1985	13:02	3-	Genevieve Farnady	1987	16:28
4- Pat Moreton	1977	13:17	4-	Lina Biber-Ferro	1996	16:30
5- Eric Wendling	1985	13:22	5-	Gail Parker	1980	16:31
6- PeterCarter	1996	13:28	6-	Melissa Foster	1984	16:34
7- Chris Castro	1975	13:29	7-	Debbie Morris	1980	16:34
8- Greg Pujol	1975	13:30	8-	Laura Henry	1983	16:35
9- Gary Yokota	1982	13:31	9-1	Miranda Middlecoff	1992	16:36
10-Kevin Baiko	1986	13:32	10-	Lynn Roulo	1987	16:39
11-Ted Cribari	1986	13:33	11-	Jeanne Fishback	1996	16:41
11-Steve Barth	1984	13:33	11-	Amy Flynn	1986	16:41
13-Brian Bergstrom	n 1981	13:33		Amy LaPine	1996	16:42
14-Jim Mellema	1980	13:35	13-	Ann Wimmer	1983	16:42
15-Alan O'Reilly	1978	13:36	13-	Holly Malander	1992	16:42
16-Andreas Judas	1984	13:37		Pippa Amat	1988	16:51
16-Lewis Isbell	1982	13:37		Andrea Meinhardt	1987	16:52

SOPH BOYS

JV GIRLS

1- Matt Wool 1	1977	13:24	1-	Melissa Foster	1983	17:23
2- Vance Eberly 1	1974	13:26	2-	Carina Axellson	1984	17:27
3- Kevin Hemen 1	1978	13:31	3-	Stacy Kuehnis	1983	17:33
4- Beebe Rutledge 1	1993	13:39	4-	Meg Veeder	1992	17:42
5- Ben Abeln 1	1993	13:41	5-	Debbie Isbell	1983	17:46
6- Mark Harries 1	1976	13:42	6-	Jill Musser	1987	17:56
7- Scott LaForce 1	1983	13:47	7-	Laura Henry	1982	17:58
8- Brian Bergstrom	1979	13:55	8-	Misty Kalomiros	1987	17:59
8- Sean Daley 1	1976	13:55	9-	Ellen Mason	1985	18:00
10-Pat More	1983	13:58	10-	Renee Sherwood	1983	18:07

FROSH BOYS

1- Peter Carter	1993	13:55				
2- Scott LaForce	1982	14:10				
3- David Hastings	1982	14:21				
4- Mark Harries	1975	14:23				
4- Bill Bjorge	1975	14:23				
6- Brian Bergstrom	1978	14:28				
7- Kevin Hemen	1977	14:29				
8- Dave Stannard	1982	14:47				
9- Ben Abeln	1992	14:52				
10-Kent Kappen 1985 14:52						

LOS GATOS HALL OF FAME STATE RANKED CROSS COUNTRY TEAMS

VARSI	<u>ry boys</u>			VARSIT	Y GIRLS		
1980	Paul Cox Jim Mellema John Clark Brian Bergstrom Darryl Grimm Steve Krotoski Steve Wells	League Champions CCS Champions NorCal Champions	Ranked #1 in State	1985 1984	Monica Daley Darcy Parker Sara Hartman Stephanie Hartman Ann Wimmer Jennifer Joslin Stacey Harmer Monica Daley Ann Wimmer	League Champions CCS Champions NorCal Champions	Ranked #3 in State
1981	(Scott Martin) Brian Bergstrom Darryl Grimm Scott Martin Steve Krotoski Steve Wells Gary Yokota	League Champions 2nd in CCS 3rd in NorCal	Ranked #5 in State	1988	Ann winnner Darcy Parker Theresa Fisher Melissa Foster Jennifer Joslin Sandy Wrobel Misty Kalamiros Pippa Anat Andrea Meinhardt Genevieve Farnady	League Champions CCS Champions NorCal Champions League Champions	Ranked #3 in State Ranked #3
1988	Todd Johnson James Metcalf Ted Cribari Kent Kappan Rudy Rucker Donovan Kook Greg Fry Nick Green (Eric Johnson)	League Champions CCS Champions 6th in State	Ranked #5 in State	1992	Heather Graesch Joy Anzinger Jill Musser Imma Costerkamp Miranda Middlecoff Holly Malander Rosanna Saffaie Susie Landers Cathy Landers Meg Veeder Kathy Woefel Alex Tavares	CCS Champions 4th in State League Champions CCS Champions 4th in State	Ranked #4 in State
1993	Beebe Rutledge Ben Abeln Brian Stannard Peter Carter Jason Hervey John Orrell Jon Hurtado	League Champions 2nd in CCS 7th in State	Ranked #6 in State	1983	Monica Daley Laura Henry Theresa Fisher Ann Wimmer Melissa Foster Livia Peras Debbie Taylor	League Champions CCS Champions 2nd in NorCal	Ranked #4 in State
1992	Chris Shore Devin Avey Brian Stannard Ben Abeln Jim Suits John Orrell Jason Hervey	League Champions CCS Champions 9th in State	Ranked #9 in State	1991	Miranda Middlecoff Holly Malnder Meg Veeder Rosanna Saffaie Cathy Landers Amy Graff Erin McCullough Isabel Rucker Kathy Woelfel	League Champions CCS Champions 6th in State	Ranked #6 in State
1989	Nathan Zaslow Chris Christiansen Argo Carberry Rudy Rucker Jeff Cochran Erik Johnson Greg Rice	League Champions 2nd in CCS 9th in State	Ranked #9 in State	1996 1987	Sarah McAleer Jeanne Fishback Lina Biber-Ferro Sarah High Amy LaPine Andy Knudsen Laura Sund Carol Chen Genevieve Farnady	League Champions CCS Champions 9th in State	Ranked #7 in State
1985	Jeremy Sutter Paul Thorburn Scott LaForce Eric Wendling Pat More	League Champions	Ranked #14		Amy Flynn Darcy Parker Andrea Meinhardt Misty Kalomiros Jennifer Joslin Lynn Roulo Jill Musser	League Champions 2nd in CCS 11th in State	Ranked #7 in State
1990	Kevin Baiko Dave Hastings Tom Hoover Phil Cox Erik Johnson	3rd in CCS 8th in State	in State	1986	Amy Flynn Lynn Roulo Andrea Meinhardt Genevieve Farnady Jennifer Joslin Darcy Parker	League Champions 2nd in CCS 4th in NorCal	Ranked #10 in State
	Jack Middlebrooks Jim Suits Nick Green Greg Rice Erik Bekkers Devin Avey Paul Thorburn	League Champions 3rd in CCS	Ranked #15 in State	1980	Jennífer Barnhart Debbie Morris Gail Parker Carol Conley MAria Stephens Kathy Cooluros Lori Huddleston Patty Surmeier	League Champions 2nd in CCS 7th in NorCal	Ranked #12 in State
	r aur fhofdum		×.	1989	Misty Kalomiros Genevieve Farnady Heather Graesch Erin McCullough Kristin Kelly Isabel Rucker Cesanne Cartier	League Champions 2nd in CCS 11th in State	Ranked #10 in State

CROSS COUNTRY Hawaii Trip October 23-27, 1996



Our first ever trip to Hawaii was a big success. Both our Varsity Boys and Varsity Girls teams finished 2nd in the Hawaii Prep Cross Country Invitational, with 18 schools participating. It was a great experience traveling and seeing the big island of Hawaii for 5 days and watching the world "Ironman" Triathalon championships in Kona. It was a trip we will never forget.



JV CROSS COUNTRY 1996 League Champions




JV GIRLS CROSS COUNTRY League Champions



F/S CROSS COUNTRY League Champions



VARSITY GIRLS CCS and LEAGUE CHAMPIONS W. Harmatz, J. Fishback, A. LaPine, L. Biber-Ferro, S. McAleer, S. High, C. Chen, A. Knudsen, L. Sund, K. Ellsworth, A. Wendell



OUR TWO FASTEST AT CRYSTAL SPRINGS

SARAH McALEER (10) 4th in CCS X-C MVP X-C, 2nd-League X-C #3 All-Time State Course-19:11 #4 All-Time Crystal-18:56

> JOSEPH CARTER (10) 2nd-League X-C #4 All-Time F/S at Crystal: 15:57 #1 CCS Frosh X-C '95

