


KENNY KRING One of the Country's Best Decathletes

# STANFORD TRACK & FIELD FACTS FOR PRESS - RADIO - TV

THE THE

DAVE BAGSHAW



# MARK McCONNELL Leading Distance Runner

### TABLE OF CONTENTS

Page

									2
									3
									5
									6
									7-8
									9
									10-15
									16-17
									18
									19
									20
									20
									21
									22
									23
									24
									25
									25
									20
									27
									27
									28-30
•		•	•	•	•	•	•	٠	30
•			•			•		•	31
		•			•		•		31-32
									33
								•	35

#### 1974 STANFORD VARSITY TRACK & FIELD SCHEDULE Score Early Season Meets Non-scoring Feb. 23 El Paso Relays Texas 821/2-711/2 Fresno Fresno State March 2 **Remaining Schedule** 11:00 a.m. San Jose State San Jose March 9 Easter Relays Santa Barbara All Day March 23 1:15 p.m. March 30 Occidental Occidental 1:30 p.m. April 6 Stanford vs. USC, Calivs. UCLA UCLA Stanford vs. UCLA, Cal vs. USC Stanford 1:15 p.m. April 20 All Day Walnut, Ca. April 27 Mt. San Antonio Relays 1:15 p.m. California Berkeley May 4 West Coast Relays Pacific-8 Championships All Day May 11 Daily Los Angeles May 17-18 May 25 Modesto Afternoon California Relays Berkeley Afternoon June 1 Kennedy Games Austin (University of Texas) Austin Daily June 4-8

# 1974 STANFORD FROSH & JUNIOR VARSITY TRACK & FIELD SCHEDULE

April 3	Monterey Peninsula College and Ohlone College	Stanford	4:00 p.m.
April 10	Hartnell College and Skyline College	Stanford	4:00 p.m.
April 17	Foothill College, Laney College and Alameda College	Stanford	4:00 p.m.
April 24	West Valley College and De Anza Junior College	Stanford	4:00 p.m.

ALL SPORTS INFORMATION or PRESS TICKETS BOB MURPHY Sports Information Director Stanford University Stanford, California 94305 TELEPHONE 321-2300 Ext. 4418 Jean Zwicky and John Wright, Assistants

# GENERAL INFORMATION

# LOCATION . . . . STANFORD, CALIFORNIA 94305

- ENROLLMENT . . Autumn Quarter, 1973: Total 11,374 Undergraduate: 6,412 Graduate: 4,962 Men: 8,057 Women: 3,317

PRESIDENT . . . . . . . . . Richard W. Lyman

# Director of Physical Education and Athletics

# Joseph H. Ruetz

# Faculty Athletic Representative

# John W. Harbaugh

COLORS			Cardinal and White
TEAM NICKNAME .			Cardinals
HOME FIELD	Stanford	Stadium,	Stanford, California Capacity: 86,352
CONFERENCE			Pacific-8

# 1974 TRACK AND FIELD COACHING STAFF

Payton Jordan (USC):	Head Coach	
Marshall Clark (USC):	Head Cross Country and Assistant Coach	
Bud Spencer:	Assistant Coach	

WINTER QUARTER, 1974			Final Exams, Mar. 18-22
SPRING OUARTER, 1974.		-	,
Si luito Quinci En, 1977			Final Exams, June 7-12
Co	m	me	encement, Sunday, June 16

# ALL SPORTS INFORMATION or PRESS TICKETS

Bob Murphy Sports Information Director

Stanford University, Stanford, California 94305 Telephone 321-2300 Ext. 4418

Jean Zwicky and John Wright, Assistants

# DIRECTORY INFORMATION

# DEPARTMENT OF ATHLETICS

Mail address for all members of the coaching and administrative staffs of the Stanford Department of Athletics is Stanford, California 94305. OFFICE telephone number is (415) 321-2300. (Main University Number)

# Home Telephone (and Office Extension) List

# TRACK

Payton Jordan, Head Track and Field Coach	458 4527
Marshall Clark, Asst. Track and Field Coach	034 4527
Bud Spencer, Asst. Track and Field Coach	337 4527

Office

Extension

Home

# BASEBALL

Ray Young, Head Baseball Coach						. :	321-9354	4528
Tom Dunton, Assistant Baseball Coach .						. :	323-4726	4528
Mark Marquess, Assistant Baseball Coach.						. 1	964-0554	4528
Bill McMonigle, Assistant Baseball Coach.						. :	325-6319	4528

# BASKETBALL

Howie Dallmar, Head Basketball Coad	ch	6												325-0124	4529/4594
Bub Bowling, Asst. Basketball Coach							•							493-0941	4529/4594
Billy Jones, Asst. Basketball Coach	•		•	•		•	•	•	•	•	•	•	•	969-3019	4529/4594

# FOOTBALL

Jack Christiansen, Head Football Coach	4512
David W. Currey, Asst. Football Coach	4510
R. Ray Handley, Asst. Football Coach	4468
Norbert Hecker, Asst. Football Coach	4510
Hudson Houck, Asst. Football Coach	4511
Pete Kettela, Asst. Football Coach	4511
George Seifert, Asst. Football Coach	4468
Gunther Cunningham, Freshman Football Coach 327-1675	4511

# ADMINISTRATION

Joe Ruetz, Director of Athletics	4595
Bob Young, Associate Director of Athletics	4417
Donald Tobin, Asst. to Director of Athletics	4589
Pat Davis, Office Manager	4591
Bette Robertson, Ticket Manager	4403
Dorothy Worley, Administrative Assistant	4591
Pete Kmetovic, Mgr. Operations, Student Affairs, Rugby Coach 323-0695	4596
Wes Ruff, Director of Physical Education	4003
Bob Murphy, Sports Information Director	4418
Jean Zwicky, Asst. to Sports Information Director	4418
John Wright, Asst. to Sports Information Director	4418
Jack Laird, Alumni Relations Director	3076
John Nixon, Director of Prof. Physical Education	2103
Doc (Virgil) Marvin, Equipment Manager	4558

# **OTHER SPORTS**

Bud Finger, Head Golf Coach	4591/
	323-5633
W.P. "Dutch" Fehring, Dir. of I.M. & Club Sports	4213/4270
Dick Gould, Head Tennis Coach	4910
Jim Gaughran, Head Swimming and Water Polo Coach 941-2791	
Jeff Hammett, Asst. Swim. and W.P. Coach	
Clyde Devine, Head Diving Coach	
Sadao Hamada, Head Gymnastics Coach	3077
Fred Priddle, Head Soccer Coach	4995
Joseph A. DeMeo, Wrestling Coach	4212

# TEAM PHYSICIANS AND TRAINERS

Dr. Frederick L. Behling, Team Physician	
Dr. Robert W. Jamplis, Team Physician	
Office number of Dr. Behling and Dr. Jamplis	
Dave Blanchard, Head Trainer	4214
Stan Scott, Assistant Trainer	4214

### THE 1973 STANFORD TRACK & FIELD SEASON IN REVIEW Record: 2-4

# Dual Meet Scores

Stanford					128	Fresno State				31
Stanford					58	San Jose State				
Stanford					100	Occidental .				
Stanford					50	UCLA				
Stanford					73	USC				
Stanford					70	California .				

#### **PACIFIC-8 RESULTS**

			TOTAL	25 Points
*KENNY KRING	2nd	Decathlon	7124	8
TERRY ALBRITTON	5th	Shot Put	59-21/4	2
*ANTHONY SANDOVAL	6th	6 Mile	29:28.4	1
BRIAN MITTELSTAEDT	4th	Mile	4:00.1	4
	3rd	220	21.0	6
*KEN CURL	4th	100	9.6	4
	Stanford	Point Winners		
4 – Washington State	88	8 – Stanf	ord	25
3 – Oregon	100	7 - Califo	ornia	•26
2 - USC	111	6 - Washi	ington	34
1 - UCLA	156	5 - Orego	on State	78
May 18 & 19, 1973			Eugen	e, Oregon

\* Indicates Pacific-8 point winners returning in 1974.



STANFORD'S SPRINT RELAY TEAM of (L to R) Marvin Holmes, Scott Wingo, Otto Rossner and Ken Curl promises to be one of the best in years.

#### 1974 STANFORD TRACK & FIELD OUTLOOK

Coach Payton Jordan's 1974 edition of Stanford Track & Field will not enter the season with a great deal of press clippings or ballyhoo! Last year's team finished 2-4 in dual meets and looking up at the other seven schools in the Pac-8 conference meet at the University of Oregon May 18 and 19. Gone from that squad are ace miler Brian Mittelstaedt (4:00.1), reliable jumpers Tom Anderson (25-2½) and Ron Utley (50-2) and solid performer John Anderson (47-9). Even more painful than the losses by graduation, were the decisions by shot putter Terry Albritton (Stanford record at 61-6½) and discus thrower Jim Howard (174-2) to sit out the 1974 campaign in the interest of pointing toward even better things at Stanford in coming seasons.

The "newcomers" list is impressive in places, but the "losses" far outweigh the "arrivals" where point winning performances are concerned.

If Coach Payton Jordan ever needed a challenge, the 1974 Stanford Track & Field season is it! Payton, who won two consecutive senior 60-yard sprints in winter indoor meets in blistering times of 7.1 and 6.9, has never backed down from competition, and he's determined, as always, to get the best out of his athletes this time around. "We're going to be out-manned by most of the teams we meet, especially in the Pacific-8," states Jordan. "But, this is a cohesive group, and they aren't afraid of hard work. We don't have a lot of flashy marks to point to, but we think that this team can prove a lot before the season is over. There are some events where we will have trouble scoring at all, but our kids refuse to be disheartened. We'll learn a lot of lessons this year. . . many of them will help us toward improving our performance this year, but some of the others won't be measured until later in life. The Pacific-8 is the toughest athletic conference that college competition has ever known in all sports, but particularly in track. If a football team is ever rated in the country's top ten that is considered a supreme achievement. In track, as has happened many times in past years, we can have one of the "top ten" dual meet teams in the country, but hardly anyone notices because most of the power, strength and speed is right here in our own conference. I'll never forget 1963 when we could do no better than second in the Pacific-8, but finished 2nd in the NCAA Championships, too!"

What strength the Cards do show in 1974 will appear mostly on the track, rather than in the field events. From the sprints through the distances, the Jordan crew will be competitive, but it is in the hurdles, where Dave Bagshaw excels, that most of the highlights promise to appear. Bagshaw, a junior who's father is a professor of radiology on The Farm, has that certain "class" track fars like to talk about. His bests of 14.0 in the highlights promagnet, Bagshaw, a junior who's father is a professor of radiology on The Farm, has that certain "class" track fars like to talk about. His bests of 14.0 in the highlights promagnet, His decepts that most of the long-striding style should bring him close to Randy White's all-time Stanford record of 50.7. With all this, Dave Bagshaw may be hard pressed to head off his own teammate, Matt Hogsett (53.0), a class 440 IH man who has already established himself as one of Stanford's most talented intermediate hurdlers. Matt, also, is a top 440 man and relay numer.

Kenny Curl, a veteran point-winner in both sprints will aim toward improving his '73 bests of 9.4 and 21.0, while still hoping to discover that little extra explosiveness which could make him a 'world-class' performer.

Senior John Kessel heads up a group of more than adequate quarter-milers, and the prospects in both that race and the mile relay should be improved over a year ago. If any event features "super stars" in the Pac-8 it has to be the 880, since it takes better than 1:49.0 even to be listed among the top performers. The Cards won't have that, but veterans Vermell Jackson and Ben Scheible should collect some points while aiming toward times of 1:52.0 or better.

The loss of Mittelstaedt in the mile throws the pressure to little Tony Sandoval and rapidly improving Mark McConnell, both of them better at longer distances. Either could come up with a 4:10 mile, but the Pac-8 had at least a dozen better than that a year ago. Both Sandoval and McConnell should run comfortably under 9:00 any time they choose in the 2-mile, so it will often be a tough decision when to borrow from one event to find an entry for another. Jack Bellah will join McConnell in the 2 or 3-mile and also run the steeplechase, but he might be a year or two away from his potential.

The losses of Albritton and Howard in the shot put and discus, respectively, have caused tremendous voids in these two events, and Stanford fans can only look forward to 1975 when both will be back. Jim Royer promises 170-0 and better in the discus, but points in the shot put will be harder to find.

Steve Hopkins should improve bey ond 230-0 in the javelin, but the Pacific-8 had at least six over 240-0!

Kenny Kring will long jump beyond 23-0 and junior Mike Hall has the potential to match him. But, the high jump finds only senior Bob Laney with a life best of 6-4½. Triple jumpers Hall and Derek Toliver are both more than 2-feet short of the 50-0 performance level, but have shown marked improvement in early conditioning. Kring, one of the nation's top decathletes, will also excel in the pole vauit, promising to aim at 16-0 in the coming season. In the ten-event spectacular, he finished 9th in the NCAA Championships and 2nd in the Pac-8 a year ago and is currently working toward improvement in every event.

In summary, this year's Stanford team cannot realistically be rated as a strong contender in the Pacific-8, but it must be remembered that this conference includes at least three of the most powerful teams ever assembled in the history of intercollegiate athletics. It is because of this that the Stanford Stadium spotlight will shine on the April 20th competition involving the Stanford vs. UCLA and California vs. USC double dual competition which will actually be a preview of the NCAA Championship.

In the words of Coach Payton Jordan, "We know our limitations, but that doesn't affect our enthusisam or our expectations. We are looking forward to a great season of competition, and most people who know us know, also, that Stanford teams usually come up with a few surprises."

# 1974 VARSITY TRACK AND FIELD ROSTER \*Letters Won

NAME	EVENTS	BEST MARKS	WT	HT	AGE	CLASS	HOMETOWN	MAJOR SUBJECT
**Bagshaw, David P.	Relay, 120 HH, 440 IH	47.9r, 14.0, 52.6	165	6-4	20	Junior	Stanford	Mech. Engineering
*Bellah, Jack L.	2, 3 Mile, SC	9:04.9, 14:12.0, 9:41	130	5-9	19	Soph.	Los Gatos	Biology
*Bordoni, James V.	880	1:55.2	150	5-11	20	Junior	Vallejo	Biology
***Curl, Kenneth H.	100, 220, Relay	9.3, 21.0	160	5-10	21	Senior	Houston, Texas	Political Science
Densmore, Gregg S.	120 HH	15.0	170	6-1	19	Soph.	Chico	Pre-Med.
*Hall, Michael A.	Triple Jump, Long Jump	47-8½, 22-9	165	6-0	20	Junior	San Carlos	Elec. Engineering
*Harwood, Charles C.	Pole Vault	14-0	155	6-0	20	Junior	Portola Valley	Economics
Hayman, Robert A.	Steeplechase	9:49.0	150	5-8	21	Senior	San Francisco	Biology
Henry, R. Bruce	440, Relay	48.8	165	6-1	21	Senior	Dayton, Ohio	Economics
*Hogsett, Matthew J.	440 IH, Relay	53.0, 47.7r	162	6-0	19	Soph.	Newport Beach	History
***Hopkins, Steven R	Javelin	224-9	175	5-11	22	Senior	Portland	Civil Engineering
*Jackson, Vernell	880	1:53.0	140	5-10	21	Senior	Bakersfield	Psychology
**Kessel, John W.	440, Relay	48.5, 47.4r	145	5-6	21	Senior	Los Altos	History
*Kring, Kenny L.	Decathlon, PV, LJ	7243, 15-1½, 23-4¾	172	6-0	22	Senior	Santa Maria	Psychology
*Laney, Robert C.	High Jump	6-4½	190	6-41/2	21	Senior	Eugene, Ore,	Political Science
***Larson, Richard L.	Javelin	209-11	175	6-0	22	Senior	Eugene, Ore.	History
**McConnell, Mark C.	1, 2, 3 Mile	4:17.0, 9:02.0, 13:57.6	155	6-1	21	Junior	Santa Cruz	Economics
Rossner, Otto E.	100, 220, Relay	9.8, 22.1	145	5-10	20	Junior	Concord	Aeronautics
**Royer, James S.	Discus	166-4	200	6-3	21	Senior	Campbell	Art
*Sandoval, Anthony B.	1, 2, 3, 6 Mile	4:12.5, 9:01.0, 13:48.8, 28:58.6	120	5-7	19	Soph.	Los Alamos N.M.	Engineering
Scheible, Ben C.	880	1:55.7	150	5-11	20	Junior	Rocklin	Political Science
*Toliver, Derek L.	Triple Jump	47-111/2	160	6-0	20	Soph.	San Francisco	Economics
*Wolfe, Bruce H.	880	1:55.8	155	6-1	19	Soph.	Piedmont	Civil Engineering

# OTHER TRACK AND FIELD CANDIDATES

Banducci, Thomas A. (Shot Put)	Holman, Jon C. (440)	Montanez, Edward P. (880)
Bardet, Mark T. (440, Long Jump)	Ingraham, David P. (Mile)	Pitchford, Thomas E. (880)
Duncan, Kirk A (880)	McLean, Doug S. (Steeplechase)	Schuchard, Robert L. (Steeplechase)
Duncan, KIK A (000)	Mebeun, Doug D. (Dreepreenast)	

# 1974 STANFORD FRESHMAN TRACK ROSTER

NAME	EVENTS	BEST MARKS	WT	HT	AGE	HOMETOWN	HIGH SCHOOL
Allen, David A.	1 Mile	4:15.0	142	5-8	18	La Grange, Ill.	Lyons Township
Babikian, George M.	1 Mile	4:25.4	165	6-1	18	Wayne, Pa.	Skaneateles Central
Boutin, Frank J.	2, 3, 6 Mile	9:35.5	105	5-6	18	Sacramento	Rio Americano
Crowley, Stephen T.	1 Mile, 880	4:11.3, 1:55.0	155	5-11	18	Stanford	Gunn
Gonzalez, Manuel D.	100, 220	10.0, 22.7	145	5-11	18	Los Angeles	Garfield
Holmes, Marvin	100, 220	9.7, 21.4	175	5-9	19	Monrovia	Monrovia
Kolesnikow, Andrew	120 HH	14.4 (39")	225	6-3	18	Burlingame	Burlingame
Mason, Reginald, D,	440, 440 IH	50.9	144	6-0	18	Los Angeles	Fairfax
Nakada, Keith S.	Long Jump	22-8	147	5-7	18	San Mateo	San Mateo
Norton, Jeffrey A.	1,2 Mile	4:17,9:11	165	6-1	18	Los Altos	Los Altos
Olenchalk, John H.	Shot Put	57-3 (12#)	225	6-1	18	Antioch	Antioch
Parietti, Jeffrey S.	1,2 Mile	4:13, 9:15.1	124	5-10	18	Mercer Island, Wa.	Seattle Prep
Siirila, John F.	220 440	21.9, 48.8	160	6-0	18	Santa Clara	Buchser
Wingo, Scott E.	100, 220, 440	9.8, 21.9, 48.5	150	5-10	18	Santa Paula	Mt. Whitney (Visalia)

# OTHER FROSH TRACK AND FIELD CANDIDATES

Burns, Michael J. (Javelin)	
Jones, Scott T. (220, Long Jump	p)

Kuljian, Richard E. (Javelin) McColl, Duncan B. (Shot Put) Shoop, Lee E. (Mile)

-1

### **1973 POINT WINNERS**

This comparative review shows where the 1974 Cardinals will have returning pointwinning veterans, along with the events which have been hit by graduation.

EVENT	RETURNING	LOST	NEWCOMERS
100	Ken Curl		Marvin Holmes Otto Rossner
220	Ken Curl	John Anderson	Marvin Holmes Otto Rossner
440	John Kessel Bruce Henry	John Anderson	John Siirila Scott Wingo
880	Vernell Jackson Bruce Wolfe Jim Bordoni	Brian Mittelstaedt	Steve Crowley
	Ben Scheibe ('72 point	t winner)	
Mile		Brian Mittelstaedt Les McFadden	Steve Crowley Jeff Parietti
2 Mile-3 Mile -6 Mile	Tony Sandoval Mark McConnell Jack Bellah	Brian Mittelstaedt	Jeff Norton Frank Boutin
Steeplechase	Bob Hayman ('72 point winner)	Kurt Schoenrock Dick Day	
120 HH	Dave Bagshaw		Andy Kolnesnikow
440 IH	Dave Bagshaw Matt Hogsett Kenny Kring		
Shot Put		Terry Albritton Ralph Bakkensen	John Olénchalk
Discus	Jim Royer	Jim Howard Pete Dreissigacker	
Javelin	Steve Hopkins Richard Larson		Mike Burns Rick Kuljian
High Jump	Robert Laney	Tom Anderson	
Long Jump	Kenny Kring	Tom Anderson	Keith Nakada
Triple Jump	Mike Hall Derek Toliver	Rod Utley Mel Ho	
Pole Vault	Kenny Kring Chuck Harwood Phil Hubbard		
Decathlon	Kenny Kring		

#### SUMMARY OF 1974 TRACK AND FIELD PROSPECTS

#### TRACK EVENTS

THE SPRINTS	1	00	22	0
	1973 Best	Lifetime	1973 Best	Lifetime
KEN CURL	9.4	9.3	21.0	21.0
MARVIN HOLMES	9.7	9.7	21.4	21.4
OTTO ROSSNER	9.8	9.8	22.1	22.1
SCOTT WINGO	9.8	9.8	21.9	21.9

OUTLOOK: Veteran Kenny Curl heads up a more than representative crew of sprinters with frosh football ace Marvin Holmes and J.C. transfer Otto Rossner the other top candidates. Curl showed great improvement last season, but still might be just a little short of his full potential. Captain John Anderson, a point-winner in the 220 in '73, is gone, but Holmes and Rossner should more than take up the slack. The sprints should be stronger for the Cards in '74, but, as usual, the Pac-8 is loaded with world class runners.

440 YARD RELAY TEAM: Curl, Holmes and Rossner will be joined by either Scott Wingo, Manuel Gonzales (10.0) or Matt Hogsett, giving Stanford the promise of a swift sprint relay team. This event should be "much improved" over a year ago, as the Cards should have a better than even chance to start off with a 5-0 margin in most meets.

#### 440 YARD DASH

	1973 Best	Lifetime
JOHN KESSEL	49.1	48.5 (47.4r)
MATT HOGSETT	49.9	47.7r
BRUCE HENRY	48.8	48.8
SCOTT WINGO	48.5	48.5
JOHN SIIRILA	48.8	48.8

OUTLOOK: There is little doubt that this will be the "most improved" event for the Cards this year, especially from the standpoint of depth. Wingo and Hogsett have both been registering swift times in early season workouts, and, when Hogsett concentrates on the flat race, he has the potential to lead the pack. Wingo is a talented frosh and should be a point-winner wherever he is placed, from the 100 to the 440.

MILE RELAY: For the first time in several seasons Coach Payton Jordan should be able to put a talented mile relay quartet on the track without "stealing" from other events. No less than four runners were being clocked under 49.0 in the early season, and the coaches hope that most of them can drop below 48.0 with more conditioning. With a little luck and good health, any four man combination from this group could shoot at the all-time Stanford mark of 3:10.5. Bruce Henry will be eligible in the spring quarter.

#### 880 YARD RUN


	1973 Best	Lifetime
VERNELL JACKSON	1:53.0	1:53.0
BEN SCHEIBLE		1:55.7 ('74)
STEVE CROWLEY	1:55.0	1:55.0

OUTLOOK: For the past two years Brian Mittelstaedt has "dropped down" into this event to give the Cards a chance for points when badly needed. With Mittelstaedt gone, the pressure will swing to Jackson and Scheible both capable runners. Freshman Crowley might just have the most potential here, but virtually every other team in the Pac-8 will be running a "super star" in this race.


### MILE RUN

	1973 Best	Lifetime
TONY SANDOVAL	-	4:12.5 ('74)
STEVE CROWLEY	4:11.3	4:11.3
MARK McCONNELL	4:17.0	4:16.6

OUTLOOK: With Mittelstaedt and Les McFadden now departed, the Cards are also looking for help in this event. Sandoval should run under 4:10, but he is also needed badly in the 2-mile. Crowley comes along with great high school credentials, but he must come of age in a hurry. McConnell has talent here, too, but like Sandoval, the longer the distance the better his chance. The concensus is that the Stanford depth here will be more than adequate, but the lack of an outstanding runner will most certainly be felt. Freshmen Jeff Parietti (4:13) and Dave Allen (4:15) both placed in their high school state meets in '73.



FROSH SPRINTER AND FOOTBALL ACE MARVIN **HOLMES** thrives on competition.



FRESHMAN SCOTT WINGO will shine in the 220 and 440 and make solid contributions in both relays.

SPRINTER OTTO ROSSNER is a J.C.

transfer who is quick out of the blocks.

#### 2-MILE, 3-MILE, 6-MILE

2 Mile		3 M	lile	6 Mile	
1973 L	ifetime	1973	Lifetime	1973	Lifetime
9:01.0	9:01.0	13:48.8	13:48.8	28:58.6	28:58.6
9:02.0	9:02.0	13:57.6	13:57.6	-	-
9:04.9	9:04.9	14:12.0	14:12.0		
9:11.0	9:11.0				
	1973 L 9:01.0 9:02.0 9:04.9	2 Mile 1973 Lifetime 9:01.0 9:01.0 9:02.0 9:02.0 9:04.9 9:04.9 9:11.0 9:11.0	1973 Lifetime         1973           9:01.0         9:01.0         13:48.8           9:02.0         9:02.0         13:57.6           9:04.9         9:04.9         14:12.0	1973         Lifetime         1973         Lifetime           9:01.0         9:01.0         13:48.8         13:48.8           9:02.0         9:02.0         13:57.6         13:57.6           9:04.9         9:04.9         14:12.0         14:12.0	1973         Lifetime         1973         Lifetime         1973           9:01.0         9:01.0         13:48.8         13:48.8         28:58.6           9:02.0         9:02.0         13:57.6         13:57.6         -           9:04.9         9:04.9         14:12.0         14:12.0         -

OUTLOOK: McConnell and Sandoval should both be able to run under 9:00 anytime they choose. They thrive on the longer distances, and there will necessarily be some shuttling as Coach Jordan tries to spread his talent as far as possible. Sandoval should reach a peak this year, following an outstanding cross country season, and both he and McConnell should be moving toward the top on the Stanford time charts in the distance races. Bellah also has potential here, but he will be needed in the steeplechase, too. Freshman Jeff Norton is another possibility, and Coach Marshall Clark thinks that this Los Altos youngster might cause a few surprises.

### 3000 METER STEEPLECHASE

	1973 Best	Lifetime
JACK BELLAH	9:41.0	9:41.0
DOUG McLEAN	10:26.8	9:49.8 ('74)
BOB HAYMAN	_	9:49.0
GEORGE BABIKIAN		10:09.5 ('74)

OUTLOOK: The loss of Kurt Schoenrock and Dick Day will be felt in this event, but Jack Bellah may be stronger here than in the flat races. Doug McLean has shown marked improvement through the fall and winter months and could also be a favorable addition here. Bob Hayman, a point winner in this event from the 1972 season, and freshman George Babikian are other possibilities. The "Steeple" will only be scored in selected Stanford meets this season and the Pacific-8 Championships, so the coaches are looking more seriously for two and three milers.

#### 120 YARD HIGH HURDLES

	1973 Best	Lifetime
DAVE BAGSHAW	14.0	14.0
GREGG DENSMORE	15.0	15.0
ANDY KOLESNIKOW	14.4 (39")	14.4 (39")

OUTLOOK: Anytime Dave Bagshaw steps into the blocks, the Cards have a good thing going. Bagshaw's grace and style are the envy of many jurdlers, but he doesn't possess a sprinter's speed. He should be able to dip under 14.0, but Rick Tipton's school record of 13.7 might be out of reach. Gregg Densmore has potential, but anything below 15.0 has been eluding him. Big Andy Kolesnikow, a highly touted frosh footballer, brings good high school credentials with him and has caught the eye of the coaches in early conditioning. With Bagshaw at his best and a little help from Densmore and Kolesnikow, this should be a strong event for the Cards.

### 440'INTERMEDIATE HURDLES

MIKE HALL


	1973 Best	Lifetime
DAVE BAGSHAW	52.6	52.6
ATT HOGSETT	53.0	53.0
KENNY KRING	54.2	53.9

OUTLOOK: This is Bagshaw's best event and will probably be where the Cards will win points most consistently. Dave's long-striding style is perfectly suited to this race, and he should lower his best of 52.6 and start aiming toward Randy White's Stanford record of 50.7 in the early going. Matt Hogsett also has great potential here, but the flat races will probably demand more of his time and concentration, When possible, decathlete Kenny Kring will be entered here to pick up any points that are available.

	FIELD EVENT	S
HIGH JUMP		
	1973 Best	Lifetime
BOB LANEY	6-4	6-41/2
DAVE BAGSHAW	6-0	6-5

OUTLOOK: The days of 7-footer Peter Boyce are long gone and fondly remembered! A year ago, long jumper Tom Anderson could pick up a stray point or two here with a 6-6 leap, but even that possibility seems remote this time around. Senior Bob Laney is a most willing competitor, but his best of 6-41/2 will not be enough in most meets. His improvement is the only hope here, except that Dave Bagshaw might come over and jump on occasion with a life best of 6-5, Junior Mike Hall may be a pleasant surprise in this event.

6-4 ('74)



FROSH SHOT PUTTER JOHN OLENCHALK should go beyond 50-0 in the '74 campaign.



SENIOR DISCUS THROWER JIM ROYER established an all-time best in the early season with a heave of 166-4.

POLE VAULTER CHUCK HARWOOD will be out to improve on a previous best of 14-0.



# TRIPLE JUMP

	1973 Best
KENNY KRING	23-43/4
KEITH NAKADA	22-8
MIKE HALL	21-91/2

OUTLOOK: The loss of Tom Anderson will be felt here, but Kenny Kring will concentrate on this event and should leap consistently beyond 23-0. Backup help will come from freshman Keith Nakada who should improve on a high school best of 22-8 and junior Mike Hall, primarily a triple jumper. The Cards will gather some points here, but the Pac-8 is always loaded with crack long jumpers.

Lifetime 23-43%

22-9 ('74)

22-8

#### TRIPLE JUMP

	1973 Best	Litetim
MIKE HALL	47-81/2	47-81/2
DEREK TOLIVER	47-111/2	47-115

OUTLOOK: The loss of Rod Utley leaves Stanford without a 50-0 triple jumper, but Mike Hall and Derek Toliver both have that potential. Before that, though, they have to pass 48-0 and 49-0, so there is much work to be done here. The Pac-8 had no less than six jumpers soaring beyond 50-0 last year, so first place points might be out of reach.

#### POLE VAULT

	1973 Best	Lifetime
KENNY KRING	14-71/4	15-11/2
CHUCK HARWOOD	14-0	14-0
PHIL HUBBARD	14-0	14-61/2

OUTLOOK: Kring, with a best of 15-11/2, should get some points early for the Cards in this event. Chuck Harwood should be surpassing his 1973 mark of 14-0 to be competitive in most meets. Phil Hubbard has a best of 14-61/2 and will make a contribution here in the early season against Fresno State and San Jose State. But, he will graduate at the end of winter quarter, leaving Kring and Harwood to handle the chores against the 17-0 and 16-0 jumpers of the Pac-8.

#### SHOT PUT

1973 Best JOHN OLENCHALK 57-3 (#12) 45-91/2 TOM BANDUCCI

Lifetime 47-7 (74) 47-111/2 ('74)

OUTLOOK: Stanford record holder Terry Albritton decided to "sit out" this season to set up a timetable for the '76 Olympics in Montreal. His point-winning throws of beyond 60-0 will leave a void in this event that will be hard to cover. Freshman John Olenchalk has some speed and power, but a high school throw of 57-3 is translated to something less than with the 16-pounder. Tom Banducci is another possibility here, but points will be sparse in this event.

#### DISCUS

JIM ROYER

1973 Best Lifetime 166-4 ('74) 164-8

OUTLOOK: Jim Howard, like Albritton, decided that '74 was a year to save eligibility, and with him went a best of 174-2, good for 5th on the all-time Stanford list. Pete Dreissigacker (169-2) is also gone, and Albritton also had point-winning potential at 166-3. Jim Royer, the senior with a best of 166-0, will now handle this event along and his early work this spring has been impressive. Coach Jordan looks for an early throw of better than 170-0 and steady improvement beyond that. Royer will pick up points here, but the Pac-8 was won at 209-7 and four other throwers were better than 180-0!

#### JAVELIN

STE RIC

	1973 Best	Lifetime
VE HOPKINS	221-2	224-9 ('74)
K LARSON	207-2	209-11

OUTLOOK: Steve Hopkins has been a steady performer in this event for the past three years, but his best effort is still ahead. His showings in early conditioning have been impressive, and the coaches look for consistent performance beyond 230-0. Rick Larson will add some depth here, but he does not become eligible till spring quarter.

#### DECATHLON

KENNY KRING

1973 Best 7151

OUTLOOK: Kenny Kring, second only to Oregon's NCAA champion Craig Brigham and one of the most outstanding tenevent men in the country gives old-time Stanford fram someone to com-pare with Bob Mathias. Kring has a life best of 7243 points and he is superb in all the track events and the jumps. Only his size (6-0 and 172) limits his achievement in the weights, or he could challenge for supremacy in the decathlon. Kring finished ninth in the NCAA Championships at Baton Rouge last year and is a good bet to improve on that in '74.

Lifetime 7243

14

# 1974 STANFORD TRACK AND FIELD COACHING STAFF

### PAYTON JORDAN Head Coach (18th Year)

The extremely successful coach of the 1968 United States record-breaking Olympic track and field team, Payton Jordan has been a tireless worker in developing champions in this country for more than 30 years.

Jordan molded the U.S. contingent into a cohesive unit which won more medals and broke more records than any other team in history. But, Payton's accomplishments prior to his selection as Olympic coach are, perhaps, even more impressive.

During the summer of 1967 the National Association of Intercollegiate Athletics elected the former all-time great sprinter to its Hall of Fame for his coaching efforts at Occidental College. In his ten years at Oxy (1946-56) Jordan produced ten league championships, two NAIA titles and a 4th place finish in the NCAA finals. The path that took him to head coach at Occidental, and later to Stanford, began at the University of Southern California, where he was a three-sport star. Even before enrolling at SC, Payton had clocked times of 9.6 in the 100 and 21.1 in the 220 at Santa Monica Junior College. During the next two years on the Trojan campus, he captained the track squad, played rugby and started at halfback on a strong Trojan football team. After graduation, he ran the 100 in 9.5 to set a world record for grass tracks and later ran an unofficial 9.3 on a dirt track. In the service, he was an All-American halfback while competing for the Iowa Naval Air Station.

After his brilliant ten years at Occidental, Jordan moved to Stanford in 1957. In his 17 years on "The Farm" he has steadily built up the track and field program in the face of increasing academic pressures and rising admission standards. Competing in the Pacific-8, the toughest athletic conference in the country, Stanford has consistently held its own, a particular highlight being a 2nd place finish in the 1963 NCAA championships. The Cards always seem to produce a number of "world class" athletes, the most recent of which have been high jumper Peter Boyce, discus throwers Dave Weill and Bob Stoecker, sprinter Larry Questad and miler Ernie Cunliffe. Boyce, Weill, Questad and Cunliffe were all Olympians.

Jordan also has entensive experience on the international level. Five summers ago, he helped prepare the Yugoslavian National team for the European Championships in which it earned its first individual Gold Medal. A decade earlier, he helped the Greek Team prepare for the Olympics. During the 1964 Olympic Games, Payton was first assistant coach. He also assisted the U.S. team in the Maccabiah Games in 1965, the U.S. World Games team four years ago and coached the U.S. Deaf Games team in 1965 before being named head coach of the U.S. 1968 Olympic team.

Payton is remembered by many as the organizer and motivating force behind the fabulous United States vs. USSR competition in Stanford Stadium in 1962, often referred to as the most outstanding track and field event ever held in Northern California. The two day event attracted more than 150,000 spectators and added up to the most inspiring and emotional athletic meeting outside of an Olympic Games.

Elected President of the National Collegiate Track Coaches Association in 1958, Payton has been a vice president of the International Association since 1966. He has also worked on the U.S. Olympic Committee since 1961 and on the NCAA Rules and AAU track and field committees for four years each. A founder of the Southern California Striders, the 55-year-old Jordan virtually introduced indoor track and field competition to the San Francisco Bay Area.

Payton is the author of several articles and two books on Track and Field, including "Champions in the Making" which he co-authored with Stanford assistant track coach Bud Spencer in 1968. The likeable Jordan picked the 1972 winter indoor season for his competitive "comeback," winning a pair of 60-yard dashes in the excellent "senior" time of 7.1. At the San Diego Indoor Meet on February 19, The Coach made it a "triple slam," winning again over a classy field in the World Record Senior time of 7.0. Payton went one better in January and February of 1974, sprinting to victory in the San Francisco Cow Palace and then realizing a two-year ambition of stopping the clocks in 6.9 in another winning effort in San Diego.

In the summer of 1972, he was suitably honored by being named to the United Savings-Helms Hall of Fame in Los Angeles for his many years of achievement and contribution to athletics.

PAYTON JORDAN, now in his 18th year at Stanford, was the coach of the 1968 United States Olympic Team in Mexico City and was just re-

cently named to the United Savings-Helms Athletic Hall of Fame.

# MARSHALL L. CLARK

#### Assistant Coach Head Cross Country Coach (6th Year)

The highly successful coach of Stanford's Cross Country Team for the past six years, Marshall Clark brings unmatched enthusiasm and dedication into the Track and Field program as an assistant to Coach Pavton Jordan.

Clark met with almost instant success in his first year as Head Cross Country Coach in 1968, guiding the Cards through an undefeated season and into a 2nd place finish in the NCAA Championships behind Villanova. That year, Marshall turned out the first two Stanford Cross Country All-Americans since 1964, Brook Thomas and Greg Brock. Brock repeated the honor in 1969 and Don Kardong followed as another All-American in 1970. To earn his recognition, Kardong was a 3rd place finisher in both the NCAA and AAU Championships in the winter of 1970-71.

In 1969 and 1970, Coach Clark's Cross Country Team finished third in the Pac-8 Championships. Just like Jordan, Marshall is a graduate of the University of Southern California, where he received a B'S: degree in 1957 and a Masters in 1958. The lanky Cardinal Coach lettered on the Trojan Track and Cross Country Teams of 1955, '56, and '57 and was a member of the 1955 NCAA champion-ship squad. Marshall competed three years for the Southern California Striders, excelling in both the 440 and 880.

Clark spent his next ten years coaching Track and Cross Country at Los Altos High School in La Puente and at Monterey's Seaside High School. He headed the Los Altos track programs for nine years, before moving to Seaside in 1967. His cross country teams had an overall record of 79-18, while his track squads compiled a 56-31-1 mark. Marshall piloted six league championship cross country teams during that span, winning one CIF Southern Section Title, and three league championships in track.

In February, 1972 Marshall was accorded the honor of leading a contingent of United States athletes to Moscow for a three day International competition. With twelve nations represented, American Tommy White, under Clark's direction, skipped over the 60 meter high hurdles in the world record time of 7.4.

Clark is married and the father of 3 children.



# BUD SPENCER

Assistant Track and Field Coach

Bud Spencer, one of the greatest runners ever to attend Stanford, works with the Card sprinters, burdlers and quarter milers. En route to the 1928 Olympic Games, Bud shattered a 12-year old world record for

400 meters and then went on to win the NCAA 440 yard championship. His swift leg on the 1600 meter relay team helped bring the United States a Gold Medal, and he later anchored a record-breaking mile relay quartet in the U.S. vs. British Empire Games. Spencer is the co-author of "Champions in the Making" with Head Coach Payton Jordan.

Bud also has his own personal Assistant Coach, the ever alert "Pooba", who also serves as the inspirational team mascot!



# VERN GAMBETTA

# Assistant Track and Field Coach

Vern Gambetta, formerly an outstanding athlete at Fresno State, was a welcome addition to the Stanford coaching staff last fall. While pursuing a Masters Degree in Education on The Farm, Vern, not only

tutors the Stanford athletes, but he also finds time for his own conditioning program toward decathlon competition in the late spring and summer.

A most versatile assistant, he concentrates on the jumps and the weight program and works closely with fellow decathlete Kenny Kring in his 10-event sessions.

According to Head Coach Payton Jordan, "Vern is a most unselfish individual and an outstanding young coach. He has been of great assistance to Marshall and me, and his participation has made it possible for each of us to concentrate in more detail with each of our competitors."

### STANFORD STADIUM

All of Stanford's home track and field meets are held on the campus in historic Stanford Stadium, one of the largest and finest arenas of its kind in the country. The Stadium was built in 1921 with a seating capacity of 60,000 which, through subsequent additions, has now been raised to almost 90,000.

Stanford Stadium is the home of Stanford football in the fall, but it is internationally known as a track and field facility. In the fall of 1970 a rubber based "Medalist" running surface was installed on the 440 yard oval, and "Tartan" surfaces were installed for all field event runways and takeoff areas. The discus and shot put rings are cement circles. These improvements have brought Stanford Stadium into the "all-weather" category where track and field facilities are concerned, and, according to Coach Payton Jordan, "We have not missed a day of practice due to weather since our new surfaces were installed." In the recent past, Stanford track meets have had to be moved to the all-weather facilities of either Foothill College or San Jos State. This will not be the case for any future meets scheduled for Stanford Stadium.

Since its construction, the Stadium has been the site of several national and international meets, among the most recent the 1960 United States Olympic Trials and the 1962 Dual Meet between the Soviet Union and the United States. These two events broke all previous standards in the United States for attendance, caliber of competition, color and drama.

#### STANFORD STADIUM TRACK AND FIELD RECORDS

100-Yard Dash	9.3	Dennis Johnson, San Jose State	1961
	20.7	Warren Edmonson, UCLA	1972
220-Yard Dash	20.7	Larry Questad, Stanford	
		Tom Smith, San Jose State	1965
440-Yard Dash	45.4	Edesel Garrison, USC	
880-Yard Dash	1:47.7	Rick Brown, California	1972
Mile Run	4:00.1	Keith Forman, Oregon	1963
2-Mile Run	8:45.2	Greg Brock, Stanford Don Kardong, Stanford	1970 1970
3-Mile Run	13:12.8	Gerry Lindgren, Washington State	1966
120-Yard High Jurdles	13.7	Charles Rich, UCLA	1972
440-Yard Intermediate	51.0	Roger Johnson, UCLA	1966
Hurdles	51.0	Roger Johnson, OCLA	1900
440-Yard Relay	40.0	UCLA (Okeye, Frey, Copeland,	1966
		Jackson)	
Mile Relay	3:06.7	UCLA (Echols, Williams, Gaddis, Brown)	
100-Meter Dash	10.4	Charlie Tidwell, Kansas	1960
		Ray Norton, SCVYV	1960
200-Meter Dash	20.5	Stone Johnson, Grambling	1960
		Ray Norton, SCVYV	1960
400-Meter Dash	46.0	Jack Yerman, California	1960
		Otis Davis, Emerald Empire AA	1960
800-Meter Run	1:46.4	Jerry Siebert, USA	1962
1500-Meter Run	3:39.9	Jim Beatty, USA	1962
5000-Meter Run	13:55.6	Pyotr Bolotnikov, USSR	1962
10,000 Meter Run	29.17.7	Pyotr Bolotnikov, USSR	1962
3,000-Meter Steeplechase	8:42.0	Bill Koss, Washington	1972
20-Kilometer Walk	1h 37m 51.3s	Vladimir Golubnichay, USSR	1962
110-Meter Hurdles	13.4	Lee Calhoun, unattached	1960
		Jerry Tarr, USA	1962
400-Meter Hurdles	49.5	Glenn Davis, Ohio Track Club	1960
4x100-Meter Relay	39.6	United States (Hayes Jones, Homer Jones, Hayes, Drayton)	1962
4x400-Meter Relay	3:03.8	United States (Saddler, Cawley, Archibald, Williams)	1962
Shot Put	66-111/4	Doug Lane, USC	1972
Discus Throw	200 ft. 1 inch	Al Oerter, USA	1962
Hammer Throw		Harold Connolly, USA	1962
Javelin Throw	277 ft. 7 inches	Al Cantello, US Marines	1960
Pole Vault	16-91/2	Kirk Bryde, Washington	1972
Long Jump	26 ft. 9 inches	Ralph Boston, USA	1962
High Jump	7 ft. 5 inches	Valeriy Brumel, USSR	1962
Triple Jump	54 ft. 5½ inches	Vladimir Goryaev, USSR	1962
Decathlon	7,830 points	Vasily Kuznetsov, USSR	1962

# ALL-TIME STANFORD UNIVERSITY TRACK AND FIELD RECORDS

100 Yard Dash	Larry Questad	9.3	1963, 1
220 Yard Dash	Larry Questad	20.6 seconds	1963
440 Yard Dash	Ben Eastman	46.4 seconds	1932
380 Yard Run	Ernie Cunliffe	1:47.3	1960
Mile Run	Duncan Macdonald	3:59.6	1970
2-Mile Run	Don Kardong	8:37.8	1971
3-Mile Run	Don Kardong	13:20.8	1971
5-Mile Run	Don Kardong	28:00.6	1971
20 Yard High Hurdles	Rick Tipton	13.7	1971
110 Meter High Hurdles	Bob Mathias	13.8 seconds	1952
220 Yard Low Hurdles	Sam Klopstock	23.2	1934
	Jack Weiershauser	23.2	1937
40 Yard Intermed. Hurd.	Randy White	50.7	1971
16 Pound Shot Put	Terry Albritton	61-61/2	1973
Discus Throw	Dave Weill	193 feet, 2 inches	1963
Pole Vault	Jim Eshelman	16 feet, 11¼inches	1967
High Jump	Peter Boyce	7-3	1968
Long Jump	Dan Moore	25 feet, 9½ inches	1962
Javelin Throw	Tom Colby	265-8	1969
Friple Jump	Allen Meredith	52-3	1970
Steeplechase	Harry McCalla	8:59.6	1963
	Brook Thomas	8:59.6	1970
440 Yard Relay	Eric Frische	39.7	1965
	Dale Rubin		
	Bob McIntyre		
	Larry Questad		
880 Yard Relay	Bob McIntyre	1:24.6	1965
(4 x 220)	Dale Rubin		
	Eric Frische		
	Larry Questad		
One Mile Relay	Charles Shaw	3 minutes, 10.5 seconds	1940
(4 x 440)	Ernie Clark		
	Craig Williamson		
	Clyde Jeffrey		
	Terry Fredrickson	3 minutes, 10.5 seconds	1965
	Dale Rubin	5 minutes, 10.5 seconds	1905
	Bob McIntvre		
	Ken Fraser		
2 Mile Relay	Bob Miltz	7 minutes, 23.5 seconds	1964
	Bill Pratt	7 minutes, 25.5 seconds	1704
(4 x 880)	Harlan Andrews		
	Harry McCalla		
Curint Modlay Balay	Don Chesarek	3 minutes, 21.9 seconds	1958
Sprint Medley Relay (440-220-220-880)	Chuck Cobb	5 minutes, 21.9 seconds	1950
(440-220-220-880)	Dean Smith		
N II D I	Ernie Cunliffe	0 minutes 40 6 masses to	1960
Distance Medley Relay	Bob Besse	9 minutes, 40.6 seconds	1900
(440-880-1320-1 mile)	Rich Klier		
	Norm Lloyd		
	Ernie Cunliffe	1.6.10.1	10/2
4 Mile Relay	Bob Miltz	16:43.4	1963
(4 x 1 mile)	Bill Pratt		
	Harlan Andrews		
	Harry_McCalla		
Decathlon	Bob Mathias	7,887 points	1952
Pentathlon	Kenny Kring	3,150 points	1973

# ODD DISTANCES

# (Not commonly contested in regular meets)

	Jim Ward	36.2 seconds
352 Yards	Ben Eastman	36.4 seconds
	Ray Malott	36.4 seconds
660 Yards	Ernie Cunliffe	1:17.8
1320 Yards	Norm Lloyd	2:56.3
Six Laps	Greg Brock	6:28.7
330 Yard	Steve Cortright	37.0
Intermed, H	lurdles	

# **1974 DUAL MEETS**

		IS AND RECORDS		
FRESNO STATE VS. ST	ANFORD		Marc	h 2 at Fresno
	DUAL MI	EET RECORDS		
Event	Mark	Record Setter & Sc	hool	Year
100 Yards	9.4	Mike Agostini	(F)	1957
220 Yards	20.4	Mike Agostini	(F)	1957
440 Yards	47.4	Ray Malott	(S)	1938
880 Yards	1:47.8	Ernie Cunliffe	(S)	1960
Mile	4:05.6	Harry McCalla	(S)	1963
2-Mile	8:47.4	Don Kardong	(S)	1970
3-Mile	14:27.5	Joe Dunbar	(F)	1968
3,000 M. Steeplechase	9:32.6	Kurt Schoenrock	(S)	1973
High Hurdles	14.1	Ancel Robinson	(F)	1957
440 IM Hurdles	51.3	Randy White	(S)	1971
Pole Vault	17-01/2	Erkki Mustakari	(F)	1968
High Jump	7-3	Peter Boyce	(S)	1968
Long Jump	25-1	Tom Anderson	(S)	1971
Triple Jump	50-2	Rod Utley	(S)	1972
Shot Put	57-1134	Terry Albritton	(S)	1973
Discus Throw	188-61/2	Dave Weill	(S)	1962
Hammer Throw	185-3	Keith Tice	(F)	1972
Javelin Throw	246-7	Tom Colby	(S)	1969
440 Yard Relay	40.6	Bryant Craig Nickolas, Newman	(F)	1964
Mile Relay	3:11.4	Lassen, Cunliffe, Lloyd, Chesarek	(S)	1958

Past Results: 26 meets-25 won by Stanford, 1 by Fresno State Longest winning streak: Stanford has won the last 21 meets Biggest winning score: Stanford 128, Fresno State 31, 1973 Smallest winning margin: Stanford 66 2/3, Fresno State 64 1/3, 1958

1934	76 13/15-53 2/15	1956	67 1/2-63 1/2	1968	78-66
1936	93 1/2-37 1/2	1957	70-61	1969	108-40
1937	98-33	1958	66 2/3-64 1/3	1970	44-34 1/2
1938	91 1/2-39 1/2	1959	111-20	(Trian	gular) Ore. 123 1/2
1942	54-76	1960	95 1/4-34 3/4	1971	120-25
1943	82 1/2-48 1/2	1961	96-35	1972	100-63
1951	77 2/5-53 3/5	1963	97-48	1973	128-31
1953	92 5/6-37 1/6	1964	80-65		
1954	68-63	1965	111 1/3-32 2/3		
1955	82 1/3-48 2/3	1966	111-34		

FIELD EVENTS	TRACK EVENTS
Pole Vault 1:15	Steeplechase 1:
Long Jump 1:15	440 Relay 2:
Shot Put 1:30	Mile Run 2:
Javelin 1:30	120 Yard Hurdles 2:
Discus Throw 2:15	440 Dash 2::
Triple Jump 2:15	100 Dash 2:
High Jump 2:30	880 Run 2:-
	440 Yard Hurdles 2::
	220 Dash
	#2 or 3-Mile 3:
#Distance by mutual agreement	*440 Weightman Relay 3:
* Non-scoring event	Mile Relay 3:

STANFORD VS. SAN JO	March 9 at San Jose			
	DUAL ME	ET RECORDS		
Event	Mark	Record Setter & Sch	iool	Year
100 Yards	9.3	Dennis Johnson	(SJS)	1961
220 Yards	20.2	Ray Norton	(SJS)	1961
440 Yards	45.7	Tom Smith	(SJS)	1966
880 Yards	1:49.7	Mike Gibeau	(SJS)	1963
Mile	4:02.3	Ernie Cunliffe	(S)	1960
2-Mile	8:45.2	Greg Brock Don Kardong	(S) (S)	1970 1970
3,000 M. Steeplechase	9:06.8	Darold Dent	(SJS)	1970
High Hurdles	13.8	George Carty	(SJS)	1971
440 IM Hurdles	51.7	Randy White	(S)	1971
Shot Put	61-51/4	Terry Albritton	(S)	1973
Discus Throw	187-6	Dave Weill	(S)	1962
Javelin Throw	240-111/2	Art Batchelder	(S)	1962
Long Jump	24-91/2	Tom Anderson	(S)	1971
Triple Jump	50-61/2	Adrian Porter	(SJS)	1969
High Jump	7-0½	Peter Boyce	(S)	1968
Pole Vault	16-7	Bob Richards	(SJS)	1971
440 Yard Relay	40.5	Cox, Forbes, Ward, Questad	(S)	1966
Mile Relay	3:12.0	LeFall, Gibeau, Groothoff, Middlet	(SJS) on	1963

Past Results: 21 meets-8 won by Stanford, 13 by San Jose State

Longest winning streak: 7 by San Jose State, 1959-1964.

Biggest winning streak. 7 by San Jose State, 155-1504. Biggest winning score and largest winning margin: Stanford 115-1/2, San Jose State 14-1/2, in 1941. Smallest Winning margin: Stanford 77, San Jose State 68 in 1971

1940	110-21	1959	48 1/2-82 1/2	1965	81 1/2-63 1/2
1941	115 1/2-13 1/2	1960	60-71	1966	82 1/2-62 1/2
1942	46-85	1961	42 2/3-86 1/2	1968	51-94
1943	92 2/3-37 1/3		51 1/2-79 1/2	1969	54-91
1947	53-78	1962	61-70	1970	67-87
1948	70-61	1963	69-76	1971	77-68
1955	86 1/2-44 1/2	1964	60-85	1973	58-87



HALF-MILERS VERNELL JACKSON (left) and BRUCE WOLFE will be aiming at the 1:50.0 mark this spring.

OCCIDENTAL VS. STANFORD March 30 at Occidental					
	DUAL ME	ET RECORDS			
Event	Mark	Record Setter &	School	Year	
100 Yards	9.4	Doug Smith	(0)	1961	
220 Yards	21.0	Steve Haas	(0)	1963	
440 Yards	46.8	Hugh Brown	(0)	1971	
880 Yards	1:47.8	Ernie Cunliffe	(S)	1960	
Mile	4:08.0	Don Kardong	(S)	1971	
2-Mile	8:49.4	Arvid Dretz	(S)	1971	
3-Mile	No Record	Established			
3,000 M. Steeplechase	9:21.2	Kurt Schoenrock	(S)	1973	
High Hurdles	14.1	Chuck Cobb	(S)	1958	
440 IM Hurdles	51.3	Randy White	(S)	1971	
Pole Vault	16-21/4	Andy Steben	(O)	1968	
High Jump	7-01/2	Peter Boyce	(S)	1968	
Long Jump	25-1	Tom Anderson	(S)	1971	
Triple Jump	49-7	Ian Arnold	(S)	1968	
Shot Put	59-9	Terry Albritton	(S)	1973	
Discus Throw	194-6	Dave Weill	(S)	1963	
Javelin Throw	246-7	Tom Colby	(S)	1969	
440 Yard Relay	41.3	Tipton, Francis McNair, Storek	(S)	1969	
		Tipton, McNair, Shaw, Francis	(S)	1971	
Mile Relay	3:12.4	Blaylock, Farmer Haas, Cerveny	, (O)	1961	

1951

Past Results: 18 meets-8 won by Stanford, 10 by Occidental Longest winning streak: Occidental won eight meets between 1954 and 1961 Biggest winning score and largest winning margin: Stanford 109, Occidental 35 in 1971 Smallest winning margin: Stanford 65, Occidental 66 in 1955:

iest winning margin.	Stanford 72 1/2, Occidental 71 1/2 in 1963; Occidental 73, Stanford 72 in 1970					
63-68	1958	52 2/3-78 1/3	1970	72-73		

1953	79-52 93 2/3-37 1/3 53-78	1960	54-77 62 1/3-68 2/3 55 1/2-75 1/2	1972	109-35 101-44 100-54
	65-66		72 1/2-71 1/2		
1956	47 1/2-83 1/2	1968	85-60		
1957	59-72	1969	86-58		



STANFORD VS. UCLA April 20 at Stanfo (Double Dual Meet with California and U.S.C.) DUAL MEET RECORDS						
Event	Mark	Record Setter & Scl	hool	Year		
100 Yards	9.3	Warren Edmonson	(UCLA)	1972		
220 Yards	20.9	Len Dobson Norman Jackson (Around Curve)	(UCLA) (UCLA)	1963 1966		
110 X 1	46.5	Benny Brown	(UCLA)	1972		
440 Yards	40.5	Ernie Cunliffe	(S)	1960		
880 Yards	4:00.3	Bob Day	(UCLA)	1966		
Mile	8:49.0	Bob Day	(UCLA)	1965		
2-Mile	13:51.4	Dan Preston	(UCLA)	1969		
3-Mile	9:09.0	Brook Thomas	(S)	1970		
3,000 M Steeplechase High Hurdles	13.9	Rick Tipton Charles Rich	(S) (UCLA)	1971 1973		
440 IM Hurdles	51.2	Randy White	(S)	1971		
Pole Vault	17-3/4	Francois Tracanelli	(UCLA)	1971		
High Jump	7-1/4	Rick Fletcher	(UCLA)	1971		
Long Jump	26-0	James McAllister	(UCLA)	1971		
Triple Jump	52-3	Milan Tiff	(UCLA)	1973		
Shot Put	62-9	Mark Ostoich	(UCLA)	1971		
Discus Throw	194-6 (on sl	ope)Dave Weill	(S)	1963		
Javelin Throw	237-10	Rafer Johnson	(UCLA)	1958		
440 Yard Relay	39.9	Welch, Robinson Echols, Collett	(UCLA)	1971		
Mile Relay	3:07.4	Gaddis, Edmonson Brown, Smith	(UCLA)	1972		

Past Results: 37 meets-18 won by Stanford, 19 by UCLA Longest winning streak: Stanford won the first 8 from 1934-41. UCLA won 8 from 1966-73
Largest winning margin: Stanford 28, UCLA 115 in 1967
Biggest winning score: Stanford 28, UCLA 115 Smallest winning margin: UCLA 66, Stanford 65 in 1960

1934	87 1/3-43 2/3	1952	87-44	1967	28-115
1935	82-49	1953	72-59	1968	66-79
1936	99 1/5-31 4/5	1954	67 1/2-63 1/2	1969	66 - 88
1937	88-43	1955	62-69	1970	61-90
1938	77-54	1956	44 2/3-86 1/3	1971	37 - 108
1939	109 1/3-21 2/3	1957	46 1/2-84 1/2	1972	45 - 100
1940	90 1/3-40 2/3	1958	49 1/2-81 1/2	1973	50 - 101
1941	85 1/2-45 1/2	1959	72-59		
1942	60-71	1960	65-66		
1946	54 1/6-76 5/6	1961	36-95		
1947	53 1/3-77 2/3 .	1962	68-63		
1948	50 1/2-80 1/2	1963	80-65		
1949	74-57	1964	103-42		
1950	98 1/3-32 2/3	1965	79-66		
1951	61-69	1966	39-106		

STANFORD VS. U.S.C. (Double Dual Meet with	April 6 at UCLA				
		EET RECORDS		N/	
Event	Mark	Record Setter & Set		Year	
100 Yards	9.5	Lennox Miller	(USC)	1967	
220 Yards	20.9	Foy Draper	(USC)	1934	
440 Yards	46.3	Rex Cawley	(USC)	1961	
880 Yards	1:47.8	Ernie Cunliffe	(S)	1960	
Mile	4:03.1	Paul Schlicke	(S)	1964	
2-Mile	8:44.6	Ole Oleson	(USC)	1968	
3-Mile	No Record	Established			
3,000 M. Steeplechase	9:07.4	Rich Dyer	(USC)	1970	
High Hurdles	13.8	Earl McCullouch Jerry Wilson	(USC) (USC)	1967 1972	
440 IM Hurdles	51.7	Randy White	(S)	1971	
Pole Vault	16-61/4	Bob Seagren	(USC)	1967	
High Jump	7-0	Dean Owens	(USC)	1972	
Long Jump	25-7	Henry Hines	(USC)	1971	
Triple Jump	52-2	Maloney Samuels	(USC)	1966	
Shot Put	63-9	Dallas Long	(USC)	1961	
Discus Throw	197-10	Joe Antunovich	(USC)	1971	
Javelin Throw	256-10	Andy Barnet	(USC)	1972	
440 Yard Relay	39.4	Babb, Brown Quarrie, Deckard	(USC)	1972	
Mile Relay	3:10.5	Gibb, Buck,	(USC)	1966	

Past Results: 68 meets-26 won by Stanford, 42 by Southern California Longest winning streak: 37 by Southern California from 1933-1973 Biggest winning score: Southern California 114, Stanford 31 in 1972 Largest winning margin: Stanford 104, Southern California 18 in first meet in 1908. Smallest winning margin: Stanford 72, Southern California 73 in 1963.

Carr, Middleton

1908	104-18	1930	46 11/12-84 1/12	1954	43-88
1909	74-48;	1931	62-69	1955	45 2/3-85 1/3
	92 1/2-29 1/2	1932	49 3/4-81 1/4	1956	31 1/2-99 1/2
1910	74-47:93-29	1933	67-64:58-72	1957	59-72
1911	71 1/2-50 1/2;	1934	48 1/3-82 2/3	1958	51-80
	89-33	1935	43-88	1959	56-75
1912	74-59;	1936	44 1/2-66 1/2	1960	48-82
	86 1/2-35 1/2	1937	56 1/2-74 1/2	1961	29-104
1913	79 3/5-42 2/5;	1938	36 5/6-94 1/6	1962	52-79
	63 1/2-58 1/2	1939	50-81	1963	72-73
1919	72-41	1940	59 2/3-71 1/3	1964	50-95
1920	61-52; 77-45	1941	36-95	1965	70-75
1921	71-60;75-56	1942	36 2/3-94 1/3	1966	51-94
1922	85-46; 86-40	1946	23-108	1967	41-104
1923	75-56; 72-57	1947	36 1/4-94 3/4	1968	43-111
1924	79-52	1948	60-71	1969	43-111
1925	71 1/2-59 1/2	1949	58 5/6-72 1/6	1970	58-69
1926	63 1/2-67 1/2	1950	35 1/6-95 5/6	1971	58-86
1927	75-56	1951	49 2/3-81 1/3	1972	31-114
1928	77-54	1952	40 1/2-90 1/2	1973	73-80
1929	74-57	1953	51 1/4-79 3/4		

CALIFORNIA VS. STAI	May	May 4 at Berkeley		
	DUAL MI	EET RECORDS		
Event	Mark	Record Setter & S	School	Year
100 Yards	9.5	Don Anderson Willie White Larry Questad	(C) (C) (S)	1950 1955 1965
220 Yards	20.8	Clyde Jeffrey Hal Davis	(S) (C)	1939 1942
440 Yards	46.9	Dave Archibald	(C)	1964
880 Yards	1:48.5	Ernie Cunliffe	(S)	1960
Mile	4:03.3	Don Kardong	(S)	1971
2-Mile	8:52.7	Harry McCalla	(S)	1962
3-Mile	No Record	Established		
3,000 M. Steeplechase	9:11.0	Emerson Davis	(C)	1973
High Hurdles	14.1	Dave Bagshaw Lou Kirtman Rick Tipton	(S) (C) (S)	1973 1966 1971
440 IM Hurdles	51.0	Randy White	(S)	1971
Pole Vault	16-5	Ed Otter	(C)	1972
High Jump	7-0	Peter Boyce	(S)	1967
Long Jump	25-21/2	Gay Bryan	(S)	1950
Triple Jump	50-834	Rich Dunn	(C)	1970
Shot Put	61-61/2	Terry Albritton	(S)	1973
Discus Throw	193-2	Dave Weill	(S)	1963
Javelin Throw	265-8	Tom Colby	(S)	1969
440 Yard Relay	40.0	Couser, Curtis, Masters, Hart	(C)	1970
Mile Relay	3:09.8	Glenn, Smith, Hengl, Beatty	(C)	1966

Past Results: 79 meets-40 won by Stanford, 37 by California, 2 ties

Longest winning streak: 11 by Stanford under "Dink" Templeton, 1924-34 inclusive. California won nine of the first 10 meets, 1893-1902, the tenth (1896) ending in a tie.

Biggest winning score and largest winning margin: Stanford 101 2/3, California 29 1/3 in 1931

Smallest winning margin: Stanford 61 1/5, California 60 4/5 in 1913

1893	35-91	1920	61-70	1948	55-75
1894	36-90	1921	45 1/3-85 2/3	1949	74-57
1895	45-67	1922	65 1/2-65 1/2	1950	80-51
1896	56-56	1923	48 1/2-82 1/2	1951	74-57
1897	49 1/2-62 1/2	1924	83-48	1952	70-61
1898	38-88	1925	66 1/2-64 1/2	1953	63-68
1899	43-74	1926	69-62	1954	51-80
1900	33-84	1927	90 2/3-40 1/3	1955	87-44
1901	32-85	1928	90 1/2-40 1/2	1956	85-46
1902	43 1/2-78 1/2	1929	94 2/3-36 1/3	1957	59-72
1903	63 1/3-58 2/3	1930	83 1/15-74 14/15	1958	46-85
1904	69-53	1931	101 2/3-29 1/3	1959	53-78
1905	49 2/3-72 1/3	1932	79 1/6-51 5/6	1960	58 2/3-72 1/3
1907	65-57	1933	95-36	1961	62-69
1908	58 3/5-63 2/5	1934		1962	88 1/3-42 2/3
1909	66-56	1935	53 1/2-77 1/2	1963	92-53
1910	66 2/5-55 3/5	1936	75 3/8-55 5/8	1964	80-65
1911	34 1/3-87 2/3	1937	77 1/3-53 2/3	1965	87-58
1912	41 16/21-80 5/21	1938	56-75	1966	81-64; 80-65
1913	61 1/5-60 4/5	1939		1967	69-76
1914	66 5/6-55 1/6	1940	80 1/2-50 1/2	1968	45-100
1915	62-60	1941	33 1/4-97 3/4	1969	87-67
1916	69-53	1942	40-91	1970	59-95
1917	67-55	1943	46-85	1971	76-69
1918	70-52	1946	50-81	1972	53-92
1919	73 1/2-68 1/2	1947	49 2/4-81 1/4	1973	70-84

### STANFORD TRACK AND FIELD HISTORY IN BRIEF

Stanford track and field athletes have been breaking countless world, national, regional, and event standards for nearly three-quarters of a century. Many participants have been members of Uncle Sam's Olympic Games squads and a number have won Gold, Silver, or Bronze medals. From a team standpoint, the Cards have won national, conference, and relay titles. The school's record over the years is one of the finest in the country.

The Stanford track and field history can roughly be broken into three great eras -The "Dink" Templeton Regime of 1918 and 1921-1939, The Jack Weiershauser Regime of 1946-56, and The Payton Jordan Regime of 1957 to the present.

The late Robert Lyman (Dink) Templeton was one of the greatest coaches the sport has known. His record speaks for itself. His teams won the then blue ribbon ICAAAA Meet four times, the NCAA thrice, and turned in a dozen world record performances.

Although Templeton's star pupils were legion, the name of Ben Eastman stands out above them all. Under Dink's guidance, Ben revolutionized middle distance running in the short space of two weeks. The world mark in the 440-yard dash of 47.4 had been set in 1916, and it was fairly generally accepted that this mark was quite safe. And it was, for 16 years, until March 26, 1932. That day at Angell Field, Eastman travelled the first 220 in 21.3 (faster than the flat 220 was run in the meet that afternoon) and broke the tage nearly 20 yards in front of the second-place man in the time of 46.4, a full second ahead of the old mark.

But Ben wasn't through rewriting the record books. Two weeks later, on April 9, he set out to break the half-mile mark of 1:51.6, set by the great German runner, Dr. Otto Peltzer in 1926. Lack of experience in the longer race caused him to run his first lap too slowly, but the second was a masterpiece and Ben broke the tape in 1:51.3.

Templeton always had great weight men. Never to be forgotten was the tremendous 1-2 punch of Harlow Rothert and the late Eric Krenz, 1928-30. The former set a world record of 52-1 5/8 in the shot put and the latter did likewise in the discus, 167-5 3/8, and each was close behind the other in his specialty. John Lyman was the first man in the world to put the shot 54 feet (54-1) in 1934.

The pole vaulters were headed by Bill Miller, 1932 Olympic Champion at 14-1 7/8, and Bud Deacon who cleared 14-2 3/4 in the University Championships in 1934. There were plenty of fine sprinters including Clyde Jeffrey, who held the school record, 9.4, for 24 years. The high jumpers, of course, were headed by 1928 Champion Bob King (6-6 5/8).

Another of Dink's prize pupils was "Iron Man" Jack Weiershauser, a star in the sprints, 440- and 220-yard low hurdles. He teamed with Jim Kneubuhl, Ray Malott, and Stan Hiserman (former coach at the University of Washington) to set a new world record in the 880-yard relay.

Later as head coach himself, Weiershauser - the "Iron Man" of the Dink Templeton era - coached two of the greatest all-around track and field athletes ever: Bob Mathias, 1948 and 1952 Olympic Decathlon Champion and former world record holder, and Gay Bryan.

Mathias' efforts in the Olympic games are well known. In dual meets, he often entered five events, winning three and placing second or third in the other two. He still holds the All-Time Stanford record in the 110-meter hurdles at 13.8.

Bryan, on April 29, 1950, had the greatest afternoon ever turned in by a Stanford athlete in a dual track and field meet. Against UCLA, Gay entered and won five events: the 100 (10 flat), high jump (6-4 3/8), high hurdles (14.7), 220 (21.9), and long jump (23-1 1/2). In the Big Meet of May 7, 1949, he won four events: the 100 (9.8), high jump (6-4), 220 (21.1), and low hurdles (23.8), and placed second in the long jump by an inch.

The Weiershauser era also saw some of the greatest javelin throwers in Stanford history, including Bud Held, John Bugge, Bob Kimball, Leo Long, Kirk Nieland, Chuck Harlow Jr., Chuck Coker and Hank Roldan.

The Payton Jordan era is highlighted elsewhere in the book.

It is impossible, of course, to list all of the outstanding athletes who have competed in track and field at Stanford in such a short space. Many more names can be found in the records below.

#### STANFORD TRACK AND FIELD COACHES

W. M. Hunter	1894-95	R. R. Templeton	1916-17
J. F. King	1897	R.L. "Dink" Templeton	1917-18 and
Wm. McLeod	1898		1921-39
J.L. Bernard	1899	M. C. Evans	1919
Dr. W. H. Murphy	1900-01	Harry Maloney	1920
E. W. Moulton	1902 and	W. B. Ellington	1940
	1916	Franklin P. Johnson	1941-43
E.P. Campbell	1914-15	Jack A. Weiershauser	1946-56
		Payton Jordan	1957-74

#### WORLD RECORD PERFORMANCES BY STANFORD TRACK AND FIELD ATHLETES

1904	Norman Dole, Pole Vault	12 feet 1-8/25 inches
1910	Leland Scott, Pole Vault	12 feet 10-7/8 inches
1912	George Horine, High Jump	6 feet 7 inches
1921	Morris Kirksey, 100 Yard Dash	9.6 seconds
1925	Glen Hartranft, Discus	157 feet 1-5/8 inches
1928	Emerson Spencer, 400 Meter Dash	47 seconds
	Bud Spencer, ran leg on U.S. 1600 Meter Relay Team	3:14.2
	Bud Spencer, ran leg on U.S. Mile Relay Team	3:13.4
1930	Harlow Rothert, Shot Put	52 feet 1-5/8 inches
	Eric Krenz, Discus	167 feet 5-3/8 inches
	(Note: Krenz had broken this record previously.)	
1931	Maynor Shove, Abe Hables, Ike Hables, Ben Eastman, Mile Relay	3 minutes 12.6 seconds
1932	Ben Eastman, 440	46.4 seconds
	Ben Eastman, 880 (Previously broken twice)	1:49.8
	Bill Miller, Pole Vault	14 feet 1-7/8 inches
	Hector Dyer, ran leg on U.S. 400 Meter Relay Team	40.0 seconds
1933	Gus Meier, High Hurdles	14.2 seconds
1934	John Lyman, Shot Put	54 feet 1 inch
1935	Sam Klopstock, High Hurdles	14.1 seconds
1937	Jim Kneubuhl, Ray Malott, Stan Hiserman, Jack Weierhauser, 880 Yard Relay	1 minute 25 seconds
1940	Clyde Jeffrey, 100 Yard Dash	9.4 seconds
	Paul Moore, 1320 Yard Run	2:58.7
	Charles Shaw, Ernie Clark, Craig Williamson, Clyde Jeffrey, Mile Relay	3 minutes 10.5 seconds
1950	Bob Mathias (Freshman), Decathlon	8042 points
		(Old Scoring System)
1952	Bob Mathias, Decathlon	7887 points
		(New Scoring System)
1953	Bud Held, Javelin	263 feet 10 inches
1955	Bud Held, Javelin	266 feet 2-1/2 inches
1956	Bud Held, Javelin	270 feet 0 inches
1961	Ernie Cunliffe, 1000 Yard Run (Indoor)	2 minutes 7.3 seconds
1965	Eric Frische, Dale Rubin, Bob McIntyre, Larry Questad, 440 Yard Relay	39.7 seconds
1967	Jim Eshelman, Pole Vault (Indoor)	16-11%
1973	Ken Curl, John Kessel, Matt Hogsett, John Anderson, 880 Yard Relay (Indoor)	1:27.4
	*Made after leaving Stanford	

# STANFORD PLACES IN ICAAAA AND NCAA MEETS

### ICAAAA -

9:49.0

9:57.2

Bob Hayman, 1971

Bob Schuchard, 1972

#### NCAA -First: 1927, 1928, 1929, 1934 Second: 1926, 1930, 1931, 1932, 1933 Third: 1922, 1924 Fourth: 1916 Effth: 1924 First: 1925, 1928, 1934 Second: 1937, 1938, 1939, 1940, 1950, 1963 Third: 1935 (tie), 1949, 1953 (tie) Fourth: 1923 (tie), 1933, 1936, 1952 (tie) Fith: 1923 (tie), 1930, 1947, 1957, 1962 1921, 1935 (tie) 1920 Fifth: Sixth: 1948, 1954 Sixth:

### STANFORD NCAA INDIVIDUAL CHAPMIONS

1921	Flint Hanner, Javelin	191 ft. 2-1/4 inches
1925	Hugo Leistner, High Hurdles	14.6 seconds
	Clifford Hoffman, Discus	148 ft. 4 inches
	Glenn Hartranft, Shot Put	50 ft. 0 inches
1928	E. L. (Bud) Spencer, 440-Yard Dash	47.7 seconds
	Ward Edmonds, Pole Vault	13 ft. 6-1/2 inches
	Eric Krenz, Discus	149 ft. 2 inches
	Harlow Rothert, Shot Put	49 ft. 10-3/4 inches
	Robert King, High Jump	6 ft. 6-5/8 inches
1929	Ward Edmonds, Pole Vault (tie)	13 ft. 8-7/8 inches
	Harlow Rothert, Shot Put	50 ft. 3 inches
1930	Harlow Rothert, Shot Put	51 ft 1-3/4 inches
1933	August Meier, High Hurdles	14.2 seconds
	Henry LaBorde, Discus	163 ft. 3-3/4 inches
1934	Sam Klopstock, High Hurdles	14.4 seconds
	Gordon Dunn, Discus	162 ft. 7 inches
1936	James Reynolds, Shot Put	50 ft. 5-1/2 inches
1937	Pete Zagar, Discus	156 ft. 3 inches
1938	Ray Mallot, 440-Yard Dash	46.8 seconds
	Pete Zagar, Discus	162 ft. 3-1/4 inches
1939	Clyde Jeffrey, 220-Yard Dash	21.1 seconds
	Pete Zagar, Discus	164 ft. 0-1/4 inch
1948	Bud Held, Javelin	209 ft. 8 inches
1949	Bud Held, Javelin	224 ft. 8-1/4 inches
1950	Bud Held, Javelin	216 ft. 8-5/8 inches
1954	Leo Long, Javelin	226 ft. 8-3/4 inches
1962	Dave Weill, Discus	188 ft. 1 inch
1963	Dave Weill, Discus	181 ft. 2-1/2 inches
	Larry Questad, 100 Yard Dash	9.7 seconds
1965	Bob Stoecker, Discus	183 ft. 7-1/2 inches
	8:59.6 Harry McCalla, 1963; Brook Thomas, 1	970
	9:13.4 Kurt Schoenrock, 1973	
	9:18.9 Duncan Macdonald, 1971	
	9:19.2 Chuck Menz, 1970	
	9:29.2 Dick Day, 1973	
	9:41.0 Jack Bellah, 1973	
	9:44.9 Steve Jones, 1969	
	0.40.0 Bab Hauman 1071	

# OUTSTANDING MARKS MADE BY STANFORD TRACK AND FIELD ATHLETES

(This does not pretend to be a complete list of outstanding marks, and does not include marks made after graduation.)

9.3	Larry Questad, 1963, 1965
9.4	Clyde Jeffrey, 1939, Ken Curl, 1972
9.5	Eric Frische, 1963; Rick Tipton, 1969; Chuck Francis, 1971
9.6	Morris Kirksey, 1920; Hector Dyer, 1930; Dean Smith, 1958
210	Donn Forbes, 1966
20.6	Larry Questad, 1963
20.7	Jack Weiershauser, 1937
21.0	Ken Curl, 1973
21.1	Eric Frische, 1963
21.2	Chuck Francis, 1971
20.8 20.9	Clyde Jeffrey, 1939 Keith Brownsberger, 1955; Eric Frische, 1963
	Ben Eastman, 1932
	Ray Malott, 1938
	Jim Ward, 1966
	Bud Spencer, 1928
47.4	Charles Shaw, 1940; Craig Williamson, 1940; Don Chesarek,
47.5	1958; Ken Fraser, 1965 Larry Hoff, 1949; Ken Emanuels, 1962
	Ernie Cunliffe, 1960 Norm Lloyd, 1958
	Pete Fairchild, 1969
	Rich Klier, 1962
	Tim Nicholson, 1971
	Bill Pratt, 1964
	Bob Miltz, 1963
	Bob Miltz, 1963 Ben Eastman, 1932
	Harry McCalla, 1962 Paul Moore, 1940; Dick Lassen, 1960
2.50 6	
	Duncan Macdonald, 1970 Brian Mittelstaedt
	Ernie Cunliffe, 1960
	Harry McCalla, 1963
	Paul Schlicke, 1964
	Dave Deubner, 1965
	Don Kardong, 1971
	Allen Sanford, 1969
4:05.5	Norm Lloyd, 1958 Les McFadden, 1973
0.22.0	
	Don Kardong, 1971
	Greg Brock, 1970
	Arvid Kretz, 1971
	Brian Mittelstaedt, 1973
	Paul Schlicke, 1965
	Harry McCalla, 1962
	Dave Deubner, 1964
	Chuck Menz, 1969
	Weym Kirkland, 1963
9:01.0	Tony Sandoval, 1973
13:20.8	Don Kardong, 1971
	Arvid Kretz, 1971
13:36.4	Greg Brock, 1970
13:48.8	Tony Sandoval, 1973
13:56.4	Bernie Lahde, 1971
13:57.6	Mark McConnell, 1973
13:57.7	Dave Deubner, 1962
13:58.0	Paul Schlicke, 1962 Harry McCalla, 1962; Waym Kirkland, 1962
14:02.0	Paul Schlicke, 1962 Harry McCalla, 1962; Weym Kirkland, 1962
14:02.0 28:00.6	Harry McCalla, 1962; Weym Kirkland, 1962 Don Kardong, 1971
14:02.0	Harry McCalla, 1962; Weym Kirkland, 1962
14:02.0 28:00.6 28:58.6 29:02.6	Harry McCalla, 1962; Weym Kirkland, 1962 Don Kardong, 1971 Tony Sandoval, 1973 Greg Brock, 1970
14:02.0 28:00.6 28:58.6	Harry McCalla, 1962; Weym Kirkland, 1962 Don Kardong, 1971 Tony Sandoval, 1973
	20,7 21,0 21,1 21,1 21,1 21,2 20,9 46,4 46,6 46,9 47,3 47,4 47,5 1,47,3 1,49,2 1,49,4 1,49,4 1,49,4 1,49,4 1,49,4 1,49,4 1,49,4 1,49,4 1,49,4 1,49,4 1,49,4 1,49,4 1,49,4 1,49,4 1,50,9 1,50,3 1,50,9 1,51,6 3,59,6 4,00,1 4,00,1 4,00,1 4,00,1 4,00,1 4,00,1 4,00,1 4,00,1 4,00,1 4,00,1 4,00,1 4,00,1 4,00,1 4,00,1 4,00,1 4,00,1 4,00,1 4,00,1 4,00,1 4,00,1 4,00,1 4,00,1 4,00,1 4,00,1 4,00,1 4,00,1 4,00,1 4,00,1 4,00,1 4,00,1 4,00,1 4,00,1 4,00,1 4,00,1 4,00,1 4,00,1 4,00,1 4,00,1 4,00,1 4,00,1 4,00,1 4,00,1 4,00,1 4,00,1 4,00,1 4,00,1 4,00,1 4,00,1 4,00,1 4,00,1 4,00,1 4,00,1 4,00,1 4,00,1 4,00,1 4,00,1 4,00,1 4,00,1 4,00,1 4,00,1 4,00,1 4,00,1 4,00,1 4,00,1 4,00,1 4,00,1 4,00,1 4,00,1 4,00,1 4,00,1 4,00,1 4,00,1 4,00,1 4,00,1 4,00,1 4,00,1 4,00,1 4,00,1 4,00,1 4,00,1 4,00,1 4,00,1 4,00,1 4,00,1 4,00,1 4,00,1 4,00,1 4,00,1 4,00,1 4,00,1 4,00,1 4,00,1 4,00,1 4,00,1 4,00,1 4,00,1 4,00,1 4,00,1 4,00,1 4,00,1 4,00,1 4,00,1 4,00,1 4,00,1 4,00,1 4,00,1 4,00,1 4,00,1 4,00,1 4,00,1 4,00,1 4,00,1 4,00,1 4,00,1 4,00,1 4,00,1 4,00,1 4,00,1 4,00,1 4,00,1 4,00,1 4,00,1 4,00,1 4,00,1 4,00,1 4,00,1 4,00,1 4,00,1 4,00,1 4,00,1 4,00,1 4,00,1 4,00,1 4,00,1 4,00,1 4,00,1 4,00,1 4,00,1 4,00,1 4,00,1 4,00,1 4,00,1 4,00,1 4,00,1 4,00,1 4,00,1 4,00,1 4,00,1 4,00,1 4,00,1 4,00,1 4,00,1 4,00,1 4,00,1 4,00,1 4,00,1 4,00,1 4,00,1 4,00,1 4,00,1 4,00,1 4,00,1 4,00,1 4,00,1 4,00,1 4,00,1 4,00,1 4,00,1 4,00,1 4,00,1 4,00,1 4,00,1 4,00,1 4,00,1 4,00,1 4,00,1 4,00,1 4,00,1 4,00,1 4,00,1 4,00,1 4,00,1 4,00,1 4,00,1 4,00,1 4,00,1 4,00,1 4,00,1 4,00,1 4,00,1 4,00,1 4,00,1 4,00,1 4,00,1 4,00,1 4,00,1 4,00,1 4,00,1 4,00,1 4,00,1 4,00,1 4,00,1 4,00,1 4,00,1 4,00,1 4,00,1 4,00,1 4,00,1 4,00,1 4,00,1 4,00,1 4,00,1 4,00,1 4,00,1 4,00,1 4,00,1 4,00,1 4,00,1 4,00,1 4,00,1 4,00,1 4,00,1 4,00,1 4,00,1 4,00,1 4,00,1 4,00,1 4,00,1 4,00,1 4,00,1 4,00,1 4,00,1 4,00,1 4,00,1 4,00,1 4,00,1 4,00,1 4,00,1 4,00,1 4,00,1 4,00,1 4,00,1 4,00,1 4,00,1 4,00,1 4,00,1 4,00,1 4,00,1 4,00,1 4,00,1 4,00,1 4,00,1 4,00,10,00,10,00,00,00,00,00,00,00,00,00,

120 Vard High	13.7	Pick Tinton 1071
120-Yard High Hurdles	13.7	Rick Tipton, 1971 Steve Cortright, 1963
	13.9	Chuck Cobb, 1958
	14.0	Dave Bagshaw, 1973
	14.1	Sam Klopstock, 1935; Bud Walsh, 1967
	14.2	Gus Meier, 1933; Darrell Kreitz, 1951; Jerry Wood, 1954; Bill Griffith, 1970; Tom Long, 1971
440-Yard	50.7	Randy White, 1971
Intermediate	52.1	Tom Long, 1972
Hurdles	52.4	Steve Cortright, 1963; Bud Walsh, 1967
	52.5	Jim Luttrell, 1955
	52.6	Bud Spencer, 1928
	52.6	Dave Bagshaw, 1973
	53.0	Matt Hogsett, 1973
	53.1 53.2	Greg Ford, 1970 Mark Haight, 1971
440-Yard Relay	39.7	1965 team of Frische, Rubin, McIntyre and Questad
	40.5	1966 team of Cox, Forbes, Ward and Ouestad
	40.7	1967 team of Sears, Forbes, Walsh and Cox
	40.8	1967 team of Sears, Forbes, Walsh and Cox 1965 team of Frische, Rubin, Forbes and Questad
	40.8	1967 team of Sears, Guglielmetti, Walsh and Forbes
	40.9	1950 team of Ryan, Buck, Taylor and Bryan
	40.9 41.0	1967 team of Sears, Forbes, Walsh and Taplin
	41.0	1963 team of Breschini, Lamoreauz, Frische and Questad 1963 team of Breschini, McIntyre, Lamoreaux and Frische
	41.0	1963 team of Breschini, McIntyre, Lamoreaux and Frische 1960 team of Tipton, Francis, McNair and Storek
	41.0	1970 team of Tipton, McNair, Shaw and Francis
Mile Realy	3:10.5	1940 team of Shaw, Williamson, Clark and Jeffrey
4	3:10.5	1965 team of Fredreckson, Rubin, McIntyre and Fraser
	3:11.4	1958 team of Lassen, Cunliffe, Lloyd, Chesarek
	3:11.6	1971 team of Kauffman, Fairchild, Anderson and White
	3:11.7	1962 team of Lamoreaux, Klier, Chesarek and Emanuels
	3:11.7	1966 team of Havskjold, Martin, Fredrickson and Ward
	3:12.0 3:12.3	1963 team of McIntyre, Lamoreaux, Chesarek and Emanuels
	3:12.5	1937 team of Kneubell, McCurdy, Malott and Weiershauser
	3:12.7	1969 team of Faris, Fairchild, Kauffman and White 1969 team of Faris, Francis, Kauffman and White
	3:12.7	1972 team of Barmeyer, Kessel, Bagshaw and Anderson
Discus Throw	193-2	Dave Weill, 1963
	189-1	Bob Stoecker, 1966
	182-6	Steve Davis, 1969
	175-4 174-2	Dave Harrington, 1968
	173-6	Jim Howard, 1973 Fred Peters, 1957
	173-4	Bob Mathias, 1951
	172-4	Tom Grimm, 1967
	171-11	Don Bell, 1961
	171-0	Tyler Wilkins, 1965
Shot Put	61-6½	Terry Albritton, 1973
	59-11%	Jerry Winters, 1960
	58-51/2	T.C. Jones, 1969
	57-4 3/8 56-8½	Otis Chandler, 1950 Bruce Wilhelm, 1965
	56-4%	Steve Arch, 1964
	55-81/2	Jack Chapple, 1963
	55-7%	Al Cheney, 1956
	55-3%	Stan Anderson, 1940
	54-11 1/8	Lew Davis, 1949
Javelin	265-8	Tom Colby, 1969
	241-10 239-7	Art Batchelder, 1962
	239-7 235-9¾	Bob Kimball, 1953
	233-41/2	Leo Long, 1954 Bud Held, 1950
	231-101/2	George Porter, 1965
	229-81/2	John Bugge, 1955
	229-1	Dick Warwick, 1968
	228-41/2	Hank Roldan, 1957
	224-9	Steve Hopkins, 1974
Long Jump	25-9 1/2	Dan Moore, 1962
	25-4 3/4	Gay Bryan, 1949
	25-3	Frank Hermann, 1957
	25-2 1/2	Bud Walsh, 1967; Tom Anderson, 1971
	25-2 1/2	Craig Vaughan, 1967
	25-2 1/2 24-11 1/2 24-10 7/8	Craig Vaughan, 1967 Kim Dyer, 1928
	25-2 1/2	Craig Vaughan, 1967

Triple Jump	52-3	Allen Meredith, 1970
	51-81/2	Ian Arnold, 1968
	51-1%	Tom Massey, 1969
	50-41/2	Rod Utley, 1973
	49-11/2	Steve Cortright, 1963
	48-51/4	John Kelly, 1960
	47-111/4	Derek Toliver, 1973
	47-81/2	Mike Hall, 1973
	47-71/2	Sheridan Downey, 1963
	47-6½	John Goode, 1963; Mel Ho, 1972
High Jump	7-3	Peter Boyce, 1968
	6-10	Ed Hanks, 1965; Skip Grodahl, 1972
	6,81/2	Phil Fehlen, 1957
	6-81/4	Tom Massey, 1969
	6-8	Dave Harper, 1967; Bob Dews, 1969
	6-7%	Willard Smith, 1943
	6-71/4	Hubert Smith, 1936
	6-7	George Horine, 1912
Pole Vault	16-11 1/4	Jim Eshelman, 1967
	16-7	Casey Carrigan, 1971
	15-8 1/2	Chuck Smith, 1965
	15-6	Steve Flannery, 1970
	15-2	Phil White, 1963; Clint Ostrander, 1967
	15-0	Scott Stillinger, 1970; Todd Peterson, 1971; Tom Lindsay, 197

	STANFORD ALL-AMERICANS	5
1959	Ernie Cunliffe	880 Yard Run
	John Kelly	Triple Jump
1960	Ernie Cunliffe	880 Yard Run
	John Kelly	Triple Jump
	Jerry Winter	Shot Put
1961	Dave Weill	Discus
1962	Art Batchelder	Javelin
	Harry McCalla	Cross Country
1963	Steve Cortright	120 High Hurdles
	Larry Questad	100-Yard Dash
		220-Yard Dash
1964	Harry McCalla	Cross Country
1965	Bob Stoecker	Discus
	Eric Frische, Dale Rubin, Bob McIntyre, Larry Questad	440 Relay
1966	Bob Stoecker	Discus
1968	Peter Boyce	High Jump
	Tom Colby	Javelin
	Brook Thomas	Cross Country
	Greg Brock	Cross Country
1969	Greg Brock	Cross Country
1970	Casey Carrigan	Pole Vault
	Don Kardong	3-Mile
	Don Kardong	Cross Country



SOPHOMORE MATT HOGSETT is equally talented in the flat 440 (47.7r) and the 440 Intermediate Hurdles (53.0).

#### STANFORD UNIVERSITY FRESHMAN TRACK AND FIELD RECORDS

100 Yard Dash	9.7	Larry Questad	1962
		Roger Cox	1965
220 Yard Dash	21.3	Larry Questad	1962
440 Yard Dash	47.5	Jim Ward	1965
880 Yard Run	1:52.2	Bill Pratt	1961
		Pete Fairchild	1968
Mile Run	4:09.5	Robert Coe	1969
2-Mile Run	9:01.0	Anthony Sandoval	1973
120 Yard	14.2	Dave Bagshaw	1972
High Hurdles			
440 Yard	52.2	Randy White	1968
Intermed, Hurdles			
Shot Put	61-61/2	Terry Albritton	1973
Discus Throw	169-7	Jim Howard	
Javelin Throw	223-3	Steve Hopkins	1971
Long Jump	24-10 1/2	Tom Anderson	1970
Triple Jump	50-0	Rod Utley	1970
High Jump	6' 10 3/4"	Peter Boyce	1966
Pole Vault	16-0	Casey Carrigan	1970
440 Yard Relay	41.6	Andy Sears, Russ Taplin,	1965
		Dell Martin, Roger Cox	
Mile Relay	3:17.6	Russ Taplin, Andy Sears,	1965
		Roger Cox, Jim Ward	
3000 M. Steeplechase	9:41.0	Jack Bellah	1973

#### TRACK AND FIELD AWARD WINNERS

#### JUDAH MEMORIAL CAPTAINS AWARD Presented to the Varsity Track and Field Captain or Co-Captains

		resented to the rat.		ick and i lora	cuptum of co cuptumo
13	893	C. A. Fernald		1935	Louis Foster
14	894	J. P. Bernhard		1936	Sam Klopstock
1	895	D. E. Brown		1937	Bill McCurdy
13	896	George Toomes		1938	Ray Malott
13	897	Charles S. Dole		1939	Stan Hiserman
1	898	John Brunton		1940	Clyde Jeffrey
	899	E. W. Smith		1941	Ernest Clark Jr.
	900	Hugh Boyd		1942	Eugene Kern
1	901	A. B. Stewart		1943	Willard Smith
	902	J. C. McCaughern		1944	World War II, No Team
19	903	J. C. McCaughern		1945	World War II, No Team
1	904	F. S. Holman		1946	World War II, No Team
	905	H. W. Bell		1947	Al Snyder
	906	J. C. MacFarland		1948	George Grimes
	907	J. C. MacFarland		1949	Gaylord Bryan
	908	F. R. Lanagan		1950	Larry Hoff
	909	H. L. Horton		1951	Merritt Van Sant
	910	L. S. Scott		1952	John Woolley
	911	S. H. Bellah		1953	Bob Mathias, Bob Simon
	912	T. L. Coleman		1954	Fred George
	913	E. P. Campbell		1955	Keith Brownsberger
	914	P. B. McKee		1956	Jim Saras
	915	E. M. Bonnett		1957	Frank Herrmann, Phil Fehlen
	916	F. S. Murray		1958	Chuck Cobb
	917	Skin Aupperle		1959	Don Chesarek
	1918 L. L. Chapman			1960	Ernie Cunliffe, John Kelly
	919	C. S. Teitsworth		1961	Rich Kleir, Don Bell
	1920 Jess Wells			1962	Dave Weill
	921	Morris Kirksey		1963	Dave Weill, Dan Moore,
	922	Flint Hanner			Harry McCalla
	923	Lane Falk		1964	Steve Cortright, Harry McCalla
	924	Nelson Van Judah		1965	Bob McIntyre, Paul Schlicke
	925	Glen Hartranft		1966	Bob Stoecker
	926	William Richardso	n	1967	Bud Walsh
	927	L. T. Babock		1968	Jim Ward
	928	Emerson Spencer		1969	Peter Boyce
	929	Ross Nichols		1970	Tom C. Jones
	930	Eric Krenz		1971	Allen Meredith, Rick Tipton
	931	Rogers Smith		1972	John Anderson
	932	Alvin Hables		1973	John Anderson, Ralph Bakkensen
	933	Ben Eastman			
	934	August Meier			
				DOTAT AN	100
				ERCENT AW	
				ed by Steve C	
1967	Jim V		197		
1968		Boyce	197		
1969	Bob .	Anchondo	197	2 John Kess	iel
		IOUN MACEADI	ND A	CHIEVEMEN	T MEMORIAL AWARD
	Pn	esented for an Extre	nely C	utstanding Pe	rformance in Track and Field
1967		Boyce	1970	Duncan Mac	
1968		rnold	1971	Allen Mered	
1968		Colby	1972	No Award	Hogsett, John Anderson
1909	rom	COIDy			Botti;

#### TRACK AND FIELD AWARD WINNERS (Continued)

#### IRVING S. ZEIMER MEMORIAL TROPHY Presented to the Most Inspirational Track and Field Performer

1952	Bob Mathias	1963	Dave Weil1
1953	Gerry Wood	1964	Steve Cortright
1954	Leo Long	1965	Paul Schlicke
1955	John Bugge	1966	Bob Stoecker
1956	Jim Saras	1967	Jack O'Brien
1957	Frank Herrmann	1968	Craig Vaughan
1958	Chuck Cobb	1969	Tom C. Jones
1959	Ernie Cunliffe	1970	Tom C. Jones
1960	John Kelly	1971	Allen Meredith
1961	Craig Barrett	1972	John Anderson
1962	Art Batchelder	1973	John Anderson
	ALFRED R. MASTER For the Outstanding Varsity		
1963	Dave Weill	1969	Brook Thomas
1964	Bill Pratt	1970	Brook Thomas
1965	Bob McIntyre	1971	Don Kardong
1966	George Porter	1972	Ralph Bakkenser
1967	Jim Eshelman	1973	Ralph Bakkenser
1968	Russ Taplin		•
	MARGARET STOREY - For the Most Imp	GARNETT YOUNG A	AWARD
10.00			

#### 1962 Harry McCalla 1968 Greg Brock 1963 Weym Kirkland 1969 Allen Sanford 1964 Paul Schlicke 1970 Don Kardong Tom Long Les McFadden Dave Bagshaw 1965 Greg Ford 1971 1966 Bruce Johnson 1972 1973 1967 Allen Sanford

#### ROBERT L. "DINK" TEMPLETON AWARD For the Most Outstanding Field Event Man

1962	Dave Weill	1968	Ian Arnold
1963	Dave well	1969	Lance Martin
1964	Chuck Smith	1970	Tom Anderson
1965	Jim Eshelman	1971	Todd Peterson
1966	Craig Vaughan	1972	Skip Grodahl
1967	Tom Grimm	1973	Pete Dreissigacker

#### JACK WEIERSHAUSER AWARD the Outstanding Freehow and Field Man

	rieschied to the Outstand.	ing Presiman Track and	rield Mall
1962	Paul Schlicke	1968	Randy White and Jim
1963	John Goode		Kauffman
1964	Bruce Wilhelm	1969	Mark Haight
1965	Dell Martin	1970	Tom Anderson
1966	Peter Boyce	1971	Steve Hopkins
1967	Dave Harper	1972	Dave Bagshaw
		1973	Terry Albritton

#### MOST COMPETITIVE POINT WINNER

Presented to the Track and Field Performer Scoring the Most Points

	In Stanioru	Meets in One Tear	
1963	Steve Cortright	1969	Rick Tipton
1964	Eric Frische	1970	Allen Meredith
1965	Larry Questad	1971	Chuck Francis
1966	Bud Walsh	1972	Ken Curl
1967	Bud Walsh	1973	Brian Mittelstaedt
1968	Jim Ward		

# IRON MAN AWARD

Presented by Gay Bryan and Bob Mathias To the Outstanding Track and Field Iron Man

1964	Bob McIntyre	1969	Rick Tipton
1965	Bud Walsh	1970	Bill Griffith
1966	Bud Walsh	1971	Rick Tipton
1967	Bud Walsh	1972	John Anderson
1968	Tom Massey	1973	Kenny Kring

#### PACE AWARD

Presented for a Combination of Outstanding Physical Ability and

	Men	tal Attitude	
1964	Bill Pratt	1969	Chuck Menz
1965	Bob Stoecker	1970	Kevin McNair
1966	Jim Eshelman	1971	Randy White
1967	Bob Anchondo	1972	Arvid Kretz

1973

Brian Mittelstaedt

### FRANK ANGELL AWARD

1967 1968


Peter Boyce

Stanford Track & Field Athlete Who Best Exemplifies the Spirit of Amateurism 1973 George Berry

# STANFORD INDOOR TRACK AND FIELD RECORDS

60 Yard Dash	Larry Questad Ken Curl	6.2 6.2	1963 1973
100 Yard Dash	Rick Tipton	9.6	1973
600 Yard Run	Jim Ward	1:11.9	1967
880 Yard Run	Ernie Cunliffe	1:51.3	1961
*1000 Yard Run	Ernie Cunliffe	2:07.3	1961
Mile Run	Duncan Macdonald	4:04.0	1901
2-Mile Run	Don Kardong	8:57.0	1971
60 High Hurdles	Rick Tipton	7.0	1971
70 High Hurdles	Dave Bagshaw	8.4	1971
120 High Hurdles	Rick Tipton	13.9	
*880 Relay	Ken Curl		1971
*880 Kelay	John Kessel	1:27.4	1973
	Matt Hogsett		
	John Anderson		
Mile Relay	Matt Hogsett	3:17.2	1973
	John Kessel		
	Dave Bagshaw		
	John Anderson		
Sprint Medley (110-110-220-440)	Ken Curl	1:32.5	1973
(110-110-220-440)	John Kessel John Anderson		
	Dave Bagshaw		
Distance Medley	Les McFadden	9:57.7	1973
(1320-440-880-Mile)	Kenny Kring	2.51.1	1973
(1010 110 000 1110)	Bruce Wolfe		
	Brian Mittelstaedt		
Shot Put	T. C. Jones	54-7	1970
*Pole Vault	Jim Eshelman	16-111/4	1967
Long Jump	Bud Walsh	24-41/2	1966
High Jump	Peter Boyce	6-101/2	1967
Triple Jump	Tom Massey	47-9	1969

\*World Indoor Record



DISTANCE RUNNER TONY SANDOVAL holds the Stanford All-Time Cross Country Record and will win a lot of points from one to six miles for the Cards this spring.



SENIOR JAVELIN THROWER STEVE HOPKINS established a lifetime best of 224-9 early in the 1974 season. THE CARD MILE RELAY TEAM of (L to R) JOHN SIIRILA, JOHN KESSEL, MATT HOGSETT and SCOTT WINGO has the capability of going 3:12.0 or better.




TRIPLE JUMPER **DEREK TOLIVER** has hopes of cracking the 50-0 barrier in his favorite event this spring.



# 1973 CROSS COUNTRY SEASON IN REVIEW Varsity Dual Record: 3-3

Miles	Woodward Park			
Top Teams			Top Individuals	Same and
-University of Nevada (R		1-Tibadizua	Nevada	29:57
-Stanford University	32	2-Menet	Nevada	30:01
-Fresno State University	67	3-Sandoval	Stanford	30:35
		4-Bellah	Stanford	31:16
		5-Lozano	C.S. Northridge	31:49
October 13 Sacramento State Invitatio 5 Miles	nal @ Sacramento Sta	ite		
Top Teams			Top Individuals	24.52
-Chico State	32	1-Nuccio	West Valley T.C.	24:53
-West Valley Track Club	40			
-Stanford University JV -California JV	123 127			
October 20				
-Way @ Stanford				
5.0 Miles			Top Individuals	
Top Teams	38	1-Sandoval	Stanford	29:03
-California		2-Hogan	West Valley T.C.	29:33
2-Stanford University	51	3-Maxwell	California	29:35
3—West Valley Track Club —San Jose State	67	4-Bellah	Stanford	29:40
	07	4 Denui	Diantoro	
October 27 4-Way Pacific-8 Southern 1 5 Miles	Division @ Stanford			
Top Teams			Top Individuals	20.114
1-California	40	1-Sandoval	Stanford	29:11.6
2-UCLA	53	2-Innes	UCLA	29:31
3-Stanford University	55	3-Hall	California	29:39
4-USC	NS	4-Beck	UCLA	29:43
		5–Reilly	USC	29:47
October 27 Pleasant Hill Invitational 5 Miles				
Top Teams	3		Top Individuals	
1-Fresno State University		1-Menet	Nevada	23:58
6-Stanford JV	186			
November 10				
Pacific-8 Championships @ 6 Miles Top Teams 1–University of Oregon	s 32	1-Prefontaine		28:05.4 N
6 Miles Top Teams 1–University of Oregon 2–Washington State	s 32 36	2-Ngeno	Oregon WSU	28:36.7
6 Miles Top Teams 1–University of Oregon 2–Washington State 3–Oregon State	s 32 36 105	2-Ngeno 3-Murphy	Oregon WSU WSU	28:36.7 28:45.2
6 Miles Top Teams 1-University of Oregon 2-Washington State 3-Oregon State 4-Washington	s 36 105 112	2–Ngeno 3–Murphy 4–Hill	Oregon WSU WSU OSU	28:36.7 28:45.2 29:13.9
6 Miles Top Teams 1-University of Oregon 2-Washington State 3-Oregon State 4-Washington 5-California	s 32 36 105 112 126	2—Ngeno 3—Murphy 4—Hill 5—James	Oregon WSU WSU OSU Oregon	28:36.7 28:45.2 29:13.9 29:14.1
6 Miles Top Team: 1-University of Oregon 2-Washington State 3-Oregon State 4-Washington 5-California 6-Stanford	s 36 105 112 126 130	2–Ngeno 3–Murphy 4–Hill 5–James 6–Clark	Oregon WSU WSU OSU Oregon WSU	28:36.7 28:45.2 29:13.9 29:14.1 29:14.9
6 Miles Top Team: 1-University of Oregon 2-Washington State 3-Oregon State 4-Washington 5-California 6-Stanford 7-UCLA	s 32 36 105 112 126 130 141	2–Ngeno 3–Murphy 4–Hill 5–James 6–Clark 7–Taylor	Oregon WSU WSU OSU Oregon WSU Oregon	28:36.7 28:45.2 29:13.9 29:14.1 29:14.9 29:17.5
6 Miles Top Team: 1-University of Oregon 2-Washington State 3-Oregon State 4-Washington 5-California 6-Stanford 7-UCLA	s 36 105 112 126 130	2-Ngeno 3-Murphy 4-Hill 5-James 6-Clark 7-Taylor 8-Williams	Oregon WSU WSU OSU Oregon WSU Oregon Oregon	28:36.7 28:45.2 29:13.9 29:14.1 29:14.9 29:17.5 29:17.9
6 Miles Top Team: 1-University of Oregon 2-Washington State 3-Oregon State 4-Washington 5-California 6-Stanford 7-UCLA	s 32 36 105 112 126 130 141	2–Ngeno 3–Murphy 4–Hill 5–James 6–Clark 7–Taylor	Oregon WSU WSU OSU Oregon WSU Oregon	28:36.7 28:45.2 29:13.9 29:14.1 29:14.9 29:17.5
5 Miles Top Team: 1- University of Oregon 2-Washington State 3- Oregon State 4-Washington 5- California 6- Stanford 7- UCLA 8- USC November 17 Western USTFF Champio	s 32 36 105 112 126 130 141 NS	2Ngeno 3Murphy 4Hill 5-James 6Clark 7Taylor 8Williams 9Sandoval	Oregon WSU OSU Oregon WSU Oregon Oregon Stanford	28:36.7 28:45.2 29:13.9 29:14.1 29:14.9 29:17.5 29:17.9 29:21.4
6 Miles Top Team 1-University of Oregon 2-Washington State 3-Oregon State 4-Washington 5-California 6-Stanford 7-UCLA 8-USC November 17 Western USTFF Champio 6 Miles "Short"	s 32 36 105 112 126 130 141 NS	2Ngeno 3Murphy 4Hill 5-James 6Clark 7Taylor 8Williams 9Sandoval	Oregon WSU OSU Oregon WSU Oregon Oregon Stanford WSU	28:36.7 28:45.2 29:13.9 29:14.1 29:14.9 29:17.5 29:17.9 29:21.4
6 Miles Top Team 1–University of Oregon 2–Washington State 4–Washington 5–California 6–Stanford 7–UCLA 8–USC November 17 Western USTFF Champio 6 Miles "Short" Top Team	s 32 36 105 112 126 130 141 NS nships @ Fresno s	2-Ngeno 3-Murphy 4-Hill 5-James 6-Clark 7-Taylor 8-Williams 9-Sandoval 10-Harper	Oregon WSU OSU Oregon WSU Oregon Oregon Stanford	28:36.7 28:45.2 29:13.9 29:14.1 29:14.9 29:17.5 29:17.9 29:21.4
6 Miles Top Team: 1-University of Oregon 2-Washington State 3-Oregon State 4-Washington 5-California 6-Stanford 7-UCLA 8-USC November 17 Western USTFF Champio 6 Miles "Short" Top Team 1-Nevada TC	s 32 36 105 112 126 130 141 NS	2Ngeno 3Murphy 4Hill 5-James 6Clark 7Taylor 8Williams 9Sandoval	Oregon WSU WSU OSU Oregon WSU Oregon Oregon Stanford WSU	28:36.7 28:45.2 29:13.9 29:14.1 29:14.9 29:17.5 29:17.9 29:21.4 29:25
6 Miles Top Team: 1-University of Oregon 2-Washington State 4-Washington 5-California 6-Stanford 7-UCLA 8-USC November 17 Western USTFF Champio 6 Miles "Short" Top Team 1-Nevada TC 2-Cal State Northridge	s 32 36 105 112 126 130 141 NS nships @ Fresno s 25	2-Ngeno 3-Murphy 4-Hill 5-James 6-Clark 7-Taylor 8-Williams 9-Sandoval 10-Harper 1-Tibadizua	Oregon WSU WSU OSU Oregon WSU Oregon Stanford WSU Top Individuals Nevada	28:36.7 28:45.2 29:13.9 29:14.1 29:14.9 29:17.5 29:17.5 29:17.9 29:21.4 29:25
6 Miles Top Team: 1-University of Oregon 2-Washington State 3-Oregon State 4-Washington 5-California 6-Stanford 7-UCLA 8-USC November 17 Western USTFF Champio 6 Miles "Short" Top Team 1-Nevada TC	s 32 36 105 112 126 130 141 NS nships @ Fresno s 25 57	2-Ngeno 3-Murphy 4-Hill 5-James 6-Clark 7-Taylor 8-Williams 9-Sandoval 10-Harper 1-Tibadizua 2-Menet	Oregon WSU OSU Oregon WSU Oregon Stanford WSU Top Individuals Nevada Nevada Cal State (N) Nevada	28:36.7 28:45.2 29:13.9 29:14.1 29:14.9 29:17.5 29:17.5 29:21.4 29:25 29:05 29:07 29:25 29:05 29:50
5 Miles Top Team: 1–University of Oregon 2–Washington State 3–Oregon State 4–Washington 5–California 6–Stanford 7–UCLA 8–USC November 17 Western USTFF Champio 6 Miles "Short" Top Team 1–Nevada TC 2–Cal State Northridge 3–Cal Poly (SLO) TC	s 32 36 105 112 126 130 141 NS sships @ Fresno s 25 57 70	2-Ngeno 3-Murphy 4-Hill 5-James 6-Clark 7-Taylor 8-Williams 9-Sandoval 10-Harper 1-Tibadizua 2-Menet 3-Smith	Oregon WSU WSU OSU Oregon WSU Oregon Stanford WSU Top Individuals Nevada Cal State (N)	28:36.7 28:45.2 29:13.9 29:14.1 29:14.9 29:17.5 29:17.5 29:17.5 29:21.4 29:25 29:05 29:05 29:07 29:25
5 Miles Top Team: 1–University of Oregon 2–Washington State 3–Oregon State 4–Washington 5–California 6–Stanford 7–UCLA 8–USC November 17 Western USTFF Champio 6 Miles "Short" Top Team 1–Nevada TC 2–Cal State Northridge 3–Cal Poly (SLO) TC 4–Stanford November 20 NoCAA Championships @	s 32 36 105 112 126 130 141 NS nships @ Fresno s 25 57 70 98	2-Ngeno 3-Murphy 4-Hill 5-James 6-Clark 7-Taylor 8-Williams 9-Sandoval 10-Harper 1-Tibadizua 2-Menet 3-Smith 4-Falla	Oregon WSU OSU Oregon WSU Oregon Stanford WSU Top Individuals Nevada Nevada Cal State (N) Nevada	28:36.7 28:45.2 29:13.9 29:14.1 29:14.9 29:17.5 29:17.5 29:21.4 29:25 29:05 29:07 29:25 29:05 29:05 29:50
6 Miles Top Team: 1- University of Oregon 2-Washington State 3- Oregon State 4- Washington 5- California 6- Stanford 7- UCLA 8- USC November 17 Western USTFF Champio 6 Miles "Short" Top Team 1- Nevada TC 2- Cal State Northridge 3- Cal Poly (SLO) TC 4- Stanford November 20 NCAA Championships @ 6 Miles	s 32 36 105 112 126 130 141 NS s 25 57 70 98 Spokane, Wash.	2-Ngeno 3-Murphy 4-Hill 5-James 6-Clark 7-Taylor 8-Williams 9-Sandoval 10-Harper 1-Tibadizua 2-Menet 3-Smith 4-Falla	Oregon WSU OSU Oregon WSU Oregon Stanford WSU Top Individuals Nevada Nevada Cal State (N) Nevada	28:36.7 28:45.2 29:13.9 29:14.1 29:14.9 29:17.5 29:17.5 29:21.4 29:25 29:05 29:07 29:25 29:05 29:05 29:50
5 Miles Top Team: 1–University of Oregon 2–Washington State 3–Oregon State 4–Washington 5–California 6–Stanford 7–UCLA 8–USC November 17 Western USTFF Champio 6 Miles "Short" Top Team 1–Nevada TC 2–Cal State Northridge 3–Cal Poly (SLO) TC	s 32 36 105 112 126 130 141 NS s s 25 57 70 98 Spokane, Wash. s 89	2-Ngeno 3-Murphy 4-Hill 5-James 6-Clark 7-Taylor 8-Williams 9-Sandoval 10-Harper 1-Tibadizua 2-Menet 3-Smith 4-Falla	Oregon WSU OSU OSU Oregon WSU Oregon Stanford WSU Top Individuals Nevada Cal State (N) Nevada Stanford Top Individuals	28:36.7 28:45.2 29:13.9 29:14.1 29:14.9 29:17.5 29:17.5 29:21.4 29:25 29:05 29:07 29:25 29:05 29:05 29:50
6 Miles Top Team: 1– University of Oregon 2– Washington State 4– Washington 5– California 6– Stanford 7– UCLA 8– USC November 17 Western USTFF Champio 6 Miles "Short" Top Team 1–Nevada TC 2–Cal State Northridge 3– Cal Poly (SLO) TC 4– Stanford November 20 NCAA Championships @ 6 Miles Top Team	s 32 36 105 112 126 130 141 NS seresno s 25 57 70 98 Spokane, Wash. s 89 1 Paso) 157	2-Ngeno 3-Murphy 4-Hill 5-James 6-Clark 7-Taylor 8-Williams 9-Sandoval 10-Harper 1-Tibadizua 2-Menet 3-Smith 4-Falla 5-McConnell 1-Prefontaine	Oregon WSU WSU OSU Oregon WSU Oregon Stanford WSU Top Individuals Nevada Cal State (N) Nevada Stanford	28:36.7 28:45.2 29:13.9 29:14.1 29:14.9 29:17.5 29:17.5 29:17.5 29:21.4 29:25 29:07 29:25 29:50 29:55 29:50 29:55
5 Miles Top Team: 1- University of Oregon 2- Washington State 3- Oregon State 4- Washington 5- California 6- Stanford 7- UCLA 8- USC November 17 Western USTFF Champio 6 Miles "Short" Top Team 1- Nevada TC 2- Cal State Northridge 3- Cal Poly (SLO) TC 4- Stanford November 20 NCAA Championships @ 6 Miles Top Team 1- Oregon 2- University of Texas (E	s 32 36 105 112 126 130 141 NS s 25 57 70 98 Spokane, Wash. s 89	2-Ngeno 3-Murphy 4-Hill 5-James 6-Clark 7-Taylor 8-Williams 9-Sandoval 10-Harper 10-Harper 10-Harper 2-Menet 3-Smith 4-Falla 5-McConnell	Oregon WSU OSU OSU Oregon WSU Oregon Stanford WSU Top Individuals Nevada Cal State (N) Nevada Stanford Top Individuals	28:36.7 28:45.2 29:13.9 29:14.1 29:14.9 29:17.5 29:17.5 29:17.5 29:21.4 29:25 29:05 29:07 29:25 29:50 29:55
6 Miles Top Team: 1- University of Oregon 2- Washington State 4- Washington 5- California 6- Stanford 7- UCLA 8- USC November 17 Western USTFF Champio 6 Miles "Short" Top Team 1-Nevada TC 2- Cal State Northridge 3- Cal Poly (SLO) TC 4- Stanford November 20 NCAA Championships @ 6 Miles Top Team 1-Oregon 2- University of Texas (E 3- Washington State	s 32 36 105 112 126 130 141 NS second Second	2-Ngeno 3-Murphy 4-Hill 5-James 6-Clark 7-Taylor 8-Williams 9-Sandoval 10-Harper 1-Tibadizua 2-Menet 3-Smith 4-Falla 5-McConnell 1-Prefontaine	Oregon WSU OSU OSU Oregon WSU Oregon Stanford WSU Top Individuals Nevada Cal State (N) Nevada Stanford Top Individuals Oregon Stanford	28:36.7 28:45.2 29:13.9 29:14.1 29:14.9 29:17.5 29:17.5 29:17.5 29:21.4 29:25 29:07 29:25 29:50 29:55 29:50
5 Miles Top Team: 1- University of Oregon 2- Washington State 3- Oregon State 4- Washington 5- California 6- Stanford 7- UCLA 8- USC November 17 Western USTFF Champio 6 Miles "Short" Top Team 1-Nevada TC 2-Cal State Northridge 3-Cal Poly (SLO) TC 4- Stanford November 20 NCAA Championships @ 6 Miles Top Team 1-Oregon 2- University of Texas (E 3- Washington State	s 32 36 105 112 126 130 141 NS s 25 57 70 98 Spokane, Wash. s 89 1 Paso) 157 166 Counell COURSE RECORD (	2-Ngeno 3-Murphy 4-Hill 5-James 6-Clark 7-Taylor 8-Williams 9-Sandoval 10-Harper 10-Harper 10-Harper 10-Harper 10-Harper 10-Harper 10-Harper 10-Harper 10-Harper 10-Harper 10-Harper 10-Harper 10-Harper 10-Harper 10-Harper 10-Harper 10-Harper 10-Harper 10-Harper 10-Harper 10-Harper 10-Harper 10-Harper 10-Harper 10-Harper 10-Harper 10-Harper 10-Harper 10-Harper 10-Harper 10-Harper 10-Harper 10-Harper 10-Harper 10-Harper 10-Harper 10-Harper 10-Harper 10-Harper 10-Harper 10-Harper 10-Harper 10-Harper 10-Harper 10-Harper 10-Harper 10-Harper 10-Harper 10-Harper 10-Harper 10-Harper 10-Harper 10-Harper 10-Harper 10-Harper 10-Harper 10-Harper 10-Harper 10-Harper 10-Harper 10-Harper 10-Harper 10-Harper 10-Harper 10-Harper 10-Harper 10-Harper 10-Harper 10-Harper 10-Harper 10-Harper 10-Harper 10-Harper 10-Harper 10-Harper 10-Harper 10-Harper 10-Harper 10-Harper 10-Harper 10-Harper 10-Harper 10-Harper 10-Harper 10-Harper 10-Harper 10-Harper 10-Harper 10-Harper 10-Harper 10-Harper 10-Harper 10-Harper 10-Harper 10-Harper 10-Harper 10-Harper 10-Harper 10-Harper 10-Harper 10-Harper 10-Harper 10-Harper 10-Harper 10-Harper 10-Harper 10-Harper 10-Harper 10-Harper 10-Harper 10-Harper 10-Harper 10-Harper 10-Harper 10-Harper 10-Harper 10-Harper 10-Harper 10-Harper 10-Harper 10-Harper 10-Harper 10-Harper 10-Harper 10-Harper 10-Harper 10-Harper 10-Harper 10-Harper 10-Harper 10-Harper 10-Harper 10-Harper 10-Harper 10-Harper 10-Harper 10-Harper 10-Harper 10-Harper 10-Harper 10-Harper 10-Harper 10-Harper 10-Harper 10-Harper 10-Harper 10-Harper 10-Harper 10-Harper 10-Harper 10-Harper 10-Harper 10-Harper 10-Harper 10-Harper 10-Harper 10-Harper 10-Harper 10-Harper 10-Harper 10-Harper 10-Harper 10-Harper 10-Harper 10-Harper 10-Harper 10-Harper 10-Harper 10-Harper 10-Harper 10-Harper 10-Harper 10-Harper 10-Harper 10-Harper 10-Harper 10-Harper 10-Harper 10-Harper	Oregon WSU OSU OSU Oregon WSU Oregon Stanford WSU Top Individuals Nevada Cal State (N) Nevada Stanford Top Individuals Oregon Stanford Stanford	28:36.7 28:45.2 29:13.9 29:14.1 29:14.9 29:17.5 29:17.5 29:17.5 29:21.4 29:25 29:07 29:25 29:50 29:55 29:50
5 Miles Top Team: 1–University of Oregon 2–Washington State 3–Oregon State 4–Washington 5–California 5–California 5–California 5–California 5–California 5–California 8–USC November 17 Western USTFF Champio 6 Miles "Short" 1–Nevada TC 2–Cal State Northridge 3–Cal Poly (SLO) TC 4–Stanford November 20 NCAA Championships @ 6 Miles Top Team 1–Oregon 2–University of Texas (E 3–Washington State Team Captain – Mark Mc STANFORD ALL-TIME: Steve Prefontaine (Ore	s 32 36 105 112 126 130 141 NS s 25 57 70 98 Spokane, Wash. s 89 1 Paso) 157 166 Counell COURSE RECORD (	2-Ngeno 3-Murphy 4-Hill 5-James 6-Clark 7-Taylor 8-Williams 9-Sandoval 10-Harper 1-Tibadizua 2-Menet 3-Smith 4-Falla 5-McConnell 1-Prefontaine 40-Sandoval Most Valuable - A 6 Miles at Stanford G	Oregon WSU OSU OSU Oregon Stanford WSU Top Individuals Nevada Cal State (N) Nevada Stanford Top Individuals Oregon Stanford nthony Sandoval olf Course)	28:36.7 28:45.2 29:13.9 29:14.1 29:14.9 29:17.5 29:17.5 29:17.5 29:17.4 29:25 29:05 29:05 29:05 29:55 29:55 29:55 29:54.8 29:14.8
5 Miles Top Team: 1- University of Oregon 2- Washington State 3- Oregon State 4- Washington 5- California 6- Stanford 7- UCLA 8- USC November 17 Western USTFF Champio 6 Miles "Short" Top Team 1- Nevada TC 2- Cal State Northridge 3- Cal Poly (SLO) TC 4- Stanford November 20 NCAA Championships @ 6 Miles Top Team 1- Oregon 2- University of Texas (E 3- Washington State Team Captain – Mark Mc STANFORD ALL-TIME: Steve Prefontaine (Ore	s 32 36 105 112 126 130 141 NS s spitzer s s spokane, Wash. s s spokane, Wash. s s spokane, Wash. s s connell COURSE RECORD ( gon) 28:05.4, 1973	2-Ngeno 3-Murphy 4-Hill 5-James 6-Clark 7-Taylor 8-Williams 9-Sandoval 10-Harper 1-Tibadizua 2-Menet 3-Smith 4-Falla 5-McConnell 1-Prefontaine 40-Sandoval Most Valuable - A 6 Miles at Stanford G	Oregon WSU OSU OSU Oregon WSU Top Individuals Nevada Cal State (N) Nevada Stanford Top Individuals Oregon Stanford Stanford Hony Sandoval olf Course)	28:36.7 28:45.2 29:13.9 29:14.1 29:14.9 29:17.5 29:17.5 29:17.9 29:21.4 29:25 29:25 29:25 29:55 29:55 29:55 29:14.8 29:38.4
6 Miles Top Team: 1– University of Oregon 2–Washington State 3–Oregon State 4–Washington 5–California 6–Stanford 7–UCLA 8–USC November 17 Western USTFF Champio 6 Miles "Short" Top Team 1–Nevada TC 2–Cal State Northridge 3–Cal Poly (SLO) TC 4–Stanford November 20 NCAA Championships @ 6 Miles Top Team 1–Oregon 2–University of Texas (E 3–Washington State Team Captain – Mark Mc STANFORD ALL-TIME Steve Prefontaine (Ore 1–Anthony Sandoval	s 32 36 105 112 126 130 141 NS s 25 57 70 98 Spokane, Wash. s 89 1 Paso) 157 166 COURSE RECORD ( 00) 28:05.4, 1973 TOP TEN ALL-TIMI	2-Ngeno 3-Murphy 4-Hill 5-James 6-Clark 7-Taylor 8-Williams 9-Sandoval 10-Harper 1-Tibadizua 2-Menet 3-Smith 4-Falla 5-McConnell 1-Prefontaine 40-Sandoval Most Valuable - A 6 Miles at Stanford G 5 STANFORD RUNN 6-Robert (	Oregon WSU OSU OSU Oregon WSU Top Individuals Nevada Cal State (N) Nevada Cal State (N) Nevada Stanford Top Individuals Oregon Stanford Nevada Stanford ERS Coe 29:33.0 Jnderwood 29:35.0	28:36.7 28:45.2 29:13.9 29:14.1 29:14.9 29:17.5 29:17.5 29:17.9 29:21.4 29:25 29:55 29:55 29:55 29:55 29:55 29:38.4
5 Miles Top Team: 1-University of Oregon 2-Washington State 4-Washington State 5-California 6-Stanford 7-UCLA 8-USC November 17 Western USTFF Champio 6 Miles "Short" Top Team 1-Nevada TC 2-Cal State Northridge 3-Cal Poly (SLO) TC 4-Stanford November 20 NCAA Championships @ 6 Miles Top Team 1-Oregon 2-University of Texas (E 3-Washington State Team Captain – Mark Mc STANFORD ALL-TIME Steve Prefontaine (Ore 1-Anthony Sandoval 2-Greg Brock	s 32 36 105 112 126 130 141 NS s 25 57 70 98 Spokane, Wash. s 89 1 Paso) 157 166 connell COURSE RECORD ( gon) 28:05.4, 1973 TOP TEN ALL-TIMI 29:08.0 1969	2-Ngeno 3-Murphy 4-Hill 5-James 6-Clark 7-Taylor 8-Williams 9-Sandoval 10-Harper 1-Tibadizua 2-Menet 3-Smith 4-Falla 5-McConnell 1-Prefontaine 40-Sandoval Most Valuable - A 6 Miles at Stanford G 5 STANFORD RUNN 6-Robert (	Oregon WSU OSU OSU Oregon WSU Top Individuals Nevada Cal State (N) Nevada Cal State (N) Nevada Stanford Top Individuals Oregon Stanford Nevada Stanford Exanford Nevada Stanford Stanford Nevada Stanford	28:36.7 28:45.2 29:13.9 29:14.1 29:14.9 29:17.5 29:17.5 29:17.5 29:25 29:25 29:07 29:25 29:50 29:55 29:50 29:55 29:50 29:55 29:14.8 29:38.4
6 Miles Top Team: 1– University of Oregon 2–Washington State 3–Oregon State 4–Washington 5–California 6–Stanford 7–UCLA 8–USC November 17 Western USTFF Champio 6 Miles "Short" Top Team 1–Nevada TC 2–Cal State Northridge 3–Cal Poly (SLO) TC 4–Stanford November 20 NCAA Championships @ 6 Miles Top Team 1–Oregon 2–University of Texas (E 3–Washington State Team Captain – Mark Mc STANFORD ALL-TIME Steve Prefontaine (Ore 1–Anthony Sandoval	s 32 36 105 112 126 130 141 NS s 25 57 70 98 Spokane, Wash. s 89 1 Paso) 157 166 cOnnell COURSE RECORD ( 090) 28:05.4, 1973 TOP TEN ALL-TIMI 29:08.0 1969	2-Ngeno 3-Murphy 4-Hill 5-James 6-Clark 7-Taylor 8-Williams 9-Sandoval 10-Harper 1-Tibadizua 2-Menet 3-Smith 4-Falla 5-McConnell 1-Prefontaine 40-Sandoval Most Valuable - A 6 Miles at Stanford G 5: STANFORD RUIN 6-Robert G 7-Decker 1	Oregon WSU OSU OSU Oregon WSU Top Individuals Nevada Nevada Nevada Cal State (N) Nevada Stanford Top Individuals Oregon Stanford nthony Sandoval olf Course) ERS Coe 29:33.0 Juderwood 29:35.0 Iah 29:46.4	28:36.7 28:45.2 29:13.9 29:14.1 29:14.9 29:17.5 29:17.5 29:17.9 29:21.4 29:25 29:55 29:55 29:55 29:55 29:55 29:38.4



KEN CURL Swift Sprinter