
### CENTRAL COAST SECTION

CALIFORNIA INTERSCHOLASTIC FEDERATION



Spring Sports '97





ARCO & am/pm salute all those athletes who have that winning spirit.

### **CENTRAL COAST SECTION CHAMPIONSHIPS**



### 1997 TRACK & FIELD CHAMPIONSHIPS

San Jose City College

May 24 & 29, 1997

### **CENTRAL COAST SECTION**

Nancy Lazenby Blaser- Commissioner Steve Stearns-Assistant Commissioner Bill Lamson-Events Coordinator

1691 Old Bayshore Hwy, Suite 200 San Jose, Ca 95112 (408) 441-9505

www.cifccs.org

#### 32ND ANNUAL

### CENTRAL COAST SECTION/CIF/ARCOampm TRACK & FIELD CHAMPIONSHIPS SATURDAY, MAY 24, 1997 & THURSDAY, MAY 29, 1997 SAN JOSE CITY COLLEGE

### **MEET OFFICIALS**

Meet Director

Steve Filios

Referees

Starter

Ken Thomas/Ken Johnson Carol Davies/Scott Chisam

Field Referees

Bob Hughey

Recall Starter

Jerry Collett/Charlie Sheppard
Bill Pratt/Dick & Shirley Connors

Clerks of the Course Clerk of the Finish

Sean Daley/Butch Lumby

Announcers

Mike Gibeau/Peter Jensen/Rick Milam

Weights & Measures

Bill Daskarolis/Al Hernandez

Central Coast Section

Awards

Computerized Meet

Seeding/Results

Mark McConnell/Bob Watson

SPECIAL THANKS TO BERT BONANNO, SJCC ATHLETIC DIRECTOR, STEVE HAAS, SJCC TRACK COACH, AND SAN JOSE CITY COLLEGE

### NATIONAL FEDERATION CONVERSION TABLE

(Used for seeding purposes; the second event listed for each conversion is the distance being run at tonight's meet. Note: A different conversion process is used for times making the all-time lists in this program).

100 yards to 100 meters	 + .9 seconds
220 yards to 200 meters	 - 1 second
440 yards to 400 meters	 3 seconds
880 yards to 800 meters	 7 seconds
1600 meters to one mile	 +1 .6 seconds
3200 meters to two miles	 +3 .4 seconds
120 yard HH to 110 meter HH	 same
110 yard LH to 100-meter LH	 1 second
300 meter H to H to 330-yard H	 + .2 seconds
400 meter relay to 440-yard relay	 + .2 seconds
1600 meter relay to mile relay	 +1 .2 seconds

### **CENTRAL COAST SECTION**



### 1997 TRACK AND FIELD SEMI-FINALS & FINALS ORDER OF EVENTS

Saturday, May 24 & Thursday, May 29 SAN JOSE CITY COLLEGE

### TIME SCHEDULE--RUNNING EVENTS

May 24 May 29	<b>EVENT</b>	<u>OFFICIALS</u>
<b>2:00 6:00</b>	400 Meter Relay	SCVAL/MHAL/PSAL/PAL/GPSL
<b>2:20 6:15</b>	1600 Meter	(2) (2) (1) (2) $(1)^{\frac{1}{2}}$
2:50 6:35	100 Meter Low Hurdles	
3:05 <b>6:45</b>	110 Meter High Hurdles	$\mathcal{L}_{i} = \{ i, j \in \mathcal{L}_{i} \mid i \in \mathcal{L}_{i} \}$
<b>3:20 6:55</b>	400 Meter	
<b>3:40 7:05</b>	100 Meter	
<b>4</b> :00 <b>7</b> : <b>20</b>	800 Meter	**
4:20 <b>7:40</b>	300 Meter Hurdles	
4:45 <b>8:00</b>	200 Meter	i de la companya de l
5:05 <b>8:15</b>	3200 Meter	
5:35 <b>8:50</b>	1600 Meter Relay	

### TIME SCHEDULE--FIELD EVENTS

May 24 May 2	29 EVENT	OFFICIALS
1:00 4:00	The second secon	GPSL
1:00	TRIPLE JUMP GIRLS	STAL CONTRACT
1:00 4:45	DISCUS BOYS	WVAL
1:00 5:00	SHOT PUT GIRLS	SCCAL
1:00 <b>5:00</b>	HIGH JUMP BOYS	SCVAL - M
1:00 <b>5:00</b>	LONG JUMP BOYS	MTAL
<b>3:30 6:00</b>	POLE VAULT BOYS	MBL
<b>3:00 6:15</b>	TRIPLE JUMP BOYS	STAL
3:00 <b>6:30</b>	DISCUS GIRLS	WVAL
<b>3:00 6:45</b>	LONG JUMP GIRLS	MHAL
3:00 <b>6:45</b>	HIGH JUMP GIRLS	SCVAL
<b>3:00 6:45</b>	SHOT PUT BOYS	PAL
w.e.		
	HURDLES	WCAL

### TIME SCHEDULE--IMPLEMENT WEIGH-INS

May 24	12:00-12:30 & 2:00-2:30	PAL
May 29	4:00-4:30 & 5:45-6:15	PAL



# California Interscholastic Federation

1691 Old Bayshore Highway, Suite 200, San Jose, CA 95112

Phone: 408-441-9505 Fax: 408-441-9509

Dear Central Coast Section Participants and Spectators,

Athletics, as a part of the entire high school experience, plays an important part in the educational lives of our student athletes. These CCS events represent many hours of effort on the part of athletes, coaches, parents and schools.

Although we give these championships special significance in terms of competitive achievement, it is important to remember that they represent the excellence schools aspire to, day in and day out, in a variety of educational arenas.

It is the sincere desire of the Central Coast Section that our students participate in athletic events that exemplify a high level of athletic competition. That our spectators are enthusiastic and supportive and most importantly that good sportsmanship is displayed by all who attend our events.

All of you who are participating and attending these playoffs deserve a positive environment. However, <u>much of the responsibility for a rewarding championship</u> <u>experience starts with the adults;</u> coaches, parents and spectators who are the <u>role models</u> for our young men and women. We ask your support in creating this positive competitive environment.

The Central Coast Section celebrates your much deserved recognition for having earned this special opportunity to compete in the playoffs. Enjoy yourselves, and most importantly, have fun!

Sincerely,

Dotty McCrea

Principal

Mercy High School, San Francisco President, Central Coast Section

### THE CENTRAL COAST SECTION OF THE CALIFORNIA INTERSCHOLASTIC

### FEDERATION BELIEVES IN GOOD SPORTSMANSHIP

The member schools of the CIF/Central Coast Section are committed to providing a sportsmanlike environment for students, coaches and spectators. To that end, the CIF/Central Coast Section has adopted the following 'sportsmanship and crowd control policy. Each member school of the CCS participating in any CCS/CIF/ARCO am/pm. A Playoff Contest has signed a contract indicating that this Policy has been shared with the staff, athletes, coaches, spirit squads, booster clubs, band members and director and any other school entity involved with interscholastic athletics. We are committed to insuring a positive athletic experience for our participants and fans.

### \*THE FOLLOWING ARE EXPECTED TO BE ROLE MODELS DEMONSTRATING SPORTSMANSHIP AT ALL TIMES:

School Administrative Staff Coaches, Players and Cheerleaders Booster Club Members Athletic Directors
Faculty Members
Band Members and Band Directors

### \*COACHES, PLAYERS AND SPECTATORS WILL RESPECT THE INTEGRITY AND JUDGMENT OF SPORTS OFFICIALS

\*THE CONDUCT OF COACHES, PLAYERS AND CHEERLEADERS GENERALLY SETS THE TONE FOR CIF/CCS SCHOOL CONTESTS. THEY WILL BE EXPECTED TO MAINTAIN THE HIGHEST LEVEL OF DECORUM AT ALL CIF/CCS CONTESTS

### \*THE FOLLOWING BEHAVIOR IS <u>UNACCEPTABLE</u> AT ALL CIF/CCS HIGH SCHOOL CONTESTS

Berating your opponent's school or mascot Obscene cheers or gestures Artificial noise makers Berating opposing players Negative rooters signs Complaining about Officials' calls (verbal or gesture)

\*PLEASE NOTE THE POSTING AT THE ENTRANCE TO THIS CONTEST AS WELL AS THE NOTATION ON THE BACK OF TICKET STUBS REGARDING OUR <u>SPECTATOR SEATING POLICY</u> In order that all persons may experience maximum enjoyment at CCS athletic events and to enhance and encourage good public order:

It is the policy of the Central Coast Section/CIF that all persons wishing to audibly cheer or support a particular team be seated in an area designated for, or most closely identified with, the team in question.

Seating of persons audibly cheering for a particular team, in the cheering section or areas most closely identified with the opposing team is to be avoided whenever possible and such persons shall be directed by staff to the appropriate seating location for their team.

THE CENTRAL COAST SECTION OF THE CALIFORNIA INTERSCHOLASTIC FEDERATION ENDORSES AND SUPPORTS





## CONGRATULATIONS!!! 1997 CCS SPRING SPORTS HONOR COACHES

The CCS takes this opportunity to recognize these dedicated coaches for their tireless efforts in working with high school athletes.

Honor Coach nominees are submitted by their schools and leagues, then selected by their respective CCS Sport Committees.

There are few higher honors than to have earned the respect and admiration of ones peers.

Formal recognition of CCS Honor Coach winners took place at the January Board of Managers meeting.

The Central Coast Section is proud to honor these special coaches!

## BASEBALL PETE JENSEN, SERRA HS(I) Principal Michael Peterson(r)



SOFTBALL
RICHARD HALEY, FREMONT HS(r)
Athletic Director Pat Lawson(I)



BOYS TENNIS
CARL RENNER, CUPERTINO HS(r)
Principal Barbara Nunes(I)



GOLF
JIM MIKAELSEN, APTOS HS(r)
Principal David Hare(I)



## CONGRATULATIONS!!! 1997 CCS SPRING SPORTS HONOR COACHES

SWIMMING & DIVING
KEN ESAKI, MONTEREY HS(I)
Principal Larry Snyder(r)



SWIMMING & DIVING

JIM TRIPLETT, APTOS HS(r)

Principal David Hare(I)



TRACK & FIELD

ROBERTA CHISAM, ST. FRANCIS HS(r)

Principal Pat Tennant(I)



TRACK & FIELD

RON DIMAGGIO, WESTMOOR HS(I)

Assistant Principal Bud Bresnahan(r)



### **SPRING HONOR COACH AWARD WINNERS**

	<u>1988-89</u>	<u>1989-90</u>	1990-91
Badminton	Kenneth Taylor,Willow Glen	Carolyn Buszdieker, Fremont	NONE
Baseball	Bob Brian,So.SF	Joe Winstead,Los Gatos	David Gigliotti, Santa Teresa
Golf	Steven Cox,Leland	Ronald Jones, Gilroy	Chon Gallegos,Santa Teresa
Gymnastics	NONE	NONE	NONE
Softball	Edna Avilla, Westmont	Cheryl Nash, Mercy-Burling.	David Chapman, Monta Vista
Swimming-B	John Williams,Palo Alto	Steven Barnett,Lynbrook 📝	Tom Lebherz, Santa Teresa
Tennis -B	Kent Miller, Leland	Hideko Azama, Piedmont Hills	Terry Cress, Monta Vista
Track & Field	Ed Parker,Mills	Avis Kelley,Gilroy	Stephen Filios, St. Francis
		A Company of the Comp	
			į.
	1991-92	<u>1992-93</u>	1993-94
Badminton	Mike Gervasoni, Silver Creek	David Pugh, Lynbrook	NONE
Baseball	Jeff Gingrich, Oak Grove	Chuck Camuso, Homestead	William Hutton, Mitty
Golf		Leo Ruth,Bellarmine	Ralph Stark, Serra
Gymnastics	NONE	NONE	Lynn Horiye,St.Francis
Softball	Kevin Newman, Gunderson	Joseph Given, Not. Dame-Sal.	Naomi Patridge, Half Moon Bay
Swimming-B	Larry Rogers, Bellarmine	Steve Yamamoto, St. Francis	Keith Strange ,Serra
Tennis -B	Lou Padilla, Mt.Pleasant	Gary Dinneen, St. Francis	Dennis Mullen, Santa Cruz
Track & Field	Don Dooley, San Mateo	Monty Steadman, Overfelt	Thomas Tuits Of Farmin
Boys Girls	en e		Thomas Tuite, St.Francis Roger O'Sullivan,No.Mont.Co.
GII 19)			rioger o obilivani, No. Work. Co.
	1994-95	<u>1995-96</u>	1996-97
Badminton	NONE	Len Hill, Palo Alto	NONE
Basebali	Chris Bradford, St. Francis	David Vieira, Monta Vista	Peter Jensen, Serra
Golf	NONE	John Powers, R.L.Stevenson	James Mikaelsen, Aptos
Gymnastics	NONE	Diane Carson Gibbs, Gunn	NONE
Softball	Frank Firpo,Burlingame	Lawrence Schembri, Leigh	Richard Haley, Fremont
Swimming-B	NONE	Bill Zirzow, Westmon	•
Swimming/Divir	ng		Jim Triplett, Aptos
			Kenneth Esaki, Monterey
Tennis-B	Steve Proulx,RLStevenson	Keith Clark, Palo Alto	Carl Renner, Cupertino
Track & Field	NONE	Terence Ward, Bellarmine	Roberta Chisam, St. Francis
		Harold Daner,Gunn	Ron DiMaggio, Westmoor

# Its CUVCH Time!

Watch all the key highlights from many of these playoff games on ...




Fridays @ II pm

Saturdays @ 10 am



### **SEQUOIA HOSPITAL**



### **CENTER FOR SPORTS HEALTH**

525 Veterans Blvd., Redwood City, CA 94063 (415) 363-5658

### Physical Therapy-Sports Rehabilitation-Health & Fitness OFFERING: SPECIALISTS INCLUDE:

- \* In-field and Clinical Athletic Training
- \* Hand Rehabilitation for Injury and Disease
- \* Comprehensive Physical Therapy

- \*Certified Athletic Trainers
- \*Physical Therapists
- \*Occupational Therapists

### **PHYSICIANS:**

Art Ting, M.D., Medical Director

Bill Firtch, M.D.

Sally Harris, M.D.

Warren King, M.D.

Chris Mochizuki, M.D.

John Nelligan, M.D.

Duc Nguyen, M.D.

Mark Sontag, M.D.

William Straw, M.D.

Maximizing performance through education, prevention, treatment and rehabilitation of your injuries

### 3 Additional Convenient Locations

410 Cambridge Ave., Ste. H.

Palo Alto

415/321-3369

540 Ralston, Ste. B

Belmont

415/363-5668

Sequoia Hospital Redwood City

415/363-5690



### HIGH SCHOOL FUND-RAISING KIT



Now you can raise funds for your high school with the help of your local ARCO am/pm retailer and this special "Adopt-A-High School" Fund-raising Kit

# LOOK FOR IT HERE OR AT YOUR LOCAL HIGH SCHOOL SPORTING EVENTS

For more information about this fund-raising kit or other CIF ARCO *am/pm* fund-raising programs, call **800-652-4016** 





# PAST CHAMPIONS - SPRING

BASEBALL SOF		SOFTBALL	SOFTBALL BADMINTON		
			SINGLES	DOUBLES	
1976	LEIGH	CAMDEN	SARATOGA-THEIS	MILPITAS-GUITERREZ/AGUILERA	
1977	EL CAMINO	NOTRE DAME-BELMONT	MILPITAS-GUITERREZ	SARATOGA-THEIS/CLARK	
1978	INDEPENDENCE	WILLOW GLEN	MILPITAS-GUITERREZ	PALO ALTO-HENDRICKS/YEE	
1979	CARMEL	PROSPECT	PALO ALTO-YEE	CUBBERLEY-YOUNG/JIMINEZ	
1980	TERRA NOVA	INDEPENDENCE	PALO ALTO-YEE	GUNN-JIMINEZ/WANG	
1981	ST. FRANCIS	HILLSDALE	WESTMOOR-TING	PALO ALTO-YOUNG/DING	
1982	PROSPECT	CARLHONT	GUNN-WEINSTEIN	SEQUOIA-TUUHOKO/MILLER	
1983	ST. FRANCIS	MTN. VIEW (DIV. I)	SARATOGA-BONNET	GUNN-DREWS/DRAFT	
.,	<b>0</b> ,1 ,12,	HILLSDALE (DIV. II)			
1984	SERRA	MONTA VISTA (DIV. I)	GUNN-DREWS	TERRA NOVA-LOTTI/QUINTANILLA	
1,04	want.	CARLMONT (DIV. II)			
1985	BELLARNINE	PROSPECT (DIV. I)	GUNN-DREWS	SEQUOIA-OHUAFI/TAUTUA	
1,03		MILLS (DIV. II)		55 55 57 57 57 57 57 57 57 57 57 57 57 5	
1986	BELLARMINE	PIONEER (DIV. I)	(G) SILVER CREEK-VETTEL	(G) GUNN-HUFF/NIELSEN	
1,00	DELEMITORE	NO. SALINAS (DIV. II)	(B) PALO ALTO-MARTIN	(B) LINCOLN-MURAKAMI/LUU	
		100 01121010 (0111 11)	(5) //120 //210 //2111	(MX) HOMESTEAD-CHOE/TURNER	
1987	BELLARMINE (DIV. I))	MONTA VISTA (DIV. I)	(G) GUNN-NIELSEN	(G) MTN.VIEW-KESSELRING/HIGHLANDER	
1907	HARBOR (DIV. II)	LIVE OAK (DIV. II)	(B) JEFFERSON-WU	(B) GUNN-SAXENA/CHENG	
	UMBON (DIA: 11)	EIVE ONE (DIV. II)	(b) ber a excort mo	(MX) LYNBROOK-CHOW/STEPOVICH	
1988	MENLO (3A)	MONTA VISTA (DIV. I)	(G) FREMONT-DANG	(G) SEQUOIA-SCHNITTGRUND/TUIONO	
1700	BELLARMINE (4A)	HALF MOON BAY (DIV. II)	(B) JEFFERSON-WU	(B) MILPITAS-FONTANARES/BUJAY	
	BELLARAINE (4A)	HALF MOOR BA! (DIV. 11)	(b) CEITERSON NO	(MX) FREMONT-RUDOLPH/HUYNH	
1989	MENLO (2A)	GUNDERSON (DIV. I)	(G) FREMONT-DANG	(G) LYNBROOK-TSENG/HUANG	
1707	BRANHAM (3A)	NO. SALINAS (DIV. II)	(B) MTN. VIEW-THAI	(B) WILLOW GLEN-MA/YANG	
·	LELAND (4A)	ST. LAWRENCE (DIV. 111)	(b) HIN: VIEW INNI	(MX) PIEDMONT HILLS-TRAN/VO	
1990	NO. MONTEREY CO. (3A)	MITTY (DIV. I)	(G) PROSPECT-YAMASAKI	(G) LYNBROOK-HUANG/TSENG	
1990		HILLSDALE (DIV. 11)	(B) MILPITAS-NGUYEN	(B) MILPITAS-VO/VUONG	
	MONTA VISTA (4A)	FREMONT CHR. (DIV. III)	(B) MILPIINS-NGOIEN	(MX) LOS ALTOS-IP/SANTOS	
4004	BLACKFORD (3A)	GUNDERSON (DIV. I)	(G) LYNBROOK-HUANG	(G) PALO ALTO-MITCHELL/SAXTON	
1991	· ·	HILLSDALE (DIV. II)	(B) MILPITAS-NGUYEN	(B) INDEPENDENCE-LI/LAI	
	SERRA (4A)	FREMONT CHR. (DIV. III)	(B) MILPITAS NGOTEN	(MX) WILCOX-NGUYEN/LE	
4003	MT DICACANT /1\	WILCOX (DIV. I)	(G) SARATOGA-ENI KEEVA		
1992	MT. PLEASANT (I)			(G) SO.SAN FRANCISCO-SATO/HO	
	CARLMONT (II)	LOS ALTOS (DIV. II)	(B) SILVER CREEK-DANG	(B) MILPITAS-NGUYEN/VUONG	
4007	OFDDA (1)	NOTRE DAME-SAL.(DIV.III)	CO HESTMOOD - NO	(MX) PALO ALTO-GUNTURI/TEREJOHN	
1993	SERRA (I)	LOS GATOS (DIV. I)	(G) WESTMOOR-WO	(G) WILCOX-NGO/LE	
	CARLMONT (II)	LYNBROOK (DIV. 11)	(B) WESTMOOR-WO	(B) PALO ALTO-LO/SACERDOTI	
4004		CAPUCHINO (DIV. III)	40) TI 0444110 110	(MX) MILPITAS-NGUYEN/NGUYEN	
1994	SERRA (I)	LELAND (DIV. I)	(G) EL CAMINO-HO	(G) WESTMOOR-WO/WO	
	SEQUOIA (II)	MITTY (DIV. II)	(8) EL CAMINO-WONDANY	(B) PALO ALTO-NICHOLS/GOLDBERG	
		CAPUCHINO (DIV. III)		(MX) MILPITAS-NGUYEN/NGUYEN	
1995	ST.FRANCIS (I)		(G) PALO ALTO-HU	(G) SEQUOIA-LAU/MUKAI	
	SOQUEL (II)	LOS ALTOS (DIV. II) CAPUCHINO (DIV. III)	(B) EL CAMIHNO-WONDANY	(B) PALO ALTO-SACERDOTI/ SCHNEIDERMAN	
				(MX) LYNBROOK-CHENG/TANG	
1996	LELAND (I)	LIVE OAK (DIV. I)	(G) WESTMOOR-WO	(G) WILCOX-UNG/NGUYEN	
	CARMEL (II)	CAPUCHINO (DIV. II)	(B) GUNN-YOUNG	(B) GUNN-CHEN/CHEN	
		NOTRE DAME-SALINAS (DIV. 111)		(MX) NTN. VIEW-LI/CHAN	

TRACK	ጲ	FT	F	n
	•		-	

### SWIMMING (B)

### TENNIS (B)

2<u>.</u>...

	GIRLS	BOYS		
1976	HARBOR	MT. PLEASANT	SANTA CLARA	GUNN J. J. 33
1977	SILVER CREEK	SILVER CREEK	SANTA CLARA	GUNN
1978	HILL . AMM	MT. PLEASANT	LYNBROOK (%)	GUNN
1979	INDEPENDENCE/SALINAS/	CUBBERLY	LEIGH	CARMEL
	& FREMONT (TIE)			
1980	FREMONT	WOODSIDE	LYNBROOK	GUNN
1981	SAN CARLOS	INDEPENDENCE	LELAND	GUNN
1982	MILLS	INDEPENDENCE	BELLARMINE	BELLARMINE
1983	WOODSIDE	INDEPENDENCE	BELLARMINE A	BELLARMINE
1984	ST. FRANCIS	INDEPENDENCE	LELAND	LOS ALTOS
1985	LOS GATOS	INDEPENDENCE	BELLARMINE	MENLO-ATHERTO
1986	ST. FRANCIS	INDEPENDENCE	BELLARMINE	BELLARMINE
1987	ST. FRANCIS	RIORDAN	BELLARMINE	SARATOGA
1988	ST. FRANCIS	INDEPENDENCE	BELLARMINE	BELLARMINE
1989	ST. FRANCIS	RIORDAN	BELLARMINE	BELLARMINE
1990	SANTA TERESA	BELLARMINE	BELLARMINE AS	HOMESTEAD
1991	LYNBROOK	ST. IGNATIUS	BELLARMINE	PALO ALTO
1992	MT. PLEASANT	MT. PLEASANT	BELLARMINE	PALO ALTO
1993	ST. FRANCIS	NO. SALINAS	BELLARMINE	PALO ALTO
1994	LOS GATOS	BELLARMINE	BELLARMINE	PALO ALTO
1995	ST. FRANCIS	LOS ALTOS	BELLARMINE	PALO ALTO
1996	DEL MAR	ST. FRANCIS	BELLARMINE	PALO ALTO

### **GYMNASTICS**

### **GOLF**

### **GIRLS SWIMMING\***

			*moved in Spring 97
1976	LELAND/LOS ALTOS	LELAND	LOS ALTOS
1977	LIVE OAK	LELAND	HOMESTEAD
1978	WESTMONT	CARMEL	HOMESTEAD
1979	LOS ALTOS	ST. IGNATIUS	MENLO-ATHERTON
1980	GUNN	LELAND	BUCHSER
1981		AWALT	BUCHSER
1982	LELAND	HARBOR	SANTA CLARA
1983	LOS ALTOS	HARBOR	ST. FRANCIS
1984	LELAND	HARBOR	LELAND
1985	LELAND	CARMEL	LELAND
1986	LELAND	BELLARMINE	LELAND
1987	ST. FRANCIS	R.L.STEVENSON	SANTA TERESA
1988	ST. FRANCIS	R.L.STEVENSON	LELAND
1989	LOS ALTOS	R.L.STEVENSON	LELAND
1990	LOS ALTOS	SAN BENITO	SANTA TERESA
1991	ST. FRANCIS	R.L.STEVENSON	SANTA TERESA
1992	ST. FRANCIS	APTOS	HOMESTEAD
1993	GUNN	LELAND	SAN MATEO
1994	GUNN	R.L.STEVENSON	ST. FRANCIS
1995	GUNN	BELLARMINE	LIVE OAK
1996	GUNN	BELLARMINE	PALO ALTO
			(moved to Spring'97)

# CENTRAL COAST SECTION TRACK AND FIELD RECORDS

1946 · 电加工

400 Relay:	Boys Girls	Independence 41.54, 1988 St. Francis 47.43, 1988
1600 meters:	Boys Girls	Mark Stillman 4:08.7, Willow Glen, 1977 Laurie Chapman 4:48.7, Gunderson, 1986
110 HH: 100 LH:	Boys Girls	Erick Montgomery 13.9, Independence, 1983 Leslie Maxie, 14.14, Mills, 1983 Lori Finnerty, 14.14, Piedmont Hills, 1986
400 meters:	Boys Girls	Bill Green, 45.51, Cubberley, 1979 Leslie Maxie, 53.92, Mills, 1982
100 meters:	Boys Girls	Benari Burroughs, 10.42, Independence, 1988 Annette Coleman, 11.92, Carlmont, 1989
800 meters:	Boys Girls	Rick Brown, 1:50.7, Los Altos, 1970 Kristen Dowell, 2:04, Santa Teresa, 1986
300 IH: 300 LH:	Boys Girls	John Montgomery, 36.60, Independence, 1988 Tisha Ponder, 41.71, Del Mar, 1996
200 meters:	Boys Girls	Millard Hampton, 20.9, Silver Creek, 1974 Kelia Bolton, 23.9, Andrew Hill, 1978
3200 meters:	Boys Girls	Gordon MacMitchell, 9:01.6, Gunn, 1973 Cory Shubert, 10:09.5, Del Mar, 1983
1600 relay:	Boys Girls	Los Altos, 3:15.8, 1970 St. Francis, 3:50.33, 1989
Long Jump:	Boys Girls	Johnny Johnson, 25'3 1/4, Pacific Grove, 1964 Tisha Ponder, 20.06', Del Mar, 1996
Discus:	Boys Girls	John Wirtz, 199'10, Leland, 1988 Darlene Tulua, 165'10, Carmel, 1996
Shot Put:	Boys Girls	Bob Brannen, 63'9, Los Gatos, 1964 Tina Etuale, 45'06.5, Jefferson, 1995
Triple Jump:	Boys Girls	Harold Rucker, 50'11 1/2, Silver Creek, 1986 Wendy Brown, 40'2, Woodside, 1983
High Jump:	Boys Girls	Jeff Rogers, 7'3, Overfelt, 1985 Chi Johnson, 5'9 1/2, Menlo-Atherton, 1990
Pole Vault:	Boys Girls	Scott Slover, 16'10, Leland, 1993 MaryLou Badillo, 10'06.5, Mt. Pleasant, 1996

# THE STATE TRACK AND FIELD MEET HAS GONE NORTH!



COME OUT AND SUPPORT CALIFORNIA'S STUDENT-ATHLETES AS THEY PARTICIPATE IN THE CIF ARCO AM/PM TRACK AND FIELD STATE CHAMPIONSHIPS

DATE: JUNE 6 JUNE 7
GATES OPEN 1:30 P.M. 3:30 P.M.
FIELD EVENTS 2:00 P.M. 4:00 P.M.
RUNNING EVENTS 5:00 P.M. 6:00 P.M.

LOCATION: SACRAMENTO CITY COLLEGE

**HUGHES STADIUM** 

3835 Freeport Boulevard Sacramento, CA 95822



ADVANCE TICKETS ARE AVAILABLE AT ANY LOCAL BASS OR TICKETMAS-TER OUTLET.

> FOR MORE INFORMATION VISIT US AT WWW.CIFSTATE.ORG



### SAN JOSE CITY COLLEGE 1997 TRACK AND FIELD SEMIS - SATURDAY, MAY 24, 1997

~~~	$\approx \approx$	**************************************	
Start	Event#	Field Event	Round
1:00 PM	1 11	Long Jump Boys	Prelim
1:00 PM	14	Discus Throw Boys	Prelim
1:00 PM	1 15	High Jump Boys	Prelim
1:00 PM	1 28	Triple Jump Girls	Prelim
1:00 PM	1 29	Shot Put Girls	Prelim
1:00 PM	1 32	Pole Vault Girls	Prelim
3:00 PM	I 12	Triple Jump Boys	Prelim
3:00 PM	I 13	Shot Put Boys	Prelim
3:00 PM	1 27	Long Jump Girls	Prelim
3:00 PM	1 30	Discus Throw Girls	Prelim
3:00 PM	1 31	High Jump Girls	Prelim
3:30 PM	1 16	Pole Vault Boys	Prelim
Start	Event#	Running Event	Round
2:00 PM	1 17	4x100 Meter Relay Girls	Prelim
2:10 PM	1 1	4x100 Meter Relay Boys	Prelim
2:20 PM	1 18	1,600 Meter Run Girls	Prelim
2:35 PM	1 2	1,600 Meter Run Boys	Prelim
2:50 PM	1 19	100 Meter Low Hurdles Girls	Prelim
3:05 PM	1 - 3	110 Meter High Hurdles Boys	Prelim
3:20 PM	1 20	400 Meter Run Girls	Prelim
3:30 PM	1 4	400 Meter Run Boys	Prelim
3:40 PM		100 Meter Dash Girls	Prelim
3:50 PM		100 Meter Dash Boys	Prelim
4:00 PN		800 Meter Run Girls	Prelim
4:10 PN		800 Meter Run Boys	Prelim
4:20 PM		300 Meter Low Hurdles Girls	Prelim
4:30 PN		300 Meter Int Hurdles Boys	Prelim
4:45 PN		200 Meter Dash Girls	Prelim
4:55 PM		200 Meter Dash Boys	Prelim
5:05 PM		3,200 Meter Run Girls	Prelim
5:20 PM		3,200 Meter Run Boys	Prelim
5:35 PM		4x400 Meter Relay Girls	Prelim
5:45 PM	1 10	4x400 Meter Relay Boys	Prelim

Event 11 Boys Long Jump Preliminaries
Saturday 05/24/97 at 1:00 PM

		the state of the s			· · · · · · · · · · · · · · · · · · ·
Pos	#	Flight 1 Prelimina	rie	5 .	
. 1				Hollister High Sch	20'04.50"
2		Certes Cagape	11	Yerba Buena High S	20'06.00"
3		Michael Cordoba	11	North Salinas High	20'06.50"
. 4		John Seol	11	Salinas High Schoo	20'07.00"
5		Greg Fisher	12	No. Monterey Co. H	20'07.00"
6		Alex Shye	11	Los Altos High Sch	20'09.25"
7		Askra Whittaker		Archbishop Mitty H	
8		Chris Lacy	12	Oak Grove High Sch	20'10.25"
9		Damon Gaston	12	Milpitas High Scho	21'00.50"
10		Mark Vernon	10	San Jose High Scho	21'02.25"
11		Fred Jackson	11	Wilcox High School	21'03.25"
12		Mark Flowers	12	Serra High School	21'04.00"
13		Tyrone Ward	11	Alisal High School	21'06.75"
14		Donald Strickland	11	Archbishop Riordan	21'07.00"
15		Mike Nealy	12	Yerba Buena High S	22'02.75"
16		William Nero		Menlo-Atherton Hig	_22'03.50"
	===	=======================================			

Event 14 Boys Discus Throw Preliminaries Saturday 05/24/97 at 1:00 PM

```
Flight 1 Preliminaries
Pos
                              12 San Lorenzo Valley 130'00.00"
           Billy Beltz
  1
                              12 Live Oak High Scho 130'04.00"
  2
           Jon Davis
                              12 Monterey High Scho 134'10.00"
           Jerry Napoli
  3
                              12 Watsonville High S 137'07.00"
           Fabian Bedolla
  4
           Ryan Finney
                              11 Piedmont Hills Hig 138'03.00"
  5
                              12 St. Iqnatius High 138'08.00"
           Kavan Reece
  6
                               9 Gilroy High School 139'01.00"
           Chris Schwacofer
  7
           Mike Pugh
                              12 Los Gatos High Sch 140'09.00"
  8
                                 Hillsdale High Sch 143'06.00"
           Jon Elliott
  9
                              10 Los Altos High Sch 145'08.00"
           Pete Bjorklund
 10
                              11 Piedmont Hills Hig 146'02.00"
           Brandon Goldstein
 11
                              12 Del Mar High Schoo 152'05.00"
           Mike Fought
 12
                              12 San Lorenzo Valley 152'10.00"
           Adam Sanborn
 13
           Mike Donnelly
                              12 St. Ignatius High 153'02.00"
 14
                                 San Mateo High Sch 153'08.00"
 15
           Albert Tuipulotu
 16
           Brent Bower
                              11 Gunn High School 163'00.00"
_______
```

Event 15 Boys High Jump Preliminaries Saturday 05/24/97 at 1:00 PM

Pos	#	Flight 1 Prelimina	rie	S	
1		Mauro Luz		San Jose High Scho	5′10.00" <b>′</b>
2		Jason Dooley	12	Piedmont Hills Hig	5'10.00"
3		Bryan McQueen	11	Harbor High School	6'00.00"
4		Matt Bren	11	Salinas High Schoo	6'00.00"
5		T.J. Messier	12	King City High Sch	6'00.00"
6		Michael Cordoba	11	North Salinas High	6'00.00"
7		Chris Hansen		El Camino High Sch	6'02.00"
8		Joey Tosta		Harbor High School	6'02.00"
9		Ty Edwards		Hollister High Sch	6'02.00"
10		Matt Tueller	11	Lynbrook High Scho	6′02.00"
11		B. Auch		Cupertino High Sch	6'02.00"
12		Adam Harris	12	St. Ignatius High	6'02.00"
13		Michael Kelly		Archbishop Mitty H	6'02.00"
14		Ben Cook		Carmel High School	6'04.00"
15		John Darcey		Serra High School	6'04.00"
16		D. Marble	11	Los Altos High Sch	6'06.00"

Event 28 Girls Triple Jump Preliminaries Saturday 05/24/97 at 1:00 PM

```
Flight 1 Preliminaries
     Pos
                                                                                       Cathleen Riddell
Jill Moon
Keisha Mitchell
Din Leung
Jemisse Elarms
Jemisse Elarms
Aliah Abdo
Angela Anderson
May Reburiano
Aryn Murray
Becca Saenz
Lesley Muller
Sharon Nicks
Taylor Todd
Nikki Gillott
Shawna Adkins
Leisha Mitchell

12 Mt. Pleasant High
33'04.75"
33'05.00"
And Rebarate Co. H
33'07.25"
33'09.25"
33'09.25"
33'09.25"
33'09.25"
33'09.25"
33'09.25"
34'00.50"
Angela Anderson
Dedmont Hills High
34'01.25"
Aryn Murray
Dedmont Hills High
May Reburiano
Dedmont Hills High
May Reburiano
Dedmont Hills High
May Reburiano
Dedmont Hills High
Dedmont Hills Hig
                                                                                                       Cathleen Riddell 12 Mt. Pleasant High 33'04.75"
                     1
                     3
                     4
                     5
                     6
                     7
                    8
                   9
              10
              11
              12
             13
              14
              15
```

Event 29 Girls Shot Put Preliminaries Saturday 05/24/97 at 1:00 PM

```
Flight 1 Preliminaries
 Pos
                                                                                                      32'07.50"
                       Kacey Romano 10 Mitty High School
Jennifer Lasala 11 Mitty High School
    1
                      Danielle Endaya
Sarah Alcantara
Amelia Jacoba
                                                                                                      32'09.00"
    2
                                                                                                       32'09.25"
    3
                                                                                                      33'04.50"
    4
                                                                                                      33'06.00"
    5
                                                            Woodside High Scho
                                                                                                       34'01.50"
                       Amelia Jacobs
    6
                      Menne Talivaa 10 Andrew Hill High S 34'05.00"
Heather Hill 11 Sacred Heart High 34'08.50"
Jonelle Gullien 11 North Salinas High 34'10.25"
Melissa Taylor 11 Westmont High Scho 35'00.50"
Jenn Santos 11 Los Altos High Scho 36'02.00"
Kristy Prasad 11 Milpitas High Scho 36'05.00"
Sarah Roberts 12 Live Oak High Scho 36'09.25"
Casey Uperesa Jefferson High Scho 36'09.25"
Shanah Keyes 12 Gilroy High School 38'03.00"
Amy Theil Fremont Christian 39'01.00"
    7
    8
    9
   10
   11
   12
                     Kristy Prasad
   13
   14
   15
```

Event 32 Girls Pole Vault Preliminaries Saturday 05/24/97 at 1:00 PM

Pos	#	Flight 1 Prelimina:	rie	5	
1		Anna Furniss	11	St. Ignatius High	8'00.00"
2		Lilette Baltadano		Capuchino High Sch	
3		Christie Olsson	11	St. Ignatius High	8'00.00"
4		Donna Yun		Mills High School	8'00.00"
5		Margaret Rossi	10	St. Francis High S	8'00.00"
6		Karyn Lewis		Hollister High Sch	
7		Lynda Tran	11	Mt. Pleasant High	8'06.00"
8		Elisa Yi		Mills High School	8′06.00"
9		Lindsay Sarn		Mitty High School	8'06.00"
10		Marissa Berg		No. Monterey Co. H	8'06.00"
11		Lina Sar		Mt. Pleasant High	8'06.00"
12		Shauna McElwain		San Lorenzo Valley	8'06.00"
13		Karin Erkkila		St. Ignatius High	9'00.00"
14		Kimberly Foxx	11	Notre Dame High Sc	9'06.00"
15		Vanessa Yebra		Gonzales High Scho	9'06.00"
16		Iran Serrano	10	Gonzales High Scho	9'06.00"

```
and the state of t
Event 12 Boys Triple Jump Preliminaries
               Saturday 05/24/97 at 3:00 PM
                      Flight 1 Preliminaries
 Pos
                      Jay Dizon
                                                          11 Hollister High Sch
                                                                                                   41'10.00"
     1
                                                               Westmoor High Scho
                                                                                                   42'05.25"
                      Jontue Mullins
     2
                                                                                                   42'05.50"
                                                          11 Los Altos High Sch
     3
                      Alex Shve
                      Roshod Higgs
                                                           9 Independence High
                                                                                                   42'07.00"
     4
                                                          11 Aptos High School
                                                                                                   42'09.75"
                      Mike Sanders
     5
                                                                                                   43'00.00"
                                                          10 Silver Creek High
     6
                      Vincent Ibia
                                                                                                   43'01.50"
     7
                                                          11 Salinas High Schoo
                      John Seol
                                                          11 Alisal High School
                                                                                                   43'03.75"
     8
                      Tyrone Ward
                                                                                                   43'07.50"
                                                          11 Yerba Buena High S
     9
                      Glen Stone
                                                          11 Los Altos High Sch
                                                                                                   43'08.00"
                      Kregg Quarles
   10
                      Michael Cordoba
                                                          11 North Salinas High
                                                                                                   43'09.00"
   11
                                                               El Camino High Sch
                                                                                                   43'10.00"
                      MacAnthony Felarca
   12
                                                                                                   43'11.00"
                                                          12 No. Monterey Co. H
   13
                      Gred Fisher
                      Damon Gaston
                                                          12 Milpitas High Scho
                                                                                                   43'11.25"
   14
                                                          12 Fremont High Schoo
                                                                                                   44'04.00"
                      Danny Douglas
   15
                                                               Menlo-Atherton Hig
                                                                                                   45'11.50"
                      William Nero
Event 13 Boys Shot Put Preliminaries
               Saturday 05/24/97 at 3:00 PM
 Pos
                       Flight 1 Preliminaries
                      Andy Woods
                                                          12 Hollister High Sch
                                                                                                   45'02.00"
     1
     2
                       Joe Porter
                                                          12 Gilroy High School
                                                                                                   45'04.00"
     3
                       Ryan Finney
                                                          11 Piedmont Hills Hig
                                                                                                   45'05.00"
                                                                                                   45'06.00"
     4
                       Billy Beltz
                                                          12 San Lorenzo Valley
                                                          12 Watsonville High S
                                                                                                   46'02.50"
     5
                       Fabian Bedolla
                                                                                                   46'05.50"
     6
                       Chris Schulz
                                                          12 Archbishop Mitty H
     7
                       P.J. Uperesa
                                                               Jefferson High Sch
                                                                                                   47'05.00"
     8
                       Amin Nikfar
                                                          10 Wilcox High School
                                                                                                   47'08.25"
                                                                                                   47'10.00"
     9
                       Joe Willrodt
                                                          11 Palma High School
                                                          11 Los Altos High Sch
                                                                                                   48'09.00"
    10
                      Miah Giradurd
                                                                                                   48'10.25"
                       Brock Torresdal
                                                                Woodside High Scho
    11
                                                          11 Gunn High School
                                                                                                   49'05.00"
    12
                       Tim Snyder
                                                                                                   49'08.00"
                       Brandon Goldstein
                                                          11 Piedmont Hills Hig
    13
                                                           11 King City High Sch
                                                                                                   50'01.50"
                       Brett Nichols
    14
                                                                                                   54'04.00"
                                                          12 Oak Grove High Sch
                       Andre Carter
    15
                                                          10 Los Altos High Sch
                                                                                                   55'06.00"
                       Pete Bjorklund
Event 27 Girls Long Jump Preliminaries
                Saturday 05/24/97 at 3:00 PM
                       Flight 1 Preliminaries
  Pos
                                                                                                   15'04.25"
                                                           12 Santa Catalina Hig
                       Jessica Wong
      1
                                                           11 Piedmont Hills Hig
                                                                                                    15'10.00"
                       Shawna Adkins
      2
                                                           12 Mitty High School
                                                                                                    15'11.00"
                       Tami Monson
      3
                                                                                                    15'11.25"
                                                           11 Carmel High School
                       Sarah Coombe
      4
                                                           10 Lincoln High Schoo
                                                                                                    16'01.25"
                       Tracy Hess
      5
                                                            9 Mountain View High
                                                                                                    16'02.75"
      6
                       Sarah Chan
                                                                                                    16'03.75"
                                                           12 Aptos High School
      7
                       Angela Anderson
                                                           12 Gunn High School
                                                                                                    16'04.25"
                       Evelyn Shih
      8
                                                           12 Saratoga High Scho
                                                                                                    16'05.00"
      9
                       Jill Moon
                                                           12 Notre Dame High Sc
                                                                                                    16'05.25"
                       Loren Gualco
    10
                                                           10 Monta Vista High S
                                                                                                    16'05.50"
                       Anna Abatzoglou
    11
                                                                Carlmont High Scho
                                                                                                    16'05.75"
                       Tamika Davis
    12
```

10 Hollister High Sch

11 Gunderson High Sch

12 Piedmont Hills Hig

12 Mountain View High

Taylor Todd

Kameelah Elarms

Christine Chan

Keri Jones

13

14

15

16

16'06.00"

16'07.50"

17'05.00"

18'01.00"

Event 30 Girls Discus Throw Preliminaries

```
Pos
           Flight 1 Preliminaries
                             11 King City High Sch 97'05.00"
  1
           Kami Murray
                             12 San Lorenzo Valley 100'06.00"
  2
           Kirsti McElwain
                             11 Palo Alto High Sch 102'06.00"
  3
           Mandy Hu
                             11 Milpitas High Scho 104'05.00"
  4
           Kristy Prasad
                             11 Notre Dame High Sc 104'08.00"
  5
           Marie Walbeck
                                Burlingame High Sc 104'08.00"
  6
          Alice Johnson
                             12 San Lorenzo Valley 105'04.00"
  7
          Shauna McElwain
  8
          Heather Hill
                             11 Sacred Heart High 106'03.00"
  9
          Laura Colen
                             12 Live Oak High Scho 106'07.00"
                             12 Mitty High School 106'09.00"
 10
          Madolyn Orr
                             12 Leland High School 106'09.00"
 11
          Sela Tuita
                             12 Monterey High Scho 106'11.00"
 12
          Lauren Creecy
                               Burlingame High Sc 112'02.00"
 13
           Edie Lee
                             12 Live Oak High Scho 114'02.00"
           Sarah Roberts
 14
                             11 Los Altos High Sch 114'10.00"
           Jenn Santos
 15
                          Fremont Christian 141'03.00"
          Amy Theil
```

Event 31 Girls High Jump Preliminaries
Saturday 05/24/97 at 3:00 PM

Saturday 05/24/97 at 3:00 PM

```
Pos
           Flight 1 Preliminaries
           Debra Cortney
  1
                              12 Santa Teresa High
                                                    4'10.00"
           Laurel Edwards
                              11 Carmel High School
                                                    4'10.00"
  3
           Amanda Sears
                              11 Mt. Pleasant High
                                                    4'10.00"
           Kristina McMillan 11 Piedmont Hills Hig
  4
                                                    5'00.00"
  5
           Nikki Gillott
                             11 No. Monterey Co. H
                                                    5'00.00"
                            10 Gunderson High Sch
  6
           Shatoya James
                                                    5'00.00"
           Danielle Dupree
                            10 York High School
  7
                                                    5'00.00"
  8
           Nicole King
                             11 Mt. Pleasant High
                                                    5'00.00"
                            11 Palo Alto High Sch
10 Monta Vista High S
  9
           Lindsay Terry
                                                    5'02.00"
 10
           Anna Abatzoglou
                                                    5'02.00"
 11
           Alanna Deely
                             12 St. Ignatius High
                                                    5'02.00"
 12
           Jenny Lee
                              12 St. Ignatius High
                                                    5'02.00"
 13
                              12 St. Francis High S
           Kristen Owen
                                                    5'02.00"
                              11 Gunderson High Sch
 14
           Sandra Butler
                                                    5'04.00"
 15
           Loren Gualco
                              12 Notre Dame High Sc
                                                    5'04.00"
                            10 Los Altos High Sch
10 York High School
 16
           Holly Demeter
                                                    5'04.00"
           Kim Stone
                                                    5'06.00"
```

Event 16 Boys Pole Vault Preliminaries Saturday 05/24/97 at 3:30 PM

Pos	#	Flight 1 Prelimina	rie	S	
1		Jose Natividad	11	Overfelt High Scho	12'00.00"
2		Joe Bishop		Aragon High School	12'06.00"
3		Gabriel Bravo	11	Overfelt High Scho	12'06.00"
4		Forrest Wells		King City High Sch	12'06.00"
5		Conor Riley	12	St. Francis High S	12'06.00"
6		David Getchel		Burlingame High Sc	12'06.00"
7		Don Hilliker	10	Los Gatos High Sch	12'06.00"
8		Justin Nikbakssh-T	11	Archbishop Mitty H	12'06.00"
9		Theotis Daniels	9	Gonzales High Scho	12'06.00"
10		Jeremy Dybdahl	11	Soquel High School	13'00.00"
11		Max Lishansky	11	St. Ignatius High	13'00.00"
12		Tyler Mullins	11	Soquel High School	13'00.00"
13		Jason Lueck	10	St. Ignatius High	13'00.00"
14		Robert Carbajal		Mt. Pleasant High	14'00.00"
15		David Grijalva	12	No. Monterey Co. H	15'00.00"
16		Steve Harris	12	Del Mar High Schoo	17'00.00"

			and the same of th	***************************************				
=======	====		======	=====	======	======	======	======
Event 17		ls 4x100 Meter Relay Prelim		Dogt	Timo a		,	
÷ .		dvance: Top 1 Each Heat Plu urday 05/24/97 at 2:00 PM	s Next 6	Best	Times			
		<del>-</del>						
Lane	#	Heat 1 Preliminaries						
1		Aptos High School		•		51.09		
2		Piedmont Hills High Sch.				50.37		
3		Leigh High School				50.22		
4		Milpitas High School		1 1 1 1 1 1 1 1 1 1 1 1 1 1 1 1 1 1 1		49.37		***************************************
5		North Salinas High Sch.			1. 1 m	50.20		
6		St. Francis High School			. <u>\$</u>	49.91		
7		Lincoln High School	*		£	50.65		
8	1.7	Santa Cruz High School				51.38		
Ŭ						32.30		
Lane	#	Heat 2 Preliminaries			* \$			
1	•• ,	Capuchino High School				51.17		
2		Leland High School				50.38	<del></del>	
3		Wilcox High School				51.06		
4		Mitty High School				49.97	·	
5		St. Iquatius High School				50.00		
6		Gunn High School		1		49.50		
7		No. Monterey Co. H.S.		1 %	9	50.51		
		Toe Altoe Wigh School				h 1 1 h		
8		Los Altos High School				51.35		
		Los Altos High School	e e e e e e e e e e e e e e e e e e e			51.35		
	= = = = =	Los Altos High School				51.35		
8	==== Boys		====== aries	:	 <b></b>	51.35	=====	-====
8				===== Best	 Times	51.35	<b>* = = =</b> = =	======
8	8 Ad			===== Best	 =======  Times	51.35		
8	8 Ad			Best	  Times	51.35		=====
8 ====== Event 1	8 Ad Satu	4x100 Meter Relay Preliming vance: Top 1 Each Heat Plus rday 05/24/97 at 2:10 PM		Best	===== Times	51.35	=====	=====
8 ====== Event 1 Lane	8 Ad Satu	======================================		Best	===== Times		=====	
8  ======  Event 1  Lane 1	8 Ad Satu	4x100 Meter Relay Preliming vance: Top 1 Each Heat Plus rday 05/24/97 at 2:10 PM  Heat 1 Preliminaries  St. Ignatius High School		Best	 Times	43.78		=====
Event 1  Lane 1 2	8 Ad Satu	4x100 Meter Relay Preliming vance: Top 1 Each Heat Plus rday 05/24/97 at 2:10 PM  Heat 1 Preliminaries St. Ignatius High School No. Monterey Co. H.S.		Best	====== Times	43.78 43.26		
Event 1  Lane 1 2 3	8 Ad Satu	4x100 Meter Relay Preliming vance: Top 1 Each Heat Plus rday 05/24/97 at 2:10 PM  Heat 1 Preliminaries St. Ignatius High School No. Monterey Co. H.S. Menlo-Atherton High School		Best	====== Times	43.78 43.26 43.58		
8  =======  Event 1  Lane     1     2     3     4	8 Ad Satu	4x100 Meter Relay Preliming vance: Top 1 Each Heat Plus rday 05/24/97 at 2:10 PM  Heat 1 Preliminaries St. Ignatius High School No. Monterey Co. H.S. Menlo-Atherton High School Oak Grove High School		Best	===== Times	43.78 43.26 43.58 42.42		
8  =======  Event 1  Lane     1     2     3     4     5	8 Ad Satu	4x100 Meter Relay Preliming vance: Top 1 Each Heat Plus rday 05/24/97 at 2:10 PM  Heat 1 Preliminaries St. Ignatius High School No. Monterey Co. H.S. Menlo-Atherton High School St. Francis High School		Best	===== Times	43.78 43.26 43.58 42.42 42.89		
8  ======  Event 1  Lane 1 2 3 4 5 6	8 Ad Satu	4x100 Meter Relay Preliming vance: Top 1 Each Heat Plus rday 05/24/97 at 2:10 PM  Heat 1 Preliminaries St. Ignatius High School No. Monterey Co. H.S. Menlo-Atherton High School Oak Grove High School St. Francis High School Silver Creek High School		Best	====== Times	43.78 43.26 43.58 42.42 42.89 43.23		
8  ======  Event 1  Lane 1 2 3 4 5 6 7	8 Ad Satu	4x100 Meter Relay Preliming vance: Top 1 Each Heat Plus rday 05/24/97 at 2:10 PM  Heat 1 Preliminaries St. Ignatius High School No. Monterey Co. H.S. Menlo-Atherton High School Oak Grove High School St. Francis High School Silver Creek High School Saratoga High School		Best	 Times	43.78 43.26 43.58 42.42 42.89 43.23 43.73		
8  ======  Event 1  Lane 1 2 3 4 5 6	8 Ad Satu	4x100 Meter Relay Preliming vance: Top 1 Each Heat Plus rday 05/24/97 at 2:10 PM  Heat 1 Preliminaries St. Ignatius High School No. Monterey Co. H.S. Menlo-Atherton High School Oak Grove High School St. Francis High School Silver Creek High School		Best	Times	43.78 43.26 43.58 42.42 42.89 43.23		
8  Event 1  Lane 1 2 3 4 5 6 7 8	8 Ad Satu #	4x100 Meter Relay Preliming vance: Top 1 Each Heat Plus rday 05/24/97 at 2:10 PM  Heat 1 Preliminaries St. Ignatius High School No. Monterey Co. H.S. Menlo-Atherton High School St. Francis High School Silver Creek High School Saratoga High School Gunn High School		Best	====== Times	43.78 43.26 43.58 42.42 42.89 43.23 43.73		
8  =======  Event 1  Lane     1     2     3     4     5     6     7     8  Lane	8 Ad Satu	4x100 Meter Relay Preliming vance: Top 1 Each Heat Plus rday 05/24/97 at 2:10 PM  Heat 1 Preliminaries St. Ignatius High School No. Monterey Co. H.S. Menlo-Atherton High School St. Francis High School St. Francis High School Silver Creek High School Saratoga High School Gunn High School Heat 2 Preliminaries		Best	====== Times	43.78 43.26 43.58 42.42 42.89 43.23 43.73 44.08		
8  ======= Event 1  Lane 1 2 3 4 5 6 7 8  Lane . 1	8 Ad Satu #	4x100 Meter Relay Preliming vance: Top 1 Each Heat Plus rday 05/24/97 at 2:10 PM  Heat 1 Preliminaries St. Ignatius High School No. Monterey Co. H.S. Menlo-Atherton High School St. Francis High School St. Francis High School Silver Creek High School Saratoga High School Gunn High School  Heat 2 Preliminaries Gunderson High School		Best	======	43.78 43.26 43.58 42.42 42.89 43.23 43.73 44.08		
8  ======  Event 1  Lane     1     2     3     4     5     6     7     8  Lane     1     2	8 Ad Satu #	4x100 Meter Relay Prelimin vance: Top 1 Each Heat Plus rday 05/24/97 at 2:10 PM  Heat 1 Preliminaries St. Ignatius High School No. Monterey Co. H.S. Menlo-Atherton High School Oak Grove High School St. Francis High School Silver Creek High School Saratoga High School Gunn High School Heat 2 Preliminaries Gunderson High School Cupertino High School		Best	Times	43.78 43.26 43.58 42.42 42.89 43.23 44.08		
8  ======= Event 1  Lane 1 2 3 4 5 6 7 8  Lane 1 2 3	8 Ad Satu #	4x100 Meter Relay Prelimin vance: Top 1 Each Heat Plus rday 05/24/97 at 2:10 PM  Heat 1 Preliminaries St. Ignatius High School No. Monterey Co. H.S. Menlo-Atherton High School Oak Grove High School St. Francis High School Silver Creek High School Saratoga High School Gunn High School Heat 2 Preliminaries Gunderson High School Cupertino High School Milpitas High School		Best	======	43.78 43.26 43.58 42.42 42.89 43.23 44.08 43.79 43.79		
8  ======= Event 1  Lane 1 2 3 4 5 6 7 8  Lane 1 2 3 4	8 Ad Satu #	4x100 Meter Relay Prelimin vance: Top 1 Each Heat Plus rday 05/24/97 at 2:10 PM  Heat 1 Preliminaries St. Ignatius High School No. Monterey Co. H.S. Menlo-Atherton High School Oak Grove High School St. Francis High School Silver Creek High School Saratoga High School Gunn High School Heat 2 Preliminaries Gunderson High School Cupertino High School Milpitas High School Yerba Buena High School		Best	Times	43.78 43.26 43.58 42.42 42.89 43.23 43.73 44.08		
8  Event 1  Lane 1 2 3 4 5 6 7 8  Lane . 1 2 3 4 5	8 Ad Satu #	4x100 Meter Relay Preliming vance: Top 1 Each Heat Plus rday 05/24/97 at 2:10 PM  Heat 1 Preliminaries St. Ignatius High School No. Monterey Co. H.S. Menlo-Atherton High School St. Francis High School St. Francis High School Silver Creek High School Saratoga High School Gunn High School Heat 2 Preliminaries Gunderson High School Cupertino High School Milpitas High School Yerba Buena High School Del Mar High School		Best	Times	43.78 43.26 43.58 42.42 42.89 43.73 44.08 43.79 43.38 43.79 42.78 42.85		
8  Event 1  Lane 1 2 3 4 5 6 7 8  Lane 1 2 3 4 5 6	8 Ad Satu #	4x100 Meter Relay Preliming vance: Top 1 Each Heat Plusted of the preliminaries of the prelim		Best	Times	43.78 43.26 43.58 42.42 42.89 43.23 43.73 44.08 43.79 43.38 43.79 42.78 42.85 43.08		
8  ======= Event 1  Lane 1 2 3 4 5 6 7 8  Lane 1 2 3 4 5 6 7	8 Ad Satu #	4x100 Meter Relay Preliming vance: Top 1 Each Heat Plusted of the preliminaries of the prelim		Best	Times	43.78 43.26 43.58 42.42 42.89 43.73 44.08 43.79 43.38 43.79 42.85 43.69		
8  Event 1  Lane 1 2 3 4 5 6 7 8  Lane 1 2 3 4 5 6	8 Ad Satu #	4x100 Meter Relay Preliming vance: Top 1 Each Heat Plusted of the preliminaries of the prelim		Best	Times	43.78 43.26 43.58 42.42 42.89 43.23 43.73 44.08 43.79 43.38 43.79 42.78 42.85 43.08		

Event 18 Girls 1,600 Meter Run Preliminaries 12 Advance: Top 2 Each Heat Plus Next 8 Best Times Saturday 05/24/97 at 2:20 PM Pos Heat 1 Preliminaries 1 Marielle Schlueter 12 St. Ignatius High 5:11.66 2 Anne-Elyse Smith 11 Aptos High School 5:16.49 3 Nichole Gehrkens 11 Harbor High School 5:23.37 4 Johanna Wans 12 Valley Christian H 5:22.09 5 Lauren Gustafson Mills High School 5:22.24 6 Rachel Wiseman 12 Mt. Pleasant High 5:25.19 7 Amy Briley 10 No. Monterey Co. H 5:27.85 8 Kim Nebeker 10 Milpitas High Scho 5:32.48 9 Elizabeth Burnham 09 San Lorenzo Valley 5:32.87 Los Altos High Sch 10 M. Miller 5:40.75 11 Germaine Wroblewkki Half Moon Bay High 5:41.75 12 Crystal Clements Aragon High School 6:05.80 一块 针 二烷 # Heat 2 Preliminaries Pos 1 Ana Lilia Martinez 11 King City High Sch 5:13.76 2 Nicole Portley Aragon High School 5:15.66 3 Katie Appenrodt 11 St. Ignatius High 5:28.43 4 Jeanne Fishback 12 Los Gatos High Sch 5:30.93 5:24.16 5 Sonja Willis 12 Leland High School 6 Serena DeLaPlace 12 Westmont High Scho 5:25:04 7 Annette Holmquist 12 Santa Teresa High 5:29.05 8 5:30.68 Sharon Hepworth 10 Piedmont Hills Hig 9 Melissa Camargo 12 Notre Dame High Sc 5:36.69 10 Ceci Lavelle 11 Presentation High 5:39.98 11 Amie Wu 12 Lynbrook High Scho 5:54.65 09 Sacred Heart High Brittany Hall 6:00.65 Event 2 Boys 1,600 Meter Run Preliminaries 12 Advance: Top 2 Each Heat Plus Next 8 Best Times Saturday 05/24/97 at 2:35 PM Pos Heat 1 Preliminaries Brendan Fitzgibbon 12 St. Ignatius High 4:22.20 Gary Passanisi 11 Aptos High School 4:25.50 Adam Boothe 12 Pioneer High Schoo 4:27.08 Peter Carter 12 Los Gatos High Sch 4:34.44 Nuru Abdella 11 Cupertino High Sch 4:26.74 12 York High School 4:29.77 6 Elijah Bilotta 11 York High School 7 J.C. Calzetta 4:29.978 Jesse Plummer 12 San Lorenzo Valley 4:33.33 9 Tom Allen 10 Gunn High School 4:34.28 Brian Rankin Menlo-Atherton Hig 4:35.48 10 11 Jose Acosta 11 Piedmont Hills Hig 4:37.90David Monico Piedmont Hills Hig 4:42.41

12 Bellarmine College

11 Soquel High School

11 Hollister High Sch

12 St. Ignatius High

10 Los Altos High Sch

11 Mt. Pleasant High

12 North Salinas High

12 Gunderson High Sch

11 Cupertino High Sch

12 Watsonville High S

St. Francis High S

St. Francis High S

4:23.45

4:25.32

4:27.17

4:30.81

4:27.95

4:29.62

4:31.26

4:31.57

4:34.62

4:34.72

4:38.06

4:38.72

Heat 2 Preliminaries

Andrew Wulf

Joma DeWald

Cuco Chavez

Brad Hansen

Andrew Hill

Oscar Gonzalez

Jason Hulette

Dan McDonough

Anthony Culazzo

Bonifacio Ruelas

Eric Rastler

MIke Cleung

Pos

1

2

3

4

5

6

7

8

9

10

11

12

Event	19	Girls	100	Mete	r I	ow E	Iurdle	s Pre	limina	ar:	ies	
		8 Adva	ance	: Top	1	Each	1 Heat	Plus	Next	6	Best	Times
		Saturd	lay (	05/24,	/97	at	2:50	PM				

Lane 1. 2 3 4 5 6 7 8	#	Taylor Teerlink 0 Latoya Phillips Damesha Craig 1 Stephanie Downey 1 Tenia Green Leanne Slater 1	Wind 1 Santa Catalina Hig 9 Saratoga High Scho 9 Mitty High School 2 Menlo High School 2 Los Altos High Sch 9 Mitty High School 1 Leland High School 2 Gunderson High Sch	16.07 15.85 14.89 15.48 15.87
Lane 1 2 3 4 5 6 7 8	#	Becca Saenz 1 Bethany Jones 1 Mandy Mazik 1 Tamisha Allen 1 Kelley Watson 1 Kemiko Tolon 1	Wind 1 No. Monterey Co. H 2 Los Altos High Sch 2 Notre Dame High Sc 2 Capuchino High Sch 2 North Salinas High 1 Milpitas High Scho 0 Westmoor High Scho 0 Leland High School	16.12 16.44 15.01 15.24 15.24 16.29

Event 3 Rove 110 Meter High Hurdles Preliminaries

Event 3 Boys 110 Meter High Hurdles Preliminaries 8 Advance: Top 1 Each Heat Plus Next 6 Best Times Saturday 05/24/97 at 3:05 PM

Lane 1 2 3 4 5 6 7	Brendan Hall 12 Mike Chen 10 Arend Watkins 12 Rich Barbaria 12 Derek Seymour 12	Wind Reading: St. Francis High S 15.41 St. Ignatius High 15.14 Los Altos High Sch 15.48 Silver Creek High 13.92 Serra High School 15.12 San Lorenzo Valley 15.01 Silver Creek High 15.20 Watsonville High S 16.05
Lane 1 2 3 4 5 6 7	Steve Young Mark Camara 12 Guy McGowan 11 Brandon Orlando 11 Tony Galaviz 12 Ryan Travaille 12	Wind Reading: St. Francis High S 15.49 San Mateo High Sch 15.18, St. Ignatius High 15.51 Leigh High School 14.08 Gilroy High School 15.09 Gunderson High Sch 14.75 Carmel High School 15.19 Overfelt High Scho 15.68

Event	20	Girls 400 Meter Run Preliminaries	
		8 Advance: Top 1 Each Heat Plus Next 6 Best Times	;
		Saturday 05/24/97 at 3.20 PM	

Lane	#	Heat 1 Preliminario	es		.* · · · ·
1		Janea Reilly	12	Pacific Grove High	1:00.54
2		Colleen Wrenn	11	Palo Alto High Sch	59.03
3		Erin Lapping	10	St. Ignatius High	1:00.78
4		Deanna Slaton		Silver Creek High	56.72
5		Jackie McDevitt	12	Gunn High School	1:00.46
6		Monica Coleman	12	Gunn High School	57.65
7		Shawna Adkins	11	Piedmont Hills Hig	59.99
8		T.J. Dickson	11	Burlingame High Sc	1:02.30
Lane	#	Heat 2 Preliminario	es		, ÷
1		Maureen Marquess	09	St. Francis High S	1:01.04
2 3		Tracy Hess	10	Lincoln High Schoo	59.69
3		Anne Baden	11	Menlo-Atherton Hig	1:02.11
4		Kameelah Elarms		Piedmont Hills Hig	57.34
5		Jalene Smith		Gilroy High School	1:00.36
6		Maggie Vessey		Monte Vista Chr. H	57.49
7		Dominique Haley		Leland High School	59.87
8		Jazzmin Tucker	11	Monterey High Scho	1:01.11

Event 4 Boys 400 Meter Run Preliminaries 8 Advance: Top 1 Each Heat Plus Next 6 Best Times Saturday 05/24/97 at 3:30 PM

Heat 1 Preliminaries

Lane

1		Stuart Norris	10	Monte Vista Chr. H	51.85
2		Pauul Mancias	10	Milpitas High Scho	51.04
3		Crocket	10	Del Mar High Schoo	50.89
4		Ernesto Salinas	11	Gilroy High School	48.96
5		Alex Lux	12	Saratoga High Scho	50.04
6		Terry Wood	12	Archbishop Riordan	50.74
7		Luis Briseno		King City High Sch	51.44
8		Ronnie Muniz	10	Piedmont Hills Hig	52.26
Lane	#	Heat 2 Preliminario	es		
1 .		Brett King	12	King City High Sch	52.01
1 . 2		Brett King Julian Hoag		King City High Sch Archbishop Riordan	52.01 51.14
1 2 3					
3 4		Julian Hoag		Archbishop Riordan	51.14
3 4 5		Julian Hoag Terence Robinson	11	Archbishop Riordan North Salinas High	51.14 51.40
3 4		Julian Hoag Terence Robinson Tom Stout Brian Carson Matt Taylan	11 12	Archbishop Riordan North Salinas High Mills High School	51.14 51.40 49.64
3 4 5		Julian Hoag Terence Robinson Tom Stout Brian Carson	11 12 12	Archbishop Riordan North Salinas High Mills High School Gunn High School	51.14 51.40 49.64 49.94

		* .				
======			===			
Event 2	1 Gir	ls 100 Meter Dash Pr	eli	minaries		
				Plus Next 6 Best Times		
1.		urday $05/24/97$ at 3:				
Lane	#	Heat 1 Preliminari		Wind R	leading:	
1		Cinty McGowan		Leigh High School	12.92	
2		Christine Chan	12	Mountain View High	12.45	
3		Enjoli Smith	12	Gilroy High School	12.55	
4		Damesha Craig		Menlo High School		
5		Nikki Pogue		Menlo High School		
6		Kerry Blaschke		St. Francis High S		
7		Kristie Ostoja	11	Hollister High Sch	12 86	
8		Rebecca Paterson	12	Overfelt High Scho	13.11	
C		Rebeded Laterbon	-1 6-2	Overrere might bene	13.11	
Lane	#	Heat 2 Preliminari	es	Wind R	leading:	
1		Bianca Sams	12	Robert Louis Steve		•
2		Oriaku Osaka	10	Independence High	12.60	
3				Robert Louis Steve		
4		Mandy Mazik		Capuchino High Sch		
5		Sah Nee Rosehy	9	North Salinas High	12 30	
6		Torocha Webb	10	Wilcox High School	10 /1	
		Adrianna Himalita	10	Los Altos High Sch	10.60	
7		Wathlean Haggarty	1.2	Mitter High Cabool	12.60	
8		kachiteen haggerty	12	Mitty High School	.13.08	
		·		<u> </u>		
======	====					====
Event 5	Boys	100 Meter Dash Prel	imiı	naries	;	;
	8 Âd	vance: Top 1 Each He	at 1	Plus Next 6 Best Times	·	
		rday $05/24/97$ at 3:5				
Lane	#	Heat 1 Preliminari	es		eading:	*
1		Perry Dorsey	12	Monterey High Scho Archbishop Mitty H	11.20	
2		Terrence Williams	11	Archbishop Mitty H	11.13	
3		Chris Vivit	12	No. Monterey Co. H	11.24	
4		Aaron Bryant	11	Wilcox High School	10.69	
		Kenny Slayton		Oak Grove High Sch	11.11	
5 6		Donte Mack		Homestead High Sch	11.10	
7		David Adams		North Salinas High	11.20	
				Palma High School	11.45	
8		Stephen Barragan	11	raima iiigii bellooi	±±,74	
Lane	#	Heat 2 Preliminari	es	Wind R	eading:	
1		Andre Jacob		Prospect High Scho	11.25	
; 7		Zack Pance		Sacred Heart High	11 14	

11 Sacred Heart High

12 Cupertino High Sch

12 Yerba Buena High S

12 Cupertino High Sch

12 Oak Grove High Sch

10 Silver Creek High

El Camino High Sch

2

3

4

5

6

7

Zack Rance

Rhad Urbano

Mike Nealy

Jeff Hesse

Hung Nguyen

Rossi Martin

Arvin Wu

11.14

11.07

10.87

11.06

11.10

11.18

11.40

### Event 22 Girls 800 Meter Run Preliminaries 8 Advance: Top 1 Each Heat Plus Next 6 Best Times Saturday 05/24/97 at 4:00 PM

Pos	#	Heat 1 Preliminarie	es		
1		Stephanie Chevez	12	Los Gatos High Sch	2:17.21
2		Colleen Wrenn		Palo Alto High Sch	2:22.70
3		Vanessa Sanchez	9	Piedmont Hills Hig	2:23.41
<b>4</b> 5		Kymberly Schmidt	10	Mitty High School	2:23.62
		Lina Biber-Ferro	11	Los Gatos High Sch	2:23.86
6		Daphne Descollonge	11	Robert Louis Steve	2:25.40
7		Amy La Pine	10	Los Gatos High Sch	2:25.44
8		Jenny Croghan	12	Santa Cruz High Sc	2:26.24
Pos	#	Heat 2 Preliminario	es		
1	#	Heat 2 Preliminario Katie Rigney		Santa Catalina Hig	2:19.39
1 2	#		12	Santa Catalina Hig No. Monterey Co. H	
1 2 3	#	Katie Rigney	12 12		
1 2 3	#	Katie Rigney Brianna Denley	12 12 10	No. Monterey Co. H	2:22.44
1 2 3 4 5	#	Katie Rigney Brianna Denley April Kikara	12 12 10 10	No. Monterey Co. H	2:22.44 2:21.98
1 2 3	#	Katie Rigney Brianna Denley April Kikara Taylor Todd	12 12 10 10	No. Monterey Co. H Palo Alto High Sch Hollister High Sch Live Oak High Scho St. Ignatius High	2:22.44 2:21.98 2:23.32 2:23.95 2:23.98
1 2 3 4 5	#	Katie Rigney Brianna Denley April Kikara Taylor Todd Karla Lefevre	12 10 10 11 11	No. Monterey Co. H Palo Alto High Sch Hollister High Sch Live Oak High Scho	2:22.44 2:21.98 2:23.32 2:23.95

### Event 6 Boys 800 Meter Run Preliminaries 8 Advance: Top 1 Each Heat Plus Next 6 Best Times Saturday 05/24/97 at 4:10 PM

Pos	#	Heat 1 Preliminari	es	133	y. 6
1		Adam Tucker	11	St. Francis High S	1:57.08
2		Wes Morgan	11	Gunderson High Sch	1:58.71
3		Rudy Tovar	11	Alisal High School	1:59.23
4		Clint Sapiro		Salinas High Schoo	
5		Andrew Jeffrey		Menlo-Atherton Hig	1:58.27
6		Jason Adkins	12	Wilcox High School	1:59.16
7		Dan Woodhead		St. Francis High S	1:59.27
8		Trevor Guina	12	Westmont High Scho	2:00.60
Pos	#	Heat 2 Preliminari	es		
1		Temo Trujillo	11	No. Monterey Co. H	1:57.38
2 .		Brendan Fitzgibbon	12	St. Ignatius High	1:57.55
3		Jason Rudolph		Palo Alto High Sch	1:57.77
4		Andrew Wulf	12	Bellarmine College	1:58.16
5		Oscar Gonzalez	11	Mt. Pleasant High	1:58.97
6		Mark Mitchell	11	Salinas High Schoo	1:59.02
7		D.J. Ozan	10	Del Mar High Schoo	1:59.74
Ω		Joel Owintero		Alisal High School	2:00.49

Event	23	Girls 300 Me	ter Low	Hurdles	Prelimina	aries	
		8 Advance: T	op 1 Eac	h Heat I	Plus Next	6 Best	Times
		Saturday 05/	24/97 at	4:20 PM	<b>4</b> I		

Lane	#	Heat 1 Preliminarie	s		
·1		Taylor Teerlink	09	Saratoga High Scho	47.96
2		Rebecca Paterson	12	Overfelt High Scho	47.21
3		Rometra Craig	09	Menlo High School	46.96
4		Mandy Mazik	12	Capuchino High Sch	45.24
5		Leanne Slater	11	Leland High School	45.77
6		Tenia Green	9	Mitty High School	46.65
7		Sarah Clemm	11	St. Francis High S	47.90
8		Valerie Hess	10	Lincoln High Schoo	49.28
Lane	#	Heat 2 Preliminarie	s		* * * * * *
1		Kelley Watson	11	Milpitas High Scho	48.18
2		Starr Rogers	9	Salinas High Schoo	47.27
3		Stephanie Downey	12	Los Altos High Sch	47.69
4		Tamara Gulley	9	Oak Grove High Sch	45.38
5		Carey Carver	12	Harbor High School	45.60
6		Michelle Steingart	12	St. Francis High S	45.32
7		Alexandra Balagso		Independence High	47.81
8		Kai Somple	11	Harbor High School	48.87
		1.12			

Event 7 Boys 300 Meter Int Hurdles Preliminaries 8 Advance: Top 1 Each Heat Plus Next 6 Best Times Saturday 05/24/97 at 4:30 PM

# Heat 1 Preliminaries

Lane

110110	- 11				
1		Chad Allen	11	Saratoga High Scho	41.24
2		Transon Hum	11	Independence High	40.20
3		Jeff Pomo		Palma High School	40.12
4		Thomas Hocker	11	Silver Creek High	39.07
5		Justin Clark	12	Bellarmine College	40.04
6		Efrain Carrasco	12	Overfelt High Scho	40.13
7		Joseph Augustin	10	Independence High	41.17
8		Johnathan Turner	11	Archbishop Riordan	41.54
Lane	#	Heat 2 Preliminari	es		**
1		Johnathan Gin	11	Palma High School	41.25
2		John Tanforan	12	St. Francis High S	40.24
3		Roy Ross	12	Fremont High Schoo	40.44
4		Guy McGowan	11	Leigh High School	39.31
5		Brian Carroll	12	Saratoga High Scho	39.74
6		Derek Seymour	12	San Lorenzo Valley	39.12
7		Rico Paredes	11	Yerba Buena High S	41.07
8		Steve Young		San Mateo High Sch	41.54

==:	===	===	==	===	===	==	:==:	==:	===	===	===	===	==	==:	===	===	===	===	===	==:	====	===	==	==	==:	===	==:	===	===	====	<i>=</i> = = =	===
		_			-	_					_																					

Event	24	Girls	200	Meter	Dash	Preli	minar:	ies			
		8 Adva	ance	: Top	1 Eac	h Heat	Plus	Next	6	Best	Times
		Saturo	day (	05/24/	97 at	4:45	PM				

Lane	#	Heat 1 Preliminari	es	Wind	Reading:	:
1		Cinty McGowan	10	Leigh High School	26.54	
2		Enjoli Smith		Gilroy High School		3
3		Kristie Ostoja	11	Hollister High Sch		
4		Damesha Craig		Menlo High School		
5		Tamara Gulley		Oak Grove High Sch		
6			9	Robert Louis Steve	25.64	
7		Angelica Brown	09	Milpitas High Scho	26.53	
8		Lisette Gallegos	11	Burlingame High Sc	26.79	
		· ·				
Lane	#	Heat 2 Preliminari	es	Wind	Reading:	
Lane 1	#	Heat 2 Preliminari Jenn Leitner			Reading: 26.64	
Lane 1 2	#	Jenn Leitner	12	Leland High School	26.64	
Lane 1 2 3	#		12 12	Leland High School Robert Louis Steve	26.64 26.44	
Lane 1 2 3 4	#	Jenn Leitner Bianca Sams T.J. Dickson	12 12 11	Leland High School Robert Louis Steve Burlingame High Sc	26.64 26.44 26.45	
Lane 1 2 3 4 5	#	Jenn Leitner Bianca Sams T.J. Dickson Monica Coleman	12 12 11 12	Leland High School Robert Louis Steve Burlingame High Sc Gunn High School	26.64 26.44 26.45 25.24	
1 2 3 4	#	Jenn Leitner Bianca Sams T.J. Dickson Monica Coleman	12 12 11 12	Leland High School Robert Louis Steve Burlingame High Sc Gunn High School	26.64 26.44 26.45 25.24	
1 2 3 4 5	#	Jenn Leitner Bianca Sams T.J. Dickson Monica Coleman	12 12 11 12	Leland High School Robert Louis Steve Burlingame High Sc Gunn High School	26.64 26.44 26.45 25.24	
1 2 3 4 5	#	Jenn Leitner Bianca Sams T.J. Dickson Monica Coleman Sah Nee Roseby Kerry Blaschke Tene Cage	12 12 11 12 9 10	Leland High School Robert Louis Steve Burlingame High Sc	26.64 26.44 26.45 25.24	

Event 8 Boys 200 Meter Dash Preliminaries 8 Advance: Top 1 Each Heat Plus Next 6 Best Times Saturday 05/24/97 at 4:55 PM

Lane	#	Heat 1 Preliminaries	Wind F	Reading:
1			Menlo High School	22.74
2		Ronald Nunn 09	St. Francis High S Monterey High Scho	22.59
3		Perry Dorsey 12	Monterey High Scho	22.46
4		Aaron Bryant 11	Wilcox High School	21.88
5		Brian Carson 12	Gunn High School	22.44
6		Laurent Harris 11	Gunderson High Sch	22.56
7		Glen Stone 11	Yerba Buena High S	22.71
8			North Salinas High	22.82
		,% <u> </u>		
Lane	#	Heat 2 Preliminaries	Wind F	Reading:
Lane 1	#		Wind F Cupertino High Sch	
Lane 1 2	#	Jeff Hesse 12		22.74
Lane 1 2 3	#	Jeff Hesse 12 Michael Garvin 12	Cupertino High Sch	22.74 22.62
Lane 1 2 3	#	Jeff Hesse 12 Michael Garvin 12 Elliott Spencer 12 Kenny Slayton 12	Cupertino High Sch North Salinas High St. Francis High S Oak Grove High Sch	22.74 22.62 22.50 22.06
1 2 3	#	Jeff Hesse 12 Michael Garvin 12 Elliott Spencer 12 Kenny Slayton 12	Cupertino High Sch North Salinas High St. Francis High S Oak Grove High Sch	22.74 22.62 22.50 22.06
1 2 3 4	#	Jeff Hesse 12 Michael Garvin 12 Elliott Spencer 12 Kenny Slayton 12 Steve Harris 12	Cupertino High Sch North Salinas High St. Francis High S	22.74 22.62 22.50 22.06 22.33
1 2 3 4	#	Jeff Hesse 12 Michael Garvin 12 Elliott Spencer 12 Kenny Slayton 12 Steve Harris 12 Arvin Wu	Cupertino High Sch North Salinas High St. Francis High S Oak Grove High Sch Del Mar High Schoo	22.74 22.62 22.50 22.06 22.33 21.98
1 2 3 4 5	#	Jeff Hesse 12 Michael Garvin 12 Elliott Spencer 12 Kenny Slayton 12 Steve Harris 12 Arvin Wu Ernesto Salinas 11	Cupertino High Sch North Salinas High St. Francis High S Oak Grove High Sch Del Mar High Schoo El Camino High Sch	22.74 22.62 22.50 22.06 22.33 21.98

Event 25 Girls 3,200 Meter Run Preliminaries
Top 12 Advance by Time

Top 12 Advance by Time Saturday 05/24/97 at 5:05 PM

Pos	#	Preliminaries			
1		Anne-Elyse Smith	11	Aptos High School	11:19.14
. 2		Ana Lilia Martinez	11	King City High Sch	11:29:44
3		Celeste Dunlap	09	Cupertino High Sch	11:34.61
4		Nicole Portley		Aragon High School	11:43.57
5		Rachel Wiseman	12	Mt. Pleasant High	11:39.54
6		Johanna Wans	12	Valley Christian H	11:43.54
7		Marielle Schlueter		St. Ignatius High	11:44.93
8		Sara Strand	10	Everett Alvarez H.	
9		Amy Briley	10	No. Monterey Co. H	
10		Minji Wong	11	Leland High School	
1.1		Jennifer Tunstall	11	Salinas High Schoo	
12		Chloe Glare		Menlo-Atherton Hig	
13		Holly Allen		Carmel High School	
14		Eileen Grove		St. Ignatius High	11:59.07
1.5		Melanie Hahn		Live Oak High Scho	
16		Laura Kniskern		Prospect High Scho	
17		Jeanne Fishback		Los Gatos High Sch	
1.8		Katya Kazakova		Gunn High School	12:10.15
19		Erin Quick	10	Live Oak High Scho	
20		Kelly Vu		Mt. Pleasant High	12:11.64
21		Katie Brizgys		Palo Alto High Sch	
22		Sarah High		Los Gatos High Sch	
23		Pam Ohler	11	Monta Vista High S	12:35.97
24		Sabrina Ahmaol	11	Milpitas High Scho	12:42.58 <sub>4</sub>
					APP HEREN

Event 9 Boys 3,200 Meter Run Preliminaries
Top 12 Advance by Time
Saturday 05/24/97 at 5:20 PM

Fos	#	Preliminaries			
1		Gary Passanisi	11	Aptos High School	9:40.05
2		Nick Piellusch		Leland High School	9:40.46
3		Brad Hansen		St. Ignatius High	9:46.06
4		Adam Perez	11	Serra High School	9:47.00
5		Leo Balderas	11	Silver Creek High	9:42.92
6		Cuco Chavez	11	Hollister High Sch	9:44.46
7		Brian Harrington	10	Del Mar High Schoo	9:45.12
8		Mohammed Abdul		Westmoor High Scho	9:49.85
9	•	Jose Acosta	11	Piedmont Hills Hig	9:50.86
, 10		Zack Piellusch	12	Leland High School	9:51.35
11		Andrew Hill	10	Los Altos High Sch	9:52.35
12		Victor Cortez	12	San Jose High Scho	9:53.06
. 13	·	Adam Boothe	12	Pioneer High Schoo	9:53.16
14		Dan McDonough	11	Cupertino High Sch	9:53.75
15		Anthony Eckel		Aptos High School	9:53.76
16		Elijah Bilotta	12	York High School	9:55.84
17		Jesse Plummer	12	San Lorenzo Valley	9:56.51
18		Omar Hart	11	Bellarmine College	9:56.74
19		Eddie Alaniz	9	Mt. Pleasant High	9:57.04
20		Brian Cooke		Burlingame High Sc	9:58.18
21		Girmay Guangul	09	Santa Clara High S	10:01.60
22		Marshall Boyd	11	Gunn High School	10:02,17
23		Neil McDonagh	09	St. Ignatius High	10:03.55
54		Brendan Wells		St. Ignatius High	10:05.49


		CENTRAL COAST SECTION	CIF/ARCOampm
=====			,,,, <u>,,,,,,,,,,,,,,,,,,,,,,,,,,,,,,,,,</u>
Event		irls 4x400 Meter Relay Preliminaries	
		Advance: Top 1 Each Heat Plus Next	6 Best Times
	Sā	aturday 05/24/97 at 5:35 PM	
			;
Lane	‡	Heat 1 Preliminaries	
1		Lincoln High School	4:14.24
2		Silver Creek High School	4:06.14
3 4		St. Ignatius High School	4:11.71
5		Mitty High School Gilroy High School	4:01.64
6		Piedmont Hills High Sch.	4:11.54 4:05.54
7		Menlo-Atherton High Schoo	4:13.35
8		Saratoga High School	4:20.20
_		2010090 111911 2011001	1.20.20
Lane	‡	Heat 2 Preliminaries	
1		Milpitas High School	4:16.17
2		No. Monterey Co. H.S.	4:11.14
3		Los Altos High School	4:12.18
4		Leland High School	4:02.34
5		Los Gatos High School	4:04.98
6		North Salinas High Sch.	4:03.64
7 8		Overfelt High School	4:12.14
0		Wilcox High School	4:18.16
		oys 4x400 Meter Relay Preliminaries	
Evenc		Advance: Top 1 Each Heat Plus Next	
		aturday 05/24/97 at 5:45 PM	o bege times
		2002 day 03/22/3/ de 3.23 21.	
Lane	:	# Heat 1 Preliminaries	
1			T.
2		Gilroy High School	3:30.95
3		Gilroy High School Silver Creek High School	3:30.95 3:25.77
2		Gilroy High School Silver Creek High School Oak Grove High School	
4		Silver Creek High School Oak Grove High School Del Mar High School	3:25.77
4 5		Silver Creek High School Oak Grove High School Del Mar High School Gunn High School	3:25.77 3:27.91 3:23.86 3:26.56
4 5 6		Silver Creek High School Oak Grove High School Del Mar High School Gunn High School North Salinas High Sch.	3:25.77 3:27.91 3:23.86 3:26.56 3:25.50
4 5 6 7		Silver Creek High School Oak Grove High School Del Mar High School Gunn High School North Salinas High Sch. Archbishop Riordan H.S.	3:25.77 3:27.91 3:23.86 3:26.56 3:25.50 3:30.37
4 5 6		Silver Creek High School Oak Grove High School Del Mar High School Gunn High School North Salinas High Sch.	3:25.77 3:27.91 3:23.86 3:26.56 3:25.50
4 5 6 7 8		Silver Creek High School Oak Grove High School Del Mar High School Gunn High School North Salinas High Sch. Archbishop Riordan H.S. Palo Alto High School	3:25.77 3:27.91 3:23.86 3:26.56 3:25.50 3:30.37
4 5 6 7 8 Lane	;	Silver Creek High School Oak Grove High School Del Mar High School Gunn High School North Salinas High Sch. Archbishop Riordan H.S. Palo Alto High School  # Heat 2 Preliminaries	3:25.77 3:27.91 3:23.86 3:26.56 3:25.50 3:30.37 3:31.81
4 5 6 7 8 Lane		Silver Creek High School Oak Grove High School Del Mar High School Gunn High School North Salinas High Sch. Archbishop Riordan H.S. Palo Alto High School  # Heat 2 Preliminaries El Camino High School	3:25.77 3:27.91 3:23.86 3:26.56 3:25.50 3:30.37 3:31.81
4 5 6 7 8 Lane 1 2	<del>,</del>	Silver Creek High School Oak Grove High School Del Mar High School Gunn High School North Salinas High Sch. Archbishop Riordan H.S. Palo Alto High School  # Heat 2 Preliminaries El Camino High School St. Ignatius High School	3:25.77 3:27.91 3:23.86 3:26.56 3:25.50 3:30.37 3:31.81
4 5 6 7 8 Lane 1 2 3	;	Silver Creek High School Oak Grove High School Del Mar High School Gunn High School North Salinas High Sch. Archbishop Riordan H.S. Palo Alto High School  # Heat 2 Preliminaries El Camino High School St. Ignatius High School Palma High School	3:25.77 3:27.91 3:23.86 3:26.56 3:25.50 3:30.37 3:31.81
4 5 6 7 8 Lane 1 2 3 4		Silver Creek High School Oak Grove High School Del Mar High School Gunn High School North Salinas High Sch. Archbishop Riordan H.S. Palo Alto High School  # Heat 2 Preliminaries El Camino High School St. Ignatius High School Palma High School No. Monterey Co. H.S.	3:25.77 3:27.91 3:23.86 3:26.56 3:25.50 3:30.37 3:31.81
4 5 6 7 8 Lane 1 2 3 4 5		Silver Creek High School Oak Grove High School Del Mar High School Gunn High School North Salinas High Sch. Archbishop Riordan H.S. Palo Alto High School  # Heat 2 Preliminaries El Camino High School St. Ignatius High School Palma High School No. Monterey Co. H.S. St. Francis High School	3:25.77 3:27.91 3:23.86 3:26.56 3:25.50 3:30.37 3:31.81  3:31.30 3:27.34 3:30.56 3:24.15 3:26.01
4 5 6 7 8 Lane 1 2 3 4	•	Silver Creek High School Oak Grove High School Del Mar High School Gunn High School North Salinas High Sch. Archbishop Riordan H.S. Palo Alto High School  Heat 2 Preliminaries El Camino High School St. Ignatius High School Palma High School No. Monterey Co. H.S. St. Francis High School Yerba Buena High School	3:25.77 3:27.91 3:23.86 3:26.56 3:25.50 3:30.37 3:31.81  3:31.30 3:27.34 3:30.56 3:24.15 3:26.01 3:25.40
4 5 6 7 8 Lane 1 2 3 4 5 6		Silver Creek High School Oak Grove High School Del Mar High School Gunn High School North Salinas High Sch. Archbishop Riordan H.S. Palo Alto High School  # Heat 2 Preliminaries El Camino High School St. Ignatius High School Palma High School No. Monterey Co. H.S. St. Francis High School	3:25.77 3:27.91 3:23.86 3:26.56 3:25.50 3:30.37 3:31.81  3:31.30 3:27.34 3:30.56 3:24.15 3:26.01

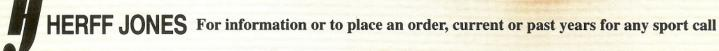
### IN THE GAME OR IN THE STANDS



**GOOD SPORTSMANSHIP** 

# HERFF JONES CHAMPIONSHIP RINGS





(800) 729-7318